JOHN STAURULAKIS, INC.

TARIFF F.C.C. NO. 1 1st Revised Title Page Cancels Original Title Page Cancels Warwick Valley Telephone Company, TARIFF F.C.C. NO. 1

## ACCESS SERVICE

Regulations, Rates and Charges applying to the provision of Access Services within a Local Access and Transport Area (LATA) or equivalent Market Area for connection to interstate communications facilities for Interstate Customers within the operating territorhaies of Issuing Carriers in the attached Title Pages.

	. ,
Access Services are pro	
vided by means of wire, fiber optics, radio or any other suitable technology or a combination thereof.	
	(D)

(D)

Transmittal No. 127

Effective: May 16, 2007

## NAME OF COMPANY

## PREVIOUS TARIFF CANCELLED

Atlantic Telephone Membership Corporation P.O. Box 3198 Shallotte, NC 28459

Farmers Telephone Cooperative, Inc. P.O. Box 588 Kingstree, SC 29556

Hargray Telephone Company, LLC P.O. Box 5519 Hilton Head Island, SC 29938

Horry Telephone Cooperative, Inc. P.O. Box 1820 Conway, SC TARIFF F.C.C. NO. 1 [Cancellation Effective August 1, 1994]

TARIFF F.C.C. NO. 1 [Cancellation Effective August 1, 1994]

TARIFF F.C.C. NO. 1 [Cancellation Effective August 1, 1994]

TARIFF F.C.C. NO. 1 [Cancellation Effective August 1, 1994]

Millington Telephone Company, Inc. d/b/a Ritter Communications TARIFF F.C.C. NO. 1 P.O. Box 429 [Cancellation Effective August 1, 1994] Millington, TN 38053

Mt. Horeb Telephone Company P.O. Box 65 Mount Horeb, WI 53572 TARIFF F.C.C. NO. 1 [Cancellation Effective August 1, 1994]

Comporium, Inc. P.O. Box 470 Rock Hill, SC 29731

Lancaster Telephone Company d/b/a Comporium Communications 703 North White Street Lancaster, SC 29721

Fort Mill Telephone Company d/b/a Comporium Communications 200 Tom Hall Street Fort Mill, SC 29716

## NAME OF COMPANY

## PREVIOUS TARIFF CANCELLED

Home Telephone ILEC, LLC d/b/a Home Telecom P.O. Box 1194 Moncks Corner, SC 29461

Bluffton Telephone Company, LLC P.O. Box 346 Bluffton, SC 29910

Knology of the Valley, Inc. P.O. Box 510 West Point, GA 31833

Smart City Telecommunications LLC d/b/a Smart City Telecom P.O. Box 22555 Lake Buena Vista, FL 32830

TDS Telecom Companies-Group A, Comprised of the Following Issuing Carriers

Camden Telephone & Telegraph Company, Inc. d/b/a TDS Telecom 525 Junction Road P.O. Box 5158 Madison, WI 53705-0158

Mt. Vernon Telephone Company d/b/a TDS Telecom 525 Junction Road P.O. Box 5158 Madison, WI 53705-0158

Oklahoma Communication Systems, LLC d/b/a TDS Telecom 525 Junction Road P.O. Box 5158 Madison, WI 53705-0158

Tellico Telephone Company, Inc.-Tennessee d/b/a TDS Telecom 525 Junction Road P.O. Box 5158 Madison, WI 53705-0158

Transmittal No. 255

(C)

## NAME OF COMPANY

## PREVIOUS TARIFF CANCELLED

Chesnee Telephone Company, Inc. c/o Comporium, Inc. 330 East Black Street Rock Hill, SC 29730

Gearheart Communications Company, Inc. d/b/a Coalfields Telephone Company 20 Laynesville Road P.O. Box 160 Harold, KY 41635

Skyline Telephone Membership Corporation 1200 NC Highway 194 North P.O. Box 759 West Jefferson, NC 28694-0759

(D) | (D)

Citizens Telephone Company d/b/a Comporium Communications 225 East Main Street P.O. Box 1137 Brevard, North Carolina 28712

TruVista Communications Companies, Comprised of the Following Issuing Carriers:

Chester Telephone Company d/b/a TruVista Communications 112 York Street P.O. Box 160 Chester, SC 29706-0160

Lockhart Telephone Company d/b/a TruVista Communications 112 York Street P.O. Box 160 Chester, SC 29706-0160

Ridgeway Telephone Company d/b/a TruVista Communications 112 York Street P.O. Box 160 Chester, SC 29706-0160

Tri County Telephone Association, Inc. 405 South 4th Street P.O. Box 310 Basin, Wyoming 82410

## NAME OF COMPANY

## **PREVIOUS TARIFF CANCELLED**

Livingston Telephone Company 701 West Church Street Suite B Livingston, Texas 77351-3198

TDS Telecom Companies-Group B, Comprised of the Following Issuing Carriers

Arvig Telephone Company d/b/a TDS Telecom 525 Junction Road P.O. Box 5158 Madison, WI 53705-0158

Badger Telecom, LLC d/b/a TDS Telecom 525 Junction Road P.O. Box 5158 Madison, WI 53705-0158

Blue Ridge Telephone Company d/b/a TDS Telecom 525 Junction Road P.O. Box 5158 Madison, WI 53705-0158

Bridge Water Telephone Company d/b/a TDS Telecom 525 Junction Road P.O. Box 5158 Madison, WI 53705-0158

Central State Telephone Company, LLC d/b/a TDS Telecom 525 Junction Road P.O. Box 5158 Madison, WI 53705-0158

Humphreys County Telephone Company-Concord d/b/a TDS Telecom 525 Junction Road P.O. Box 5158 Madison, WI 53705-0158

Mid-Plains Telephone Company, LLC d/b/a TDS Telecom 525 Junction Road P.O. Box 5158 Madison, WI 53705-0158

Transmittal No. 255

(C)

## NAME OF COMPANY

## PREVIOUS TARIFF CANCELLED

TDS Telecom Companies-Group B, Comprised of the Following Issuing Carriers (Cont'd)

Mid-State Telephone Company d/b/a TDS Telecom SAC 361433 525 Junction Road P.O. Box 5158 Madison, WI 53705-0158

Nelson-Ball Ground Telephone Company d/b/a TDS Telecom 525 Junction Road P.O. Box 5158 Madison, WI 53705-0158

Quincy Telephone Company d/b/a TDS Telecom SAC 210338 525 Junction Road P.O. Box 5158 Madison, WI 53705-0158

Quincy Telephone Company d/b/a TDS Telecom SAC 220338 525 Junction Road P.O. Box 5158 Madison, WI 53705-0158

Stockbridge & Sherwood Telephone Company d/b/a TDS Telecom 525 Junction Road P.O. Box 5158 Madison, WI 53705-0158

Strasburg Telephone Company d/b/a TDS Telecom 525 Junction Road P.O. Box 5158 Madison, WI 53705-0158

Tellico Telephone Company, Inc. d/b/a TDS Telecom 525 Junction Road P.O. Box 5158 Madison, WI 53705-0158

UTELCO, LLC d/b/a TDS Telecom 525 Junction Road P.O. Box 5158 Madison, WI 53705-0158

(Ŋ)

(N)

#### NAME OF COMPANY

### PREVIOUS TARIFF CANCELLED

Bixby Telephone Company 6 East Breckenridge Bixby, OK 74008-0098

Ellijay Telephone Company 224 Dalton Street P.O. Box O Ellijay, GA 30540

Brindlee Mountain Telephone LLC 113 South Main Street Arab, AL 35016

Otelco Telephone LLC 505 3<sup>rd</sup> Avenue East Oneonta, AL 35121

> (D) (D)

Saco River Telephone LLC 56 Campus Drive New Gloucester, ME 04260

Etex Telephone Cooperative, Inc. Highway 155 North P.O. Box 180 Gilmer, TX 75644

#### NAME OF COMPANY

#### PREVIOUS TARIFF CANCELLED

TDS Telecom Companies-Group C, Comprised of the Following Issuing Carriers

Butler Telephone Company, Inc. d/b/a TDS Telecom 525 Junction Road P.O. Box 5158 Madison, WI 53705-0158

Communications Corporation of Indiana d/b/a TDS Telecom 525 Junction Road P.O. Box 5158 Madison, WI 53705-0158

Kearsarge Telephone Company d/b/a TDS Telecom 525 Junction Road P.O. Box 5158 Madison, WI 53705-0158

MCTA, Inc. d/b/a TDS Telecom Comprised of Merrimack County Telephone Company - Contoocook Valley SAC 123321 and (T) Hollis Telephone Company, Inc. SAC 123321 525 Junction Road P.O. Box 5158 Madison, WI 53705-0158

Merrimack County Telephone Company d/b/a TDS Telecom SAC 120047 525 Junction Road P.O. Box 5158 Madison, WI 53705-0158

Peoples Telephone Company, Inc. d/b/a TDS Telecom 525 Junction Road P.O. Box 5158 Madison, WI 53705-0158

Somerset Telephone Company d/b/a TDS Telecom 525 Junction Road P.O. Box 5158 Madison, WI 53705-0158

Southwestern Telephone Company d/b/a TDS Telecom 525 Junction Road P.O. Box 5158 Madison, WI 53705-0158

Williston Telephone Company d/b/a TDS Telecom 525 Junction Road P.O. Box 5158 Madison, WI 53705-0158

#### NAME OF COMPANY

#### **PREVIOUS TARIFF CANCELLED**

TDS Telecom Companies-Group D, Comprised of the Following Issuing Carriers	(N) 
Amelia Telephone Corporation d/b/a TDS Telecom 525 Junction Road P.O. Box 5158	
Madison, WI 53705-0158	
Arizona Telephone Company d/b/a TDS Telecom 525 Junction Road P.O. Box 5158	
Madison, WI 53705-0158	
Delta County Tele-Comm, Inc. d/b/a TDS Telecom 525 Junction Road P.O. Box 5158	
Madison, WI 53705-0158	
Leslie County Telephone Company d/b/a TDS Telecom 525 Junction Road P.O. Box 5158	
Madison, WI 53705-0158	
Midway Telephone Company, LLC d/b/a TDS Telecom 525 Junction Road P.O. Box 5158 Madison, WI 53705-0158	
Riverside Telecom, LLC d/b/a TDS Telecom 525 Junction Road P.O. Box 5158	
Madison, WI 53705-0158	
Tipton Telephone Company, Inc. d/b/a TDS Telecom 525 Junction Road P.O. Box 5158 Madison, WI 53705-0158	
Tri-County Telephone Company, Inc. d/b/a TDS Telecom 525 Junction Road P.O. Box 5158	
Madison, WI 53705-0158	
Union Telephone Company d/b/a TDS Telecom 525 Junction Road P.O. Box 5158	
Madison, WI 53705-0158	(N)

### NAME OF COMPANY

### PREVIOUS TARIFF CANCELLED

TDS Telecom Companies-Group D, Comprised of the Following Issuing Carriers (Cont'd)

Virginia Telephone Company d/b/a TDS Telecom 525 Junction Road P.O. Box 5158 Madison, WI 53705-0158

Waunakee Telephone Company LLC d/b/a TDS Telecom 525 Junction Road P.O. Box 5158 Madison, WI 53705-0158

Wilton Telephone Company, Inc. d/b/a TDS Telecom 525 Junction Road P.O. Box 5158 Madison, WI 53705-0158

Hancock Rural Telephone Corporation d/b/a NineStar Connect 2243 East Main Street Greenfield, IN 46140

Piedmont Rural Telephone Cooperative, Inc. 201 Anderson Drive Laurens, SC 29360

Star Telephone Membership Corp. 3900 North US Highway 421 Clinton, NC 28328

Winnebago Cooperative Telecom Association 704 East Main Lake Mills, IA 50450

Winnebago Cooperative Telecom Association-LB Comprised of Lakota and Bancroft, IA Exchanges, Study Area Code 351338 704 East Main Lake Mills, IA 50450

Transmittal No. 250

(D)

(D)

#### NAME OF COMPANY

#### PREVIOUS TARIFF CANCELLED

Totah Communications, Inc. 101 South Ochelata Street Ochelata, OK 74051

Heartland Telecommunications Company of Iowa d/b/a Premier Communications 339 1st Avenue NE Sioux Center, IA 51250

Arkwest Communications, Inc. 205 East Seventh Street P.O. Box 699 Danville, AR 72833

Blackfoot Telephone Cooperative, Inc. D/B/A Blackfoot Communications 1221 North Russell Street Missoula, MT 59808

Chazy & Westport Telephone Corporation 2 Champlain Avenue P.O. Box 249 Westport, NY 12993

ComSouth Telecommunications, LLC 99 Broad Street P.O. Box 1298 Hawkinsville, GA 31036

## NAME OF COMPANY

#### PREVIOUS TARIFF CANCELLED

Cross Tel. Co. 704 3rd Avenue P.O. Box 9 Warner, OK 74469-0009

Dalton Telephone Company, LLC\* 60 Beckwith Drive P.O. Box 19817 Colorado City, CO 81019

Eastex Telephone Cooperative, Inc. 3675 U.S. Highway 79 South P.O. Box 150 Henderson, TX 75653-0150

Elsie Communications, LLC\* 60 Beckwith Drive P.O. Box 19848 Colorado City, CO 81019

Fremont Telcom Co. D/B/A Blackfoot Communications 1221 North Russell Street Missoula, MT 59808

\*Common Line Rates only

Transmittal No. 241

(T)

(T)

## **ISSUING CARRIERS**

#### NAME OF COMPANY

#### PREVIOUS TARIFF CANCELLED

Grand River Mutual Telephone Company-Iowa Comprised of Grand River Mutual Telephone Company SAC 351888 and South Central Communications, Inc. SAC 351888
1001 Kentucky Street
P.O. Box 167
Princeton, MO 64673

Grand River Mutual Telephone Company-Missouri Comprised of Grand River Mutual Telephone Company SAC 421888
1001 Kentucky Street
P.O. Box 167
Princeton, MO 64673

Highland Telephone Cooperative 392 Potomac River Road P.O. Box 340 Monterey, VA 24465-0340

Industry Telephone Company 17105 Fordtran Boulevard P.O. Box 40 Industry, TX 78944

Lumos Telephone of Botetourt Inc. c/o Lumos Telephone Inc. One Lumos Plaza P.O. Box 1068 Waynesboro, VA 22980

Mark Twain Rural Telephone Company 48054 State Highway 6 P.O. Box 68 Hurdland, MO 63547-0068

Mid-Plains Rural Tel. Coop., Inc. 411 North Hale Avenue P.O. Box 300 Tulia, TX 79088-0300

(N)

Transmittal No. 208

Effective: July 1, 2017

## **ISSUING CARRIERS**

#### NAME OF COMPANY

#### PREVIOUS TARIFF CANCELLED

Pineland Telephone Cooperative, Inc. 30 South Rountree Street P.O. Box 678 Metter, GA 30439-0678

Twin Lakes Telephone Cooperative Corp. 200 Telephone Lane P.O. Box 67 Gainesboro, TN 38562

Wilkes Telephone & Electric Company 11 Court Street P.O. Box 277 Washington, GA 30673

Bruce Telephone Company, Inc. c/o Fail, Inc. 12 Third Street P.O. Box 922 Bay Springs. MS 39422-1680

Chickamauga Telephone Corporation c/o Fail Telecommunications Corporation 12 Third Street P.O. Box 922 Bay Springs, MS 39422-1600

Fulton Telephone Company, Inc. c/o Fail, Inc. 12 Third Street P.O. Box 922 Bay Springs, MS 39422-1680

Mound Bayou Telephone & Communications, Inc. c/o Fail, Inc. 12 Third Street P.O. Box 922 Bay Springs, MS 39422-1680

(N)

Transmittal No. 208

President 7852 Walker Drive, Greenbelt, Maryland 20770

## **ISSUING CARRIERS**

#### NAME OF COMPANY

#### PREVIOUS TARIFF CANCELLED

Knology Total Communications, Inc. 1241 OG Skinner Drive West Point, GA 31833

Valley Telephone Co., LLC c/o Knology, Inc. 1241 OG Skinner Drive West Point, GA 31833

Blountsville Telephone LLC 505 3rd Avenue East Oneonta, AL 35121

Granby Telephone LLC 126 South Beaver Avenue P.O. Box 200 Granby, MO 64844

Hopper Telecommunications LLC 505 3rd Avenue East Oneonta, AL 35121

Mid-Maine Telecom LLC 505 3rd Avenue East Oneonta, AL 35121

Otelco Mid-Missouri LLC 505 3rd Avenue East Oneonta, AL 35121

Pine Tree Telephone LLC 505 3rd Avenue East Oneonta, AL 35121

Shoreham Telephone LLC c/o Otelco Inc. 56 Campus Drive New Gloucester, ME 04260

War Telephone LLC c/o Otelco Inc. 56 Campus Drive New Gloucester, ME 04260

(N)

# **ISSUING CARRIERS**

#### NAME OF COMPANY

#### PREVIOUS TARIFF CANCELLED

Mutual Telephone Company 339 First Avenue, North East P.O. Box 200 Sioux Center, IA 51250

Northern Iowa Telephone Company 339 First Avenue, North East P.O. Box 200 Sioux Center, IA 51250

Webb-Dickens Telephone Corporation 339 First Avenue, North East P.O. Box 200 Sioux Center, IA 51250

S & A Telephone Co., Inc.\* 413 Main Street P.O. Box 68 Allen, KS 66833-0068

Smithville Telephone Company, Inc. 63470 Highway 25 North P.O. Box 117 Smithville, MS 38870

Tri-County Telephone Company, Inc. – AR c/o E. Ritter Communications, Inc. 2400 Ritter Drive P.O. Box 17040 Jonesboro, AR 72403

\*Common Line rates only

(N)

#### NAME OF COMPANY

#### PREVIOUS TARIFF CANCELLED

TDS Telecom Companies-Group E, Comprised of the Following Issuing Carriers

(N)

Communication Corporation of Michigan 525 Junction Road P.O. Box 5158 Madison, WI 53705-0158

Deposit Telephone Company, Inc. 525 Junction Road P.O. Box 5158 Madison, WI 53705-0158

Hampden Telephone Company 525 Junction Road P.O. Box 5158 Madison, WI 53705-0158

Hartland and St. Albans Telephone Company 525 Junction Road P.O. Box 5158 Madison, WI 53705-0158

Hornitos Telephone Co. 525 Junction Road P.O. Box 5158 Madison, WI 53705-0158

Ludlow Telephone Company 525 Junction Road P.O. Box 5158 Madison, WI 53705-0158

McClellanville Telephone Company, Inc. 525 Junction Road P.O. Box 5158 Madison, WI 53705-0158

New Castle Telephone Company 525 Junction Road P.O. Box 5158 Madison, WI 53705-0158

(N)

#### NAME OF COMPANY

### PREVIOUS TARIFF CANCELLED

TDS Telecom Companies-Group E, Comprised of the Following Issuing Carriers (Cont'd)

(N)

Port Byron Telephone Company 525 Junction Road P.O. Box 5158 Madison, WI 53705-0158

Southeast Mississippi Telephone Company, Inc. 525 Junction Road P.O. Box 5158 Madison, WI 53705-0158

St. Stephen Telephone Company 525 Junction Road P.O. Box 5158 Madison, WI 53705-0158

Sugar Valley Telephone Company 525 Junction Road P.O. Box 5158 Madison, WI 53705-0158

Vernon Telephone Company, Inc. 525 Junction Road P.O. Box 5158 Madison, WI 53705-0158

Warren Telephone Company 525 Junction Road P.O. Box 5158 Madison, WI 53705-0158

Winterhaven Telephone Company 525 Junction Road P.O. Box 5158 Madison, WI 53705-0158

(N)

#### NAME OF COMPANY

#### PREVIOUS TARIFF CANCELLED

TDS Telecom Companies-Group F, Comprised of the Following Issuing Carriers

(N)

Asotin Telephone Company (OR) 525 Junction Road P.O. Box 5158 Madison, WI 53705-0158

Asotin Telephone Company (WA) 525 Junction Road P.O. Box 5158 Madison, WI 53705-0158

Calhoun City Telephone Company, Inc. 525 Junction Road P.O. Box 5158 Madison, WI 53705-0158

Chatham Telephone Company 525 Junction Road P.O. Box 5158 Madison, WI 53705-0158

Communications Corporation of Southern Indiana 525 Junction Road P.O. Box 5158 Madison, WI 53705-0158

Dickeyville Telephone LLC 525 Junction Road P.O. Box 5158 Madison, WI 53705-0158

EastCoast Telecom of Wisconsin, LLC 525 Junction Road P.O. Box 5158 Madison, WI 53705-0158

Edwards Telephone Company, Inc. 525 Junction Road P.O. Box 5158 Madison, WI 53705-0158

(N)

## **ISSUING CARRIERS**

### NAME OF COMPANY

### PREVIOUS TARIFF CANCELLED

TDS Telecom Companies-Group F, Comprised of the Following Issuing Carriers (Cont'd)

Home Telephone Company, Inc. (IN) 525 Junction Road P.O. Box 5158 Madison, WI 53705-0158

Humphreys County Telephone Company 525 Junction Road P.O. Box 5158 Madison, WI 53705-0158

Mid-America Telephone, Inc. 525 Junction Road P.O. Box 5158 Madison, WI 53705-0158

Myrtle Telephone Company, Inc. 525 Junction Road P.O. Box 5158 Madison, WI 53705-0158

Potlatch Telephone Company 525 Junction Road P.O. Box 5158 Madison, WI 53705-0158

Shiawassee Telephone Company 525 Junction Road P.O. Box 5158 Madison, WI 53705-0158

Tenney Telephone Company, LLC 525 Junction Road P.O. Box 5158 Madison, WI 53705-0158

The Farmers Telephone Company, LLC 525 Junction Road P.O. Box 5158 Madison, WI 53705-0158

Wolverine Telephone Company 525 Junction Road P.O. Box 5158 Madison, WI 53705-0158

(N)

#### NAME OF COMPANY

#### PREVIOUS TARIFF CANCELLED

TDS Telecom Companies-Group G, Comprised of the Following Issuing Carriers

(N)

Arcadia Telephone Company 525 Junction Road P.O. Box 5158 Madison, WI 53705-0158

Black Earth Telephone Company, LLC 525 Junction Road P.O. Box 5158 Madison, WI 53705-0158

Bonduel Telephone Company, LLC 525 Junction Road P.O. Box 5158 Madison, WI 53705-0158

Burlington, Brighton and Wheatland Telephone Company 525 Junction Road P.O. Box 5158 Madison, WI 53705-0158

Camden Telephone Company, Inc. 525 Junction Road P.O. Box 5158 Madison, WI 53705-0158

Cobbosseecontee Telephone Company 525 Junction Road P.O. Box 5158 Madison, WI 53705-0158

Continental Telephone Company 525 Junction Road P.O. Box 5158 Madison, WI 53705-0158

Grantland Telecom, LLC 525 Junction Road P.O. Box 5158 Madison, WI 53705-0158

Happy Valley Telephone Company 525 Junction Road P.O. Box 5158 Madison, WI 53705-0158

(N)

### NAME OF COMPANY

### PREVIOUS TARIFF CANCELLED

TDS Telecom Companies-Group G, Comprised of the Following Issuing Carriers (Cont'd)

(N)

Island Telephone Company 525 Junction Road P.O. Box 5158 Madison, WI 53705-0158

Lewis River Telephone Company, Inc. 525 Junction Road P.O. Box 5158 Madison, WI 53705-0158

Lewisport Telephone Company 525 Junction Road P.O. Box 5158 Madison, WI 53705-0158

Little Miami Communications Corporation 525 Junction Road P.O. Box 5158 Madison, WI 53705-0158

Mahanoy and Mahantango Telephone Company 525 Junction Road P.O. Box 5158 Madison, WI 53705-0158

McDaniel Telephone Company 525 Junction Road P.O. Box 5158 Madison, WI 53705-0158

Mosinee Telephone Company, LLC 525 Junction Road P.O. Box 5158 Madison, WI 53705-0158

Northfield Telephone Company 525 Junction Road P.O. Box 5158 Madison, WI 53705-0158

Oakwood Telephone Company 525 Junction Road P.O. Box 5158 Madison, WI 53705-0158

(N)

(T)

## **ISSUING CARRIERS**

## NAME OF COMPANY

## PREVIOUS TARIFF CANCELLED

TDS Telecom Companies-Group G, Comprised of the Following Issuing Carriers (Cont'd)

Vernon Telephone Company, Inc. - Oriskany Falls 525 Junction Road P.O. Box 5158 Madison, WI 53705-0158

Perkinsville Telephone Company, Inc. 525 Junction Road P.O. Box 5158 Madison, WI 53705-0158

Salem Telephone Company 525 Junction Road P.O. Box 5158 Madison, WI 53705-0158

Scandinavia Telephone Company, LLC 525 Junction Road P.O. Box 5158 Madison, WI 53705-0158

Southeast Telephone Co. of Wisconsin, LLC 525 Junction Road P.O. Box 5158 Madison, WI 53705-0158

The Home Telephone Company of Pittsboro, Inc. 525 Junction Road P.O. Box 5158 Madison, WI 53705-0158

The Island Telephone Company 525 Junction Road P.O. Box 5158 Madison, WI 53705-0158

The Merchants and Farmers Telephone Company 525 Junction Road P.O. Box 5158 Madison, WI 53705-0158

The State Long Distance Telephone Company, LLC 525 Junction Road P.O. Box 5158 Madison, WI 53705-0158

#### NAME OF COMPANY

#### PREVIOUS TARIFF CANCELLED

TDS Telecom Companies-Group G, Comprised of the Following Issuing Carriers (Cont'd)

The West Penobscot Telephone and Telegraph Company 525 Junction Road P.O. Box 5158 Madison, WI 53705-0158

Township Telephone Company, Inc. 525 Junction Road P.O. Box 5158 Madison, WI 53705-0158

Winstead Telephone Company 525 Junction Road P.O. Box 5158 Madison, WI 53705-0158

**TDS Telecom Companies\*** 

Norway Telephone Company, Inc.\* 525 Junction Road P.O. Box 5158 Madison, WI 53705-0158

Oakman Telephone Company, Inc.\* 525 Junction Road P.O. Box 5158 Madison, WI 53705-0158

The Vanlue Telephone Company\* 525 Junction Road P.O. Box 5158 Madison, WI 53705-0158

S and W Telephone Company, Inc.\* 525 Junction Road P.O. Box 5158 Madison, WI 53705-0158

West Point Telephone Company, Inc.\* 525 Junction Road P.O. Box 5158 Madison, WI 53705-0158

Mid-State Telephone Company - KMP\* 525 Junction Road P.O. Box 5158 Madison, WI 53705-0158

\*Common Line Rates only

## NAME OF COMPANY

## PREVIOUS TARIFF CANCELLED

American Broadband Nebraska Companies

Arlington Telephone Company c/o American Broadband 1605 Washington Street Blair, NE 68008

The Blair Telephone Company c/o American Broadband 1605 Washington Street Blair, NE 68008

Eastern Nebraska Telephone Company c/o American Broadband 1605 Washington Street Blair, NE 68008

Rock County Telephone Company c/o American Broadband 1605 Washington Street Blair, NE 68008

Taylor Telephone Cooperative, Inc. 9798 North Interstate 20 P.O. Box 370 Merkel, TX 79536

TeleGuam Holdings, LLC 624 North Marie Corp. Drive Tamuning, GU 96913

Valley Telephone Cooperative, Inc. 881 East Hidalgo Avenue Raymondville, TX 78580

Matanuska Telecom Association, Inc. 1740 South Chugach Street Palmer, AK 99645 (T)

#### **ISSUING CARRIERS**

#### NAME OF COMPANY

#### PREVIOUS TARIFF CANCELLED

Clarity Telecom, LLC\* 912 South Main Street Suite 106 Sikeston, MO 63801

Inter-Community Telephone Company, L.L.C.\*\* 200 East Broadway P.O. Box 230 Steele, ND 58482

PBT Telecom, Inc. 1660 Juniper Springs Road Gilbert, SC 29054

Southwest Texas Telephone Company d/b/a Southwest Texas Communications 939 South Texas Highway 55 P.O. Box 128 Rocksprings, TX 78880

TEC Companies – Alabama

National Telephone of Alabama, Inc. c/o TEC 236 East Capitol Street P.O. Box 22923 Jackson, MS 39225

Roanoke Tel. Co., Inc. c/o TEC 236 East Capitol Street P.O. Box 22923 Jackson, MS 39225

TEC Companies – Mississippi

Bay Springs Telephone Company, Inc. c/o TEC 236 East Capitol Street P.O. Box 22923 Jackson, MS 39225

\* Special Access Rates Only\*\* Common Line and Special Access Rates Only

#### NAME OF COMPANY

### PREVIOUS TARIFF CANCELLED

**TEC Companies - Tennessee** 

Crockett Tel. Co. Inc. c/o TEC 236 East Capitol Street P.O. Box 22923 Jackson, MS 39225

Peoples Telephone Company c/o TEC 236 East Capitol Street P.O. Box 22923 Jackson, MS 39225

West Tennessee Tel. Co. Inc. c/o TEC 236 East Capitol Street P.O. Box 22923 Jackson, MS 39225

West Carolina Rural Telephone Cooperative, Inc. 229 Highway 28 ByPass P.O. Box 610 Abbeville, SC 29620-0610

Seneca Telephone Company 816 Oneida Street P.O. Box 592 Seneca, MO 64865

Goodman Telephone Company 816 Oneida Street P.O. Box 592 Seneca, MO 64865

Ozark Telephone Company 816 Oneida Street P.O. Box 592 Seneca, MO 64865

> (D) (D)

#### NAME OF COMPANY

#### PREVIOUS TARIFF CANCELLED

Rye Telephone Company\* P.O. Box 19048 60 Beckwith Drive Colorado City, Colorado 81019

South Park Telephone Company\* P.O. Box 19166 Colorado City, Colorado 81019-0166

American Broadband Louisiana

Cameron Telephone Company-LA c/o American Broadband 153 Dave Dugas Road Sulphur, Louisiana 70665

Elizabeth Telephone Company c/o American Broadband 153 Dave Dugas Road Sulphur, Louisiana 70665

American Broadband Missouri

KLM Telephone Company c/o American Broadband 1605 Washington Street Blair, Nebraska 68008-0400

Holway Telephone Company c/o American Broadband 1605 Washington Street Blair, Nebraska 68008-0400

ITS Telecommunications Systems, LLC 15931 S.W. Warfield Blvd. Indiantown, Florida 34956

Franklin Telephone Company\*\* 154 Main Street East Meadville, Mississippi 39653

BEK Communications Cooperative\*\*\* 200 East Broadway Steele, North Dakota 58482

\*Common Line rates only

\*\*Special Access rates only \*\*\* Common Line and Special Access rates only

Transmittal No. 255

(C)

#### NAME OF COMPANY

#### PREVIOUS TARIFF CANCELLED

Hiawatha Telephone Company\*\* 9984 West State Street Brimley, Mighican 49715

Ontonagon County Telephone Company\*\* 618 River Street Ontonagon, Michigan 49953

Midway Telephone Company\*\* 11697 Highway M-28 Watton, Michigan 49970

Hospers Telephone Exchange, Inc. 107 2nd Avenue Hospers, Iowa 51238

Poka Lambro Rural Telephone Cooperative, Inc.\*\* P.O. Box 1340 Tahoka, Texas 79373

Le-Ru Telephone Company\* 555 Carter Street, Box 147 Stella, Missouri 64867

Union Telephone Company 850 Highway 414 P.O. Box 160 Mountain View, Wyoming 82939

Wes-Tex Telephone Cooperative, Inc. P.O. Box 280 Stanton, Texas 79782

Foothills Rural Telephone Cooperative Corp., Inc. 1621 KY-40 W Staffordsville, KY 41256

Union Springs Telephone Company 206 Hardaway Ave E Union Springs, AL 36089

\*Common Line and Special Access rates only \*\*Special Access Rates Only

Transmittal No. 243

(N)

(N)

## NAME OF COMPANY

# PREVIOUS TARIFF CANCELLED

Community Telephone Company 10184 State Highway 25 Windthorst, Texas 76389	(N)
Wilkes Telephone Membership Corporation 1400 River Street Wilkesboro, North Carolina 28697	(N)

CHECK SHEET Title Page 1 to 17-7060 of this tariff and Supplement 10 are effective as of the date shown. Original and revised pages as named below contain all changes that are in effect on the date hereof.

Page	Number of Revision Except as <u>Indicated</u>	Page	Number of Revision Except as <u>Indicated</u>	<u>Page</u>	Number of Revision Except as <u>Indicated</u>
Title 7 Title 3 Title 4 Title 5 Title 6 Title 7 Title 8 Title 9 Title 10 Title 11 Title 12 Title 13 Title 14 Title 15 Title 16 Title 17 Title 18 Title 19 Title 20 Title 21 Title 22 Title 23 Title 24 Title 25 Title 26 Title 27 Title 28 Title 29 Title 30 0-1 0-1.0 0-1.1 0-2 0-3 0-3.1 0-4 0-4.1 0-4.2 0-4.3 0-4.4 0-4.1 0-4.2 0-4.8 0-4.9 0-4.10 0-4.11 0-4.12 * Issued M	1st26th10th6th2ndOriginal2nd1stOriginal3rd5th3rdOriginalOriginalOriginalOriginalOriginalOriginalOriginalOriginalOriginalOriginalOriginalOriginalOriginalOriginalIst2ndOriginal1st2ndOriginal1st2nd37th34th74th12th100th4th79th17th94th*79th17th33rd19th12th15th	0-4.13 0-4.14 0-4.15 0-4.16 0-4.17 0-4.18 0-4.19 0-4.20 0-4.21 0-4.22 0-4.23 0-4.24 0-4.25 0-4.26 0-4.27 0-4.28 0-4.29 0-4.30 0-4.31 0-4.32 0-4.33 0-4.34 0-4.35 0-4.36 0-4.37 0-4.38 0-4.38 0-4.39 0-4.44 0-4.45 0-4.45 0-4.45 0-4.47 0-4.48 0-4.47 0-4.48 0-4.47 0-4.48 0-4.47 0-4.50 0-4.51 0-4.55 0-4.56 0-4.57 0-4.60	11th 13th 11th 10th 10th 12th 9th 34th* 34th* 10th 9th 7th 11th 8th 8th 9th 3th 8th 11th 7th 6th 27th* 6th 7th 13th 8th 8th 9th 8th 7th 13th 8th 9th 25th* 5th 4th 5th 5th 4th 5th 5th 4th 5th 5th 4th 9th 25th*	$\begin{array}{c} 0.5\\ 0.6\\ 0.7\\ 0.7.1\\ 0.8\\ 0.9\\ 0.9.1\\ 0.10\\ 0.11\\ 0.12\\ 0.13\\ 0.14\\ 0.15\\ 0.16\\ 0.17\\ 0.18\\ 0.19\\ 0.20\\ 0.21\\ 0.22\\ 0.23\\ 0.23.1\\ 0.24\\ 0.24.1\\ 0.24.2\\ 0.24.3\\ 0.24.4\\ 0.24.5\\ 0.24.4\\ 0.24.5\\ 0.24.4\\ 0.24.5\\ 0.24.4\\ 0.24.5\\ 0.24.6\\ 0.24.7\\ 0.24.8\\ 0.24.9\\ 0.24.10\\ 0.24.11\\ 0.24.12\\ 0.24.13\\ 0.24.14\\ 0.24.15\\ 0.24.18\\ 0.24.18\\ 0.24.18\\ 0.24.19\\ 0.24.18\\ 0.24.19\\ 0.24.20\\ 0.24.21\\ 0.24.23\\ 0.24.24\\ 0.24.25\\ 0.24.24\\ 0.24.25\\ 0.24.24\\ 0.24.25\\ 0.24.25\\ 0.24.25\\ 0.24.25\\ 0.24.25\\ 0.24.25\\ 0.24.25\\ 0.24.25\\ 0.24.25\\ 0.24.25\\ 0.24.25\\ 0.24.25\\ 0.24.25\\ 0.24.25\\ 0.24.25\\ 0.24.25\\ 0.24.25\\ 0.24.25\\ 0.24.25\\ 0.24.25\\ 0.24.25\\ 0.24.25\\ 0.24.25\\ 0.24.25\\ 0.24.25\\ 0.24.25\\ 0.24.25\\ 0.24.25\\ 0.24.25\\ 0.24.25\\ 0.24.25\\ 0.24.25\\ 0.24.25\\ 0.24.25\\ 0.24.25\\ 0.24.25\\ 0.24.25\\ 0.24.25\\ 0.24.25\\ 0.24.25\\ 0.24.25\\ 0.24.25\\ 0.24.25\\ 0.24.25\\ 0.24.25\\ 0.24.25\\ 0.24.25\\ 0.24.25\\ 0.24.25\\ 0.24.25\\ 0.24.25\\ 0.24.25\\ 0.24.25\\ 0.24.25\\ 0.24.25\\ 0.24.25\\ 0.24.25\\ 0.24.25\\ 0.24.25\\ 0.24.25\\ 0.24.25\\ 0.24.25\\ 0.24.25\\ 0.24.25\\ 0.24.25\\ 0.24.25\\ 0.24.25\\ 0.24.25\\ 0.24.25\\ 0.24.25\\ 0.24.25\\ 0.24.25\\ 0.24.25\\ 0.24.25\\ 0.24.25\\ 0.24.25\\ 0.24.25\\ 0.24.25\\ 0.24.25\\ 0.24.25\\ 0.24.25\\ 0.24.25\\ 0.24.25\\ 0.24.25\\ 0.24.25\\ 0.24.25\\ 0.24.25\\ 0.24.25\\ 0.24.25\\ 0.24.25\\ 0.24.25\\ 0.24.25\\ 0.24.25\\ 0.24.25\\ 0.24.25\\ 0.24.25\\ 0.24.25\\ 0.24.25\\ 0.24.25\\ 0.24.25\\ 0.24.25\\ 0.24.25\\ 0.24.25\\ 0.25\\ 0.25\\ 0.25\\ 0.25\\ 0.25\\ 0.25\\ 0.25\\ 0.25\\ 0.25\\ 0.25\\ 0.25\\ 0.25\\ 0.25\\ 0.25\\ 0.25\\ 0.25\\ 0.25\\ 0.25\\ 0.25\\ 0.25\\ 0.25\\ 0.25\\ 0.25\\ 0.25\\ 0.25\\ 0.25\\ 0.25\\ 0.25\\ 0.25\\ 0.25\\ 0.25\\ 0.25\\ 0.25\\ 0.25\\ 0.25\\ 0.25\\ 0.25\\ 0.25\\ 0.25\\ 0.25\\ 0.25\\ 0.25\\ 0.25\\ 0.25\\ 0.25\\ 0.25\\ 0.25\\ 0.25\\ 0.25\\ 0.25\\ 0.25\\ 0.25\\ 0.25\\ 0.25\\ 0.25\\ 0.25\\ 0.25\\ 0.25\\ 0.25\\ 0.25\\ 0.25\\ 0.25\\ 0.25\\ 0.25\\ 0.25\\ 0.25\\ 0.25\\ 0.25\\ 0.25\\ 0.25\\ 0.25\\ 0.25\\ 0.25\\ 0.25\\ 0.25\\ 0.25\\ 0.25\\ 0.25\\ 0.25\\ 0.25\\ 0.25\\ 0.25\\ 0.25\\ 0.25\\ 0.25\\ 0.25\\ 0.25\\ 0.25\\ 0.25\\ 0.25\\ 0.25\\ 0.25\\ 0.25\\ 0.25\\ 0.25\\ 0.25\\ 0.25\\ 0.25\\ 0.25\\ 0.25\\ 0.25\\ 0.25\\ 0.25\\ 0.25\\ 0.25\\ 0.25\\ 0.25\\ 0.25\\ 0.25\\ 0.25\\ 0.25\\ 0.25\\ 0.2$	Original Ist 12th 2nd 8th 9th 2nd 2nd 3rd 5th 2nd Original 4th 2nd Original 4th 8th 9th 4th 2nd Original 4th 3rd 2nd Original 4th 3rd 2nd Original 4th 2nd Original 4th 2nd Original 4th 3rd 3rd 2nd Original 4th 3rd 3rd 3rd 2nd Original 4th 3rd 3rd 3rd 3rd 2nd Original 4th 3rd 3rd 3rd 3rd 3rd 3rd 3rd 3rd
*issued M	larch 18, 2024	Trans	mittal No. 256	 	

Issued: March 18, 2024

Effective: April 2, 2024

#### CHECK SHEET

<u>Page</u>	Number of Revision Except as <u>Indicated</u>	Page	Number of Revision Except as <u>Indicated</u>	Page	Number of Revision Except as <u>Indicated</u>
0-24.26 0-24.27 0-24.28 0-24.29 0-24.30 0-24.31 0-24.32 0-24.33 0-24.34 0-24.35 0-24.36 0-24.39 0-24.40 0-24.41 0-24.42 0-24.43 0-24.43 0-24.44 0-24.45 0-24.45 0-24.46 0-24.47 0-24.48 0-24.49 0-24.52 0-24.53 0-24.53 0-24.53 0-24.54 0-24.55 0-24.55 0-24.56 0-24.57 0-24.58 0-24.58 0-24.59 0-24.60 0-24.61 0-24.62 0-24.63 0-24.63 0-24.64 0-24.65 0-24.65 0-24.62 0-24.63 0-24.64 0-24.62 0-24.63 0-24.64 0-24.65 0-24.62 0-24.63 0-24.64 0-24.62 0-24.63 0-24.64 0-24.65 0-24.62 0-24.63 0-24.64 0-24.62 0-24.63 0-24.64 0-24.62 0-24.63 0-24.64 0-24.62 0-24.63 0-24.64 0-24.62 0-24.63 0-24.64 0-24.62 0-24.63 0-24.64 0-24.62 0-24.63 0-24.64 0-24.65 0-24.67 0-24.62 0-24.71 0-24.72	Original Original Original Ist* Ist* Original Original Ist Ist Original Original Ist Original Ist Original Ist 2nd Original Ist 2nd Original Ist 2nd Original Ist 2nd Original Ist 2nd Original Ist 2nd Original Ist 2nd Original Ist 2nd Original Ist 2nd Original Ist Ist Ist 2nd Original Ist Ist 2nd Original Ist Ist Ist 2nd Original Ist Ist Ist Ist 2nd Original Ist Ist Ist Ist Original Ist 2nd Original Ist Ist Ist Original Ist Ist Ist Original Ist Ist Ist Original Ist Ist Original Ist Ist Original Ist Ist Original Ist Ist Original Ist Ist Original Ist Ist Original Original Original Ist Ist Original Ist Ist Original Ist Ist Original Ist Ist Original Ist Ist Original Ist Ist Original Ist Ist Original Ist Ist Original Ist Ist Original Ist Ist Original Ist Ist Original Ist Ist Original Ist Ist Original Ist Ist Ist Original Ist Ist Ist Ist Original Ist Ist Ist Original Ist Ist Ist Original Ist Ist Ist Original Ist Ist Ist Original Ist Ist Ist Original Ist Ist Original Ist Ist Original Ist Ist Original Ist Ist Original Ist Ist Ist Original Ist Ist Original Ist Ist Original Ist Ist Original Ist Ist Ist Original Ist Ist Ist Original Ist Ist Ist Ist Original Ist Ist Ist Original Ist Ist Ist Original Ist Ist Ist Ist Ist Ist Ist Ist Ist Ist	0-24.73 0-24.74 0-24.75 0-24.76 0-24.77 0-24.78 0-24.79 0-24.80 0-24.81 0-24.82 0-24.83 0-24.83 0-24.84 0-24.85 0-24.86 0-24.87 0-24.88 0-24.90 0-24.91 0-24.92 0-24.93 0-24.94 0-24.95 0-24.94 0-24.95 0-24.96 0-24.97 0-24.98 0-24.99 0-24.101 0-24.102 0-24.103 0-24.104 0-24.105 0-24.104 0-24.105 0-24.104 0-24.111 0-24.112 0-24.113 0-24.114 0-24.115 0-24.116 0-24.117 0-24.118 0-24.119	lst lst lst lst lst lst lst lst lst lst	$\begin{array}{c} 0-24.120\\ 0-24.121\\ 0-24.122\\ 0-24.123\\ 0-24.125\\ 0-24.126\\ 0-24.126\\ 0-24.129\\ 0-24.129\\ 0-24.130\\ 0-25\\ 0-26\\ 0-27\\ 0-27.1\\ 0-28\\ 0-29\\ 0-30\\ 0-31\\ 0-32\\ 0-32.1\\ 0-33\\ 0-34\\ 1-1\\ \end{array}$	Original Original Original Original Original Original Original Original Original Original Original Sth Sth Original 3rd 2nd 2nd 5th 1st 2nd 1st 1st 1st
		Tialisi	initial 110. 233		

Issued: December 15, 2023

## **CHECK SHEET**

Page	Number of Revision Except as <u>Indicated</u>	Page	Number of Revision Except as <u>Indicated</u>	Page	Number of Revision Except as <u>Indicated</u>
2-1	Original	2-37	3rd	2-74	4th
2-2	Original	2-37.1	1st	2-75	3rd
2-3	Original	2-38	Original	2-76	3rd
2-4	Original	2-39	Original	2-77	7th
2-5	Original	2-40	Original	2-77.1	3rd
2-6 2-7	Original	2-41 2-42	Original	2-78 2-79	6th 2nd
2-7 2-8	Original 1st	2-42 2-43	Original Original	3-1	12th*
2-8 2-9	1st	2-43	Original	3-2	4th
2-9.1	1st	2-45	Original	3-3	3rd
2-9.2	Original	2-46	1st	3-4	3rd
2-10	1st	2-47	Original	3-5	4th
2-11	1st	2-48	1st	3-6	3rd
2-12	Original	2-49	1st	3-7	4th
2-13	Original	2-50	1st	3-8	4th
2-14	Original	2-51	1st	3-9	3rd
2-15	Original	2-52	2nd	3-10	3rd
2-16	Original	2-53	3rd	3-11	3rd
2-17	Original	2-54	2nd	3-12	4th
2-18	1st	2-55	2nd	3-13	3rd
2-19 2-19.1	3rd Original	2-56 2-57	4th 4th	3-14	4th
2-19.1 2-19.2	Original	2-57.1	Original	3-15	3rd
2-19.2 2-20	3rd	2-57.2	1st	3-16	3rd
2-20.1	2nd	2-57.3	2nd	3-17	3rd
2-21	4th	2-57.4	Original	3-18	3rd
2-22	2nd	2-58	1st	3-19	3rd
2-22.1	Original	2-59	5th	3-20	3rd
2-23	2nd	2-60	5th	3-21	4th
2-24	2nd	2-60.1	5th	3-22	4th
2-25	3rd	2-60.2	Original	3-23	4th
2-25.1	Original	2-61	2nd	3-24	4th
2-25.2	Original	2-62	1st	3-25	8th
2-25.3	Original	2-63	3rd	3-25.1	1st
2-26 2-27	2nd 1st	2-64 2-64.1	3rd 3rd	3-26	1st
2-27	Original	2-64.1	4th	3-27	Original
2-27.1 2-28	2nd	2-65	1st	4-1	2nd
2-29	2nd 2nd	2-67	3rd	4-2 4-3	1st
2-30	2nd	2-67.1	Original	4-3	1st
2-31	Original	2-68	2nd	4-4	1st Original
2-32	2nd	2-68.1	1st	4-6	1st
2-32.1	Original	2-69	1st	4-7	3rd
2-32.2	Original	2-70	2nd	4-8	2nd
2-33	1st	2-70.1	2nd	5-1	1st
2-33.1	Original	2-71	3rd	5-2	1st
2-34	5th	2-71.1	2nd	5-3	1st
2-35	1st	2-72	4th	5-4	1st
2-36	3rd	2-73	5th	5-5	3rd
*Issued D	December 17, 2021	2-73.1	Original		

## ACCESS SERVICE CHECK SHEET

Number of Revision Except as		Number of Revision Except as		Number of Revision Except as
Page Indicated	Page	Indicated	Page	Indicated
5-5.1 2nd	6-10.4	4th*	6-55	Original
5-6 1st	6-10.5	3rd	6-56	Original
5-7 4th	6-10.6	1st Original	6-57	Original
5-8 2nd 5-9 3rd*	6-10.7 6-10.8	Original Original	6-58 6-59	3rd Original
5-10 1st	6-11	3rd	6-60	Original
5-11 Original	6-12	4th*	6-61	Original
5-12 1st	6-12.1	Original	6-62	Original
5-12.1 Original	6-13	2nd	6-63	Original
5-12.2 1st	6-14	3rd*	6-64	Original
5-12.3 Original	6-15	Original	6-65	Original
5-13 Ist	6-16	Original	6-66	Original
5-14 Original 5-14.1 1st	6-17 6-18	2nd* Original	6-67 6-68	Original 2nd
5-14.1 1st 5-14.2 1st	6-19	Original	6-69	2nd 2nd
5-14.3 Original	6-20	2nd*	6-70	Original
5-14.4 Original	6-21	4th*	6-71	Original
5-14.5 Original	6-21.1	Original	6-72	Original
5-14.6 Original	6-22	Original	6-73	Original
5-15 Original	6-23	Original	6-74	Original
5-16 1st	6-24	Original	6-75	Original
5-17 Original	6-25 6-26	Original	6-76	1st
5-18 6th 5-18.1 3rd	6-26	2nd Original	6-77 6-78	Original 1st*
5-18.1.1 2nd	6-28	Original	6-79	1st 1st*
5-18.1.2 Original	6-29	Original	6-80	Original
5-19 6th	6-29.1	1 st	6-81	2nd
5-20 2nd	6-30	2nd	6-82	2nd*
5-21 Original	6-31	2nd	6-83	Original
5-22 1st	6-31.1	Original	6-84	1st
5-23 4th 5-24 Original	6-32 6-33	Original	6-85	Original
5-24 Original 5-25 1st	6-33	1st 2nd	6-86 6-87	1st 1st*
5-26 2nd	6-35	3rd	6-88	1st
6-1 3rd	6-35.1	Original	6-89	1st
6-2 3rd	6-36	4th*	6-90	1st
6-2.1 Original	6-36.1	3rd*	6-91	Original
6-3 1st	6-37	Original	6-92	1st
6-4 3rd	6-38	Original	6-93	Original
6-5 Original 6-6 3rd*	6-39 6-40	Original	6-94 6-95	1st 2nd
6-6 3rd* 6-7 4th	6-41	Original 1st	6-96	2nd 2nd
6-7.1 3rd	6-42	Original	6-97	3rd*
6-8 1st	6-43	2nd*	6-98	2nd
6-9 5th	6-44	2nd*	6-99	Original
6-10 3rd	6-45	1st	6-100	3rd
6-10.1 2nd	6-46	1st	6-100.1	Original
6-10.1.1 Origina	6-47	Original	6-101	2nd
6-10.1.2 Original	6-48	3rd	6-102	1st Original
6-10-1.3 Original	6-49 6-50	3rd 2nd	6-103 6-104	Original 1st
6-10.2 6th*	6-51	2nd	6-104	Original
6-10.3 5th*	6-52	2nd	6-106	Original
	6-53	1st	6-107	Original
*Issued: June 16, 2021	6-54	Original	6-108	Original
		-	6-109	3rd
	Tran	smittal No. 238	6-110	1st
	I		I	

# **CHECK SHEET**

<u>Page</u>	Number of Revision Except as <u>Indicated</u>	Page	Number of Revision Except as <u>Indicated</u>	Page	Number of Revision Except as <u>Indicated</u>
6-111	Original	7-3.4	17th*	7-13.1	6th
6-112	1 st	7-3.4.1	4th*	7-13.2	2nd
6-113	1st	7-3.4.2	2nd	7-13.3	Original
6-114 6-115	Original 2nd	7-3.4.3 7-3.4.4	Original	7-14 7-14.1	2nd Original
6-116	Original	7-3.4.5	Original 7th*	7-14.1	1st
6-117	1st	7-3.4.6	2nd	7-14.3	Original
6-118	1st	7-3.4.7	Original	7-15	1 st
6-119 6-120	2nd 1st	7-3.4.8 7-3.4.9	Original	7-16 7-17	Original
6-120	1st 1st	7-3.4.9	Original Original	7-17	Original Original
6-122	1st	7-3.4.11	İst	7-19	Original
6-123	3rd	7-3.4.12	4th	7-20	Original
6-123.1 6-123.2	Original Original	7-3.4.13 7-3.5	6th* 20th*	7-21 7-22	4th 4th
6-123.2	Original	7-3.5.1	2001* 4th*	7-22	4ui 1st
6-125	Īst	7-3.5.2	1st	7-24	1st
6-126	2nd	7-3.5.3	Original	7-25	1st
6-127 6-128	1st 1st	7-3.5.4 7-3.5.5	1st 8th	7-26 7-27	2nd 3rd
6-129	2nd	7-3.5.6	2nd	7-27.1	Original
6-130	2nd	7-3.5.7	3rd	7-27.2	1 st
6-130.1	Original	7-3.5.8	Original	7-28	2nd
6-130.2 6-130.3	Original Original	7-3.5.9 7-3.5.10	Original Original	7-29 7-30	1st 2nd
6-131	2nd	7-3.5.11	1st	7-30.1	Original
6-132	1st	7-3.5.12	6th	7-30.2	Original
6-133	1st	7-3.5.13 7-3.6	6th*	7-30.3 7-30.4	Original
6-134 6-135	1st 2nd	7-3.6.1	19th* 4th*	7-30.4	Original 2nd
7-1	3rd	7-3.6.2	1st	7-31.1	Original
7-2	1st	7-3.6.3	Original	7-32	2nd
7-3 7-3.1	2nd 9th	7-3.6.4 7-3.6.5	1st 8th	7-33 7-34	1st 2nd
7-3.1	10th	7-3.6.6	3rd	7-34.1	5th
7-3.2.1	3rd	7-3.6.7	3rd	7-34.2	5th
7-3.2.2	1st	7-3.6.8	Original	7-34.3	4th
7-3.2.3 7-3.2.4	3rd 3rd*	7-3.6.9 7-3.6.10	Original Original	7-34.3.1 7-34.3.2	2nd Original
7-3.2.5	1st	7-3.6.11	1st	7-34.3.2	Original
7-3.2.6	1st	7-3.6.12	5th	7-34.3.4	Original
7-3.2.7	1st	7-3.6.13	6th*	7-34.4 7-34.4.1	6th
7-3.2.8 7-3.2.9	1st 3rd	7-3.7 7-4	5th 1st	7-34.4.1 7-34.5	1st Original
7-3.2.10	7th	7-5	1st	7-34.6	Original
7-3.3	14th*	7-5.1	Original	7-34.7	Original
7-3.3.1 7-3.3.2	5th*	7-6 7-6.1	3rd Original	7-34.8 7-34.9	Original
7-3.3.2	2nd 1st	7-0.1 7-7	Original 1st	7-34.9	Original 2nd
7-3.3.4	1st	7-8	2nd	7-34.11	1st
7-3.3.5	8th*	7-9	Original	7-35	1st
7-3.3.6 7-3.3.7	2nd 1st	7-10 7-10.1	2nd Original	7-36 7-37	2nd 1st
7-3.3.7	1st 1st	7-10.1	Original	7-38	1st
7-3.3.9	1st	7-10.3	Original	7-39	2nd
7-3.3.10	1st	7-11	Original	7-39.1	2nd
7-3.3.11 7-3.3.12	3rd 4th	7-12 7-13	1st 2nd	7-39.2 7-40	Original 1st
7-3.3.12.1	6th*	, 15	2110	7 10	150
	ecember 15, 2023	Tra	nsmittal No. 255		

Issued: December 15, 2023

## CHECK SHEET

$ \begin{array}{c ccccccccccccccccccccccccccccccccccc$	<u>Page</u>	Number of Revision Except as <u>Indicated</u>	Page	Number of Revision Except as <u>Indicated</u>	Page	Number of Revision Except as <u>Indicated</u>
$\begin{array}{c ccccccccccccccccccccccccccccccccccc$	7-42 7-43 7-44 7-45 7-46 7-47 7-48 7-50 7-51 7-52 7-53 7-54 7-55 7-56 7-57 7-58.1 7-58.2 7-59.1 7-60 7-61.1 7-61.2 7-61.3 7-61.4 7-61.2 7-61.3 7-61.4 7-61.5 7-61.6 7-61.7 7-61.8 7-61.9 7-63 8-1 8-2 8-3 8-4 8-5 8-6 8-7 8-8 8-8 8-7 8-8 8-7 8-8 8-7 8-8 8-7 8-8 8-10 8-11 8-12 8-13 8-14 8-15	Original Original Original Original Original Original Original Original Original Original Original Original Ist Ist Sth Original Sth Ist Sth Original Original Original Original Original Original Original Original Original Original Original Original Original Original Original Original Original Original Original Ist Sth Original Original Original Original Original Original Original Original Original Original Original Original Original Original Original Original Original Original Original Original Original Original Original Original Original Original Original Original Original Original Original Original Original Original Original Original Original Original Original Original Original Original Original Original Original Original Original Original Original Original Original Original Original Original Original Original Original Original Original Original Original Original Original Original Original Original Original Original Original Original Original Original Original Original Original Original Original Original Original Original Original Original Original Original Original Original Original Original Original Original Original Original Original Original Original Original Original Original Original Original Original Original Original Original Original Original Original Original Original Original Original Original Original Original Original Original Original Original Original Original Original Original Original Original Original Original Original Original Original Original Original Original Original Original Original Original Original Original Original Original Original Original Original Original Original Original Original Original Original Original Original Original Original Original Original Original Original Original Original Original Original Original Original Original Original Original Original Original	$\begin{array}{c} 8-18\\ 8-19\\ 8-20\\ 8-21\\ 8-22\\ 8-23\\ 8-24\\ 8-25\\ 8-26\\ 8-27\\ 8-28\\ 8-29\\ 8-30\\ 8-31\\ 8-32\\ 8-30\\ 8-31\\ 8-32\\ 8-33\\ 8-34\\ 8-35\\ 8-36\\ 8-37\\ 8-38\\ 8-39\\ 8-40\\ 8-41\\ 9-1\\ 10-1\\ 10-2\\ 10-3\\ 10-4\\ 10-5\\ 10-6\\ 10-7\\ 10-8\\ 11-1\end{array}$	1st 2nd* 1st Original 4th* Original Original Original Original Original Original Original Original Original Original Original Original Original Original Original Original Original Original Original Original Original Original Original Original Original Original Original Original Original Original Original Original Original Original Original Original Original Original Original Original Original Original Original Original Original Original Original Original Original Original Original Original Original Original Original Original Original Original Original Original Original Original Original Original Original Original Original Original Original Original Original Original Original Original Original Original Original Original Original Original Original Original Original Original Original Original Original Original Original Original Original Original Original Original Original Original Original Original Original Original Original Original Original Original Original Original Original Original Original Original Original Original Original Original Original Original Original Original Original Original Original Original Original Original Original Original Original Original Original Original Original Original Original Original Original Original Original Original Original Original Original Original Original Original Original Original Original Original Original Original Original Original Original Original Original Original Original Original Original Original	$\begin{array}{c} 13-1\\ 13-2\\ 13-3\\ 13-4\\ 13-5\\ 13-6\\ 13-7\\ 13-8\\ 13-9\\ 13-10\\ 13-11\\ 13-12\\ 13-13\\ 13-14\\ 13-15\\ 13-16\\ 13-17\\ 13-18\\ 13-19\\ 13-20\\ 13-20\\ 13-20\\ 13-20\\ 13-20\\ 13-20\\ 13-21\\ 13-21\\ 13-22\\ 13-23\\ 13-24\\ 13-25\\ 13-26\\ 13-27\\ 13-28\\ 13-29\\ 13-30\\ 13-31\\ 13-32\\ 13-33\\ 14-1\\ 15-1\\ 15-2\\ 15-3\\ 15-4\\ 15-5\\ 15-6\\ 15-7\\ 15-8\\ 15-9\end{array}$	lst lst Original Ist Original Original Ist Original Ist Original Ist Original 2nd 1st 2nd 3rd 2nd Original 2nd 1st 2nd Original 2nd Ist 2nd Original Original Original Original Original Original Original Original Original Original Original Original Original Original Original Original Original Original Original Original Original Ist Original Ist Original Ist Original Ist Original Ist Original Ist Original Ist Original Ist Original Ist Original Ist Original Ist Original Ist Original Ist Original Ist Original Ist Original Ist Original Ist Original Ist Original Ist Original Ist Original Ist Original Ist Original Ist Original Ist Original Ist Original Ist Original Ist Original Ist Original Ist Original Ist Original Ist Original Ist Original Ist Original Ist Original Ist Original Ist Original Ist Original Ist Original Ist Original Ist Original Ist Original Ist Original Ist Original Ist Original Ist Original Ist Original Ist Original Ist Original Ist Original Ist Original Ist Original Ist Original Ist Original Ist

\*Issued June 16, 2023

#### CHECK SHEET

$\begin{array}{ c c c c c c c c c c c c c c c c c c c$	Number of Revision Except as <u>Page</u> <u>Indicated</u>	Page	Number of Revision Except as <u>Indicated</u>	Page	Number of Revision Except as <u>Indicated</u>
15-43       Original       16-14       3rd       16-27.1.7       3rd         15-44       Original       16-15       2nd       16-27.1.8       Original         15-45       1st       16-16       1st       16-27.1.9       Original         15-46       Original       16-17       1st       16-27.1.9       Original         15-47       Original       16-17       1st       16-27.1.10       Original         15-48       Original       16-19       1st       16-27.1.11       1st         15-49       Original       16-19       1st       16-27.1.12       5th         15-50       Original       16-20       1st       16-27.1.13       2nd         15-51       Original       16-20       1st       16-27.1.14       6th*         15-52       Original       16-27.2       4th       16-28       2nd         15-54       Original       15-55       2nd       16-29       3rd         15-55       2nd       16-11       12th*       16-29       3rd         16-11       5th       16-11       12th*       16-29       3rd	15-12Original15-13Original15-14Original15-15Original15-16Original15-17Original15-18Original15-19Original15-20Original15-21Original15-221st15-23Original15-241st15-251st15-261st15-271st15-28Original15-30Original15-31Original15-32Original15-33Original15-341st15-35Original15-36Original15-371st15-381st15-381st15-39Original15-401st15-41Original15-42Original15-43Original15-44Original15-451st15-46Original15-51Original15-52Original15-54Original15-552nd15-54Original15-552nd15-552nd15-552nd16-112th*	$\begin{array}{c} 16-1.1.4\\ 16-1.1.5\\ 16-1.1.6\\ 16-1.1.7\\ 16-1.1.8\\ 16-1.1.9\\ 16-1.1.10\\ 16-1.1.10\\ 16-1.1.10\\ 16-1.1.11\\ 16-1.2\\ 16-2\\ 16-2\\ 16-3\\ 16-4\\ 16-4.1\\ 16-5\\ 16-5.1\\ 16-6\\ 16-7\\ 16-8\\ 16-8.1\\ 16-8.2\\ 16-9\\ 16-10\\ 16-11.1\\ 16-11.2\\ 16-11.3\\ 16-11.4\\ 16-11.2\\ 16-12.2\\ 16-12.1\\ 16-12.2\\ 16-13\\ 16-14\\ 16-15\\ 16-16\\ 16-17\\ 16-18\\ 16-19\\ \end{array}$	2nd 4th 3rd 2nd 1st 1st 1st 1st 4th Original 2nd Original 1st Original 2nd 2nd 1st Original Original Original Original Original Original Original Original Original Original Original Original Original Ist Original 1st Original Ist Original Ist Original Ist Original Original Original Original Ist Original Ist Original Ist Original Ist Srd 3rd 1st 1st	$\begin{array}{c} 16-20.2\\ 16-20.3\\ 16-20.4\\ 16-20.5\\ 16-21\\ 16-22\\ 16-23\\ 16-24\\ 16-25\\ 16-26\\ 16-27\\ 16-27.0\\ 16-27.0\\ 16-27.0.1\\ 16-27.0.2\\ 16-27.0.3\\ 16-27.0.3\\ 16-27.0.4\\ 16-27.0.5\\ 16-27.0.6\\ 16-27.0.7\\ 16-27.0.8\\ 16-27.0.9\\ 16-27.0.10\\ 16-27.0.10\\ 16-27.0.11\\ 16-27.0.12\\ 16-27.0.13\\ 16-27.1.1\\ 16-27.1.2\\ 16-27.1.3\\ 16-27.1.5\\ 16-27.1.5\\ 16-27.1.6\\ 16-27.1.7\\ 16-27.1.8\\ 16-27.1.9\\ 16-27.1.10\\ 16-27.1.10\\ 16-27.1.11\\ 16-27.1.12\\ 16-27.1.11\\ 16-27.1.2\\ 16-27.1.11\\ 16-27.1.12\\ 16-27.1.13\\ 16-27.1.14\\ 16-27.1.14\\ 16-27.2\\ 16-28\end{array}$	Original 1st Original 3rd Original Original 1st Original 1st 1st* 1st* 1st* 1st* 1st Original Original Original Original Original Original Original Sth 8th 5th 3rd Original Original Original Original Sth 8th 5th 3rd Original Original Original Original Sth 8th 5th 3rd Original Original Sth 8th 5th 3rd Original Original Original Original Original Sth 8th 5th 3rd Original Original Sth 8th 5th 3rd Original Original Sth 8th 5th 8th 5th 3rd Original Original Original Original Original Sth 8th 5th 8th 5th 8th 5th 8th 5th 8th 5th 7th 7th 7th 7th 7th 7th 7th 7

\*Issued December 15, 2023

#### CHECK SHEET

	Number of Revision Except as <u>Indicated</u>
$\begin{array}{c} 16-30\\ 16-31\\ 16-32\\ 16-33\\ 16-34\\ 16-35\\ 16-36\\ 16-37\\ 16-38\\ 16-38,1\\ 16-38,2\\ 16-38,3\\ 16-38,3\\ 16-38,3\\ 16-38,3\\ 16-38,5\\ 16-38,5\\ 16-38,6\\ 16-38,7\\ 16-38,8\\ 16-39\\ 16-39,1\\ 16-40,3\\ 16-40,1\\ 16-40,2\\ 16-40,3\\ 16-40,3\\ 16-40,5,0\\ 16-40,5,0\\ 16-40,5,0\\ 16-40,5,0\\ 16-40,5,0\\ 16-40,5,0\\ 16-40,5,0\\ 16-40,5,0\\ 16-40,5,0\\ 16-40,5,0\\ 16-40,5,2,1\\ 16-40,5,2,3\\ 16-40,5,2,3\\ 16-40,5,2,5\\ 16-40,5,2,5\\ 16-40,5,2,5\\ 16-40,5,2,5\\ 16-40,5,2,5\\ 16-40,5,2,7\\ 16-40,5,2,8\\ 16-40,5,2,7\\ 16-40,5,2,8\\ 16-40,5,3\\ 16-40,6\\ 16-40,7\\ 16-40,7\\ 16-40,8\\ 16-40,8\\ 16-40,8\\ 16-40,8\\ 16-40,9\\ \end{array}$	2nd 2nd 2nd 7th* 2nd 8th* 3rd 7th* Original Original Original Original Original Original Original Original Original Original Original Original Original Original Original Original Original Original Original Original Original Original Original Original Original Original Original Original Original Original Original Original Original Original Original Original Original Original Ist Ist Ist Original Original Original Original Original Original Original Original Original Original Original Original Original Original Original Original Original Original Original Original Original Original Original Original Original Original Original Original Original Original Original Original Original Original Original Original Original Original Original Original Original Original Original Original Original Original Original Original Original Original Original Original Original Original Original Original Original Original Original Original Original Original Original Original Original Original Original Original Original Original Original Original Original Original Original Original Original Original Original Original Original Original Original Original Original Original Original Original Original Original Original Original Original Original Original Original Original Original Original Original Original Original Original Original

\*Issued October 17, 2019

#### **CHECK SHEET**

	Number of		Number of		Number of
	Revision Except as		Revision Except as		Revision Except as
<b>Page</b>	Indicated	Page	<b>Indicated</b>	<u>Page</u>	Indicated
16-40.10	1st	16-48	1st	16-61.1	Original
16-40.11	2nd	16-49	2nd	16-62	2nd
16-40.12	2nd	16-49.1	1st	16-63	Original
16-40.12.0	2nd	16-50	3rd	16-64	Original
16-40.12.1	Original	16-50.1 16-50.2	3rd 2nd	16-65 16-66	Original Original
16-40.12.2 16-40.12.3	Original 1st	16-50.2	2nd 2nd	16-67	Original
16-40.12.3	Original	16-50.4	1st	16-68	Original
16-40.13	3rd	16-50.5	1st 1st	16-69	Original
16-40.14	6th	16-50.6	1st	16-70	Original
16-40.15	6th	16-50.7	Original	16-71	3rd
16-40.16	3rd	16-50.8	Original	16-72	1st
16-40.17	3rd	16-50.9	Original	16-72.1	3rd
16-40.18	3rd	16-50.10	Original	16-72.1.1	Original
16-40.18.1 16-40.19	Original 3rd	16-50.11	Original	16-72.2	Original
16-40.20	3rd	16-50.12	Original	16-73	2nd
16-40.21	3rd	16-50.13	Original	16-74 16-75	Original
16-40.22	3rd	16-50.14 16-50.15	Original Original	16-76	Original Original
16-40.23	3rd	16-51	2nd	16-70	Original
16-40.23.1	Original	16-51.1	Original	16-78	1st
16-40.24	2nd	16-51.2	Original	16-78.1	Original
16-40.25 16-40.26	2nd 1st	16-52	2nd	16-78.2	Original
16-40.27	4th	16-52.1	Original	16-78.3	Original
16-40.27.0.1	Original	16-53	Original	16-78.4	Original
16-40.27.0.2	Original	16-54	Original	16-78.5 16-78.6	Original Original
16-40.27.1	Original	16-55	1st	16-78.7	Original
16-40.27.2	Original	16-55.1	Original	16-78.8	Original
16-40.27.3	Original	16-55.2	1st Original	16-78.9	Original
16-40.27.4 16-40.27.5	Original Original	16-55.3 16-56	Original Original	16-78.10	Original
16-40.27.6	Original	16-57	1st	16-78.11	Original
16-40.27.7	Original	16-58	1st 1st	16-78.12 16-78.13	Original
16-40.27.8	Original	16-59	1st	16-78.14	Original Original
16-40.27.9	Original	16-60	1st	16-78.15	Original
16-40.28	1st	16-60.1	Original	16-78.16	Original
16-40.29 16-40.30	1st 1st	16-60.2	Original	16-79	10th
16-40.31	1st 1st	16-60.3	Original	16-79.1	2nd
16-41	7th	16-61	15th*	16-79.2	Original
16-41.1	6th	16-61.0	1st	16-80 16-81	3rd 4th
16-41.2	2nd	16-61.0.1	2nd	16-81.1	2nd
16-41.3	1st	16-61.0.2 16-61.0.3	1st 2nd	16-82	3rd
16-42	2nd	16-61.0.4	5th	16-83	5th
16-43	1st	16-61.0.5	2nd	16-84	3rd
16-44	2nd	16-61.0.6	2nd 2nd	16-84.1	1st
16-45	3rd 2nd	16-61.0.7	1st	16-85	3rd
16-46 16-47	2nd	16-61.0.8	1st	16-86 16-87	4th 4th
16-47	1st	16-61.0.9	1st	16-88	2nd
		16-61.0.10	3rd	16-89	4th
*Issued Deco	ember 15, 2023	Trans	mittal No. 255		

## CHECK SHEET

Daga	Number of Revision Except as	Paga	Number of Revision Except as	Page	Number of Revision Except as
Page 16-90 16-91 16-92.1 16-92.2 16-93 16-94 16-95 16-96 16-97 16-98 16-99 16-100 16-101 16-102 16-103 16-104 16-105 16-106 16-107 16-108 16-109 16-110 16-111 16-112 16-113 16-114 16-115 16-116 16-117	Indicated 2nd 3rd 3rd Original Original 2nd 2nd 2nd 2nd 2nd 2nd 2nd 2nd	Page $17-1$ $17-2$ $17-3$ $17-4$ $17-5$ $17-5.1$ $17-5.2$ $17-6$ $17-7$ $17-8$ $17-9$ $17-10$ $17-11$ $17-12$ $17-13$ $17-14$ $17-15$ $17-16$ $17-17$ $17-18$ $17-19$ $17-20$ $17-21$ $17-22$ $17-23$ $17-24$ $17-25$ $17-26$ $17-27$ $17-28$ $17-29$	Indicated Original 11th 8th 15th 7th 9th 3rd 1st 4th 10th 1st 1st 1st 1st 1st 1st 1st 1st 1st 1st	Page $17-30$ $17-31$ $17-32$ $17-33$ $17-34$ $17-35$ $17-36$ $17-37$ $17-36$ $17-37$ $17-38$ $17-39$ $17-40$ $17-41$ $17-42$ $17-43$ $17-43$ $17-46$ $17-47$ $17-48$ $17-49$ $17-50$ $17-51$ $17-52$ $17-53$ $17-58$ $17-59$ $17-59$	Indicated 3rd 1st 1st 2nd 5th 5th 1st 1st 1st 1st 1st 1st 1st 1st
*Issued Ma	arch 17, 2020			l	

Transmittal No. 229

Effective: April 1, 2020

#### CHECK SHEET

Page 17-60Indicated SthPage 17-107Indicated Original 17-107Page StrIndicated Std17-618th17-1071st17-1413rd17-62.11st17-1096th17-1424th17-631st17-1096th17-143.37th17-641st17-110Original17-143.11st17-652nd17-112Original17-144.33rd17-662nd17-112Original17-146.33rd17-672nd17-112.44th17-146.33rd17-681st17-112.44th17-146.33rd17-701st17-112.44th17-146.51st17-711st17-112.62nd17-146.51st17-722nd17-112.62nd17-146.51st17-738th17-112.62nd17-1483rd17-741st17-112.95th17-1483rd17-751st17-112.10.110th17-15121st17-76.14th17-112.1010th17-152Original17-76.31st17-112.1116th17-1555th17-77.11st17-112.1215th17-1555th17-76.31st17-112.1010th17-1555th17-76.14th17-112.1116th17-1555th17-77.88th*17-112.1116th17-1555		Number of Revision Except as	Number of Revision Except as		Number of Revision Except as
17-618th17-107 $\hat{fst}$ 17-141 $\hat{3}$ rd17-621 st17-1082nd17-1437th17-631 st17-1096th17-143.11 st17-641 st17-110Original17-143.11 st17-652nd17-111Original17-144.33rd17-662nd17-112Original17-145.33rd17-672nd17-112Original17-146.16th17-682nd17-112.44th17-146.33rd17-701 st17-112.44th17-146.33rd17-711 st17-112.44th17-146.51 st17-722nd17-112.44th17-146.51 st17-738th17-112.44th17-146.51 st17-731 st17-112.44th17-146.51 st17-738th17-112.74th17-146.51 st17-741 st17-112.74th17-1491 sth17-751 st17-112.95th17-1501 sth17-76.14th17-112.10.110th17-1512 1 st17-76.31 st17-112.141 sth17-1520 riginal17-77.88th*17-112.141 sth17-1555th17-788th*17-112.141 sth17-1530 riginal17-76.14th17-112.161 4th17-1555th17-77.88			<u>Page</u> <u>Indicated</u>	Page	Indicated
$\begin{array}{cccccccccccccccccccccccccccccccccccc$					
$\begin{array}{cccccccccccccccccccccccccccccccccccc$			17-112 Original		
$\begin{array}{cccccccccccccccccccccccccccccccccccc$			1/-112.1 4th		
$17-70$ 1st $17-112.4$ 4th $17-146.5$ 1st $17-71$ 1st $17-112.5$ 4th $17-146.5$ 1st $17-72$ 2nd $17-112.6$ 2nd $17-146.5$ 1st $17-73$ 8th $17-112.7$ 4th $17-148$ 3rd $17-73$ 1st $17-112.7$ 4th $17-148$ 3rd $17-74$ 1st $17-112.7$ 4th $17-148$ 3rd $17-75$ 1st $17-112.10$ 1th $17-150$ 18th $17-76.1$ 4th $17-112.10$ 1th $17-150$ 21st $17-76.2$ 1st $17-112.10$ 10th $17-153$ Original $17-76.3$ 1st $17-112.11$ 16th $17-155$ Original $17-76.3$ 1st $17-112.14$ 15th $17-155$ 5th $17-77$ 3rd $17-112.14$ 15th $17-155$ 6th $17-79$ $17th^*$ $17-112.14$ 15th $17-157$ 20th $17-79$ $17th^*$ $17-112.16$ 14th $17-158$ 9th $17-78$ $17th^*$ $17-112.17$ 2nd $17-160$ 14th $17-82$ $13th$ $17-113$ 6th $17-160$ 14th $17-84$ Original $17-115$ 14th $17-160$ 14th $17-84$ Original $17-116$ 14th $17-160$ 14th $17-84$ Original $17-115$ 14th $17-166$ 21st $17-84$ Original $17-116$ 14th $17-166$ 21st $17-84$ </td <td></td> <td></td> <td>1/-112.2 2nd <math>17,112.2</math> 4th</td> <td></td> <td>2nd</td>			1/-112.2 2nd $17,112.2$ 4th		2nd
$\begin{array}{cccccccccccccccccccccccccccccccccccc$					
$\begin{array}{cccccccccccccccccccccccccccccccccccc$					
$\begin{array}{cccccccccccccccccccccccccccccccccccc$	1771		17-112.5 411 17 112 6 2nd		
$\begin{array}{cccccccccccccccccccccccccccccccccccc$			17-112.0 2110 17 112 7 Ath		
$\begin{array}{cccccccccccccccccccccccccccccccccccc$			17-112.7 4th $17-112.8$ 4th		
$\begin{array}{cccccccccccccccccccccccccccccccccccc$			17-112.0 5th		
17.761st $17.112.10.1$ 10th $17.152$ Original $17.76.1$ 4th $17.112.11$ 16th $17.153$ Original $17.76.1$ 1st $17.112.12$ 15th $17.154$ Original $17.76.3$ 1st $17.112.13$ 16th* $17.155$ 5th $17.77$ 3rd $17.112.14$ 15th $17.155$ 5th $17.78$ 8th* $17.112.15$ 15th $17.157$ 20th $17.79$ $17th*$ $17.112.16$ 14th $17.158$ 9th $17.79$ $17th*$ $17.112.17$ 2nd $17.159$ 14th $17.80$ 19th* $17.112.17$ 2nd $17.150$ 14th $17.81$ 22nd $17.114$ 5th $17.160$ 14th $17.82$ 13th $17.115.1$ 3rd $17.162$ 4th $17.84$ Original $17.115.1$ 3rd $17.163$ 5th $17.84$ Original $17.117$ 3rd $17.164$ 21st $17.85$ Original $17.117$ 3rd $17.166$ 21st $17.84$ Original $17.120$ 5th $17.166$ 21st $17.84$ 20th $17.123$ 7th $17.169.1$ 10th $17.99$ 8th $17.123$ 7th $17.169.2$ 8th $17.92$ 5th $17.126$ 4th $17.170$ Original $17.94$ 5th $17.126$ 4th $17.170$ Original $17.99$ 12st $17.126$ 4th $17.170$ Original $17.9$			17-112.10 11th		
$\begin{array}{cccccccccccccccccccccccccccccccccccc$					
$\begin{array}{cccccccccccccccccccccccccccccccccccc$	17-76.1		17-112.11 16th		Original
$\begin{array}{cccccccccccccccccccccccccccccccccccc$	17-76.2	1st			Original
$17-78$ $8th^*$ $17-112.15$ $15th$ $17-157$ $20th$ $17-79$ $17th^*$ $17-112.16$ $14th$ $17-159$ $9th$ $17-79.1$ Original* $17-112.17$ $2nd$ $17-159$ $14th$ $17-82$ $19th^*$ $17-112.17$ $2nd$ $17-159$ $14th$ $17-81$ $22nd$ $17-114$ $5th$ $17-160$ $14th$ $17-82$ $13th$ $17-115$ $14th$ $17-161$ $6th$ $17-83$ Original $17-115.1$ $3rd$ $17-163$ $5th$ $17-84$ Original $17-117$ $3rd$ $17-165$ $9th$ $17-85$ Original $17-117$ $3rd$ $17-166$ $21st$ $17-86$ $4th$ $17-118$ $3rd$ $17-166$ $21st$ $17-87$ $4th$ $17-120$ $5th$ $17-168$ $11th$ $17-88$ $20th$ $17-122$ $1th$ $17-169$ $0riginal$ $17-90$ $8th$ $17-122$ $1th$ $17-169.2$ $8th$ $17-91$ $9th$ $17-125$ $8th$ $17-170$ $0riginal$ $17-94$ $5th$ $17-126$ $4th$ $17-170$ $0riginal$ $17-95$ $21st$ $17-126$ $4th$ $17-170$ $0riginal$ $17-96$ $8th$ $17-128$ $4th$ $17-170$ $0riginal$ $17-99$ $12th$ $17-130$ $4th$ $17-170$ $0riginal$ $17-99$ $12th$ $17-130$ $4th$ $17-170$ $0riginal$ $17-99$ $12t$	17-76.3		17-112.13 16th*		
$\begin{array}{cccccccccccccccccccccccccccccccccccc$					
$\begin{array}{cccccccccccccccccccccccccccccccccccc$					
$\begin{array}{cccccccccccccccccccccccccccccccccccc$	17-79		17-112.16 14th		
$\begin{array}{cccccccccccccccccccccccccccccccccccc$		Original*			
$\begin{array}{cccccccccccccccccccccccccccccccccccc$					
17-83Original $17-115.1$ $3rd$ $17-163$ $5th$ $17-84$ Original $17-116$ $11th$ $17-164$ $21st$ $17-85$ Original $17-117$ $3rd$ $17-165$ $9th$ $17-86$ 4th $17-118$ $3rd$ $17-166$ $21st$ $17-87$ 4th $17-120$ $5th$ $17-166$ $21st$ $17-89$ 8th $17-120$ $5th$ $17-168$ $11th$ $17-90$ 8th $17-122$ $5th$ $17-169$ $0riginal$ $17-90$ 8th $17-123$ $7th$ $17-169.1$ $10th$ $17-92$ $5th$ $17-124$ $9th$ $17-170$ $0riginal$ $17-93$ 4th $17-125$ $8th$ $17-170$ $0riginal$ $17-94$ $5th$ $17-126$ $4th$ $17-173$ $0riginal$ $17-95$ $21st$ $17-127$ $4th$ $17-173$ $0riginal$ $17-96$ $8th$ $17-129$ $10th$ $17-176$ $1st$ $17-97$ $19th$ $17-130$ $4th$ $17-176$ $1st$ $17-99$ $12th$ $17-130$ $4th$ $17-177$ $2nd$ $17-100$ $0riginal$ $17-133$ $6th$ $17-178$ $4th$ $17-100$ $0riginal$ $17-134$ $3rd$ $17-180$ $0riginal$ $17-102$ $0riginal$ $17-135$ $3rd$ $17-180$ $0riginal$	1/-81				
17-84Original $17-116$ $11$ th $17-164$ $21$ st $17-85$ Original $17-117$ $3$ rd $17-165$ $9$ th $17-86$ $4$ th $17-118$ $3$ rd $17-166$ $21$ st $17-87$ $4$ th $17-119$ $3$ rd $17-166$ $21$ st $17-88$ $20$ th $17-120$ $5$ th $17-167$ $19$ th $17-89$ $8$ th $17-122$ $5$ th $17-169$ $0$ riginal $17-90$ $8$ th $17-122$ $1$ th $17-169.1$ $10$ th $17-91$ $9$ th $17-123$ $7$ th $17-169.2$ $8$ th $17-92$ $5$ th $17-124$ $9$ th $17-170$ $0$ riginal $17-93$ $4$ th $17-126$ $4$ th $17-170$ $0$ riginal $17-94$ $5$ th $17-126$ $4$ th $17-172$ $0$ riginal $17-95$ $21$ st $17-126$ $4$ th $17-173$ $0$ riginal $17-96$ $8$ th $17-128$ $4$ th $17-175$ $0$ riginal $17-97$ $19$ th $17-129$ $10$ th $17-176$ $1$ st $17-99$ $12$ th $17-131$ $10$ th $17-176$ $1$ st $17-100$ $0$ riginal $17-133$ $6$ th $17-178.1$ $8$ th $17-101$ $0$ riginal $17-134$ $3$ rd $17-180$ $0$ riginal $17-102$ $0$ riginal $17-135$ $3$ rd $17-180$ $0$ riginal					
17-85Original $17-117$ $3rd$ $17-165$ $9th$ $17-86$ $4th$ $17-118$ $3rd$ $17-166$ $21st$ $17-87$ $4th$ $17-119$ $3rd$ $17-166$ $21st$ $17-87$ $4th$ $17-120$ $5th$ $17-167$ $19th$ $17-89$ $8th$ $17-121$ $5th$ $17-169$ $0riginal$ $17-90$ $8th$ $17-122$ $11th$ $17-169.1$ $10th$ $17-91$ $9th$ $17-123$ $7th$ $17-169.2$ $8th$ $17-92$ $5th$ $17-126$ $4th$ $17-170$ $0riginal$ $17-93$ $4th$ $17-126$ $4th$ $17-170$ $0riginal$ $17-94$ $5th$ $17-126$ $4th$ $17-172$ $0riginal$ $17-95$ $21st$ $17-127$ $4th$ $17-173$ $0riginal$ $17-96$ $8th$ $17-129$ $10th$ $17-175$ $0riginal$ $17-97$ $19th$ $17-130$ $4th$ $17-176$ $1st$ $17-98$ $16th$ $17-131$ $10th$ $17-177$ $2nd$ $17-100$ $0riginal$ $17-133$ $6th$ $17-178$ $4th$ $17-101$ $0riginal$ $17-134$ $3rd$ $17-180$ $0riginal$ $17-102$ $0riginal$ $17-135$ $3rd$ $17-180$ $0riginal$					
$\begin{array}{cccccccccccccccccccccccccccccccccccc$	17-84 17-85			17-104	
$\begin{array}{cccccccccccccccccccccccccccccccccccc$					
$\begin{array}{cccccccccccccccccccccccccccccccccccc$					
$\begin{array}{cccccccccccccccccccccccccccccccccccc$					
$\begin{array}{cccccccccccccccccccccccccccccccccccc$			17-121 5th		
$\begin{array}{cccccccccccccccccccccccccccccccccccc$	17-90		17-122 11th		
$\begin{array}{cccccccccccccccccccccccccccccccccccc$					8th
$\begin{array}{cccccccccccccccccccccccccccccccccccc$					
$\begin{array}{cccccccccccccccccccccccccccccccccccc$		4th			Original
$\begin{array}{cccccccccccccccccccccccccccccccccccc$					Original
17-9719th17-12910th17-175Original17-9816th17-1304th17-1761st17-9912th17-13110th17-1772nd17-100Original17-1325th17-1784th17-101.16th17-1336th17-178.18th17-102Original17-1353rd17-180Original					
17-9816th17-1304th17-1761st17-9912th17-13110th17-1772nd17-100Original17-1325th17-1784th17-100.16th17-1336th17-178.18th17-101Original17-1343rd17-179Original17-102Original17-1353rd17-180Original					
17-9912th17-13110th17-1772nd17-100Original17-1325th17-1784th17-100.16th17-1336th17-178.18th17-101Original17-1343rd17-179Original17-102Original17-1353rd17-180Original					Original
17-100Original17-1325th17-1784th17-100.16th17-1336th17-178.18th17-101Original17-1343rd17-179Original17-102Original17-1353rd17-180Original					
17-100.16th17-1336th17-178.18th17-101Original17-1343rd17-179Original17-102Original17-1353rd17-180Original					
17-101Original17-1343rd17-179Original17-102Original17-1353rd17-180Original					
17-102 Original 17-135 3rd 17-180 Original					
0					
1/-103 Oliginal 1/-130 STU 1/-181 Oliginal	17-103	Original	17-136 3rd	17-181	Original
17-104 Original 17-137 3rd 17-181.1 2nd					
17-105 Original 17-138 3rd 17-181.2 13th			17-138 3rd	17-181.2	13th
17-139 3rd 17-181.3 13th		-	17-139 3rd	17-181.3	13th
*Issued September 15, 2023	*Issued Sep	ptember 15, 2023			
Transmittal No. 254			Transmittal No. 254	4	

Issued: September 15, 2023

# CHECK SHEET

Page	Number of Revision Except as <u>Indicated</u>	Page	Number of Revision Except as <u>Indicated</u>	Page	Number of Revision Except as <u>Indicated</u>
17-181.4 17-181.5 17-181.6 17-182 17-183 17-184 17-185 17-186 17-187 17-188 17-189 17-190 17-191 17-192 17-193 17-194 17-195 17-196 17-197 17-198 17-199 17-200 17-201 17-202 17-203 17-204 17-204 17-204 17-205 17-206 17-207 17-208 17-207 17-208 17-209 17-210 17-210 17-210 17-210 17-210 17-210 17-211 17-212 17-213 17-214 17-215 17-216.1 17-216.1 17-216.5 17-216.3 17-216.4 17-216.5 17-216.5 17-216.1 17-216.5 17-216.1 17-216.5 17-216.1 17-216.5 17-216.1 17-216.5 17-216.1 17-216.5 17-216.1 17-216.5 17-216.1 17-216.5 17-216.1 17-216.5 17-216.1 17-216.5 17-216.1 17-216.5 17-216.1 17-216.5 17-216.1 17-216.5 17-216.1 17-216.5 17-216.1 17-216.5 17-216.1 17-216.2 17-216.5 17-216.1 17-217-218 17-218 17-219 17-220 *Issued Ma	12th 9th 11th 2nd 4th 6th 18th 18th 18th 23rd 1st 1st 1st 9th 9th 24th 11th 20th 23rd 9th 8th 9th 24th 18th 24th 18th 24th 23rd 10th 12th 2nd 1st	17-221 17-222 17-223 17-224 17-225 17-226 17-227 17-228 17-230 17-231 17-232 17-233 17-234 17-235 17-236 17-237 17-238 17-239 17-239 17-239 17-239 17-239 17-239 17-239 17-239 17-240 17-241 17-242 17-243 17-244 17-245 17-246 17-247 17-248 17-248 17-248 17-248 17-248 17-248 17-248 17-251 17-251 17-251 17-251 17-251 17-251 17-251 17-251 17-251 17-251 17-251 17-251 17-251 17-251 17-251 17-251 17-251 17-251 17-251 17-251 17-251 17-251 17-251 17-251 17-251 17-251 17-251 17-251 17-251 17-251 17-251 17-251 17-251 17-251 17-251 17-251 17-251 17-251 17-251 17-251 17-251 17-251 17-251 17-251 17-251 17-251 17-251 17-251 17-251 17-251 17-251 17-251 17-251 17-251 17-251 17-251 17-251 17-251 17-251 17-251 17-251 17-251 17-251 17-251 17-251 17-251 17-251 17-251 17-251 17-251 17-251 17-251 17-251 17-251 17-251 17-251 17-251 17-251 17-251 17-251 17-251 17-251 17-251 17-251 17-251 17-251 17-251 17-251 17-251 17-251 17-251 17-251 17-251 17-251 17-251 17-251 17-251 17-251 17-251 17-251 17-251 17-251 17-251 17-251 17-251 17-251 17-251 17-251 17-251 17-251 17-251 17-251 17-251 17-251 17-251 17-251 17-251 17-251 17-251 17-251 17-251 17-251 17-251 17-251 17-251 17-251 17-251 17-251 17-251 17-251 17-251 17-251 17-251 17-251 17-251 17-251 17-251 17-251 17-251 17-251 17-251 17-251 17-251 17-251 17-251 17-251 17-251 17-251 17-251 17-251 17-251 17-251 17-251 17-251 17-251 17-251 17-251 17-251 17-251 17-251 17-251 17-251 17-251 17-251 17-251 17-251 17-251 17-251 17-251 17-251 17-251 17-251 17-251 17-251 17-251 17-254 17-254	20th Original Original Sth 4th 20th 17th 18th 10th 5th 4th 5th 19th 7th 20th 19th 10th Original 9th 9th 9th Original Original Original Original Original Original Original Original Original Original Original Original Original Original Original Original Original Original Original Original Original Original Original Original Ist 5th 4th 4th 4th 4th 2nd 9th 11th* 10th* 11th* 10th* 11th* 10th* 11th* 10th* 14th 14th 14th 15t	$\begin{array}{c} 17-255\\ 17-256\\ 17-257\\ 17-258\\ 17-259\\ 17-260\\ 17-261\\ 17-262\\ 17-263\\ 17-263\\ 17-264\\ 17-265\\ 17-266\\ 17-267\\ 17-268\\ 17-269\\ 17-270\\ 17-271\\ 17-272\\ 17-273\\ 17-274\\ 17-274.1\\ 17-275\\ 17-276\\ 17-277\\ 17-278\\ 17-278\\ 17-278\\ 17-280\\ 17-280\\ 17-281\\ 17-280\\ 17-281\\ 17-283\\ 17-283\\ 17-283\\ 17-286.1\\ 17-286.1\\ 17-286.1\\ 17-286.1\\ 17-286.3\\ 17-286.3\\ 17-286.3\\ 17-286.3\\ 17-286.4\\ 17-287\\ 17-288\\ 17-290\\ 17-291\\ 17-292\\ 17-293\\ 17-294\\ 17-295\\ 17-296\\ 17-297\\ 17-298\\ 17-299\\ 17-299\\ 17-299\\ 17-299\\ 17-299\\ 17-299\\ 17-299\\ 17-299\\ 17-299\\ 17-299\\ 17-299\\ 17-299\\ 17-299\\ 17-299\\ 17-299\\ 17-299\\ 17-300\\ \end{array}$	16th 23rd 1st 1st 1st 1st 5th 21st 9th 11th 13th 8th 5th 22nd 9th 20th 15th 11th 9th 1st 1st 1st 1st 1st 1st 1st 1st 1st 1st

## CHECK SHEET

<u>Page</u>	Number of Revision Except as <u>Indicated</u>	Page	Number of Revision Except as <u>Indicated</u>	Page	Number of Revision Except as <u>Indicated</u>
17-301 17-302 17-303 17-304 17-305 17-306 17-307 17-308 17-309 17-309 17-309 17-309 17-309 17-311 17-312 17-313 17-314 17-315 17-316 17-317 17-318 17-317 17-318 17-318 17-318 17-320 17-321 17-321 17-321 17-321 17-321 17-321 17-321 17-321 17-322 17-323 17-324 17-325 17-326 17-327 17-328 17-326 17-327 17-328 17-329 17-330 17-331 17-332 17-336 17-337 17-338 17-336 17-337 17-338 17-339 17-340 17-341 17-342	4th 4th 4th 23rd* 7th* 24th* 7th* 16th* 6th Original 9th 12th* Original Original Original Original Original Original Original Original Original Original Original Original Original Original Original Srd 4th 4th 10th* Original Original Original Original Original Original Srd 3rd 4th 5th 1st 1st 1st 1st 1st 1st 1st 1st 1st 1st	17-343 17-344 17-345 17-346 17-347 17-348 17-349 17-350 17-351 17-352 17-353 17-353 17-354 17-355 17-356 17-356 17-356 17-356 17-356 17-360 17-361 17-362 17-363 17-364 17-365 17-364 17-365 17-364 17-365 17-368 17-368 17-369 17-370 17-371 17-378 17-370 17-373 17-374 17-375 17-376 17-377 17-378 17-378 17-379 17-380 17-381 17-382 17-383 17-384 17-385 17-386 17-387 17-388	6th1st1st1st1st1st1st1st1st1st1st1st1st1st1st1st1st1st1st1st1st1st1st1st1st1st1st1st1st1st1st1st1st1st1st1st1st1st1st1st1st1st1st1st1st1st1st1st1st1st1st1st1st1st1st1st1st1st1st1st1st1st1st1st1st1st1st1st1st1st1st1st1st1st1st1st1st1st1st1st1st1st1st1st1st1st1st1st1st1st1st1st1st1st1st1st1st<	$\begin{array}{c} 17-389\\ 17-390\\ 17-391\\ 17-392\\ 17-393\\ 17-394\\ 17-395\\ 17-396\\ 17-397\\ 17-398\\ 17-397\\ 17-398\\ 17-399\\ 17-400\\ 17-401\\ 17-402\\ 17-403\\ 17-404\\ 17-405\\ 17-406\\ 17-407\\ 17-408\\ 17-409\\ 17-409\\ 17-410\\ 17-411\\ 17-412\\ 17-413\\ 17-414\\ 17-415\\ 17-415\\ 17-415\\ 17-415\\ 17-415\\ 17-415\\ 17-415\\ 17-416\\ 17-417\\ 17-418\\ 17-419\\ 17-420\\ 17-421\\ 17-422\\ 17-423\\ 17-424\\ 17-425\\ 17-426\\ 17-427\\ 17-427\\ 17-427\\ 17-427\\ 17-427\\ 17-427\\ 17-427\\ 17-427\\ 23\\ 17-427\\ 23\\ 17-427\\ 23\\ 17-427\\ 23\\ 17-427\\ 23\\ 17-427\\ 23\\ 17-427\\ 23\\ 17-427\\ 23\\ 17-427\\ 23\\ 17-427\\ 23\\ 17-427\\ 23\\ 17-427\\ 23\\ 17-427\\ 23\\ 17-427\\ 23\\ 17-427\\ 23\\ 17-427\\ 23\\ 17-427\\ 23\\ 17-427\\ 23\\ 17-427\\ 23\\ 17-427\\ 23\\ 17-427\\ 23\\ 17-427\\ 23\\ 17-427\\ 23\\ 17-427\\ 23\\ 17-427\\ 23\\ 17-427\\ 23\\ 17-427\\ 23\\ 17-427\\ 23\\ 17-427\\ 23\\ 17-427\\ 23\\ 17-427\\ 23\\ 17-427\\ 23\\ 17-427\\ 23\\ 17-427\\ 23\\ 17-427\\ 23\\ 17-427\\ 23\\ 17-427\\ 23\\ 17-427\\ 23\\ 17-427\\ 23\\ 17-427\\ 23\\ 17-427\\ 23\\ 17-427\\ 23\\ 17-427\\ 23\\ 17-427\\ 23\\ 17-427\\ 23\\ 17-427\\ 23\\ 17-427\\ 23\\ 17-427\\ 23\\ 17-427\\ 23\\ 17-427\\ 23\\ 17-427\\ 23\\ 17-427\\ 23\\ 17-427\\ 23\\ 17-427\\ 23\\ 17-427\\ 23\\ 17-427\\ 23\\ 17-427\\ 23\\ 17-427\\ 23\\ 17-427\\ 23\\ 17-427\\ 23\\ 17-427\\ 23\\ 17-427\\ 23\\ 17-427\\ 23\\ 17-427\\ 23\\ 17-427\\ 23\\ 17-427\\ 23\\ 17-427\\ 23\\ 17-427\\ 23\\ 17-427\\ 23\\ 17-427\\ 23\\ 17-427\\ 23\\ 17-427\\ 23\\ 17-427\\ 23\\ 17-427\\ 23\\ 17-427\\ 23\\ 17-427\\ 23\\ 17-427\\ 23\\ 17-427\\ 23\\ 17-427\\ 23\\ 17-427\\ 23\\ 17-427\\ 23\\ 17-427\\ 23\\ 17-427\\ 23\\ 17-427\\ 23\\ 17-427\\ 23\\ 17-427\\ 23\\ 17-427\\ 23\\ 17-427\\ 23\\ 17-427\\ 23\\ 17-427\\ 23\\ 17-427\\ 23\\ 17-427\\ 23\\ 17-427\\ 23\\ 17-427\\ 23\\ 17-427\\ 23\\ 17-427\\ 23\\ 17-427\\ 23\\ 17-427\\ 23\\ 17-427\\ 23\\ 17-427\\ 23\\ 17-427\\ 23\\ 17-427\\ 23\\ 17-427\\ 23\\ 17-427\\ 23\\ 17-427\\ 23\\ 17-427\\ 23\\ 17-427\\ 23\\ 17-427\\ 23\\ 17-427\\ 23\\ 17-427\\ 23\\ 17-427\\ 23\\ 17-427\\ 23\\ 17-427\\ 23\\ 17-427\\ 23\\ 17-427\\ 23\\ 17-427\\ 23\\ 17-427\\ 23\\ 17-427\\ 23\\ 17-427\\ 23\\ 17-427\\ 23\\ 17-427\\ 23\\ 17-427\\ 23\\ 17-427\\ 23\\ 17-427\\ 23\\ 17-427\\ 23\\ 17-427\\ 23\\ 17-427\\ 23\\ 17-427\\ 23\\ 17-427\\ 23\\ 17-427\\ 23\\ 17-427\\ 23\\ 17-427\\ 23\\ 17-427\\ 23\\ 17-427\\ 23\\$	1st 2nd 1st 1st 1st 1st 1st 1st 1st 1st
			-		

Issued: June 16, 2023

President 6404 Ivy Lane, Greenbelt, Maryland 20770 Effective: July 1, 2023

#### **CHECK SHEET**

Number of Revision Except as <u>Page Indicated</u>	Number of Revision Except as <u>Page</u> <u>Indicated</u>	Number of Revision Except as <u>Page</u> <u>Indicated</u>
17-427.2.10       2nd         17-427.2.12       2nd         17-427.2.13       2nd         17-427.2.14       2nd         17-427.2.15       2nd         17-427.2.16       2nd         17-427.2.17       2nd         17-427.2.18       2nd         17-427.2.19       1st         17-427.2.21       1st         17-427.2.22       1st         17-427.2.23       1st         17-427.2.24       1st         17-427.2.25       1st         17-427.2.25       1st         17-427.3       7th         17-428       3rd         17-429       2nd         17-428       3rd         17-429       2nd         17-430       15th         17-431       20th         17-432       Original         17-433       Original         17-434       Original         17-435       7th         17-443       18th         17-438       8th         17-443       7th         17-443       14th         17-444       19th         17-445       8th <t< td=""><td>17-450 Original 17-451 Original 17-452 Original 17-453 Original 17-456 Ist 17-456 Ist 17-457 2nd 17-458 4th 17-458 4th 17-459 Original 17-460 Original 17-461 Original 17-461 Original 17-461 2 7th 17-461.2 120th* 17-461.2.2 16th 17-461.2.3 13th 17-461.2.6 9th 17-461.2.6 9th 17-461.2.7 2nd 17-461.2.9 2nd 17-461.2.10 1st 17-461.2.13 1st 17-461.2.14 1st 17-461.2.15 1st 17-461.2.16 1st 17-461.2.17 1st 17-461.2.18 1st 17-461.2.19 1st 17-461.2.19 1st 17-461.2.19 1st 17-461.2.19 1st 17-461.2.20 1st 17-461.2.21 1st 17-461.2.22 1st 17-461.2.23 1st 17-461.2.23 1st 17-461.2.24 1st 17-461.2.23 1st 17-461.2.24 1st 17-461.2.24 1st 17-461.2.23 1st 17-461.2.24 1st 17-461.2.23 1st 17-461.2.24 1st 17-461.2.24 1st 17-461.2.25 1st</td><td></td></t<>	17-450 Original 17-451 Original 17-452 Original 17-453 Original 17-456 Ist 17-456 Ist 17-457 2nd 17-458 4th 17-458 4th 17-459 Original 17-460 Original 17-461 Original 17-461 Original 17-461 2 7th 17-461.2 120th* 17-461.2.2 16th 17-461.2.3 13th 17-461.2.6 9th 17-461.2.6 9th 17-461.2.7 2nd 17-461.2.9 2nd 17-461.2.10 1st 17-461.2.13 1st 17-461.2.14 1st 17-461.2.15 1st 17-461.2.16 1st 17-461.2.17 1st 17-461.2.18 1st 17-461.2.19 1st 17-461.2.19 1st 17-461.2.19 1st 17-461.2.19 1st 17-461.2.20 1st 17-461.2.21 1st 17-461.2.22 1st 17-461.2.23 1st 17-461.2.23 1st 17-461.2.24 1st 17-461.2.23 1st 17-461.2.24 1st 17-461.2.24 1st 17-461.2.23 1st 17-461.2.24 1st 17-461.2.23 1st 17-461.2.24 1st 17-461.2.24 1st 17-461.2.25 1st	
	Transmittal No. 249	1

## CHECK SHEET

Page	Number of Revision Except as <u>Indicated</u>	Number of Revision Except as <u>Page</u> <u>Indicated</u>	Page	Number of Revision Except as <u>Indicated</u>
17-462 17-463 17-464 17-465 17-466 17-467 17-468 17-469 17-470 17-471 17-472 17-473 17-474 17-475 17-476 17-477 17-478 17-479 17-480 17-481 17-483 17-483 17-483 17-483 17-483 17-483 17-485 17-485 17-486 17-487 17-488 17-489 17-490 17-491 17-492 17-492 17-495 17-495 17-495 17-495 17-495 17-495 17-495 17-495 17-495 17-495 17-495 17-495 17-495 17-495 17-495 17-495 17-495 17-495 17-495 17-495 17-495 17-495 17-495 17-495 17-495 17-495 17-495 17-495 17-495 17-495 17-495 17-495 17-495 17-495 17-495 17-495 17-495 17-495 17-495 17-495 17-495 17-495 17-495 17-495 17-495 17-495 17-495 17-495 17-495 17-495 17-495 17-495 17-495 17-495 17-495 17-495 17-495 17-495 17-495 17-495 17-495 17-495 17-495 17-495 17-495 17-495 17-495 17-495 17-495 17-495 17-495 17-495 17-495 17-495 17-495 17-495 17-495 17-495 17-495 17-495 17-495 17-495 17-495 17-495 17-495 17-495 17-495 17-495 17-495 17-495 17-495 17-495 17-495 17-495 17-495 17-495 17-495 17-495 17-495 17-495 17-495 17-495 17-495 17-495 17-495 17-495 17-495 17-495 17-495 17-495 17-495 17-495 17-495 17-495 17-495 17-495 17-495 17-495 17-495 17-495 17-495 17-495 17-495 17-495 17-495 17-495 17-495 17-495 17-495 17-495 17-495 17-495 17-495 17-495 17-495 17-495 17-495 17-495 17-495 17-495 17-495 17-495 17-495 17-495 17-495 17-495 17-495 17-495 17-495 17-495 17-495 17-495 17-495 17-495 17-495 17-495 17-495 17-495 17-495 17-495 17-495 17-495 17-495 17-495 17-495 17-495 17-495 17-495 17-495 17-495 17-495 17-495 17-495 17-495 17-495 17-495 17-495 17-495 17-495 17-495 17-495 17-495 17-495 17-495 17-495 17-495 17-495 17-495 17-495 17-495 17-495 17-495 17-495 17-495 17-495 17-495 17-495 17-495 17-495 17-495 17-495 17-495 17-495 17-495 17-495 17-495 17-495 17-495 17-495 17-495 17-495 17-495 17-495 17-495 17-495 17-495 17-495 17-495 17-495 17-495 17-495 17-495 17-495 17-495 17-495 17-495 17-495 17-495 17-495 17-495 17-495 17-495 17-495 17-495 17-495 17-495 17-495 17-495 17-495 17-495 17-495 17-495 17-495 17-495 17-495 17-495 17-495 17-495 17-495 17-495 17-495 17-495 17-495 17-495 17-495 17-495 17	3rd 3rd 17th* 20th* Original Original Original 0riginal 0th 10th 16th 17th 8th 8th 8th 8th 22nd 10th 21st 17th 15th Original Original Original Original Original Original Original Original Original Original Original Original Original Original Original Original Original Original Original Original Original Original Original Original Original Original Original Original Original Original Original Original Original Original Original Original Original Original Original Original Original Original Original Original Original Original Original Original Original Original Original Original Original Original Original Original Original Original Original Original Original Original Original Original Original Original Original Original Original Original Original Original Original Original Original Original Original Original Original Original Original Original Original Original Original Original Original Original Original Original Original Original Original Original Original Original Original Original Original Original Original Original Original Original Original Original Original Original Original Original Original Original Original Original Original Original Original Original Original Original Original Original Original Original Original Original Original Original Original Original Original Original Original Original Original Original Original Original Original Original Original Original Original Original Original Original Original Original Original Original Original Original Original Original Original Original Original Original Original Original Original Original Original Original Original Original Original Original Original Original Original Original Original Original Original Original Original Original Original Original Original Original Original Original Original Original Original Original Original Original Original	$17-495.2.1$ $21 \text{ st}$ $17-495.2.2$ $17 \text{th}$ $17-495.2.3$ $13 \text{th}$ $17-495.2.5$ $11 \text{th}$ $17-495.2.5$ $11 \text{th}$ $17-495.2.7$ $2 \text{nd}$ $17-495.2.8$ $2 \text{nd}$ $17-495.2.9$ $2 \text{nd}$ $17-495.2.9$ $2 \text{nd}$ $17-495.2.10$ $1 \text{ st}$ $17-495.2.10$ $1 \text{ st}$ $17-495.2.10$ $1 \text{ st}$ $17-495.2.12$ $1 \text{ st}$ $17-495.2.13$ $1 \text{ st}$ $17-495.2.14$ $1 \text{ st}$ $17-495.2.15$ $1 \text{ st}$ $17-495.2.16$ $1 \text{ st}$ $17-495.2.17$ $1 \text{ st}$ $17-495.2.16$ $1 \text{ st}$ $17-495.2.19$ $1 \text{ st}$ $17-495.2.20$ $1 \text{ st}$ $17-495.2.21$ $1 \text{ st}$ $17-495.2.23$ $1 \text{ st}$ $17-495.2.24$ $1 \text{ st}$ $17-495.2.25$ $1 \text{ st}$ $17-496$ $5 \text{ th}$ $17-496$ $5 \text{ th}$ $17-500$ $1 \text{ st}$ $17-504$ $5 \text{ th}$ $17-504$ $5 \text{ th}$ $17-506$ $7 \text{ th}$ $17-508$ $8 \text{ th}$ $17-510$ $5 \text{ th}$ $17-514$ $21 \text{ st}^*$	$\begin{array}{c} 17-515\\ 17-516\\ 17-516\\ 17-517\\ 17-518\\ 17-519\\ 17-520\\ 17-521\\ 17-522\\ 17-523\\ 17-524\\ 17-525\\ 17-526\\ 17-526,11\\ 17-527\\ 17-528\\ 17-529,11\\ 17-529,21\\ 17-529,21\\ 17-529,3\\ 17-529,3\\ 17-529,4\\ 17-529,3\\ 17-529,4\\ 17-529,5\\ 17-529,6\\ 17-529,8\\ 17-529,8\\ 17-529,8\\ 17-529,8\\ 17-529,8\\ 17-529,8\\ 17-529,8\\ 17-529,8\\ 17-529,10\\ 17-529,10\\ 17-529,10\\ 17-529,10\\ 17-529,10\\ 17-529,11\\ 17-529,10\\ 17-529,11\\ 17-530\\ 17-531\\ 17-532\\ 17-536\\ 17-537\\ 17-538\\ 17-536\\ 17-537\\ 17-538\\ 17-536\\ 17-537\\ 17-538\\ 17-536\\ 17-540\\ 17-541\\ 17-542\\ 17-543\\ 17-544\\ 17-545\\ 17-546\\ 17-544\\ 17-545\\ 17-546\\ 17-547\\ 17-548\\ 17-549\\ 17-550\\ 17-550,1\\ 17-550\\ 17-550\\ 17-550\\ 17-550\\ 17-550\\ 17-550\\ 17-550\\ 17-550\\ 17-553\\ 17-553\\ 17-553\\ 17-553\\ 17-553\\ 17-553\\ 17-553\\ 17-553\\ 17-553\\ 17-553\\ 17-553\\ 17-553\\ 17-553\\ 17-550\\ 17-550\\ 17-550\\ 17-550\\ 17-550\\ 17-550\\ 17-550\\ 17-550\\ 17-550\\ 17-550\\ 17-550\\ 17-550\\ 17-550\\ 17-550\\ 17-550\\ 17-550\\ 17-550\\ 17-550\\ 17-550\\ 17-550\\ 17-550\\ 17-550\\ 17-550\\ 17-550\\ 17-550\\ 17-550\\ 17-550\\ 17-550\\ 17-550\\ 17-550\\ 17-550\\ 17-550\\ 17-550\\ 17-550\\ 17-550\\ 17-550\\ 17-550\\ 17-550\\ 17-550\\ 17-550\\ 17-550\\ 17-550\\ 17-550\\ 17-550\\ 17-550\\ 17-550\\ 17-550\\ 17-550\\ 17-550\\ 17-550\\ 17-550\\ 17-550\\ 17-550\\ 17-550\\ 17-550\\ 17-550\\ 17-550\\ 17-550\\ 17-550\\ 17-550\\ 17-550\\ 17-550\\ 17-550\\ 17-550\\ 17-550\\ 17-550\\ 17-550\\ 17-550\\ 17-550\\ 17-550\\ 17-550\\ 17-550\\ 17-550\\ 17-550\\ 17-550\\ 17-550\\ 17-550\\ 17-550\\ 17-550\\ 17-550\\ 17-550\\ 17-550\\ 17-550\\ 17-550\\ 17-550\\ 17-550\\ 17-550\\ 17-550\\ 17-550\\ 17-550\\ 17-550\\ 17-550\\ 17-550\\ 17-550\\ 17-550\\ 17-550\\ 17-550\\ 17-550\\ 17-550\\ 17-550\\ 17-550\\ 17-550\\ 17-550\\ 17-550\\ 17-550\\ 17-550\\ 17-550\\ 17-550\\ 17-550\\ 17-550\\ 17-550\\ 17-550\\ 17-550\\ 17-550\\ 17-550\\ 17-550\\ 17-550\\ 17-550\\ 17-550\\ 17-550\\ 17-550\\ 17-550\\ 17-550\\ 17-550\\ 17-550\\ 17-550\\ 17-550\\ 17-550\\ 17-550\\ 17-550\\ 17-550\\ 17-550\\ 17-550\\ 17-550\\ 17-550\\ 17-550\\ 17-550\\ 17-550\\ 17-550\\ 17-550\\ 17-550\\ 17-550\\ 17-550\\ 17-550\\ 17-550\\ 17-550\\ 17-550\\ 17-550\\ 17-550\\ 17-550\\ 17-550\\ 17-550\\ 17-550\\ 17-550\\ 17-550\\ 17-$	7th 10th 1st 1st 1st 1st 1st 1st 1st 1st 2nd 3rd 5th 6th 1st 1st 2nd 3rd 5th 6th 1st 1st 6th 6th 4th 4th 4th 4th 4th 4th 4th 4th 4th 4
*issued Jun	e 10, 2023	Transmittal No. 251	17-334	1st

Issued: June 16, 2023

President

### CHECK SHEET

Page	Number of Revision Except as <u>Indicated</u>	Page	Number of Revision Except as <u>Indicated</u>	<u>Page</u>	Number of Revision Except as <u>Indicated</u>
17-555	1st	17-598.1	1st	17-638	1st
17-556	1st	17-599	4th	17-639	1st
17-557	1st	17-600	10th	17-640	18th
17-558	2nd	17-601	11th	17-641	8th
17-559	3rd	17-602 17-603	3rd 14th	17-642 17-643	12th 11th
17-560 17-561	1st 1st	17-604	3rd	17-644	1 st
17-562	1st 1st	17-605	3rd	17-645	1st
17-563	1st 1st	17-606	3rd	17-646	18th
17-563.1	5th	17-607	5th	17-647	8th
17-564	3rd	17-608	3rd	17-648	18th
17-565	4th	17-609	15th	17-649	13th
17-566	6th	17-610	10th	17-650	8th
17-566.1	3rd	17-611	11th	17-651	1st
17-567	5th	17-612 17-613	16th 4th	17-652 17-653	1st 1st
17-568	1st	17-614	3rd	17-654	1st
17-569 17-570	1st 1st	17-615	4th	17-655	1st 1st
17-571	1st 1st	17-616	15th	17-656	1st
17-572	1st 1st	17-617	13th	17-657	1st 1st
17-573	5th	17-618	15th	17-658	2nd
17-574	3rd	17-619	15th	17-659	3rd
17-575	4th	17-620	12th	17-660	2nd
17-576	4th	17-621 17-621.1	14th 2nd	17-660.1	9th
17-577	1st	17-622	3rd	17-661	1st
17-578 17-579	1st 1st	17-623	3rd	17-662	1st
17-580	5th	17-624	3rd	17-663	1st
17-581	3rd	17-625	3rd	17-664	5th
17-582	5th	17-626	4th	17-665	6th
17-583	3rd	17-627	4th	17-666	7th
17-584	3rd	17-628	4th	17-667	11th
17-585	1st	17-629 17-630	4th 3rd	17-668	11th
17-586	1st	17-630.0	9th	17-669	16th
17-587 17-588	2nd 2nd	17-630.1	3rd	17-670	16th
17-589	2nd 2nd	17-630.2	3rd	17-671	13th
17-590	1st	17-630.3	3rd	17-672	4th
17-591	1st	17-630.4	3rd	17-673	6th
17-592	1st	17-630.5	2nd	17-674	6th
17-593	2nd	17-630.6 17-630.7	8th 8th	17-675	8th
17-594	2nd	17-630.8	8th	17-676	7th
17-595 17-596	1st 1st	17-631	10th	17-677	17th
17-597	1st 1st	17-631.1	83rd*	17-678	13th
17-597.1	5th	17-632	1st	17-679	4th
17-597.1.1	2nd	17-633	11th	17-680	17th
17-597.2	1st	17-634	19th	17-681	14th
17-597.3	1st	17-635	1st	17-682	7th
17-598	4th	17-636	1st	17-683	4th
ΨT 1 <b>λ</b> Γ		17-637	1st	I	

\*Issued March 18, 2024

#### CHECK SHEET

Page	Number of Revision Except as <u>Indicated</u>	Page	Number of Revision Except as <u>Indicated</u>	Page	Number of Revision Except as <u>Indicated</u>
17-684	4th	17-722	2nd	17-760	10th
17-685	17th	17-723	5th	17-761	10th
17-686	11th	17-724	2nd	17-762	13th
17-687	17th	17-725	2nd	17-763	13th
17-688	17th	17-726	2nd	17-764	13th
17-689	12th	17-727	9th	17-765	14th
17-690	5th	17-728	2nd	17-766	10th
17-691	20th	17-729	9th	17-767	10th
17-692	13th	17-730	9th	17-768	10th
17-692.1	13th	17-731	9th	17-769	13th
17-692.2	13th	17-732	2nd	17-770	14th
17-692.3	10th	17-732.1	7th	17-771	13th
17-692.4	7th	17-732.2	5th	17-772	13th
17-692.5	10th	17-733	2nd	17-773	14th
17-692.6	10th	17-734	2nd	17-774	1st
17-692.0	4th	17-735	2nd	17-775	14th
17-694	4th	17-736	2nd	17-776	14th
17-695	4th	17-737	2nd	17-777	1st
17-695	2nd	17-738	2nd	17-778	1st 1st
17-697	2nd 2nd	17-739	2nd	17-779	1st 1st
17-698	Original	17-740	2nd	17-780	1st
17-699	Original	17-741	2nd	17-781	1st
17-700	1st	17-741.1	7th	17-782	1st
17-701	Original	17-742	2nd	17-783	1st
17-701.1	7th	17-743	2nd	17-784	1st 1st
17-702	Original	17-744	2nd	17-785	1st
17-703	Original	17-745	9th	17-786	16th*
17-704	Original	17-746	6th	17-787	1st
17-705	2nd	17-747	6th	17-788	1st 1st
17-706	2nd	17-748	6th	17-789	1st 1st
17-707 17-708	2nd	17-749	6th	17-790	8th
17-708	1st 2nd	17-750	6th	17-791	8th
17-710	2nd 2nd	17-750.1	2nd	17-792	8th
17-711	2nd 2nd	17-750.2	5th	17-792	9th
17-712	4th	17-750.3	2nd	17-794	9th
17-713	4th	17-751	6th*	17-795	8th
17-714	2nd	17-752	1st	17-795	8th
17-715	7th	17-753	4th	17-790	11th
17-716	2nd	17-754	6th	17-797	11th
17-717	2nd	17-755	3rd	17-798	
17-718	2nd	17-756	13th		10th 7th
17-719	6th 2md	17-757	1st	17-799.1	7th 7th
17-720 17-721	2nd 9th	17-758	1st	17-800 17-801	7th 7th
1/-/21	901	17-759	2nd	17-001	/ 11
*Issued De	cember 15 2023	I		I	

\*Issued December 15, 2023

## CHECK SHEET

<u>Page</u>	Number of Revision Except as <u>Indicated</u>	<u>Page</u>	Number of Revision Except as <u>Indicated</u>	Page	Number of Revision Except as <u>Indicated</u>
$\overline{ \begin{array}{c} 17-801.1\\ 17-801.2\\ 17-801.3\\ 17-801.4\\ 17-801.5\\ 17-801.6\\ 17-801.7\\ 17-802\\ 17-803\\ 17-804\\ 17-805\\ 17-806\\ 17-807\\ 17-808\\ 17-809\\ 17-810\\ 17-810\\ 17-810\\ 17-811\\ 17-812\\ 17-813\\ 17-814\\ 17-815\\ 17-816\\ 17-817\\ 17-818\\ 17-819\\ 17-820\\ 17-821\\ 17-822\\ 17-823\\ 17-824\\ 17-825\\ 17-826\\ 17-827\\ 17-828\\ 17-829\\ 17-826\\ 17-827\\ 17-828\\ 17-829\\ 17-830\\ 17-831\\ 17-832\\ 17-833\\ 17-834\\ 17-834\\ 17-834\\ 17-834\\ 17-834\\ 17-834\\ 17-834\\ 17-834\\ 17-834\\ 17-834\\ 17-834\\ 17-834\\ 17-834\\ 17-834\\ 17-834\\ 17-834\\ 17-834\\ 17-834\\ 17-834\\ 17-834\\ 17-834\\ 17-834\\ 17-834\\ 17-834\\ 17-834\\ 17-834\\ 17-834\\ 17-834\\ 17-834\\ 17-834\\ 17-834\\ 17-834\\ 17-834\\ 17-834\\ 17-834\\ 17-834\\ 17-834\\ 17-834\\ 17-834\\ 17-834\\ 17-834\\ 17-834\\ 17-834\\ 17-834\\ 17-834\\ 17-834\\ 17-834\\ 17-834\\ 17-834\\ 17-834\\ 17-834\\ 17-834\\ 17-834\\ 17-834\\ 17-834\\ 17-834\\ 17-834\\ 17-834\\ 17-834\\ 17-834\\ 17-834\\ 17-834\\ 17-834\\ 17-834\\ 17-834\\ 17-834\\ 17-834\\ 17-834\\ 17-834\\ 17-834\\ 17-834\\ 17-834\\ 17-834\\ 17-834\\ 17-834\\ 17-834\\ 17-834\\ 17-834\\ 17-834\\ 17-834\\ 17-834\\ 17-834\\ 17-834\\ 17-834\\ 17-834\\ 17-834\\ 17-834\\ 17-834\\ 17-834\\ 17-834\\ 17-834\\ 17-834\\ 17-834\\ 17-834\\ 17-834\\ 17-834\\ 17-834\\ 17-834\\ 17-834\\ 17-834\\ 17-834\\ 17-834\\ 17-834\\ 17-834\\ 17-834\\ 17-834\\ 17-834\\ 17-834\\ 17-834\\ 17-834\\ 17-834\\ 17-834\\ 17-834\\ 17-834\\ 17-834\\ 17-834\\ 17-834\\ 17-834\\ 17-834\\ 17-834\\ 17-834\\ 17-834\\ 17-834\\ 17-834\\ 17-834\\ 17-834\\ 17-834\\ 17-834\\ 17-834\\ 17-834\\ 17-834\\ 17-834\\ 17-834\\ 17-834\\ 17-834\\ 17-834\\ 17-834\\ 17-834\\ 17-834\\ 17-834\\ 17-834\\ 17-834\\ 17-834\\ 17-834\\ 17-834\\ 17-834\\ 17-834\\ 17-834\\ 17-834\\ 17-834\\ 17-834\\ 17-834\\ 17-834\\ 17-834\\ 17-834\\ 17-834\\ 17-834\\ 17-834\\ 17-834\\ 17-834\\ 17-834\\ 17-834\\ 17-834\\ 17-834\\ 17-834\\ 17-834\\ 17-834\\ 17-834\\ 17-834\\ 17-834\\ 17-834\\ 17-834\\ 17-834\\ 17-834\\ 17-834\\ 17-834\\ 17-834\\ 17-834\\ 17-834\\ 17-834\\ 17-834\\ 17-834\\ 17-834\\ 17-834\\ 17-834\\ 17-834\\ 17-834\\ 17-834\\ 17-834\\ 17-834\\ 17-834\\ 17-834\\ 17-834\\ 17-834\\ 17-834\\ 17-834\\ 17-834\\ 17-834\\ 17-834\\ 17-834\\ 17-834\\ 17-834\\ 17-834\\ 17-834\\ 17-834\\ 17-834\\ 17-834\\ 17-834$	Indicated 1st 1st 1st 1st 1st 1st 1st 1st	$\begin{array}{c} 17-842\\ 17-843\\ 17-844\\ 17-845\\ 17-846\\ 17-847\\ 17-848\\ 17-849\\ 17-850\\ 17-851\\ 17-852\\ 17-853\\ 17-854\\ 17-855\\ 17-856\\ 17-856\\ 17-856\\ 17-861\\ 17-862\\ 17-863\\ 17-863\\ 17-864\\ 17-865\\ 17-866\\ 17-866\\ 17-866\\ 17-868\\ 17-868\\ 17-869\\ 17-870\\ 17-870\\ 17-873\\ 17-874\\ 17-875\\ 17-876\\ 17-876\\ 17-876\\ 17-878\\ 17-876\\ 17-878\\ 17-878\\ 17-879\\ 17-880\\ 17-881\\ \end{array}$	$\begin{tabular}{lllllllllllllllllllllllllllllllllll$	$\begin{array}{c} 17-888\\ 17-889\\ 17-890\\ 17-891\\ 17-892\\ 17-893\\ 17-894\\ 17-895\\ 17-896\\ 17-896\\ 17-897\\ 17-898\\ 17-899\\ 17-900\\ 17-901\\ 17-902\\ 17-903\\ 17-904\\ 17-905\\ 17-906\\ 17-907\\ 17-908\\ 17-907\\ 17-908\\ 17-909\\ 17-910\\ 17-910\\ 17-911\\ 17-912\\ 17-913\\ 17-914\\ 17-915\\ 17-916\\ 17-917\\ 17-918\\ 17-917\\ 17-918\\ 17-919\\ 17-920\\ 17-921\\ 17-922\\ 17-923\\ 17-924\\ 17-925\\ 17-926\\ 17-927\end{array}$	Indicated Original Original Original Original 4th 4th 4th 4th 4th 4th 4th 12th* 11th* 10th* 6th* 8th* 12th* 12th* 1st 2nd 3rd 4th* 2nd 3rd 4th* 12th* Original Original Original Original Original Original Original Original Original Original Original Original Original Original Original Original Original Original Original Original Original Original Original Original Original Original Original Original Original Original Original Original Original Original Original Original Original Original Original Original Original Original Original Original Original Original Original Original Original Original Original Original Original Original Original Original Original Original Original Original Original Original Original Original Original Original Original Original Original Original Original Original Original Original Original Original Original Original Original Original Original Original Original Original Original Original Original Original Original Original Original Original Original Original Original Original Original Original Original Original Original Original Original Original Original Original Original Original Original Original Original Original Original Original Original Original Original Original Original Original Original Original Original Original Original Original Original Original Original Original Original Original Original Original Original Original Original Original Original Original Original Original Original Original Original Original Original Original Original Original Original Original Original Original Original Original Original Original Original Original Original Original Original Original Original Original Original Original Original Original Original Original Original Original Original Original Original Original Original Original Original Original Original Original Original Original Original
17-835 17-836 17-836.1 17-837 17-838 17-839 17-840 17-841	1st 1st 5th 1st 1st 5th 5th	17-882 17-883 17-884 17-885 17-886 17-887 17-887.1	Original Original Original Original Original Original 5th	17-928 17-929 17-930 17-931 17-932 17-933 17-934	12th* 11th* Original Original Original Original Original

\*Issued June 16, 2023

### **CHECK SHEET**

Раде	Number of Revision Except as Indicated	Page	Number of Revision Except as Indicated	Page	Number of Revision Except as Indicated
Page 17-935 17-936 17-937 17-938 17-938 17-939 17-940 17-941 17-942 17-943 17-944 17-945 17-945 17-947 17-948 17-949 17-949.1 17-949.2 17-949.2 17-949.2 17-949.3 17-950.1 17-950.1 17-950.1 17-950.3 17-950.1 17-950.3 17-950.3 17-951 17-952.1 17-952.1 17-952.1 17-953.1 17-955 17-956 17-957 17-958 17-957 17-958 17-960 17-961 17-965 17-965 17-966 17-967 17-968 17-969 17-970 17-971	Indicated Original Original Original Original Original Original Original Original Original Original Original Original Original Original Original Original Original Original Original Original Original Original Original Original Original Original Original Original Original Original Original Original Original Original Original Original Original Original Original Original Original Original Original Original Original Original Original Original Original Original Original Original Original Original Original Original Original Original Original Original Original Original Original Original Original Original Original Original Original Original Original Original Original Original Original Original Original Original Original Original Original Original Original Original Original Original Original Original Original Original Original Original Original Original Original Original Original Original Original Original Original Original Original Original Original Original Original Original Original Original Original Original Original Original Original Original Original Original Original Original Original Original Original Original Original Original Original Original Original Original Original Original Original Original Original Original Original Original Original Original Original Original Original Original Original Original Original Original Original Original Original Original Original Original Original Original Original Original Original Original Original Original Original Original Original Original Original Original Original Original Original Original Original Original Original Original Original Original Original Original Original Original Original Original Original Original Original Original Original Original Original Original Original Original Original Original Original Original Original Original Original Original Original Orig	Page 17-972 17-973 17-974 17-975 17-976 17-977 17-978 17-979 17-980 17-981 17-982 17-983 17-984 17-985 17-985 17-985 17-987 17-988 17-987 17-988 17-987 17-988 17-990 17-991 17-992 17-993 17-994 17-995 17-996 17-996 17-996 17-996 17-997 17-998 17-998 17-998 17-998 17-998 17-998 17-998 17-998 17-998 17-998 17-998 17-998 17-998 17-998 17-998 17-998 17-998 17-998 17-998 17-998 17-998 17-900 17-1000 17-1000 17-1000 17-1000 17-1000 17-1000 17-1000 17-1000 17-1000 17-1000 17-1001 17-1010 17-1010 17-1011 17-1015 17-1016	Indicated         7th*         12th*         1st*         1st*         10th*         10th*         10th*         1st*         1th*         9th*         1st*         1st* <td>Page           17-1017           17-1018           17-1019           17-1020           17-1021           17-1022           17-1023           17-1024           17-1025           17-1026           17-1027           17-1028           17-1030           17-1031           17-1032           17-1033           17-1034           17-1035           17-1036           17-1037           17-1038           17-1039           17-1040           17-1041           17-1042           17-1043           17-1044           17-1045           17-1047           17-1048           17-1047           17-1048           17-1049           17-1050           17-1051           17-1052           17-1053           17-1054           17-1055           17-1058           17-1059           17-1060</td> <td>Indicated 7th 12th 7th 11th 10th 8th Original Original Original Original Original Original Original Original Original Original Original Original Original Original Original Original Original Original Original Original Original Original Original Original Original Original Original Original Original Original Original Original Original Original Original Original Original Original Original Original Original Original Original Original Original Original Original Original Original Original Original Original Original Original Original Original Original Original Original Original Original Original Original Original Original Original Original Original Original Original Original Original Original Original Original Original Original Original Original Original Original Original Original Original Original Original Original Original Original Original Original Original Original Original Original Original Original Original Original Original Original Original Original Original Original Original Original Original Original Original Original Original Original Original Original Original Original Original Original Original Original Original Original Original Original Original Original Original Original Original Original Original Original Original Original Original Original Original Original Original Original Original Original Original Original Original Original Original Original Original Original Original Original Original Original Original Original Original Original Original Original Original Original Original Original Original Original Original Original Original Original Original Original Original Original Original Original Original Original Original Original Original Original Original Original Original Original Original Original Original Original Original Original Original Original Original Original Original Original Original Or</td>	Page           17-1017           17-1018           17-1019           17-1020           17-1021           17-1022           17-1023           17-1024           17-1025           17-1026           17-1027           17-1028           17-1030           17-1031           17-1032           17-1033           17-1034           17-1035           17-1036           17-1037           17-1038           17-1039           17-1040           17-1041           17-1042           17-1043           17-1044           17-1045           17-1047           17-1048           17-1047           17-1048           17-1049           17-1050           17-1051           17-1052           17-1053           17-1054           17-1055           17-1058           17-1059           17-1060	Indicated 7th 12th 7th 11th 10th 8th Original Original Original Original Original Original Original Original Original Original Original Original Original Original Original Original Original Original Original Original Original Original Original Original Original Original Original Original Original Original Original Original Original Original Original Original Original Original Original Original Original Original Original Original Original Original Original Original Original Original Original Original Original Original Original Original Original Original Original Original Original Original Original Original Original Original Original Original Original Original Original Original Original Original Original Original Original Original Original Original Original Original Original Original Original Original Original Original Original Original Original Original Original Original Original Original Original Original Original Original Original Original Original Original Original Original Original Original Original Original Original Original Original Original Original Original Original Original Original Original Original Original Original Original Original Original Original Original Original Original Original Original Original Original Original Original Original Original Original Original Original Original Original Original Original Original Original Original Original Original Original Original Original Original Original Original Original Original Original Original Original Original Original Original Original Original Original Original Original Original Original Original Original Original Original Original Original Original Original Original Original Original Original Original Original Original Original Original Original Original Original Original Original Original Original Original Original Original Original Original Or
*Issued June	e 16, 2023	Transr	nittal No. 251		

Issued: June 16, 2023

#### **CHECK SHEET**

Page	Number of Revision Except as <u>Indicated</u>	<u>Page</u>	Number of Revision Except as <u>Indicated</u>	Page	Number of Revision Except as <u>Indicated</u>
17-1061 17-1062 17-1063 17-1064 17-1065 17-1066 17-1067 17-1069 17-1069.1 17-1070 17-1071 17-1072 17-1073 17-1074 17-1075 17-1074 17-1075 17-1076 17-1077 17-1078 17-1078 17-1078 17-1081 17-1081 17-1083 17-1084 17-1085 17-1084 17-1085 17-1084 17-1085 17-1085 17-1086 17-1087 17-1088 17-1091 17-1092 17-1093 17-1094 17-1095 17-1096 17-1097 17-1099	Original Original Original Original Original Original Original Original Original Original Original Original Original Original Original Original Original Original Original Original Original Original Original Original Original Original Original Original Original Original Original Original Original Original Original Original Original Original Original Original Original Original Original Original Original Original Original Original Original Original Original Original Original Original Original Original Original Original Original Original Original Original Original Original Original Original Original Original Original Original Original Original Original	$\begin{array}{c} 17-1100\\ 17-1101\\ 17-1102\\ 17-1103\\ 17-1103\\ 17-1104\\ 17-1105\\ 17-1106\\ 17-1107\\ 17-1108\\ 17-1109\\ 17-1109\\ 17-1109\\ 17-1110\\ 17-1112\\ 17-1112\\ 17-1113\\ 17-1114\\ 17-1115\\ 17-1116\\ 17-1117\\ 17-1118\\ 17-1116\\ 17-1117\\ 17-1122\\ 17-1122\\ 17-1122\\ 17-1123\\ 17-1124\\ 17-1125\\ 17-1126\\ 17-1127\\ 17-1128\\ 17-1126\\ 17-1127\\ 17-1128\\ 17-1128\\ 17-1129\\ 17-1130\\ 17-1131\\ 17-1132\\ 17-1133\\ 17-1134\\ 17-1135\\ 17-1136\\ 17-1137\\ 17-1138\\ 17-1139\\ 17-1140\\ \end{array}$	Original Original Original Original Original Original Original Original Original Original Original Original Original Original Original Orth Ist Sth Ist Sth Ist Sth Ist Sth Th 7th 7th 7th 7th 7th 8th 7th 7th 8th 8th 8th 8th 8th 8th 8th 8th 8th 8	$\begin{array}{c} 17-1141\\ 17-1142\\ 17-1143\\ 17-1143\\ 17-1144\\ 17-1145\\ 17-1146\\ 17-1147\\ 17-1148\\ 17-1149\\ 17-1150\\ 17-1151\\ 17-1152\\ 17-1152\\ 17-1153\\ 17-1155\\ 17-1156\\ 17-1157\\ 17-1158\\ 17-1159\\ 17-1160\\ 17-1161\\ 17-1162\\ 17-1163\\ 17-1163\\ 17-1164\\ 17-1165\\ 17-1166\\ 17-1167\\ 17-1168\\ 17-1168\\ 17-1168\\ 17-1168\\ 17-1167\\ 17-1168\\ 17-1167\\ 17-1168\\ 17-1170\\ 17-1171\\ 17-1175\\ 17-1176\\ 17-1177\\ 17-1178\\ 17-1178\\ 17-1178\\ 17-1181\\ 17-1182\\ 17-1181\\ 17-1182\\ 17-1183\end{array}$	Original Original Original Original Original Original Original Original Original Ist Original Ist Original Ist Original Ist Original Ist Original Ist Original Ist Original Ist Original Ist Original Ist Original Ist Original Ist Original Ist Original Ist Original Ist Original Ist Original Ist Original Ist Original Ist Original Ist Original Ist Original Ist Original Ist Original Ist Original Ist Original Ist Original Ist Original Ist Original Ist Original Ist Original Ist Original Ist Original Ist Original Ist Original Ist Original Ist Original Ist Original Ist Original Ist Original Ist Original Ist Original Ist Original Ist Original Ist Original Ist Original Ist Original Ist Original Ist Original Ist Original Ist Original Ist Original Ist Original Ist Original Ist Original Ist Original Ist Original Ist Original Ist Original Ist Original Ist Original Ist Original Ist Original Ist Original Ist Original Ist Original Ist Original Ist Original Ist Original Ist Original Ist Original Ist Original Ist Original Ist Original Ist Original Ist Original Ist Original Ist Original Ist Original Ist Original Ist Original Ist Original Ist Original Ist Original Ist Original Ist Original
*Issued Des	amh an 15, 2022				

\*Issued December 15, 2023

### **CHECK SHEET**

Page	Number of Revision Except as <u>Indicated</u>	Page	Number of Revision Except as <u>Indicated</u>	<u>Page</u>	Number of Revision Except as <u>Indicated</u>
$\begin{array}{c} 17-1184\\ 17-1185\\ 17-1186\\ 17-1187\\ 17-1188\\ 17-1189\\ 17-1190\\ 17-1191\\ 17-1192\\ 17-1193\\ 17-1194\\ 17-1195\\ 17-1196\\ 17-1196\\ 17-1197\\ 17-1198\\ 17-1197\\ 17-1200\\ 17-1201\\ 17-1201\\ 17-1202\\ 17-1203\\ 17-1204\\ 17-1205\\ 17-1206\\ 17-1207\\ 17-1208\\ 17-1206\\ 17-1207\\ 17-1208\\ 17-1208\\ 17-1208\\ 17-1209\\ 17-1210\\ 17-1211\\ 17-1212\\ 17-1213\\ 17-1214\\ 17-1215\\ 17-1216\\ 17-1217\\ 17-1218\\ 17-1218\\ 17-1218\\ 17-1219\\ 17-1221\\ 17-1221\\ 17-1223\\ 17-1224\\ 17-1225\\ 17-1226\\ 17-1225\\ 17-1226\\ 17-1226\\ 17-1226\\ 17-1226\\ 17-1226\\ 17-1226\\ 17-1226\\ 17-1226\\ 17-1226\\ 17-1226\\ 17-1226\\ 17-1226\\ 17-1226\\ 17-1226\\ 17-1226\\ 17-1226\\ 17-1226\\ 17-1226\\ 17-1226\\ 17-1226\\ 17-1226\\ 17-1226\\ 17-1226\\ 17-1226\\ 17-1226\\ 17-1226\\ 17-1226\\ 17-1226\\ 17-1226\\ 17-1226\\ 17-1226\\ 17-1226\\ 17-1226\\ 17-1226\\ 17-1226\\ 17-1226\\ 17-1226\\ 17-1226\\ 17-1226\\ 17-1226\\ 17-1226\\ 17-1226\\ 17-1226\\ 17-1226\\ 17-1226\\ 17-1226\\ 17-1226\\ 17-1226\\ 17-1226\\ 17-1226\\ 17-1226\\ 17-1226\\ 17-1226\\ 17-1226\\ 17-1226\\ 17-1226\\ 17-1226\\ 17-1226\\ 17-1226\\ 17-1226\\ 17-1226\\ 17-1226\\ 17-1226\\ 17-1226\\ 17-1226\\ 17-1226\\ 17-1226\\ 17-1226\\ 17-1226\\ 17-1226\\ 17-1226\\ 17-1226\\ 17-1226\\ 17-1226\\ 17-1226\\ 17-1226\\ 17-1226\\ 17-1226\\ 17-1226\\ 17-1226\\ 17-1226\\ 17-1226\\ 17-1226\\ 17-1226\\ 17-1226\\ 17-1226\\ 17-1226\\ 17-1226\\ 17-1226\\ 17-1226\\ 17-1226\\ 17-1226\\ 17-1226\\ 17-1226\\ 17-1226\\ 17-1226\\ 17-1226\\ 17-1226\\ 17-1226\\ 17-1226\\ 17-1226\\ 17-1226\\ 17-1226\\ 17-1226\\ 17-1226\\ 17-1226\\ 17-1226\\ 17-1226\\ 17-1226\\ 17-1226\\ 17-1226\\ 17-1226\\ 17-1226\\ 17-1226\\ 17-1226\\ 17-1226\\ 17-1226\\ 17-1226\\ 17-1226\\ 17-1226\\ 17-1226\\ 17-1226\\ 17-1226\\ 17-1226\\ 17-1226\\ 17-1226\\ 17-1226\\ 17-1226\\ 17-1226\\ 17-1226\\ 17-1226\\ 17-1226\\ 17-1226\\ 17-1226\\ 17-1226\\ 17-1226\\ 17-1226\\ 17-1226\\ 17-1226\\ 17-1226\\ 17-1226\\ 17-1226\\ 17-1226\\ 17-1226\\ 17-1226\\ 17-1226\\ 17-1226\\ 17-1226\\ 17-1226\\ 17-1226\\ 17-1226\\ 17-1226\\ 17-1226\\ 17-1226\\ 17-1226\\ 17-1226\\ 17-1226\\ 17-1226\\ 17-1226\\ 17-1226\\ 17-1226\\ 17-1226\\ 17-1226\\ 17-1226\\ 17-1226\\ 17-1226\\ 17-1226\\ 17-1226\\ 17-1226\\ 17-1226\\ 17-1226\\ 17-1226\\ 17-1226\\ 17-1226\\ 17-12$	1st 3rd Original 1st 3rd Original 1st 3rd Original 1st 3rd Original 1st 3rd Original 1st 3rd Original 1st 3rd Original 1st 3rd Original 1st 3rd Original 1st 3rd Original 1st 3rd Original 1st 3rd Original 1st 3rd Original 1st 3rd Original 1st 3rd Original 1st 3rd Original 1st 3rd Original 1st 3rd Original 1st 3rd Original 1st 3rd Original 1st 3rd Original 1st 3rd Original 1st 3rd Original 1st 3rd Original 1st 3rd Original 1st 3rd Original 1st 3rd Original 1st 3rd Original 1st 3rd Original 1st 3rd Original 1st 3rd Original 1st 3rd Original 1st 3rd Original 1st 3rd Original 1st 3rd Original 1st 3rd Original 1st 3rd Original 1st 3rd Original 1st 3rd Original 1st 3rd Original 1st 3rd Original 1st 3rd Original 1st 3rd Original 1st 3rd Original 1st 3rd Original 1st 3rd Original 1st 3rd Original 1st 3rd Original 1st 3rd Original 1st 5th Original 1st 5th	$\begin{array}{c} 17-1228\\ 17-1229\\ 17-1230\\ 17-1231\\ 17-1232\\ 17-1233\\ 17-1233\\ 17-1235\\ 17-1235\\ 17-1236\\ 17-1237\\ 17-1238\\ 17-1239\\ 17-1240\\ 17-1241\\ 17-1242\\ 17-1244\\ 17-1244\\ 17-1245\\ 17-1244\\ 17-1245\\ 17-1246\\ 17-1247\\ 17-1250\\ 17-1251\\ 17-1252\\ 17-1253\\ 17-1255\\ 17-1255\\ 17-1255\\ 17-1256\\ 17-1255\\ 17-1258\\ 17-1257\\ 17-1258\\ 17-1258\\ 17-1258\\ 17-1258\\ 17-1258\\ 17-1260\\ 17-1261\\ 17-1262\\ 17-1261\\ 17-1262\\ 17-1263\\ 17-1264\\ 17-1265\\ 17-1266\\ 17-1267\\ 17-1268\\ 17-1269\\ 17-1270\end{array}$	9th 9th 9th 9th 9th 5th 5th 5th 9th 9th 9th 9th 9th 0riginal 0riginal 0riginal 0riginal 0riginal 0riginal 0riginal 0riginal 0riginal 0riginal 0riginal 0riginal 0riginal 0riginal 0riginal 0riginal 0riginal 0riginal 0riginal 0riginal 0riginal 0riginal 0riginal 0riginal 0riginal 0riginal 0riginal 0riginal 0riginal 0riginal 0riginal 0riginal 0riginal 0riginal 0riginal 0riginal 0riginal 0riginal 0riginal 0riginal 0riginal 0riginal 0riginal 0riginal 0riginal 0riginal 0riginal 0riginal 0riginal 0riginal 0riginal 0riginal 0riginal 0riginal 0riginal 0riginal 0riginal 0riginal 0riginal 0riginal 0riginal 0riginal 0riginal 0riginal 0riginal 0riginal 0riginal 0riginal 0riginal 0riginal 0riginal 0riginal 0riginal 0riginal 0riginal 0riginal 0riginal 0riginal 0riginal 0riginal 0riginal 0riginal 0riginal 0riginal 0riginal 0riginal 0riginal 0riginal 0riginal 0riginal 0riginal 0riginal 0riginal 0riginal 0riginal 0riginal 0riginal 0riginal 0riginal 0riginal 0riginal 0riginal 0riginal 0riginal 0riginal 0riginal 0riginal 0riginal 0riginal 0riginal 0riginal 0riginal 0riginal 0riginal 0riginal 0riginal 0riginal 0riginal 0riginal 0riginal 0riginal 0riginal 0riginal 0riginal 0riginal 0riginal 0riginal 0riginal 0riginal 0riginal 0riginal 0riginal 0riginal 0riginal 0riginal 0riginal 0riginal 0riginal 0riginal 0riginal 0riginal 0riginal 0riginal 0riginal 0riginal 0riginal 0riginal 0riginal 0riginal 0riginal 0riginal 0riginal 0riginal 0riginal 0riginal 0riginal 0riginal 0riginal 0riginal 0riginal 0riginal 0riginal 0riginal 0riginal 0riginal 0riginal 0riginal 0riginal 0riginal 0riginal 0riginal 0riginal 0riginal 0riginal 0riginal 0riginal 0riginal 0riginal 0riginal 0riginal 0riginal 0riginal 0riginal 0riginal 0riginal 0riginal 0riginal 0riginal 0riginal 0riginal 0riginal 0riginal 0riginal 0riginal 0riginal 0riginal 0riginal 0riginal 0riginal 0riginal 0riginal 0riginal 0riginal 0riginal 0riginal 0riginal 0riginal 0riginal 0riginal 0riginal 0riginal 0riginal 0riginal 0riginal 0riginal 0riginal 0riginal 0riginal 0riginal 0riginal 0riginal 0rigi	$\begin{array}{c} 17-1272\\ 17-1273\\ 17-1274\\ 17-1275\\ 17-1276\\ 17-1277\\ 17-1278\\ 17-1279\\ 17-1280\\ 17-1281\\ 17-1282\\ 17-1283\\ 17-1284\\ 17-1285\\ 17-1285\\ 17-1286\\ 17-1287\\ 17-1287\\ 17-1287\\ 17-1288\\ 17-1290\\ 17-1291\\ 17-1292\\ 17-1293\\ 17-1293\\ 17-1294\\ 17-1295\\ 17-1296\\ 17-1297\\ 17-1296\\ 17-1297\\ 17-1298\\ 17-1297\\ 17-1298\\ 17-1297\\ 17-1298\\ 17-1299\\ 17-1300\\ 17-1301\\ 17-1305\\ 17-1306\\ 17-1307\\ 17-1308\\ 17-1309\\ 17-1310\\ 17-1311\\ 17-1312\\ 17-1313\\ 17-1314\\ 17-1314\end{array}$	5th 5th 5th 5th 6th 6th 6th 5th 1st 3rd Original Original Original Original Original Original Original Original Original Original Original Original Original Original Original Original Original Original Original Original Original Original Original Original Original Original Original Original Original Original Original Original Original Original Original Original Original Original Original Original Original Original Original Original Original Original Original Original Original Original Original Original Original Original Original Original Original Original Original Original Original Original Original Original Original Original Original Original Original Original Original Original Original Original Original Original Original Original Original Original Original Original Original Original Original Original Original Original Original Original Original Original Original Original Original Original Original Original Original Original Original Original Original Original Original Original Original Original Original Original Original Original Original Original Original Original Original Original Original Original Original Original Original Original Original Original Original Original Original
17-1227 *Issued Dec	5th	17-1271	5th	17-1315	Original

\*Issued December 15, 2023

Transmittal No. 255

Issued: December 15, 2023

President 6404 Ivy Lane, Greenbelt, Maryland 20770

### **CHECK SHEET**

	Number of		Number of		Number of
	Revision Except as		Revision Except as		Revision Except as
Page	Indicated	<b>Page</b>	Indicated	Page	Indicated
17-1316	Original	17-1359	4th 4th	17-1403 17-1404	8th* 8th*
17-1317 17-1318	Original Original	17-1360 17-1361	Original	17-1404	9th*
17-1319	6th	17-1362	Original	17-1406	9th*
17-1320 17-1321	Original	17-1363 17-1364	Original	17-1407 17-1408	9th* 9th*
17-1321	Original Original	17-1364	Original Original	17-1409	Original
17-1323	7ťh*	17-1366	Original	17-1410	6th
17-1324 17-1325	7th* 7th*	17-1367	Original	$17-1411 \\ 17-1412$	5th 5th*
17-1325	7th*	17-1368 17-1369	Original Original	17-1412	Original
17-1327	7th*	17-1370	6th	17-1414	Original
17-1328	7th*	17-1371	Original	17-1415 17-1416	Original Original
17-1329 17-1330	7th* 9th*	17-1372 17-1373	Original Original	17-1410	Original
17-1331	9th*	17-1374	4th	17-1418	Original
17-1332	9th*	17-1375	4th	17-1419 17-1420	Original
17-1333 17-1334	5th* 8th*	17-1376 17-1377	4th 4th	17-1420	Original 5th
17-1334.1	8th*	17-1378	4th	17-1422	Original
17-1335	Original	17-1379	4th	17-1423	Original
17-1336 17-1337	Original 1st	17-1380 17-1381	3rd 8th*	17-1424 17-1425	Original 4th
17-1338	3rd*	17-1382	8th*	17-1426	4th
17-1339	Original	17-1383	8th*	17-1427	4th
17-1340 17-1341	9th* Original	17-1384 17-1385	5th* 7th*	17-1428 17-1429	4th 4th
17-1342	Original	17-1386	1st	17-1430	4th
17-1343	Original	17-1387	Original	17-1431	3rd
17-1344 17-1345	4th 4th	17-1388 17-1389	1st 4th*	17-1432 17-1433	7th 6th
17-1345	8th*	17-1390	Original	17-1434	6th
17-1347	4th	17-1391	9th*	17-1434.1	1st
17-1348 17-1349	4th 4th	17-1392 17-1393	Original Original	17-1434.2 17-1435	1st 3rd
17-1349	4th	17-1393	lst	17-1436	6th
17-1351	4th	17-1395	8th*	17-1436.1	1st
17-1352 17-1353	4th 8th*	17-1396 17-1397	8th* 9th*	17-1437 17-1438	1st Original
17-1353	4th	17-1397	7th*	17-1439	1 st
17-1355	8th*	17-1399	9th*	17-1440	4th*
17-1356 17-1357	3rd 8th*	17-1400 17-1401	9th* 8th*	17-1441 17-1442	Original 9th*
17-1357	Original	17-1401	8th*	17-1443	Original
	0			17-1444	Original
				17-1445 17-1446	1st 8th*
				1/-1770	oui
*Iccued Jun	16 2023	I		1	

\*Issued June 16, 2023

### CHECK SHEET

Page	Number of Revision Except as Indicated	Page	Number of Revision Except as Indicated	Page	Number of Revision Except as <u>Indicated</u>
17-1447 17-1448 17-1449 17-1450 17-1451 17-1452 17-1453 17-1454 17-1455 17-1456 17-1457 17-1458 17-1459 17-1459 17-1460 17-1461 17-1462 17-1463 17-1463 17-1463 17-1464 17-1465 17-1465 17-1468 17-1468 17-1468 17-1470 17-1471 17-1472 17-1473 17-1474 17-1475 17-1474 17-1475 17-1478 17-1478 17-1478 17-1481 17-1485 17-1485 17-1485 17-1485 17-1487 17-1488 17-1487 17-1488 17-1487 17-1489 17-1490	8th* 9th* 7th* 9th* 9th* 8th* 8th* 8th* 8th* 9th* 9th* 9th* 9th* 9th* 9th* 9th* 9	17-1491 17-1492 17-1493 17-1494 17-1495 17-1496 17-1497 17-1497 17-1498 17-1500 17-1501 17-1502 17-1503 17-1504 17-1505 17-1506 17-1507 17-1508 17-1509 17-1510 17-1511 17-1512 17-1513 17-1515 17-1516 17-1517 17-1518 17-1517 17-1518 17-1517 17-1520 17-1521 17-1522 17-1523 17-1525 17-1526 17-1527 17-1528 17-1530 17-1531 17-1531 17-1533 17-1534	lst lst lst lst lst lst lst lst lst lst	$\begin{array}{c} 17-1535\\ 17-1536\\ 17-1537\\ 17-1538\\ 17-1539\\ 17-1540\\ 17-1541\\ 17-1542\\ 17-1543\\ 17-1543\\ 17-1544\\ 17-1545\\ 17-1546\\ 17-1547\\ 17-1548\\ 17-1550\\ 17-1551\\ 17-1552\\ 17-1555\\ 17-1556\\ 17-1556\\ 17-1556\\ 17-1556\\ 17-1556\\ 17-1556\\ 17-1561\\ 17-1562\\ 17-1561\\ 17-1562\\ 17-1563\\ 17-1566\\ 17-1565\\ 17-1566\\ 17-1566\\ 17-1566\\ 17-1566\\ 17-1566\\ 17-1566\\ 17-1566\\ 17-1568\\ 17-1568\\ 17-1568\\ 17-1570\\ 17-1573\\ 17-1573\\ 17-1573\\ 17-1574\\ 17-1575\end{array}$	lst lst lst lst lst lst lst lst lst lst
*Issued June	e 16, 2023	Trans	mittal No. 251		

## **CHECK SHEET**

Page	Number of Revision Except as <u>Indicated</u>	Page	Number of Revision Except as <u>Indicated</u>	Page	Number of Revision Except as <u>Indicated</u>
17-1576	8th*	17-1621	1st	17-1655.5	1st*
17-1577	8th*	17-1622	Original	17-1655.6	Original
17-1578	8th*	17-1623	Original	17-1656 17-1657	1st 3rd*
17-1579 17-1580	8th* 8th*	17-1624 17-1625	7th* Original	17-1658	Original
17-1580	8th*	17-1625	7th*	17-1659	1st
17-1582	8th*	17-1627	Original	17-1660	3rd*
17-1583	8th*	17-1628	Original	17-1661	Original
17-1584	8th*	17-1629	7ťh*	17-1662	1 st
17-1585	Original	17-1630	Original	17-1663	3rd*
17-1586	5th	17-1631	7ťh*	17-1664	Original
17-1587 17-1588	4th 4th	17-1632 17-1633	Original 7th*	17-1665 17-1666	1st 3rd*
17-1589	Original	17-1633	Original	17-1667	Original
17-1590	Original	17-1635	Original	17-1668	1st
17-1591	Original	17-1636	Original	17-1669	3rd*
17-1592	Original	17-1637	Original	17-1670	Original
17-1593	Original	17-1638	Original	17-1671	1st
17-1594	Original	17-1639	Original	17-1672 17-1673	3rd* Original
17-1595 17-1596	Original Original	17-1640 17-1641	Original Original	17-1674	1st
17-1590	2nd	17-1642	Original	17-1675	3rd*
17-1598	Original	17-1643	Original	17-1676	Original
17-1599	Original	17-1644	4th*	17-1677	7ťh*
17-1600	Original	17-1645	Original	17-1678	8th*
17-1601	5th	17-1646	Original	17-1678.1	1st*
17-1602 17-1603	4th 4th	17-1647 17-1647.1	Original 7th*	17-1678.2 17-1679	1st* 7th*
17-1603	5th	17-1647.1	7th*	17-1680	8th*
17-1605	4th	17-1647.3	7th*	17-1681	8th*
17-1606	4th	17-1647.4	7th*	17-1682	7th*
17-1607	3rd	17-1647.5	7th*	17-1683	7th*
17-1608	6th	17-1647.6	Original	17-1684	8th*
17-1609	5th	17-1647.7	7th*	17-1685 17-1686	7th* Original
17-1610 17-1610.1	5th 1st	17-1647.8 17-1648	Original 3rd	17-1687	Original
17-1610.2	lst	17-1649	1st	17-1688	1st
17-1611	2nd	17-1649.1	Original	17-1689	4th
17-1612	4th	17-1650	İst	17-1690	4th
17-1612.1	1st	17-1651	3rd*	17-1691	8th*
17-1613	5th	17-1652	Original	17-1692 17-1693	8th* 8th*
17-1614 17-1615	1st Original	17-1653 17-1654	1st 3rd*	17-1095	our
17-1615	Original	17-1655	Original		
17-1617	3rd*	17-1655.1	Original		
17-1618	8th*	17-1655.2	1st*		
17-1619	Original	17-1655.3	Original		
17-1620	Original	17-1655.4	Original		
*Issued Jun	e 16, 2023	Trong	mittal No. 251		
<del>, , , ,</del>	16 2022	114118	minital 190, 231	<b>D</b> .()	

Issued: June 16, 2023

## **CHECK SHEET**

Page	Number of Revision Except as <u>Indicated</u>	<u>Page</u>	Number of Revision Except as <u>Indicated</u>	Page	Number of Revision Except as <u>Indicated</u>
$\begin{array}{l} 17-1694\\ 17-1695\\ 17-1697\\ 17-1698\\ 17-1699\\ 17-1700\\ 17-1700\\ 17-1701\\ 17-1702\\ 17-1703\\ 17-1704\\ 17-1705\\ 17-1706\\ 17-1706\\ 17-1707\\ 17-1708\\ 17-1709\\ 17-1710\\ 17-1710\\ 17-1710\\ 17-1711\\ 17-1712\\ 17-1713\\ 17-1714\\ 17-1715\\ 17-1716\\ 17-1716\\ 17-1716\\ 17-1716\\ 17-1716\\ 17-1716\\ 17-1716\\ 17-1717\\ 17-1718\\ 17-1720\\ 17-1721\\ 17-1722\\ 17-1723\\ 17-1724\\ 17-1725\\ 17-1726\\ 17-1727\\ 17-1731\\ 17-1732\\ 17-1733\\ 17-1734\\ 17-1735\\ 17-1736\\ 17-1737\\ 17-1738\\ 17-1737\\ 17-1738\\ 17-1738\\ 17-1738\\ 17-1738\\ 17-1738\\ 17-1738\\ 17-1738\\ 17-1738\\ 17-1738\\ 17-1738\\ 17-1738\\ 17-1738\\ 17-1738\\ 17-1738\\ 17-1738\\ 17-1738\\ 17-1738\\ 17-1738\\ 17-1738\\ 17-1738\\ 17-1738\\ 17-1738\\ 17-1738\\ 17-1738\\ 17-1738\\ 17-1738\\ 17-1738\\ 17-1738\\ 17-1738\\ 17-1738\\ 17-1738\\ 17-1738\\ 17-1738\\ 17-1738\\ 17-1738\\ 17-1738\\ 17-1738\\ 17-1738\\ 17-1738\\ 17-1738\\ 17-1738\\ 17-1738\\ 17-1738\\ 17-1738\\ 17-1738\\ 17-1738\\ 17-1738\\ 17-1738\\ 17-1738\\ 17-1738\\ 17-1738\\ 17-1738\\ 17-1738\\ 17-1738\\ 17-1738\\ 17-1738\\ 17-1738\\ 17-1738\\ 17-1738\\ 17-1738\\ 17-1738\\ 17-1738\\ 17-1738\\ 17-1738\\ 17-1738\\ 17-1738\\ 17-1738\\ 17-1738\\ 17-1738\\ 17-1738\\ 17-1738\\ 17-1738\\ 17-1738\\ 17-1738\\ 17-1738\\ 17-1738\\ 17-1738\\ 17-1738\\ 17-1738\\ 17-1738\\ 17-1738\\ 17-1738\\ 17-1738\\ 17-1738\\ 17-1738\\ 17-1738\\ 17-1738\\ 17-1738\\ 17-1738\\ 17-1738\\ 17-1738\\ 17-1738\\ 17-1738\\ 17-1738\\ 17-1738\\ 17-1738\\ 17-1738\\ 17-1738\\ 17-1738\\ 17-1738\\ 17-1738\\ 17-1738\\ 17-1738\\ 17-1738\\ 17-1738\\ 17-1738\\ 17-1738\\ 17-1738\\ 17-1738\\ 17-1738\\ 17-1738\\ 17-1738\\ 17-1738\\ 17-1738\\ 17-1738\\ 17-1738\\ 17-1738\\ 17-1738\\ 17-1738\\ 17-1738\\ 17-1738\\ 17-1738\\ 17-1738\\ 17-1738\\ 17-1738\\ 17-1738\\ 17-1738\\ 17-1738\\ 17-1738\\ 17-1738\\ 17-1738\\ 17-1738\\ 17-1738\\ 17-1738\\ 17-1738\\ 17-1738\\ 17-1738\\ 17-1738\\ 17-1738\\ 17-1738\\ 17-1738\\ 17-1738\\ 17-1738\\ 17-1738\\ 17-1738\\ 17-1738\\ 17-1738\\ 17-1738\\ 17-1738\\ 17-1738\\ 17-1738\\ 17-1738\\ 17-1738\\ 17-1738\\ 17-1738\\ 17-1738\\ 17-1738\\ 17-1738\\ 17-1738\\ 17-1738\\ 17-1738\\ 17-1738\\ 17-1738\\ 17-1738\\ 17-1738\\ 17-1738\\ 17-1738\\ 17-1738\\ 17-1738\\ 17-1738\\ 17-1738\\ 17-1738\\ 17-1738\\ 17-1738\\ 17-1738\\ 17-17$	8th* 4th 4th 4th 8th* 8th* 8th* 8th* 8th* 8th* 8th* 0riginal Original Original Original Original Original Original Original Original Original Original Original Original Original Original Original Original Original Original Original Original Original Original Original Original Original Original Original Original Original Original Original Original Original Original Original Original Original Original Original Original Original Original Original Original Original Original Original Original Original Original Original Original Original Original Original Original Original Original Original Original Original Original Original Original Original Original Original Original Original Original Original Original Original Original Original Original Original Original Original Original Original Original Original Original Original Original Original Original Original Original Original Original Original Original Original Original Original Original Original Original Original Original Original Original Original Original Original Original Original Original Original Original Original Original Original Original Original Original Original Original Original Original Original Original Original Original Original Original Original Original Original Original Original Original Original Original Original Original Original Original Original Original Original Original Original Original Original Original Original Original Original Original Original Original Original Original Original Original Original Original Original Original Original Original Original Original Original Original Original Original Original Original Original Original Original Original Original Original Original Original Original Original Original Original Original Original Original Original Original Original Original Original Original Original Original Original Original Original Original Original Original Original Original Original Original Original Original Original Original Original Original Original Original Original Original Original Original Original Original Original Origi	17-1739 17-1740 17-1741 17-1742 17-1743 17-1744 17-1744 17-1745 17-1746 17-1747 17-1748 17-1750 17-1751 17-1752 17-1753 17-1754 17-1755 17-1755 17-1756 17-1757 17-1758 17-1757 17-1761.1 17-1761.2 17-1761.3 17-1761.3 17-1762 17-1763 17-1763 17-1763 17-1764 17-1765 17-1765 17-1768 17-1769 17-1770 17-1773 17-1778 17-1779 17-1778 17-1779 17-1780 17-1781	lst 2nd Original 2nd 1st 1st 1st Original 3rd* Original 1st 3rd* Original 1st 3rd* Original 1st 3rd* Original 1st 3rd* Original 1st 3rd* Original 1st 3rd* Original 1st 3rd* Original 1st 3rd* Original 1st 3rd* Original 1st 3rd* Original 1st 3rd* Original 1st 3rd* Original 1st 3rd* Original 1st 3rd* Original 1st 3rd* Original 1st 3rd* Original 1st 3rd* Original 1st 3rd* Original 1st 3rd* Original 1st 3rd* Original 1st 3rd* Original 1st 3rd* Original 1st 3rd* Original 1st 3rd* Original 1st 3rd* Original 1st 3rd* Original 1st 3rd* Original 1st 3rd* Original 1st 3rd* Original 1st 3rd* Original 1st 3rd* Original 1st 3rd* Original 1st 3rd* Original 1st 3rd* Original 1st 3rd* Original 1st 3rd* Original 1st 3rd* Original 1st 3rd* Original 1st 3rd* Original 1st 3rd* Original 1st 3rd* Original 1st 3rd* Original 1st 3rd* Original 1st 3rd* Original 1st 3rd* Original 1st 3rd* Original 1st 3rd* Original 1st 3rd* Original 1st 3rd* Original 1st 3rd* Original 1st 3rd* Original 1st 3rd* Original 1st 3rd* Original 1st 3rd* Original 1st 3rd* Original 1st 3rd* Original 1st 3rd* Original 1st 3rd* Original 1st 3rd* Original 1st 3rd* Original 1st 3rd* Original 1st 3rd* Original 1st 3rd* Original 1st 3rd* Original 1st 3rd* Original 1st 3rd* Original 1st 3rd* Original 1st 3rd*	17-1782 17-1783 17-1783 17-1785 17-1785 17-1785 17-1785 17-1787 17-1787 17-1789 17-1790 17-1791 17-1792 17-1793 17-1794 17-1795 17-1795 17-1796 17-1797 17-1798 17-1800 17-1801 17-1802 17-1803 17-1803 17-1804 17-1805 17-1805 17-1805 17-1805 17-1807 17-1808 17-1807 17-1808 17-1807 17-1807 17-1807 17-1807 17-1807 17-1807 17-1807 17-1807 17-1807 17-1807 17-1810 17-1810 17-1811 17-1812 17-1813 17-1814 17-1815 17-1816 17-1817 17-1818 17-1817 17-1820 17-1821 17-1823 17-1824 17-1825 17-1826.1 17-1827 17-1828	8th* 7th* 7th* 8th* 8th* 8th* 8th* 8th* 8th* 8th* 8

Transmittal No. 251

\*Issued June 16, 2023

Issued: June 16, 2023

### **CHECK SHEET**

Page	Number of Revision Except as <u>Indicated</u>	Page	Number of Revision Except as <u>Indicated</u>	Page	Number of Revision Except as <u>Indicated</u>
17-1829 17-1830 17-1831 17-1832 17-1833 17-1833 17-1834 17-1835 17-1836 17-1837 17-1838 17-1840 17-1841 17-1843 17-1844 17-1844 17-1845 17-1844 17-1845 17-1846 17-1851 17-1851 17-1852 17-1855 17-1855 17-1856 17-1857 17-1858 17-1858 17-1859 17-1860 17-1863 17-1863 17-1864 17-1865 17-1867 17-1868 17-1870	2nd 2nd 2nd Original Original Original 4th 4th 4th 4th 4th 4th 5th 6th 6th 4th 1st 2nd Original Original Original Original Original Original Original Original Original Original Original Original Original Original Original Original Original Original Original Original Original Original Original Original Original Original Original Original Original Original Original Original Original Original Original Original Original Original Original Original Original Original Original Original Original Original Original Original Original Original Original Original Original Original Original Original Original Original Original Original Original Original Original Original Original Original Original Original Original Original Original Original Original Original Original Original Original Original Original Original Original Original Original Original Original Original Original Original Original Original Original Original Original Original Original Original Original Original Original Original Original Original Original Original Original Original Original Original Original Original Original Original Original Original Original Original Original Original Original Original Original Original Original Original Original Original Original Original Original Original Original	17-1871 17-1872 17-1873 17-1874 17-1875 17-1876 17-1877 17-1878 17-1879 17-1880 17-1881 17-1882 17-1883 17-1884 17-1885 17-1886 17-1887 17-1888 17-1889 17-1891 17-1892 17-1893 17-1894 17-1895 17-1895 17-1896 17-1897 17-1898 17-1897 17-1898 17-1890 17-1901 17-1902 17-1904 17-1905 17-1907 17-1908 17-1910 17-1911 17-1912	6th* 6th* 6th* 6th* 0riginal 6th* 6th* 0riginal 0riginal 0riginal 0riginal 0riginal 0riginal 0riginal 0riginal 0riginal 0riginal 0riginal 0riginal 0riginal 0riginal 0riginal 0riginal 0riginal 0riginal 0riginal 0riginal 0riginal 0riginal 0riginal 0riginal 0riginal 0riginal 0riginal 0riginal 0riginal 0riginal 0riginal 0riginal 0riginal 0riginal 0riginal 0riginal 0riginal 0riginal 0riginal 0riginal 0riginal 0riginal 0riginal 0riginal 0riginal 0riginal 0riginal 0riginal 0riginal 0riginal 0riginal 0riginal 0riginal 0riginal 0riginal 0riginal 0riginal 0riginal 0riginal 0riginal 0riginal 0riginal 0riginal 0riginal 0riginal 0riginal 0riginal 0riginal 0riginal 0riginal 0riginal 0riginal 0riginal 0riginal 0riginal 0riginal 0riginal 0riginal 0riginal 0riginal 0riginal 0riginal 0riginal 0riginal 0riginal 0riginal 0riginal 0riginal 0riginal 0riginal 0riginal 0riginal 0riginal 0riginal 0riginal 0riginal 0riginal 0riginal 0riginal 0riginal 0riginal 0riginal 0riginal 0riginal 0riginal 0riginal 0riginal 0riginal 0riginal 0riginal 0riginal 0riginal 0riginal 0riginal 0riginal 0riginal 0riginal 0riginal 0riginal 0riginal 0riginal 0riginal 0riginal 0riginal 0riginal 0riginal 0riginal 0riginal 0riginal 0riginal 0riginal 0riginal 0riginal 0riginal 0riginal 0riginal 0riginal 0riginal 0riginal 0riginal 0riginal 0riginal 0riginal 0riginal 0riginal 0riginal 0riginal 0riginal 0riginal 0riginal 0riginal 0riginal 0riginal 0riginal 0riginal 0riginal 0riginal	$\begin{array}{c} 17-1913\\ 17-1914\\ 17-1915\\ 17-1916\\ 17-1917\\ 17-1918\\ 17-1919\\ 17-1920\\ 17-1920\\ 17-1922\\ 17-1922\\ 17-1923\\ 17-1924\\ 17-1925\\ 17-1926\\ 17-1927\\ 17-1928\\ 17-1930\\ 17-1931\\ 17-1932\\ 17-1933\\ 17-1933\\ 17-1934\\ 17-1935\\ 17-1936\\ 17-1937\\ 17-1938\\ 17-1937\\ 17-1938\\ 17-1937\\ 17-1940\\ 17-1941\\ 17-1942\\ 17-1943\\ 17-1944\\ 17-1945\\ 17-1944\\ 17-1945\\ 17-1946\\ 17-1947\\ 17-1948\\ 17-1948\\ 17-1950\\ 17-1951\\ 17-1953\\ 17-1954\end{array}$	Original Original Original Ath* Original Original Original Original Original Original St St St St St St St St St St St St St
*Issued Iur	ne 16, 2023				

\*Issued June 16, 2023

#### **CHECK SHEET**

<u>Page</u>	Number of Revision Except as <u>Indicated</u>	Page	Number of Revision Except as <u>Indicated</u>	Page	Number of Revision Except as <u>Indicated</u>
17-1955 17-1956 17-1957 17-1958 17-1959 17-1960 17-1961 17-1962 17-1963 17-1964 17-1965 17-1966 17-1967 17-1968 17-1970 17-1971 17-1972 17-1973 17-1974 17-1975 17-1975 17-1976 17-1977 17-1978 17-1978 17-1978 17-1981 17-1981 17-1985 17-1984 17-1985 17-1986 17-1987 17-1987 17-1988 17-1988 17-1988 17-1988 17-1987 17-1991 17-1992 17-1995 17-1996	1st1st1st1st1st7th*7th*7th*5th*7th*7th*7th*7th*7th*7th7th1st1st1st1st1st1st1st1st1st1st1st1st1st1st1st1st1st1st1st1st1st1st1st1st1st1st6th6th6th6th6th6th6th6th	$\begin{array}{c} 17-1997\\ 17-1998\\ 17-1999\\ 17-2000\\ 17-2001\\ 17-2002\\ 17-2003\\ 17-2004\\ 17-2005\\ 17-2006\\ 17-2007\\ 17-2008\\ 17-2009\\ 17-2010\\ 17-2010\\ 17-2011\\ 17-2012\\ 17-2013\\ 17-2014\\ 17-2015\\ 17-2016\\ 17-2017\\ 17-2018\\ 17-2017\\ 17-2018\\ 17-2019\\ 17-2020\\ 17-2021\\ 17-2022\\ 17-2023\\ 17-2024\\ 17-2025\\ 17-2026\\ 17-2027\\ 17-2028\\ 17-2026\\ 17-2027\\ 17-2030\\ 17-2031\\ 17-2031\\ 17-2032\\ 17-2033\\ 17-2034\\ 17-2035\\ 17-2036\\ 17-2037\\ 17-2038\\ 17-2037\\ 17-2038\\ 17-2038\\ 17-2038\\ 17-2038\\ 17-2038\\ 17-2038\\ 17-2038\\ 17-2038\\ 17-2038\\ 17-2038\\ 17-2038\\ 17-2038\\ 17-2038\\ 17-2038\\ 17-2038\\ 17-2038\\ 17-2038\\ 17-2038\\ 17-2038\\ 17-2038\\ 17-2038\\ 17-2038\\ 17-2038\\ 17-2038\\ 17-2038\\ 17-2038\\ 17-2038\\ 17-2038\\ 17-2038\\ 17-2038\\ 17-2038\\ 17-2038\\ 17-2038\\ 17-2038\\ 17-2038\\ 17-2038\\ 17-2038\\ 17-2038\\ 17-2038\\ 17-2038\\ 17-2038\\ 17-2038\\ 17-2038\\ 17-2038\\ 17-2038\\ 17-2038\\ 17-2038\\ 17-2038\\ 17-2038\\ 17-2038\\ 17-2038\\ 17-2038\\ 17-2038\\ 17-2038\\ 17-2038\\ 17-2038\\ 17-2038\\ 17-2038\\ 17-2038\\ 17-2038\\ 17-2038\\ 17-2038\\ 17-2038\\ 17-2038\\ 17-2038\\ 17-2038\\ 17-2038\\ 17-2038\\ 17-2038\\ 17-2038\\ 17-2038\\ 17-2038\\ 17-2038\\ 17-2038\\ 17-2038\\ 17-2038\\ 17-2038\\ 17-2038\\ 17-2038\\ 17-2038\\ 17-2038\\ 17-2038\\ 17-2038\\ 17-2038\\ 17-2038\\ 17-2038\\ 17-2038\\ 17-2038\\ 17-2038\\ 17-2038\\ 17-2038\\ 17-2038\\ 17-2038\\ 17-2038\\ 17-2038\\ 17-2038\\ 17-2038\\ 17-2038\\ 17-2038\\ 17-2038\\ 17-2038\\ 17-2038\\ 17-2038\\ 17-2038\\ 17-2038\\ 17-2038\\ 17-2038\\ 17-2038\\ 17-2038\\ 17-2038\\ 17-2038\\ 17-2038\\ 17-2038\\ 17-2038\\ 17-2038\\ 17-2038\\ 17-2038\\ 17-2038\\ 17-2038\\ 17-2038\\ 17-2038\\ 17-2038\\ 17-2038\\ 17-2038\\ 17-2038\\ 17-2038\\ 17-2038\\ 17-2038\\ 17-2038\\ 17-2038\\ 17-2038\\ 17-2038\\ 17-2038\\ 17-2038\\ 17-2038\\ 17-2038\\ 17-2038\\ 17-2038\\ 17-2038\\ 17-2038\\ 17-2038\\ 17-2038\\ 17-2038\\ 17-2038\\ 17-2038\\ 17-2038\\ 17-2038\\ 17-2038\\ 17-2038\\ 17-2038\\ 17-2038\\ 17-2038\\ 17-2038\\ 17-2038\\ 17-2038\\ 17-2038\\ 17-2038\\ 17-2038\\ 17-2038\\ 17-2038\\ 17-2038\\ 17-2038\\ 17-2038\\ 17-2038\\ 17-2038\\ 17-2038\\ 17-2038\\ 17-2038\\ 17-2038\\ 17-2038\\ 17-2038\\ 17-2038\\ 17-2038\\ 17-2038\\ 17-2038\\ 17-2038\\ 17-2038\\ 17-2038\\ 17-20$	6th 1st 1st 1st 1st 1st 1st 1st 1st	$\begin{array}{c} 17-2039\\ 17-2040\\ 17-2041\\ 17-2042\\ 17-2043\\ 17-2043\\ 17-2045\\ 17-2046\\ 17-2047\\ 17-2048\\ 17-2049\\ 17-2050\\ 17-2051\\ 17-2052\\ 17-2053\\ 17-2054\\ 17-2055\\ 17-2056\\ 17-2057\\ 17-2058\\ 17-2059\\ 17-2060\\ 17-2061\\ 17-2062\\ 17-2063\\ 17-2064\\ 17-2065\\ 17-2064\\ 17-2065\\ 17-2066\\ 17-2066\\ 17-2067\\ 17-2068\\ 17-2068\\ 17-2068\\ 17-2069\\ 17-2070\\ 17-2070\\ 17-2071\\ 17-2072\\ 17-2073\\ 17-2074\\ 17-2075\\ 17-2076\\ 17-2077\\ 17-2078\\ 17-2079\\ 17-2080\\ \end{array}$	Original Original Original Ist Ist 6th 3rd 2nd 1st 1st 1st 1st 1st 1st 1st 1st 6th 3rd 6th 4th 5th Original Original Original Original Original Original Original Original Original Original Original Original Original Original Original Original Original Original Original Original Original Original Original Original Original Original Original Original Original Original Original Original Original Original Original Original Original Original Original Original Original Original Original Original Original Original Original Original Original Original Original Original Original Original Original Original Original Original Original Original Original Original Original Original Original Original Original Original Original Original Original Original Original Original Original Original Original Original Original Original Original Original Original Original Original Original Original Original Original Original Original Original Original Original Original Original Original Original Original Original Original Original Original Original Original Original Original Original Original Original Original Original Original Original Original Original Original Original Original Original Original Original Original Original Original Original Original Original Original Original Original Original Original Original Original Original Original Original Original Original Original Original Original Original Original Original Original Original Original Original Original Original Original Original Original Original Original Original Original Original Original Original Original Original Original Original Original Original Original Original Original Original Original Original Original Original Original Original Original Original Original Original Original Original Original Original Original Original Original Original Original Original Original Original Original Original Original Original Original Original Original Original Original Original Original Original Original Original Original Original Original Original Original Original Original Original Ori
*Issued Ser	stember 15, 2023				

\*Issued September 15, 2023

Transmittal No. 254

President 6404 Ivy Lane, Greenbelt, Maryland 20770

### CHECK SHEET

Page	Number of Revision Except as <u>Indicated</u>	Page	Number of Revision Except as <u>Indicated</u>	Page	Number of Revision Except as <u>Indicated</u>
17-2081 17-2082 17-2083 17-2084 17-2085 17-2086 17-2087 17-2089 17-2090 17-2091 17-2092 17-2093 17-2094 17-2095 17-2095 17-2096 17-2097 17-2098 17-2098 17-2099 17-2100 17-2101 17-2102 17-2103 17-2104 17-2105 17-2104 17-2105 17-2104 17-2105 17-2108 17-2107 17-2108 17-2109 17-2110 17-2110 17-2112 17-2112 17-2114 17-2115 17-2116 17-2117 17-2118 17-2120 17-2121 17-2121 17-2122	6th* 6th* 6th* 6th* 6th* 6th* 1st Original 1st 3rd* Original 7th* 7th* 7th* 7th* 7th* 7th* 7th* 7th*	17-2123 17-2124 17-2125 17-2126 17-2127 17-2128 17-2130 17-2131 17-2132 17-2133 17-2134 17-2135 17-2136 17-2137 17-2138 17-2139 17-2140 17-2141 17-2142 17-2143 17-2143 17-2144 17-2145 17-2145 17-2147 17-2148 17-2150 17-2151 17-2152 17-2153 17-2154 17-2155 17-2156 17-2157 17-2158 17-2160 17-2161 17-2161 17-2164	Original Original Original Original Original Original Original Original Ist Ist Ist Ist Ist Ist Ist Ist Sth 4th 4th 4th 3rd 2nd 4th 4th 4th Ist Sth Original Original Original Ist 2nd* Original Original Original Original Original Original Original Original Original Original Original Original Original Original Original Original Original Original Original Original Original Original Original Original Original Original Original Original Original Original Original Original Original Original Original Original Original Original Original Original Original Original Original Original Original Original Original Original Original Original Original Original Original	17-2165 17-2167 17-2167 17-2169 17-2170 17-2171 17-2172 17-2173 17-2173 17-2174 17-2175 17-2176 17-2177 17-2180 17-2181 17-2183 17-2183 17-2184 17-2185 17-2186 17-2187 17-2188 17-2188 17-2189 17-2190 17-2191 17-2192 17-2193 17-2194 17-2195 17-2194 17-2195 17-2196 17-2197 17-2198 17-2197 17-2201 17-2201 17-2203 17-2204 17-2205 17-2206	Original Original Original Original Original Original Original Original Original Original Original Original Original Original Original Original Original Original Original Original Original Original Original Original Original Original Original Original Original Original Original Original Original Original Original Original Original Original Original Original Original Original Original Original Original Original Original Original Original Original Original Original Original Original Original Original Original Original Original Original Original Original Original Original Original Original Original Original Original Original Original Original Original Original Original Original Original Original Original Original Original Original Original Original Original Original Original Original Original Original Original Original Original Original Original Original Original Original Original Original Original Original Original Original Original Original Original Original Original Original Original Original Original Original Original Original Original Original Original Original Original Original Original Original Original Original Original Original Original Original Original Original Original Original Original Original Original Original Original Original Original Original Original Original Original Original Original Original Original Original Original Original Original Original Original Original Original Original

\*Issued June 16, 2023

#### **CHECK SHEET**

Page	Number of Revision Except as <u>Indicated</u>	Page	Number of Revision Except as <u>Indicated</u>	Page	Number of Revision Except as <u>Indicated</u>
17-2207	5th*	17-2249	1st	17-2291	4th
17-2208	6th*	17-2250	1st	17-2292	1st
17-2209	6th*	17-2251	1st	17-2293	1st
17-2210	6th*	17-2252	2nd	17-2294	1st
17-2211	4th*	17-2253	1st	17-2295	4th
17-2212	4th*	17-2254	1st	17-2296	4th
17-2213	Original	17-2255	1st	17-2297	5th
17-2214	6th*	17-2256	1st	17-2298	5th
17-2214.1	6th*	17-2257	1st	17-2299	5th
17-2214.2	6th*	17-2258	1st	17-2300	1st
17-2214.3	2nd*	17-2259	1st	17-2301	5th
17-2214.4	2nd*	17-2260	1st	17-2302	5th
17-2215	Original	17-2261	1st	17-2303	1st
17-2216	5th*	17-2262	1st	17-2304	1st
17-2217	1st	17-2263	5th	17-2305	1st
17-2218	1st	17-2264	5th	17-2306	1st
17-2219	1st	17-2265	5th	17-2307	1st
17-2220	1st	17-2266	5th	17-2308	1st
17-2221	1st	17-2267	5th	17-2309 17-2310	1st
17-2222	6th	17-2268	5th	17-2310	1st 1st
17-2223	1st	17-2269	5th	17-2312	2nd
17-2224 17-2225	1st 1st	17-2270 17-2271	5th 5th	17-2312	1st
17-2223	1st	17-2271	5th	17-2313	1st
17-2220	1st	17-2272	1st	17-2314	1st
17-2228	5th	17-2274	5th	17-2316	2nd
17-2229	5th	17-2275	1st	17-2317	2nd
17-2230	5th	17-2276	5th	17-2318	2nd
17-2231	5th	17-2277	1st	17-2319	2nd
17-2232	1st	17-2278	1st	17-2320	2nd
17-2233	1st	17-2279	1st	17-2321	2nd
17-2234	1st	17-2280	1st	17-2322	2nd
17-2235	5th	17-2281	1st	17-2323	4th
17-2236	5th	17-2282	6th	17-2324	4th
17-2237	5th	17-2283	1st	17-2325	4th
17-2238	4th	17-2284	1st	17-2326	4th
17-2239	5th	17-2285	1st	17-2327	3rd
17-2240	1st	17-2286	1st	17-2328	4th
17-2241	5th	17-2287	1st	17-2329	4th
17-2242	5th	17-2288	4th	17-2330	4th
17-2243	1st	17-2289	4th	17-2331	4th
17-2244	1st	17-2290	4th	17-2332	4th
17-2245	1st				
17-2246	1st				
17-2247	1st				
17-2248	1st				

\*Issued June 16, 2023

#### **CHECK SHEET**

Page	Number of Revision Except as <u>Indicated</u>	<u>Page</u>	Number of Revision Except as <u>Indicated</u>	Page	Number of Revision Except as <u>Indicated</u>
$\begin{array}{c} 17-2333\\ 17-2334\\ 17-2335\\ 17-2336\\ 17-2337\\ 17-2338\\ 17-2338, 1\\ 17-2339\\ 17-2339, 1\\ 17-2340\\ 17-2340\\ 17-2341\\ 17-2342\\ 17-2343\\ 17-2344\\ 17-2345\\ 17-2344\\ 17-2345\\ 17-2346\\ 17-2347\\ 17-2348\\ 17-2348\\ 17-2350\\ 17-2350\\ 17-2351\\ 17-2352\\ 17-2353\\ 17-2355\\ 17-2356\\ 17-2357\\ 17-2358\\ 17-2356\\ 17-2357\\ 17-2358\\ 17-2356\\ 17-2356\\ 17-2356\\ 17-2356\\ 17-2361\\ 17-2362\\ 17-2361\\ 17-2362\\ 17-2363\\ 17-2364\\ 17-2365\\ 17-2364\\ 17-2365\\ 17-2366\\ 17-2366\\ 17-2366\\ 17-2367\\ 17-2368\\ 17-2366\\ 17-2366\\ 17-2367\\ 17-2368\\ 17-2366\\ 17-2367\\ 17-2368\\ 17-2368\\ 17-2366\\ 17-2371\\ 17-2372\\ 17-2373\\ 17-2374\\ 17-2375\\ 17-2374\\ 17-2375\\ 17-2375\\ 17-2374\\ 17-2375\\ 17-2375\\ 17-2375\\ 17-2375\\ 17-2375\\ 17-2375\\ 17-2375\\ 17-2375\\ 17-2375\\ 17-2375\\ 17-2375\\ 17-2375\\ 17-2375\\ 17-2375\\ 17-2375\\ 17-2375\\ 17-2375\\ 17-2375\\ 17-2375\\ 17-2375\\ 17-2375\\ 17-2375\\ 17-2375\\ 17-2375\\ 17-2375\\ 17-2375\\ 17-2375\\ 17-2375\\ 17-2375\\ 17-2375\\ 17-2375\\ 17-2375\\ 17-2375\\ 17-2375\\ 17-2375\\ 17-2375\\ 17-2375\\ 17-2375\\ 17-2375\\ 17-2375\\ 17-2375\\ 17-2375\\ 17-2375\\ 17-2375\\ 17-2375\\ 17-2375\\ 17-2375\\ 17-2375\\ 17-2375\\ 17-2375\\ 17-2375\\ 17-2375\\ 17-2375\\ 17-2375\\ 17-2375\\ 17-2375\\ 17-2375\\ 17-2375\\ 17-2375\\ 17-2375\\ 17-2375\\ 17-2375\\ 17-2375\\ 17-2375\\ 17-2375\\ 17-2375\\ 17-2375\\ 17-2375\\ 17-2375\\ 17-2375\\ 17-2375\\ 17-2375\\ 17-2375\\ 17-2375\\ 17-2375\\ 17-2375\\ 17-2375\\ 17-2375\\ 17-2375\\ 17-2375\\ 17-2375\\ 17-2375\\ 17-2375\\ 17-2375\\ 17-2375\\ 17-2375\\ 17-2375\\ 17-2375\\ 17-2375\\ 17-2375\\ 17-2375\\ 17-2375\\ 17-2375\\ 17-2375\\ 17-2375\\ 17-2375\\ 17-2375\\ 17-2375\\ 17-2375\\ 17-2375\\ 17-2375\\ 17-2375\\ 17-2375\\ 17-2375\\ 17-2375\\ 17-2375\\ 17-2375\\ 17-2375\\ 17-2375\\ 17-2375\\ 17-2375\\ 17-2375\\ 17-2375\\ 17-2375\\ 17-2375\\ 17-2375\\ 17-2375\\ 17-2375\\ 17-2375\\ 17-2375\\ 17-2375\\ 17-2375\\ 17-2375\\ 17-2375\\ 17-2375\\ 17-2375\\ 17-2375\\ 17-2375\\ 17-2375\\ 17-2375\\ 17-2375\\ 17-2375\\ 17-2375\\ 17-2375\\ 17-2375\\ 17-2375\\ 17-2375\\ 17-2375\\ 17-2375\\ 17-2375\\ 17-2375\\ 17-2375\\ 17-2375\\ 17-2375\\ 17-2375\\ 17-2375\\ 17-2375\\ 17-2375\\ 17-2375\\ 17-2375\\ 17-2375\\ 17-2375\\ 17-2375\\ 17-2375\\ 17-2375\\ 17-2375\\$	2nd $4th$ $2nd$ $4th$ $1st$ $3rd$ $1st$ $3rd$ $2nd$ $1st$ $1st$ $1st$ $1st$ $1st$ $1st$ $5th$ $1st$	17-2376 17-2377 17-2378 17-2379 17-2380 17-2381 17-2382 17-2383 17-2384 17-2385 17-2386 17-2387 17-2389 17-2390 17-2391 17-2392 17-2393 17-2393 17-2393 17-2393 17-2394 17-2395 17-2395 17-2396 17-2397 17-2398 17-2398 17-2398 17-2397 17-2398 17-2398 17-2397 17-2398 17-2398 17-2397 17-2400 17-2401 17-2402 17-2402 17-2403 17-2404 17-2405 17-2404 17-2405 17-2404 17-2405 17-2404 17-2405 17-2406 17-2407 17-2408 17-2409 17-2411 17-2412 17-2412 17-2413 17-2414 17-2412 17-2413 17-2414 17-2412 17-2413 17-2414 17-2412 17-2413 17-2413 17-2414 17-2412 17-2413 17-2413 17-2413 17-2414 17-2413 17-2413 17-2414 17-2413 17-2414 17-2415 17-2418	5th 5th 5th 5th 5th 5th 4th 4th 4th 6th 6th 6th 5th 6th 6th 5th 6th 6th 2nd 5th 3rd 3rd 1st 3rd 3rd 1st 3rd 30th* Original Original Original Original Original Original Original Original Original Original Original Original Original Original Original Original Original Original Original Original Original Original Original Original Original Original Original Original Original Original Original Original Original Original Original Original Original Original Original Original Original Original Original Original Original Original Original Original Original Original Original Original Original Original Original Original Original Original Original Original Original Original Original Original Original Original Original Original Original Original Original Original Original Original Original Original Original Original Original Original Original Original Original Original Original Original Original Original Original Original Original Original Original Original Original Original Original Original Original Original Original Original Original Original Original Original Original Original Original Original Original Original Original Original Original Original Original Original Original Original Original Original Original Original Original Original Original Original Original Original	$\begin{array}{c} 17-2419\\ 17-2420\\ 17-2421\\ 17-2422\\ 17-2423\\ 17-2423\\ 17-2425\\ 17-2426\\ 17-2426\\ 17-2428,11\\ 17-2428,21\\ 17-2428,21\\ 17-2428,31\\ 17-2428,41\\ 17-2428,51\\ 17-2428,61\\ 17-2428,71\\ 17-2428,71\\ 17-2428,89\\ 17-2428,91\\ 17-2428,91\\ 17-2428,101\\ 17-2429\\ 17-2430\\ 17-2430\\ 17-2430\\ 17-2431\\ 17-2432\\ 17-2433\\ 17-2433\\ 17-2434\\ 17-2435\\ 17-2436\\ 17-2437\\ 17-2438\\ 17-2438\\ 17-2436\\ 17-2443\\ 17-2443\\ 17-2443\\ 17-2443\\ 17-2444\\ 17-2445\\ 17-2444\\ 17-2445\\ 17-2446\\ 17-2447\\ 17-2448\\ 17-2449\\ 17-2449\\ 17-2449\\ 17-2448\\ 17-2449\\ 17-2449\\ 17-2448\\ 17-2449\\ 17-2449\\ 17-2449\\ 17-2449\\ 17-2448\\ 17-2449\\ 17-2449\\ 17-2449\\ 17-2449\\ 17-2449\\ 17-2449\\ 17-2449\\ 17-2449\\ 17-2449\\ 17-2449\\ 17-2449\\ 17-2449\\ 17-2449\\ 17-2449\\ 17-2449\\ 17-2449\\ 17-2449\\ 17-2449\\ 17-2449\\ 17-2449\\ 17-2449\\ 17-2449\\ 17-2449\\ 17-2449\\ 17-2449\\ 17-2449\\ 17-2449\\ 17-2449\\ 17-2449\\ 17-2449\\ 17-2449\\ 17-2449\\ 17-2449\\ 17-2449\\ 17-2449\\ 17-2449\\ 17-2449\\ 17-2449\\ 17-2449\\ 17-2449\\ 17-2449\\ 17-2449\\ 17-2449\\ 17-2449\\ 17-2449\\ 17-2449\\ 17-2449\\ 17-2449\\ 17-2449\\ 17-2449\\ 17-2449\\ 17-2449\\ 17-2449\\ 17-2449\\ 17-2449\\ 17-2449\\ 17-2449\\ 17-2449\\ 17-2449\\ 17-2449\\ 17-2449\\ 17-2449\\ 17-2449\\ 17-2449\\ 17-2449\\ 17-2449\\ 17-2449\\ 17-2449\\ 17-2449\\ 17-2449\\ 17-2449\\ 17-2449\\ 17-2449\\ 17-2449\\ 17-2449\\ 17-2449\\ 17-2449\\ 17-2449\\ 17-2449\\ 17-2449\\ 17-2449\\ 17-2449\\ 17-2449\\ 17-2449\\ 17-2449\\ 17-2449\\ 17-2449\\ 17-2449\\ 17-2449\\ 17-2449\\ 17-2449\\ 17-2449\\ 17-2449\\ 17-2449\\ 17-2449\\ 17-2449\\ 17-2449\\ 17-2449\\ 17-2449\\ 17-2449\\ 17-2449\\ 17-2449\\ 17-2449\\ 17-2449\\ 17-2449\\ 17-2449\\ 17-2449\\ 17-2449\\ 17-2449\\ 17-2449\\ 17-2449\\ 17-2449\\ 17-2449\\ 17-2449\\ 17-2449\\ 17-2449\\ 17-2449\\ 17-2449\\ 17-2449\\ 17-2449\\ 17-2449\\ 17-2449\\ 17-2449\\ 17-2449\\ 17-2449\\ 17-2449\\ 17-2449\\ 17-2449\\ 17-2449\\ 17-2449\\ 17-2449\\ 17-2449\\ 17-2449\\ 17-2449\\ 17-2449\\ 17-2449\\ 17-2449\\ 17-2449\\ 17-2449\\ 17-2449\\ 17-2449\\ 17-2449\\ 17-2449\\ 17-2449\\ 17-2449\\ 17-2449\\ 17-2449\\ 17-2449\\ 17-2449\\ 17-2449\\ 17-2449\\ 17-2449\\ 17-2449\\ 17-2449\\ 17-2449\\ 17-2449\\ 17-2449\\ 17-2449\\ 17-2449\\ 17-2449\\ 17-2449\\ 17-2449\\ 1$	Original Original Original Original Original Original Original Original Original Original Original Original Original Original Original Original Original Original Original Original Original Original Original Original Original Original Original Original Original Original Original Original Original Original Original Original Original Original Original Original Original Original Original Original Original Original Original Original Original Original Original Original Original Original Original Original Original Original Original Original Original Original Original Original Original Original Original Original Original Original Original Original Original Original Original Original Original Original Original Original
*Iccued Ma	rch 18 2024			I	

\*Issued March 18, 2024

## **CHECK SHEET**

Page	Number of Revision Except as <u>Indicated</u>	Page	Number of Revision Except as <u>Indicated</u>	Page	Number of Revision Except as <u>Indicated</u>
17-2450 17-2451 17-2452 17-2453 17-2454 17-2455 17-2456 17-2457 17-2459 17-2460 17-2461 17-2462 17-2463 17-2464 17-2465 17-2466 17-2466 17-2466 17-2468 17-2468 17-2470 17-2471 17-2472 17-2472 17-2473 17-2474 17-2474 17-2474 17-2474 17-2474 17-2478 17-2478 17-2478 17-2478 17-2478 17-2478 17-2478 17-2478 17-2478 17-2478 17-2478 17-2480 17-2481 17-2482 17-2483 17-2483 17-2484 17-2485 17-2489 17-2490	1st Original Original Original Original Original Original Original Original Original Original Original Original Original Original 2nd 2nd 2nd 2pth* 29th* 29th* 29th* 29th* 29th* 29th* 29th* 29th* 29th* 29th* 29th* 29th* 29th* 29th* 29th* 29th* 29th* 29th* 29th* 29th* 29th* 29th* 29th* 29th* 29th* 29th* 29th* 29th* 29th* 29th* 29th* 29th* 29th* 29th* 29th* 29th* 29th* 29th* 29th* 29th* 29th* 29th* 29th* 29th* 29th* 29th* 29th* 29th* 29th* 29th* 29th* 29th* 29th* 29th* 29th* 29th* 29th* 29th* 29th* 29th* 29th* 29th* 29th* 29th* 29th* 29th* 29th* 29th* 29th* 29th* 29th* 29th* 29th* 29th* 29th* 29th* 29th* 29th* 29th* 29th* 29th* 29th* 29th* 29th* 29th* 29th* 29th* 29th* 29th* 29th* 29th* 29th* 29th* 29th* 29th* 29th* 29th* 29th* 29th* 29th* 29th* 29th* 29th* 29th* 29th* 27th* 27th* 27th* 27th* 27th* 27th* 27th* 27th* 27th* 27th* 27th* 27th* 27th* 27th* 27th* 27th* 27th*	$\begin{array}{c} 17-2491\\ 17-2492\\ 17-2493\\ 17-2493.1\\ 17-2493.2\\ 17-2493.3\\ 17-2493.3\\ 17-2493.4\\ 17-2493.5\\ 17-2493.6\\ 17-2493.7\\ 17-2493.8\\ 17-2493.9\\ 17-2493.10\\ 17-2493.10\\ 17-2493.12\\ 17-2493.12\\ 17-2493\\ 17-2494\\ 17-2495\\ 17-2496\\ 17-2497\\ 17-2498\\ 17-2498\\ 17-2498\\ 17-2500\\ 17-2501\\ 17-2502\\ 17-2503\\ 17-2503\\ 17-2504\\ 17-2505\\ 17-2506\\ 17-2507\\ 17-2508\\ 17-2508\\ 17-2508\\ 17-2508\\ 17-2508\\ 17-2508\\ 17-2508\\ 17-2508\\ 17-2508\\ 17-2508\\ 17-2508\\ 17-2508\\ 17-2508\\ 17-2510\\ 17-2511\\ 17-2512\\ 17-2513\\ 17-2516\\ 17-2517\\ 17-2518\\ 17-2518\\ 17-2519\\ 17-2522\\ 17-2523\\ 17-2522\\ 17-2523\\ 17-2522\\ 17-2523\\ 17-2523\\ 17-2522\\ 17-2523\\ 17-2523\\ 17-2522\\ 17-2523\\ 17-2523\\ 17-2523\\ 17-2523\\ 17-2523\\ 17-2523\\ 17-2523\\ 17-2523\\ 17-2523\\ 17-2523\\ 17-2523\\ 17-2523\\ 17-2523\\ 17-2523\\ 17-2523\\ 17-2523\\ 17-2523\\ 17-2523\\ 17-2523\\ 17-2523\\ 17-2523\\ 17-2523\\ 17-2523\\ 17-2523\\ 17-2523\\ 17-2523\\ 17-2523\\ 17-2523\\ 17-2523\\ 17-2523\\ 17-2523\\ 17-2523\\ 17-2523\\ 17-2523\\ 17-2523\\ 17-2523\\ 17-2523\\ 17-2523\\ 17-2523\\ 17-2523\\ 17-2523\\ 17-2523\\ 17-2523\\ 17-2523\\ 17-2523\\ 17-2523\\ 17-2523\\ 17-2523\\ 17-2523\\ 17-2523\\ 17-2523\\ 17-2523\\ 17-2523\\ 17-2523\\ 17-2523\\ 17-2523\\ 17-2523\\ 17-2523\\ 17-2523\\ 17-2523\\ 17-2523\\ 17-2523\\ 17-2523\\ 17-2523\\ 17-2523\\ 17-2523\\ 17-2523\\ 17-2523\\ 17-2523\\ 17-2523\\ 17-2523\\ 17-2523\\ 17-2523\\ 17-2523\\ 17-2523\\ 17-2523\\ 17-2523\\ 17-2523\\ 17-2523\\ 17-2523\\ 17-2523\\ 17-2523\\ 17-2523\\ 17-2523\\ 17-2523\\ 17-2523\\ 17-2523\\ 17-2523\\ 17-2523\\ 17-2523\\ 17-2523\\ 17-2523\\ 17-2523\\ 17-2523\\ 17-2523\\ 17-2523\\ 17-2523\\ 17-2523\\ 17-2523\\ 17-2523\\ 17-2523\\ 17-2523\\ 17-2523\\ 17-2523\\ 17-2523\\ 17-2523\\ 17-2523\\ 17-2523\\ 17-2523\\ 17-2523\\ 17-2523\\ 17-2523\\ 17-2523\\ 17-2523\\ 17-2523\\ 17-2523\\ 17-2523\\ 17-2523\\ 17-2523\\ 17-2523\\ 17-2523\\ 17-2523\\ 17-2523\\ 17-2523\\ 17-2523\\ 17-2523\\ 17-2523\\ 17-2523\\ 17-2523\\ 17-2523\\ 17-2523\\ 17-2523\\ 17-2523\\ 17-2523\\ 17-2523\\ 17-2523\\ 17-2523\\ 17-2523\\ 17-2523\\ 17-2523\\ 17-2523\\ 17-2523\\ 17-2523\\ 17-2523\\ 17-2523\\ 17-2523\\ 17-2523\\ 17-2523\\ 17-2523\\ 17-2523\\ 17-2523\\ 17-2523\\ 17-2523\\ 17-2523\\ 17-2523\\ 17-2523\\ $	27th* 28th* 27th* 23rd* 19th* 19th* 19th* 19th* 19th* 19th* 19th* 19th* 19th* 15th* 1st 15th* 1st 15th* 3rd* Original Original Original Original Original Original Original Original Original Original Original Original Original Original Original Original Original Original Original Original Original Original Original Original Original Original Original Original Original Original Original Original Original Original Original Original Original Original Original Original Original Original Original Original Original Original Original Original Original Original Original Original Original Original Original Original Original Original Original Original Original Original Original Original Original Original Original Original Original Original Original Original Original Original Original Original Original Original Original Original Original Original Original Original Original Original Original Original Original Original Original Original Original Original Original Original Original Original Original Original Original Original Original Original Original Original Original Original Original Original Original Original Original Original Original Original Original Original Original Original Original Original Original Original Original Original Original Original Original Original Original Original Original Original Original Original Original Original Original Original Original Original Original Original Original Original Original Original Original Original Original Original Original Original Original Original Original Original Original Original Original Original Original Original Original Original Original Original Original Original Original Original Original Original Original Original Original Original Original Original Original Original Original Original Original Original Original Original Original Original Original Original	17-2524 17-2525 17-2526 17-2527 17-2528 17-2530 17-2531 17-2532 17-2533 17-2534 17-2535 17-2536 17-2537 17-2540 17-2541 17-2542 17-2543 17-2543 17-2545 17-2546 17-2547 17-2548 17-2548 17-2548 17-2551 17-2551 17-2552 17-2553 17-2555 17-2556 17-2557 17-2558 17-2561 17-2562 17-2561 17-2562 17-2563 17-2565 17-2565 17-2565 17-2566	Original Original Original Original Original Original Original Original Original Original Original Original Original Original Original Original Original Original Original Original Original Sth Sth Sth Sth Sth Sth Sth Sth Sth Sth
*Issued Ma	rch 18 2024			•	

\*Issued March 18, 2024

#### **CHECK SHEET**

Page	Number of Revision Except as <u>Indicated</u>	Page	Number of Revision Except as <u>Indicated</u>	Page	Number of Revision Except as <u>Indicated</u>
17-2567	2nd	17-2611	3rd	17-2654	Original
17-2568	2nd	17-2612	2nd	17-2655	Original
17-2569	7th	17-2613	3rd	17-2656	1 st
17-2570	7th	17-2614	3rd	17-2657	1st
17-2571	7th	17-2615	4th	17-2658	1st
17-2572	7th	17-2616	Original	17-2659	1st
17-2573	2nd	17-2617	Original	17-2660	1st
17-2574	2nd	17-2618	Original	17-2661	1st
17-2575	2nd	17-2619	Original	17-2662	1st
17-2576	3rd	17-2620	3rd	17-2663	5th
17-2577	3rd	17-2621	Original	17-2664	5th
17-2578	7th	17-2622	6th	17-2665	4th
17-2579	7th	17-2623	Original	17-2666	5th
17-2580	7th	17-2624	Original	17-2667	4th
17-2581	1st	17-2625	Original	17-2668	5th
17-2582	3rd	17-2626	1st	17-2669	5th
17-2583	3rd	17-2627	1st	17-2670	Original
17-2584	3rd	17-2628	5th	17-2671	4th
17-2585	1st	17-2629	4th	17-2672	5th
17-2586	1st	17-2630	5th	17-2673	5th
17-2587	1st	17-2631	5th	17-2674	1st*
17-2588	1st	17-2632	1st	17-2675	1st*
17-2589	1st	17-2633	1st	17-2676	1st*
17-2590	1st	17-2634	1st	17-2677	1st*
17-2591	1st	17-2635	5th	17-2678	5th*
17-2592	1st	17-2636	5th	17-2679	1st*
17-2593	4th	17-2637	5th	17-2680	7th*
17-2594	1st	17-2638	5th	17-2681	1st*
17-2595	1st	17-2639	5th	17-2682	1st*
17-2596	1st	17-2640	Original	17-2683	1st*
17-2597	1st	17-2641	2nd		
17-2598	2nd	17-2642	2nd		
17-2599	2nd	17-2643	Original		
17-2600	2nd	17-2644	Original		
17-2601	2nd	17-2645	Original		
17-2602	2nd	17-2646	Original		
17-2603	2nd	17-2647	Original		
17-2604	2nd	17-2648	Original		
17-2605	3rd	17-2649	Original		
17-2606	3rd	17-2650	Original		
17-2607	2nd	17-2651	Original		
17-2608	3rd	17-2652	Original		
17-2609	3rd	17-2653	Original		
17-2610	3rd				
*Issued De	ecember 15, 2023	 Tran	smittal No. 255		

\_\_\_\_\_

#### CHECK SHEET

Page	Number of Revision Except as <u>Indicated</u>	Page	Number of Revision Except as <u>Indicated</u>	Page	Number of Revision Except as <u>Indicated</u>
17-2684 17-2685 17-2686 17-2687 17-2688 17-2689 17-2690 17-2691 17-2692 17-2693 17-2694 17-2695 17-2696 17-2697 17-2698 17-2698 17-2699 17-2700 17-2701 17-2702 17-2703 17-2704 17-2705 17-2706 17-2707 17-2708 17-2707 17-2708 17-2709 17-2710 17-2711 17-2712 17-2713 17-2714 17-2715 17-2716 17-2717 17-2718 17-2717 17-2718 17-2719 17-2720 17-2721 17-2723 17-2724 17-2725 17-2726	$7th^*$ $1st^*$ $7th^*$ $7th^*$ $7th^*$ $7th^*$ $7th^*$ $7th^*$ $7th^*$ $7th^*$ $7th^*$ $7th^*$ $7th^*$ $7th^*$ $7th^*$ $1st^*$ $1st^*$ $1st^*$ $1st^*$ $1st^*$ $1st^*$ $1st^*$ $1st^*$ $1st^*$ $1st^*$ $1st^*$ $1st^*$ $1st^*$ $1st^*$ $1st^*$ $1st^*$ $1st^*$ $1st^*$ $1st^*$ $1st^*$ $1st^*$ $1st^*$ $1st^*$ $1st^*$ $1st^*$ $1st^*$ $1st^*$ $1st^*$ $1st^*$ $1st^*$ $1st^*$ $1st^*$ $1st^*$ $1st^*$ $1st^*$ $1st^*$ $1st^*$ $1st^*$ $1st^*$ $1st^*$ $1st^*$ $1st^*$ $1st^*$ $1st^*$ $1st^*$ $1st^*$ $1st^*$ $1st^*$ $1st^*$ $1st^*$ $1st^*$ $1st^*$ $1st^*$ $1st^*$ $1st^*$ $1st^*$ $1st^*$ $1st^*$ $1st^*$ $1st^*$ $1st^*$ $1st^*$ $1st^*$ $1st^*$ $1st^*$ $1st^*$ $1st^*$ $1st^*$ $1st^*$ $1st^*$ $1st^*$ $1st^*$ $1st^*$ $1st^*$ $1st^*$ $1st^*$ $1st^*$ $1st^*$ $1st^*$ $1st^*$ $1st^*$ $1st^*$ $1st^*$ $1st^*$ $3rd^*$ $3rd^*$ $3rd^*$ $3rd^*$ $3rd^*$ $3rd^*$	$\begin{array}{c} 17-2727\\ 17-2728\\ 17-2729\\ 17-2730\\ 17-2730\\ 17-2731\\ 17-2732\\ 17-2733\\ 17-2734\\ 17-2735\\ 17-2736\\ 17-2737\\ 17-2738\\ 17-2739\\ 17-2740\\ 17-2740\\ 17-2741\\ 17-2742\\ 17-2743\\ 17-2744\\ 17-2745\\ 17-2746\\ 17-2746\\ 17-2748\\ 17-2748\\ 17-2748\\ 17-2750\\ 17-2751\\ 17-2752\\ 17-2753\\ 17-2755\\ 17-2756\\ 17-2757\\ 17-2758\\ 17-2758\\ 17-2757\\ 17-2758\\ 17-2760\\ 17-2761\\ 17-2762\\ 17-2763\\ 17-2764\\ 17-2765\end{array}$	3rd* 2nd* 3rd* 4th* 1st 1st 1st 1st 1st 1st 1st 1st	$\begin{array}{c} 17-2766\\ 17-2767\\ 17-2768\\ 17-2769\\ 17-2770\\ 17-2770\\ 17-2771\\ 17-2773\\ 17-2774\\ 17-2775\\ 17-2776\\ 17-2776\\ 17-2777\\ 17-2778\\ 17-2780\\ 17-2781\\ 17-2782\\ 17-2783\\ 17-2783\\ 17-2784\\ 17-2785\\ 17-2785\\ 17-2786\\ 17-2787\\ 17-2788\\ 17-2787\\ 17-2788\\ 17-2790\\ 17-2791\\ 17-2792\\ 17-2793\\ 17-2794\\ 17-2795\\ 17-2796\\ 17-2797\\ 17-2798\\ 17-2796\\ 17-2797\\ 17-2798\\ 17-2799\\ 17-2799\\ 17-2799\\ 17-2799\\ 17-2799\\ 17-2790\\ 17-2791\\ 17-2792\\ 17-2793\\ 17-2794\\ 17-2795\\ 17-2796\\ 17-2797\\ 17-2798\\ 17-2799\\ 17-2800\\ 17-2801\\ 17-2802\\ 17-2803\end{array}$	1st 1st 1st 1st 1st 1st 1st 1st
		I		I	

\*Issued December 15, 2023

#### CHECK SHEET

Page	Number of Revision Except as <u>Indicated</u>	Page	Number of Revision Except as <u>Indicated</u>	Page	Number of Revision Except as <u>Indicated</u>
17-2684	6th*	17-2727	2nd	17-2766	1st
17-2685	Original	17-2728	1st	17-2767	1st
17-2686	6th*	17-2729	2nd	17-2768	1st
17-2687	5th*	17-2730	2nd	17-2769	1st
17-2688	6th*	17-2731	3rd	17-2770	1st
17-2689	6th*	17-2732	1st	17-2771	1st
17-2690	Original	17-2733	1st	17-2772	2nd
17-2691	Original	17-2734	1st	17-2773	2nd
17-2692	Original	17-2735	1st	17-2774	2nd
17-2693	6th*	17-2736	1st	17-2775	2nd
17-2694	6th*	17-2737	1st	17-2776	2nd
17-2695	6th*	17-2738	2nd	17-2777	2nd
17-2696	6th*	17-2739	1st	17-2778	2nd
17-2697	6th*	17-2740	1st	17-2779	2nd
17-2698	Original	17-2741	1st	17-2780	2nd
17-2699	3rd	17-2742	2nd	17-2781	2nd
17-2700	2nd	17-2743	2nd	17-2782	2nd
17-2701	4th*	17-2744	2nd	17-2783	2nd
17-2702	Original	17-2745	2nd	17-2784	1st
17-2703	Original	17-2746	2nd	17-2785	1st
17-2704	Original	17-2747	2nd	17-2786	2nd
17-2705	Original	17-2748	2nd	17-2787 17-2788	1st
17-2706	Original	17-2749	2nd		1st
17-2707	Original	17-2750	2nd	17-2789 17-2790	1st 1st
17-2708	Original	17-2751	2nd	17-2790	1st
17-2709 17-2710	Original 2nd	17-2752 17-2753	2nd 2nd	17-2792	1st 1st
17-2710	Original	17-2753	2nd 2nd	17-2793	2nd
17-2712	Original	17-2754	2nd 2nd	17-2794	1st
17-2713	Original	17-2755	1st	17-2795	1st
17-2714	1st	17-2757	2nd	17-2796	1st
17-2715	1st	17-2758	2nd 2nd	17-2797	2nd
17-2716	1st	17-2759	1st	17-2798	2nd
17-2717	1st	17-2760	1st	17-2799	2nd
17-2718	1st	17-2761	1st	17-2800	2nd
17-2719	1st	17-2762	1st	17-2801	2nd
17-2720	1st	17-2763	1st	17-2802	2nd
17-2721	3rd	17-2764	1st	17-2803	2nd
17-2722	2nd	17-2765	1st		
17-2723	2nd				
17-2724	2nd				
17-2725	2nd				
17-2726	2nd				
*Issued Jur	ne 16, 2023	Trope	smittal No. 251		

### CHECK SHEET

Page	Number of Revision Except as <u>Indicated</u>	Page	Number of Revision Except as <u>Indicated</u>	Page	Number of Revision Except as <u>Indicated</u>
17-2804	2nd	17-2846	1st	17-2885	2nd
17-2805	2nd	17-2847	1st	17-2886	2nd
17-2806	2nd	17-2848	2nd	17-2887	2nd
17-2807	2nd	17-2849	1st	17-2888	2nd
17-2808	2nd	17-2850	1st	17-2889	2nd
17-2809	2nd	17-2851	1st	17-2890	2nd
17-2810	2nd	17-2852	2nd	17-2891	2nd
17-2811	1st	17-2853	2nd	17-2892	2nd
17-2812	2nd	17-2854	2nd	17-2893	2nd
17-2813	2nd	17-2855	2nd	17-2894	1st
17-2814	1st	17-2856	2nd	17-2895	2nd
17-2815	1st	17-2857	2nd	17-2896	2nd
17-2816	1st	17-2858	2nd	17-2897	Original
17-2817	1st	17-2859	2nd	17-2898	Original
17-2818	1st	17-2860	2nd	17-2899	Original
17-2819	1st	17-2861	2nd	17-2900	Original
17-2820	1st	17-2862	2nd	17-2901	3rd*
17-2821	1st	17-2863	2nd	17-2902	Original
17-2822	1st	17-2864	2nd	17-2903	6th*
17-2823	1st	17-2865	2nd	17-2904	Original
17-2824	1st	17-2866	1st	17-2905	Original
17-2825	1st	17-2867	2nd	17-2906	Original
17-2826	1st	17-2868	2nd	17-2907	1st
17-2827	2nd	17-2869	1st	17-2908	1st
17-2828	2nd	17-2870	1st	17-2909	6th*
17-2829	2nd	17-2871	1st	17-2910	5th*
17-2830	2nd	17-2872	1st	17-2911	5th*
17-2831	2nd	17-2873	1st	17-2912	5th*
17-2832	2nd	17-2874	1st	17-2913	1st
17-2833	2nd	17-2875	1st	17-2914	1st
17-2834	2nd	17-2876	1st	17-2915	1st
17-2835	2nd	17-2877	1st	17-2916	2nd
17-2836	2nd	17-2878	1st	17-2917	2nd
17-2837	2nd	17-2879	1st	17-2918	6th*
17-2838 17-2839	2nd 1st	17-2880 17-2881	1st 1st	17-2919	5th*
17-2839	2nd	17-2882	2nd	17-2920	5th*
17-2840	1st	17-2883	2nd 2nd	17-2921	Original
17-2841	1st 1st	17-2885	2nd 2nd	17-2922	2nd
17-2843	1st	17-2004	2110		
17-2843	1st				
17-2845	1st				
*Issued Ju	ne 16, 2023	Trans	smittal No. 251		

### CHECK SHEET

Page	Number of Revision Except as <u>Indicated</u>	Page	Number of Revision Except as <u>Indicated</u>	Page	Number of Revision Except as <u>Indicated</u>
17-2923	2nd	17-2962	Original	17-2999	Original
17-2924	3rd*	17-2963	Original	17-3000	Original
17-2925	Original	17-2964	Original	17-3001	Original
17-2926	Original	17-2965	Original	17-3002	7th*
17-2927	Original	17-2966	Original	17-3002.1	5th*
17-2928	Original	17-2967	5th*	17-3003	7th*
17-2929	Original	17-2968	4th*	17-3004	5th*
17-2930	Original	17-2969	4th*	17-3005	6th*
17-2931	Original	17-2970	4th*	17-3006	4th
17-2932	Original	17-2971	Original	17-3007	6th*
17-2933	1st	17-2972	Original	17-3007.1	5th*
17-2934	Original	17-2973	Original	17-3008	6th*
17-2935	Original	17-2974	5th*	17-3009	2nd
17-2936	Original	17-2975	4th*	17-3010	4th*
17-2937	1st	17-2976	5th*	17-3011	4th*
17-2938	1st	17-2977	4th*	17-3012	4th*
17-2939	1st	17-2978	4th*	17-3013	2nd
17-2940	1st	17-2979	Original	17-3014	1st
17-2941	1st	17-2980	5th*	17-3015	1st
17-2942	1st	17-2981	4th*	17-3016	1st
17-2943	1st	17-2982	Original	17-3017	4th*
17-2944	3rd	17-2983	Original	17-3018	1st
17-2945	2nd	17-2984	Original	17-3019	7th*
17-2946	2nd	17-2985	Original	17-3020	1st
17-2947	2nd	17-2986	Original	17-3021	1st
17-2948	2nd	17-2987	Original	17-3022	1st
17-2949	2nd	17-2988	Original	17-3023	2nd
17-2950	2nd	17-2989	Original	17-3024	2nd
17-2951	1st	17-2990	Original	17-3025	7th*
17-2952	2nd	17-2991	1st	17-3026	6th*
17-2953	2nd	17-2992	Original	17-3027	7th*
17-2954	3rd	17-2993	Original	17-3028	7th*
17-2955	Original	17-2994	Original	17-3029	2nd
17-2956	Original	17-2995	Original	17-3030	2nd
17-2957	Original	17-2996	Original	17-3031	2nd
17-2958	Original	17-2997	Original	17-3032	3rd
17-2959	3rd*	17-2998	Original	17-3033	3rd
17-2960	Orignal		-	17-3034	7th*
17-2961	6th*			17-3035	7th*
*Issued In	ne 16, 2023				

\*Issued June 16, 2023

## **CHECK SHEET**

Page	Number of Revision Except as <u>Indicated</u>	Page	Number of Revision Except as <u>Indicated</u>	Page	Number of Revision Except as <u>Indicated</u>
17-3036	7th*	17-3076	Original	17-3114	1st
17-3037	1st	17-3077	6th*	17-3115	1st
17-3038	3rd	17-3078	Original	17-3116	1st
17-3039	3rd	17-3079	Original	17-3117	1st
17-3040	2nd	17-3080	Original	17-3118	5th*
17-3041	1st	17-3081	1st	17-3119	5th*
17-3042	1st	17-3082	1st	17-3120	5th*
17-3043	1st	17-3083	5th*	17-3121	5th*
17-3044	1st	17-3084	5th*	17-3122	5th*
17-3045	1st	17-3085	5th*	17-3123	5th*
17-3046	1st	17-3086	5th*	17-3124	5th*
17-3047	1st	17-3087	1st	17-3125	Original
17-3048	1st	17-3088	1st	17-3126	5th*
17-3049	1st	17-3089	1st	17-3127	5th*
17-3050	1st	17-3090	5th*	17-3128	5th*
17-3051	1st	17-3091	5th*	17-3129	Original
17-3052	1st	17-3092	5th*	17-3130	Original
17-3053	3rd	17-3093	5th*	17-3131	Original
17-3054	3rd	17-3094	5th*	17-3132	Original
17-3055	3rd	17-3095	Original	17-3133	3rd*
17-3056	3rd	17-3096	2nd	17-3134	Original
17-3057	3rd	17-3097	2nd	17-3135	6th*
17-3058	3rd	17-3098	Original	17-3136	Original
17-3059	3rd	17-3099	Original	17-3137	Original
17-3060	4th	17-3100	Original	17-3138	Original
17-3061	3rd	17-3102	Original	17-3139	1st
17-3062	3rd	17-3103	Original	17-3140	1st
17-3063	3rd	17-3104	Original	17-3141	5th*
17-3064	3rd	17-3105	Original	17-3142	5th*
17-3065	3rd	17-3106	Original	17-3143	5th*
17-3066	3rd	17-3107	1st	17-3144	5th*
17-3067	2nd	17-3108	Original	17-3145	1st
17-3068	3rd	17-3109	Original	17-3146	1st
17-3069	3rd	17-3110	Original	17-3147	1st
17-3070	4th	17-3111	1st	17-3148	5th*
17-3071	Original	17-3112	1st	17-3149	5th*
17-3072	Original	17-3113	1st	17-3150	5th*
17-3073	Original				
17-3074	Original				
17-3075	3rd*				
	ne 16, 2023	Trans	smittal No. 251		

Issued: June 16, 2023

## CHECK SHEET

Page	Number of Revision Except as <u>Indicated</u>	<u>Page</u>	Number of Revision Except as <u>Indicated</u>	Page	Number of Revision Except as <u>Indicated</u>
17-3151	5th*	17-3191	3rd*	17-3228	5th*
17-3152	5th*	17-3192	Original	17-3229	5th*
17-3153	Original	17-3193	6th*	17-3230	5th*
17-3154	2nd	17-3194	Original	17-3231	5th*
17-3155	2nd	17-3195	Original	17-3232	5th*
17-3156	Original	17-3196	Original	17-3233	5th*
17-3157	Original	17-3197	Original	17-3234	5th*
17-3158	Original	17-3198	Original	17-3235	5th*
17-3159	Original	17-3199	5th*	17-3236	5th*
17-3160	Original	17-3200	5th*	17-3237	5th*
17-3161	Original	17-3201	5th*	17-3238	5th*
17-3162	Original	17-3202	5th*	17-3239	3rd*
17-3163	Original	17-3203	Original	17-3240	5th*
17-3164	Original	17-3204	Original	17-3241	5th*
17-3165	1st	17-3205	Original	17-3242	Original
17-3166	Original	17-3206	5th*	17-3243	Original
17-3167	Original	17-3207	5th*	17-3244	Original
17-3168	Original	17-3208	5th*	17-3245	Original
17-3169	1st	17-3209	5th*	17-3246	3rd*
17-3170	1st	17-3210	5th*	17-3247	Original
17-3171	1st	17-3211	Original	17-3248	7th*
17-3172	1st	17-3212	5th*	17-3249	Original
17-3173	1st	17-3213	5th*	17-3250	Original
17-3174	1st	17-3214	Original	17-3251	Original
17-3175	1st	17-3215	Original	17-3252	1st
17-3176	5th*	17-3216	Original	17-3253	1st
17-3177	5th*	17-3217	Original	17-3254	5th*
17-3178	3rd*	17-3218	Original	17-3255	5th*
17-3179	5th*	17-3219	Original	17-3256	5th*
17-3180	5th*	17-3220	Original	17-3257	5th*
17-3181	5th*	17-3221	Original	17-3258	1st
17-3182	5th*	17-3222	Original	17-3259	1st
17-3183	Original	17-3223	Original	17-3260	1st
17-3184	5th*	17-3224	Original	17-3261	5th*
17-3185	5th*	17-3225	Original	17-3262	5th*
17-3186	5th*	17-3226	Original	17-3263	5th*
17-3187	Original	17-3227	5th*	17-3264	5th*
17-3188	Original				
17-3189	Original				
17-3190	Original				
	5				
*Issued June 16, 2023 Transmittal No. 251					

Issued: June 16, 2023

### **CHECK SHEET**

17-3265       5th*       17-3305       Original       17-3343       2nd         17-3266       Original       17-3306       Original       17-3344       2nd         17-3268       2nd       17-3308       1st       17-3345.1       1st         17-3268       2nd       17-3308       1st       17-3346.3       3rd         17-3270       Original       17-3310       6th*       17-3348.3       3rd         17-3271       Original       17-3310       6th*       17-3349.3       3rd         17-3272       Original       17-3311.6       6th*       17-3350.3       3rd         17-3273       Original       17-3315.1       1st       17-3351.3       3rd         17-3274       Original       17-3316       1st       17-3353.3       3rd         17-3276       Original       17-3316       1st       17-3353.3       3rd         17-3278       1st       17-3328.0       6th*       17-3355       4th         17-328.1       1st       17-332.0       6th*       17-3359       Original         17-328.1       1st       17-332.0       6th*       17-3359       Original         17-328.4       1st <td< th=""><th>Page</th><th>Number of Revision Except as <u>Indicated</u></th><th>Page</th><th>Number of Revision Except as <u>Indicated</u></th><th>Page</th><th>Number of Revision Except as <u>Indicated</u></th></td<>	Page	Number of Revision Except as <u>Indicated</u>	Page	Number of Revision Except as <u>Indicated</u>	Page	Number of Revision Except as <u>Indicated</u>
17.3266       Original       17.3306       Original       17.3344       2nd         17.3267       2nd       17.3307       Original       17.3345       4th         17.3269       Original       17.3309       1st       17.3346       3rd         17.3269       Original       17.3309       1st       17.3346       3rd         17.3270       Original       17.3310       6th*       17.3348       3rd         17.3271       Original       17.3311       6th*       17.3349       3rd         17.3272       Original       17.3312       6th*       17.3350       3rd         17.3274       Original       17.3316       1st       17.3351       3rd         17.3275       Original       17.3316       1st       17.3353       3rd         17.3275       Original       17.3316       1st       17.3355       4th         17.3278       Original       17.3316       1st       17.3356       1st         17.3280       Original       17.3321       6th*       17.3356       1st         17.3281       1st       17.3322       Original       17.3356       1st         17.3284       1st       17.3323	17-3265	5th*	17-3305	Original	17-3343	2nd
$\begin{array}{c c c c c c c c c c c c c c c c c c c $					17-3344	
17-3268       2nd       17-3308       1st       17-3346       3rd         17-3209       Original       17-3300       1st       17-3347       3rd         17-3270       Original       17-3310       6th*       17-3347       3rd         17-3271       Original       17-3310       6th*       17-3347       3rd         17-3272       Original       17-3312       6th*       17-3350       3rd         17-3274       Original       17-3315       6th*       17-3350       3rd         17-3275       Original       17-3316       1st       17-3353       3rd         17-3276       Original       17-3317       6th*       17-3353       3rd         17-3276       Original       17-3316       1st       17-3355       4th         17-3278       1st       17-3316       6th*       17-3356       1st         17-3280       Original       17-3320       6th*       17-3357       Original         17-3281       Original       17-3322       Original       17-3357       Original         17-3284       1st       17-3322       Original       17-3360       3rd*         17-3285       1st       17-3326 <td></td> <td></td> <td></td> <td></td> <td>17-3345</td> <td>4th</td>					17-3345	4th
$\begin{array}{c c c c c c c c c c c c c c c c c c c $					17-3345.1	1st
$\begin{array}{c c c c c c c c c c c c c c c c c c c $					17-3346	3rd
17-3271       Original       17-3311       6th*       17-3348       3rd         17-3272       Original       17-3312       6th*       17-3349       3rd         17-3273       Original       17-3312       6th*       17-3350       3rd         17-3274       Original       17-3314       1st       17-3351       3rd         17-3275       Original       17-3316       1st       17-3352       2nd         17-3276       Original       17-3316       1st       17-3353       3rd         17-3277       Original       17-3316       1st       17-3354       3rd         17-3279       Original       17-3319       6th*       17-3356       1st         17-3280       Original       17-3322       Original       17-3359       Original         17-3281       Original       17-3322       Original       17-3359       Original         17-3284       1st       17-3325       Original       17-3360       3rd*         17-3284       1st       17-3326       Original       17-3361       Original         17-3284       1st       17-3326       Original       17-3364       Original         17-3284       1st <td></td> <td></td> <td></td> <td></td> <td>17-3347</td> <td>3rd</td>					17-3347	3rd
$\begin{array}{c c c c c c c c c c c c c c c c c c c $					17-3348	3rd
$\begin{array}{cccccccccccccccccccccccccccccccccccc$					17-3349	3rd
$\begin{array}{c ccccccccccccccccccccccccccccccccccc$						
$\begin{array}{c c c c c c c c c c c c c c c c c c c $					17-3351	3rd
$\begin{array}{c c c c c c c c c c c c c c c c c c c $					17-3352	2nd
$\begin{array}{c ccccccccccccccccccccccccccccccccccc$					17-3353	3rd
$\begin{array}{c ccccccccccccccccccccccccccccccccccc$						3rd
$\begin{array}{cccccccccccccccccccccccccccccccccccc$		-			17-3355	4th
17-3280       Original       17-3320       6th*       17-3357       Original         17-3281       Original       17-3321       6th*       17-3358       Original         17-3282       1st       17-3322       Original       17-3359       Original         17-3283       1st       17-3323       2nd       17-3360       3rd*         17-3284       1st       17-3323       2nd       17-3361       Original         17-3285       1st       17-3325       Original       17-3362       6th*         17-3286       1st       17-3326       Original       17-3363       Original         17-3286       1st       17-3327       Original       17-3364       Original         17-3287       1st       17-3328       Original       17-3365       Original         17-3289       5th*       17-3329       Original       17-3366       Original         17-3290       5th*       17-3331       Original       17-3368       4th*         17-3292       5th*       17-3333       Original       17-3370       4th*         17-3294       Original       17-3335       Original       17-3372       Original         17-3295						1st
17-3281       Original       17-3321       6th*       17-3358       Original         17-3282       1st       17-3322       Original       17-3359       Original         17-3283       1st       17-3323       2nd       17-3360       3rd*         17-3284       1st       17-3324       2nd       17-3360       3rd*         17-3285       1st       17-3325       Original       17-3361       Original         17-3286       1st       17-3326       Original       17-3363       Original         17-3286       1st       17-326       Original       17-3363       Original         17-3287       1st       17-3327       Original       17-3364       Original         17-3288       1st       17-3329       Original       17-3366       Original         17-3290       5th*       17-3330       Original       17-3368       4th*         17-3291       5th*       17-3332       Original       17-3368       4th*         17-3292       5th*       17-3333       Original       17-3370       4th*         17-3294       Original       17-3375       Original       17-3374       Original         17-3296 <td< td=""><td></td><td></td><td></td><td></td><td></td><td>Original</td></td<>						Original
17-3282       1st       17-3322       Original       17-3359       Original         17-3283       1st       17-3323       2nd       17-3360       3rd*         17-3284       1st       17-3324       2nd       17-3361       Original         17-3285       1st       17-3325       Original       17-3362       6th*         17-3286       1st       17-3325       Original       17-3362       6th*         17-3287       1st       17-3327       Original       17-3364       Original         17-3288       1st       17-3328       Original       17-3365       Original         17-3289       5th*       17-3329       Original       17-3366       Original         17-3290       5th*       17-3330       Original       17-3368       4th*         17-3291       5th*       17-3332       Original       17-3369       4th*         17-3294       Original       17-3333       Original       17-3370       4th*         17-3295       5th*       17-3336       Original       17-3373       Original         17-3298       Original       17-3373       Original       17-3374       Original         17-3298       <					17-3358	
17-3283       1st       17-3323       2nd       17-3360       3rd*         17-3284       1st       17-3324       2nd       17-3361       Original         17-3285       1st       17-3325       Original       17-3362       6th*         17-3286       1st       17-3327       Original       17-3363       Original         17-3286       1st       17-3327       Original       17-3364       Original         17-3288       1st       17-3328       Original       17-3365       Original         17-3288       1st       17-3329       Original       17-3366       Original         17-3290       5th*       17-3330       Original       17-3366       Original         17-3291       5th*       17-3332       Original       17-3369       4th*         17-3293       5th*       17-3333       Original       17-3370       4th*         17-3294       Original       17-3335       Original       17-3372       Original         17-3295       5th*       17-3337       Original       17-3374       Original         17-3298       Original       17-3378       Driginal       17-3375       5th*         17-3300					17-3359	
17-3284       1st       17-3324       2nd       17-3361       Original         17-3285       1st       17-3325       Original       17-3362       6th*         17-3286       1st       17-3326       Original       17-3363       Original         17-3286       1st       17-3326       Original       17-3364       Original         17-3287       1st       17-3328       Original       17-3364       Original         17-3289       5th*       17-3329       Original       17-3366       Original         17-3290       5th*       17-3329       Original       17-3366       Original         17-3291       5th*       17-3331       Original       17-3368       4th*         17-3293       5th*       17-3332       Original       17-3369       4th*         17-3294       Original       17-3333       Original       17-3370       4th*         17-3295       5th*       17-3336       Original       17-3372       Original         17-3296       5th*       17-3337       Original       17-3373       Original         17-3298       Original       17-3338       2nd       17-3375       5th*         17-3299						3rd*
17-3285       1st       17-3325       Original       17-3362       6th*         17-3286       1st       17-3326       Original       17-3363       Original         17-3287       1st       17-3326       Original       17-3363       Original         17-3288       1st       17-3327       Original       17-3364       Original         17-3288       1st       17-3328       Original       17-3365       Original         17-3289       5th*       17-3329       Original       17-3366       Original         17-3290       5th*       17-3330       Original       17-3367       Original         17-3291       5th*       17-3322       Original       17-3368       4th*         17-3292       5th*       17-3333       Original       17-3370       4th*         17-3293       5th*       17-3335       Original       17-3372       Original         17-3294       Original       17-3336       Original       17-3373       Original         17-3296       5th*       17-3337       Original       17-3374       Original         17-3298       Original       17-3339       2nd       17-3376       5th*         17-33						Original
17-3286       1st       17-3326       Original       17-3363       Original         17-3287       1st       17-3327       Original       17-3364       Original         17-3288       1st       17-3328       Original       17-3365       Original         17-3289       5th*       17-3329       Original       17-3366       Original         17-3290       5th*       17-3330       Original       17-3366       Original         17-3291       5th*       17-3330       Original       17-3368       4th*         17-3292       5th*       17-3333       Original       17-3368       4th*         17-3293       5th*       17-3333       Original       17-3370       4th*         17-3294       Original       17-3335       Original       17-3372       Original         17-3295       5th*       17-3336       Original       17-3373       Original         17-3296       5th*       17-3337       Original       17-3374       Original         17-3299       Original       17-3379       2nd       17-3375       5th*         17-3300       Original       17-3370       2nd       17-3376       5th*         17-3301<						
17-3287       1st       17-3327       Original       17-3364       Original         17-3288       1st       17-3328       Original       17-3365       Original         17-3289       5th*       17-3329       Original       17-3366       Original         17-3290       5th*       17-3300       Original       17-3366       Original         17-3291       5th*       17-3331       Original       17-3368       4th*         17-3292       5th*       17-3332       Original       17-3369       4th*         17-3293       5th*       17-3333       Original       17-3370       4th*         17-3294       Original       17-3335       Original       17-3372       Original         17-3295       5th*       17-3336       Original       17-3373       Original         17-3296       5th*       17-3336       Original       17-3374       Original         17-3298       Original       17-3338       2nd       17-3375       5th*         17-3300       Original       17-3340       2nd       17-3378       5th*         17-3302       3rd*       17-3342       2nd       17-3379       5th*         17-3303						Original
17-3288       1st       17-3328       Original       17-3365       Original         17-3289       5th*       17-3329       Original       17-3366       Original         17-3290       5th*       17-3330       Original       17-3367       Original         17-3291       5th*       17-3331       Original       17-3368       4th*         17-3292       5th*       17-3332       Original       17-3368       4th*         17-3293       5th*       17-3333       Original       17-3370       4th*         17-3294       Original       17-3334       1st       17-3371       4th*         17-3296       5th*       17-3336       Original       17-3373       Original         17-3296       5th*       17-3336       Original       17-3373       Original         17-3296       5th*       17-3337       Original       17-3374       Original         17-3298       Original       17-3340       2nd       17-3376       5th*         17-3301       Original       17-3342       2nd       17-3379       5th*         17-3302       3rd*       17-3342       2nd       17-3379       5th*         17-3304       6					17-3364	
17-3289       5th*       17-3329       Original       17-3366       Original         17-3290       5th*       17-3330       Original       17-3367       Original         17-3291       5th*       17-3331       Original       17-3368       4th*         17-3292       5th*       17-3332       Original       17-3368       4th*         17-3292       5th*       17-3332       Original       17-3369       4th*         17-3293       5th*       17-3333       Original       17-3370       4th*         17-3294       Original       17-3335       Original       17-3370       4th*         17-3295       5th*       17-3335       Original       17-3372       Original         17-3296       5th*       17-3336       Original       17-3373       Original         17-3298       Original       17-3338       2nd       17-3376       5th*         17-3300       Original       17-3340       2nd       17-3378       5th*         17-3302       3rd*       17-3342       2nd       17-3379       5th*         17-3303       Original       17-3342       2nd       17-3380       Original         17-3304					17-3365	
17-3290       5th*       17-3330       Original       17-3367       Original         17-3291       5th*       17-3331       Original       17-3368       4th*         17-3292       5th*       17-3332       Original       17-3368       4th*         17-3293       5th*       17-3332       Original       17-3369       4th*         17-3293       5th*       17-3333       Original       17-3370       4th*         17-3294       Original       17-3334       1st       17-3371       4th*         17-3295       5th*       17-3336       Original       17-3372       Original         17-3296       5th*       17-3376       Original       17-3373       Original         17-3297       5th*       17-3337       Original       17-3374       Original         17-3298       Original       17-3388       2nd       17-3375       5th*         17-3300       Original       17-3340       2nd       17-3378       5th*         17-3302       3rd*       17-3342       2nd       17-3379       5th*         17-3304       6th*       17-3342       2nd       17-3380       Original         17-3304       6th*					17-3366	
17-3291       5th*       17-3331       Original       17-3368       4th*         17-3292       5th*       17-3332       Original       17-3369       4th*         17-3293       5th*       17-3333       Original       17-3369       4th*         17-3293       5th*       17-3333       Original       17-3370       4th*         17-3294       Original       17-3334       1st       17-3370       4th*         17-3295       5th*       17-3335       Original       17-3372       Original         17-3296       5th*       17-3336       Original       17-3373       Original         17-3297       5th*       17-3337       Original       17-3374       Original         17-3298       Original       17-3379       5th*       17-3376       5th*         17-3209       Original       17-3340       2nd       17-3376       5th*         17-3300       Original       17-3341       2nd       17-3379       5th*         17-3302       3rd*       17-3342       2nd       17-3379       5th*         17-3304       6th*       17-3342       2nd       17-3380       Original         17-3304       6th*						
17-3292       5th*       17-3332       Original       17-3369       4th*         17-3293       5th*       17-3333       Original       17-3370       4th*         17-3294       Original       17-3334       1st       17-3371       4th*         17-3295       5th*       17-3335       Original       17-3372       Original         17-3296       5th*       17-3336       Original       17-3373       Original         17-3297       5th*       17-3337       Original       17-3374       Original         17-3298       Original       17-3338       2nd       17-3375       5th*         17-3299       Original       17-3340       2nd       17-3376       5th*         17-3300       Original       17-3341       2nd       17-3379       5th*         17-3302       3rd*       17-3342       2nd       17-3379       5th*         17-3304       6th*       17-3342       2nd       17-3380       Original         17-3304       6th*       17-3342       2nd       17-3380       Original         17-3304       6th*       17-3342       2nd       17-3380       Original					17-3368	
17-3293       5th*       17-3333       Original       17-3370       4th*         17-3294       Original       17-3334       1st       17-3371       4th*         17-3295       5th*       17-3335       Original       17-3372       Original         17-3296       5th*       17-3336       Original       17-3373       Original         17-3296       5th*       17-3337       Original       17-3374       Original         17-3297       5th*       17-3338       2nd       17-3375       5th*         17-3298       Original       17-3339       2nd       17-3376       5th*         17-3300       Original       17-3340       2nd       17-3378       5th*         17-3301       Original       17-3341       2nd       17-3379       5th*         17-3302       3rd*       17-3342       2nd       17-3380       Original         17-3304       6th*       17-3380       Original       17-3380       Original         17-3304       6th*       17-3379       5th*       17-3380       Original         17-3304       6th*       17-338       17-3380       Original					17-3369	4th*
17-3294       Original       17-3334       1st       17-3371       4th*         17-3295       5th*       17-3335       Original       17-3372       Original         17-3296       5th*       17-3336       Original       17-3373       Original         17-3297       5th*       17-3337       Original       17-3374       Original         17-3298       Original       17-3338       2nd       17-3375       5th*         17-3299       Original       17-3340       2nd       17-3376       5th*         17-3300       Original       17-3341       2nd       17-3378       5th*         17-3302       3rd*       17-3342       2nd       17-3379       5th*         17-3304       6th*       17-3342       2nd       17-3380       Original         17-3304       6th*       17-3344       17-3380       Original					17-3370	4th*
17-3295       5th*       17-3335       Original       17-3372       Original         17-3296       5th*       17-3336       Original       17-3373       Original         17-3297       5th*       17-3337       Original       17-3374       Original         17-3298       Original       17-3378       5th*       Original       17-3375       5th*         17-3299       Original       17-3339       2nd       17-3376       5th*         17-3300       Original       17-3340       2nd       17-3378       5th*         17-3301       Original       17-3341       2nd       17-3379       5th*         17-3303       Original       17-3342       2nd       17-3380       Original         17-3304       6th*       17-3342       2nd       17-3380       Original         17-3304       6th*       17-3342       2nd       17-3380       Original					17-3371	4th*
17-3296       5th*       17-3336       Original       17-3373       Original         17-3297       5th*       17-3337       Original       17-3374       Original         17-3298       Original       17-3338       2nd       17-3375       5th*         17-3299       Original       17-3339       2nd       17-3376       5th*         17-3300       Original       17-3340       2nd       17-3377       5th*         17-3301       Original       17-3341       2nd       17-3378       5th*         17-3302       3rd*       17-3342       2nd       17-3379       5th*         17-3304       6th*       6th*       17-3380       Original         17-3304       6th*       17-3342       2nd       17-3380       Original					17-3372	Original
17-3297       5th*       17-3337       Original       17-3374       Original         17-3298       Original       17-3338       2nd       17-3375       5th*         17-3299       Original       17-3339       2nd       17-3376       5th*         17-3300       Original       17-3340       2nd       17-3376       5th*         17-3301       Original       17-3341       2nd       17-3378       5th*         17-3302       3rd*       17-3342       2nd       17-3379       5th*         17-3304       6th*       6th*       17-3379       5th*       17-3380       Original						Original
17-3298       Original       17-3338       2nd       17-3375       5th*         17-3299       Original       17-3339       2nd       17-3376       5th*         17-3300       Original       17-3340       2nd       17-3377       5th*         17-3301       Original       17-3341       2nd       17-3378       5th*         17-3302       3rd*       17-3342       2nd       17-3379       5th*         17-3303       Original       17-3342       2nd       17-3380       Original         17-3304       6th*       6th*       17-3379       5th*					17-3374	Original
17-3299       Original       17-339       2nd       17-3376       5th*         17-3300       Original       17-3340       2nd       17-3377       5th*         17-3301       Original       17-3341       2nd       17-3378       5th*         17-3302       3rd*       17-3342       2nd       17-3379       5th*         17-3303       Original       17-3342       2nd       17-3380       Original         17-3304       6th*       6th*       17-3380       Original					17-3375	
17-3300       Original       17-3340       2nd       17-3377       5th*         17-3301       Original       17-3341       2nd       17-3378       5th*         17-3302       3rd*       17-3342       2nd       17-3379       5th*         17-3303       Original       17-3342       2nd       17-3379       5th*         17-3304       6th*       6th*       17-3380       Original					17-3376	5th*
17-3301       Original       17-3341       2nd       17-3378       5th*         17-3302       3rd*       17-3342       2nd       17-3379       5th*         17-3303       Original       17-3342       2nd       17-3380       Original         17-3304       6th*       17-3342       2nd       17-3380       Original         *Issued June 16, 2023       16, 2023       16, 2023       17-3342       17-3342       17-3342       17-3380       17-3380						
17-3302       3rd*       17-3342       2nd       17-3379       5th*         17-3303       Original       17-3342       2nd       17-3380       Original         17-3304       6th*       6th*       17-3380       Original						5th*
17-3303       Original         17-3304       6th*         *Issued June 16, 2023						
17-3304 6th* *Issued June 16, 2023						
*Issued June 16, 2023						C
*Issued June 16, 2023 Transmittal No. 251						
	*Issued Jur	ne 16, 2023	Trans	smittal No. 251		

Issued: June 16, 2023

President 6404 Ivy Lane, Greenbelt, Maryland 20770

## **CHECK SHEET**

Page	Number of Revision Except as <u>Indicated</u>	Page	Number of Revision Except as <u>Indicated</u>	Page	Number of Revision Except as <u>Indicated</u>
17-3381	5th*	17-3422	Original	17-3460	1st
17-3382	5th*	17-3423	Original	17-3461	5th*
17-3383	Original	17-3424	1st	17-3462	5th*
17-3384	Original	17-3425	1st	17-3463	3rd*
17-3385	Original	17-3426	5th*	17-3464	5th*
17-3386	Original	17-3427	5th*	17-3465	4th*
17-3387	Original	17-3428	5th*	17-3466	5th*
17-3388	Original	17-3429	5th*	17-3467	5th*
17-3389	Original	17-3430	1st	17-3468	Original
17-3390	Original	17-3431	1st	17-3469	4th*
17-3391	Original	17-3432	1st	17-3470	6th*
17-3392	4th*	17-3433	5th*	17-3471	5th*
17-3393	Original	17-3434	5th*	17-3472	Original
17-3394	Original	17-3435	5th*	17-3473	Original
17-3395	Original	17-3436	6th*	17-3474	Original
17-3396	Original	17-3437	5th*	17-3475	Original
17-3397	Original	17-3438	Original	17-3476	3rd*
17-3398	Original	17-3439	2nd	17-3477	Original
17-3399	Original	17-3440	2nd	17-3478	6th*
17-3400	Original	17-3441	Original	17-3479	Original
17-3401	Original	17-3442	Original	17-3480	Original
17-3402	Original	17-3443	Original	17-3481	Original
17-3403	5th*	17-3444	Original	17-3482	1st
17-3404	5th*	17-3445	Original	17-3483	1st
17-3405	3rd*	17-3446	Original	17-3484	5th*
17-3406	5th*	17-3447	Original	17-3485	5th*
17-3407	5th*	17-3448	Original	17-3486	5th*
17-3408	5th*	17-3449	Original	17-3487	5th*
17-3409	5th*	17-3450	2nd	17-3488	1st
17-3410	Original	17-3451	Original	17-3489	1st
17-3411	5th*	17-3452	Original	17-3490	1st
17-3412	5th*	17-3453	Original	17-3491	2nd
17-3413	5th*	17-3454	1st	17-3492	2nd
17-3414	Original	17-3455	2nd	17-3493	5th*
17-3415	Original	17-3456	1st	17-3494	5th*
17-3416	Original	17-3457	1st	17-3495	5th*
17-3417	Original	17-3458	1st	17-3496	Original
17-3418	3rd*	17-3459	1st	17-3497	2nd
17-3419	Original				
17-3420	6th*				
17-3421	Original				
*Issued Jun	ne 16, 2023	Trans	smittal No. 251	I	

Issued: June 16, 2023

### **CHECK SHEET**

<u>Page</u>	Number of Revision Except as <u>Indicated</u>	Page	Number of Revision Except as <u>Indicated</u>	Page	Number of Revision Except as <u>Indicated</u>
17-3498	2nd	17-3539	1st	17-3577	7th*
17-3499	Original	17-3540	1st	17-3578	7th*
17-3500	Original	17-3541	1st	17-3579	6th*
17-3501	Original	17-3542	6th*	17-3580	7th*
17-3502	Original	17-3543	6th*	17-3581	6th*
17-3503	Original	17-3544	6th*	17-3582	7th*
17-3504	Original	17-3545	6th*	17-3583	7th*
17-3505	Original	17-3546	1st	17-3584	5th*
17-3506	Original	17-3547	1st	17-3585	6th*
17-3507	Original	17-3548	1st	17-3586	8th*
17-3508	4th	17-3549	6th*	17-3587	5th*
17-3509	Original	17-3550	6th*	17-3588	1st
17-3510	Original	17-3551	6th*	17-3589	Original
17-3511	Original	17-3552	6th*	17-3590	Original
17-3512	1st	17-3553	6th*	17-3591	Original
17-3513	1st	17-3554	1st	17-3592	3rd*
17-3514	1st	17-3555	6th*	17-3593	Original
17-3515	1st	17-3556	6th*	17-3594	6th*
17-3516	1st	17-3557	1st	17-3595	Original
17-3517	1st	17-3558	1st	17-3596	Original
17-3518	1st	17-3559	1st	17-3597	1st
17-3519	5th*	17-3560	1st	17-3598	1st
17-3520	5th*	17-3561	1st	17-3599	1st
17-3521	4th*	17-3562	1st	17-3600	5th*
17-3522	5th*	17-3563	1st	17-3601	5th*
17-3523	5th*	17-3564	1st	17-3602	5th*
17-3524	5th*	17-3565	1st	17-3603	5th*
17-3525	5th*	17-3566	2nd	17-3604	1st
17-3526	3rd*	17-3567	1st	17-3605	1st
17-3527	5th*	17-3568	1st	17-3606	1st
17-3528	6th*	17-3569	1st	17-3607	2nd
17-3529	5th*	17-3570	1st	17-3608	2nd
17-3530	1st	17-3571	1st	17-3609	5th*
17-3531	1st	17-3572	1st	17-3610	5th*
17-3532	1st	17-3573	1st	17-3611	5th*
17-3533	1st	17-3574	1st	17-3612	Original
17-3534	4th*	17-3575	1st	17-3613	2nd
17-3535	1st	17-3576	1st	17-3614	2nd
17-3536	7th*			17-3615	Original
17-3537	1st				-
17-3538	1st				
		т			
ΨT1 T	16,2022	Irans	smittal No. 251		

\*Issued June 16, 2023

## **CHECK SHEET**

Page	Number of Revision Except as <u>Indicated</u>	Page	Number of Revision Except as <u>Indicated</u>	Page	Number of Revision Except as <u>Indicated</u>
17-3616	Original	17-3658	6th*	17-3697	2nd
17-3617	Original	17-3659	6th*	17-3698	2nd
17-3618	Original	17-3660	6th*	17-3699	2nd
17-3619	Original	17-3661	6th*	17-3700	1st
17-3620	Original	17-3662	Original	17-3701	2nd
17-3621	Original	17-3663	Original	17-3702	2nd
17-3622	Original	17-3664	Original	17-3703	3rd
17-3623	Original	17-3665	6th*	17-3704	Original
17-3624	2nd	17-3666	6th*	17-3705	Original
17-3625	Original	17-3667	6th*	17-3706	Original
17-3626	Original	17-3668	6th*	17-3707	Original
17-3627	Original	17-3669	6th*	17-3708	3rd*
17-3628	1st	17-3670	Original	17-3709	Original
17-3629	1st	17-3671	3rd	17-3710	6th*
17-3630	1st	17-3672	2nd	17-3711	Original
17-3631	1st	17-3673	4th*	17-3712	Original
17-3632	1st	17-3674	Original	17-3713	Original
17-3633	1st	17-3675	Original	17-3714	Original
17-3634	1st	17-3676	Original	17-3715	Original
17-3635	5th*	17-3677	Original	17-3716	6th*
17-3636	5th*	17-3678	Original	17-3717	6th*
17-3637	5th*	17-3679	Original	17-3718	6th*
17-3638	5th*	17-3680	Original	17-3719	6th*
17-3639	5th*	17-3681	Original	17-3720	Original
17-3640	5th*	17-3682	3rd*	17-3721	Original
17-3641	5th*	17-3683	Original	17-3722	Original
17-3642	3rd*	17-3684	Original	17-3723	6th*
17-3643	5th*	17-3685	Original	17-3724	6th*
17-3644	5th*	17-3686	1st	17-3725	6th*
17-3645	5th*	17-3687	1st	17-3726	6th*
17-3646	Original	17-3688	1st	17-3727	6th*
17-3647	Original	17-3689	1st	17-3728	Original
17-3648	Original	17-3690	1st	17-3729	3rd
17-3649	Original	17-3691	1st	17-3730	2nd
17-3650	3rd*	17-3692	1st	17-3731	4th*
17-3651	Original	17-3693	3rd	17-3732	Original
17-3652	6th*	17-3694	2nd	17-3733	Original
17-3653	Original	17-3695	2nd	17-3734	Original
17-3654	Original	17-3696	2nd	17-3735	Original
17-3655	Original				-
17-3656	Original				
17-3657	Original				
*Issued Ju	ne 16 2023	Trans	mittal No. 251		

\*Issued June 16, 2023

## **CHECK SHEET**

<u>Page</u>	Number of Revision Except as <u>Indicated</u>	Page	Number of Revision Except as <u>Indicated</u>	Page	Number of Revision Except as <u>Indicated</u>
17-3736	Original	17-3777	6th*	17-3815	2nd
17-3737	Original	17-3778	Original	17-3816	1st
17-3738	Original	17-3779	Original	17-3817	1st
17-3739	Original	17-3780	Original	17-3818	2nd
17-3740	4th	17-3781	6th*	17-3819	3rd
17-3741	Original	17-3782	6th*	17-3820	Original
17-3742	Original	17-3783	6th*	17-3821	Original
17-3743	Original	17-3784	6th*	17-3822	Original
17-3744	1st	17-3785	6th*	17-3823	Original
17-3745	1st	17-3786	Original	17-3824	3rd*
17-3746	1st	17-3787	3rd	17-3825	Original
17-3747	1st	17-3788	2nd	17-3826	6th*
17-3748	1st	17-3789	4th*	17-3827	Original
17-3749	1st	17-3790	Original	17-3828	Original
17-3750	1st	17-3791	Original	17-3829	Original
17-3751	3rd	17-3792	Original	17-3830	Original
17-3752	2nd	17-3793	Original	17-3831	Original
17-3753	2nd	17-3794	Original	17-3832	6th*
17-3754	2nd	17-3795	Original	17-3833	6th*
17-3755	2nd	17-3796	Original	17-3834	6th*
17-3756	2nd	17-3797	Original	17-3835	6th*
17-3757	2nd	17-3798	1st*	17-3836	Original
17-3758	1st	17-3799	Original	17-3837	Original
17-3759	2nd	17-3800	Original	17-3838	Original
17-3760	2nd	17-3801	Original	17-3839	6th*
17-3761	3rd	17-3802	1st	17-3840	6th*
17-3762	Original	17-3803	1st	17-3841	6th*
17-3763	Original	17-3804	1st	17-3842	6th*
17-3764	Original	17-3805	1st	17-3843	6th*
17-3765	Original	17-3806	1st	17-3844	Original
17-3766	3rd*	17-3807	1st	17-3845	3rd
17-3767	Original	17-3808	1st	17-3846	2nd
17-3768	6th*	17-3809	3rd	17-3847	4th*
17-3769	Original	17-3810	2nd	17-3848	Original
17-3770	Original	17-3811	1st	17-3849	Original
17-3771	Original	17-3812	2nd	17-3850	Original
17-3772	Original	17-3813	1st	17-3851	Original
17-3773	Original	17-3814	2nd	17-3852	Original
17-3774	6th*			17-3853	Original
17-3775	3rd*				
17-3776	6th*				
		Trong	smittal No. 251		
*Icound In	ne 16 2023		5111111 INO. 231		

\*Issued June 16, 2023

## **CHECK SHEET**

Page	Number of Revision Except as <u>Indicated</u>	Page	Number of Revision Except as <u>Indicated</u>	Page	Number of Revision Except as <u>Indicated</u>
Page 17-3854 17-3855 17-3856 17-3857 17-3858 17-3860 17-3861 17-3862 17-3863 17-3864 17-3865 17-3866 17-3866 17-3870 17-3870 17-3870 17-3870 17-3871 17-3872 17-3873 17-3874 17-3875 17-3875 17-3876 17-3877 17-3878 17-3878 17-3881 17-3881 17-3882 17-3883 17-3884 17-3885 17-3886 17-3887 17-3888 17-3888 17-3888 17-3889 17-3890	Indicated Original Original Ist Original Original Original Ist Ist Ist Ist Ist Ist Ist Ist	Page 17-3894 17-3895 17-3896 17-3897 17-3898 17-3898 17-3900 17-3901 17-3902 17-3903 17-3904 17-3905 17-3906 17-3907 17-3908 17-3907 17-3908 17-3909 17-3910 17-3910 17-3911 17-3912 17-3913 17-3914 17-3915 17-3915 17-3916 17-3917 17-3918 17-3919 17-3920 17-3921 17-3922 17-3923 17-3924 17-3925 17-3926 17-3927 17-3928 17-3929 17-3930	Indicated5th4th5th5th4thOriginalOriginalOriginalOriginalOriginalOriginalOriginalOriginalOriginalOriginalOriginalOriginalOriginalOriginalOriginalOriginalOriginalOriginalOriginalOriginalOriginalOriginalOriginalOriginalOriginalOriginalSth5th5th5th5th5th5th5th5th	Page           17-3933           17-3934           17-3935           17-3936           17-3937           17-3938           17-3939           17-3940           17-3941           17-3943           17-3944           17-3945           17-3946           17-3947           17-3948           17-3949           17-3950           17-3951           17-3952           17-3953           17-3953           17-3954           17-3955           17-3956           17-3958           17-3958           17-3958           17-3960           17-3961           17-3963           17-3964           17-3965           17-3966           17-3967           17-3968           17-3967           17-3968           17-3968           17-3968           17-3968           17-3968           17-3968	Indicated5thOriginalOriginalOriginalOriginalOriginalOriginalOriginalOriginalOriginalOriginalOriginalOriginalOriginalOriginalOriginalOriginalOriginalOriginalOriginalOriginalOriginalOriginalOriginalOriginalOriginalOriginalOriginalOriginalOriginalOriginalOriginalOriginalOriginalOriginalOriginalOriginalOriginalOriginalOriginalOriginalOriginalOriginalOriginalOriginalOriginalOriginalOriginalOriginalOriginalOriginalOriginalOriginalOriginalOriginalOriginalOriginalOriginalOriginalOriginalOriginalOriginalOriginalOriginalOriginalOriginalOriginalOriginalOriginalOriginalOriginalOriginalOriginalOriginalOriginalOriginalOriginalOrigin
17-3891 17-3892 17-3893	4th Original Original	17-3931 17-3932	5th 5th	17-3970 17-3971	6th 6th

\*Issued March 18, 2024

## **CHECK SHEET**

<u>Page</u>	Number of Revision Except as <u>Indicated</u>	Page	Number of Revision Except as <u>Indicated</u>	Page	Number of Revision Except as <u>Indicated</u>
17-3972	Original	17-4013	Original	17-4052	2nd
17-3973	3rd	17-4014	Original	17-4053	2nd
17-3974	2nd	17-4015	6th*	17-4054	2nd
17-3975	5th*	17-4016	6th*	17-4055	1st
17-3976	Original	17-4017	6th*	17-4056	2nd
17-3977	Original	17-4018	6th*	17-4057	2nd
17-3978	Original	17-4019	Original	17-4058	3rd
17-3979	Original	17-4020	Original	17-4059	Original
17-3980	Original	17-4021	Original	17-4060	Original
17-3981	Original	17-4022	6th*	17-4061	Original
17-3982	Original	17-4022.1	4th*	17-4062	Original
17-3983	Original	17-4023	6th*	17-4063	3rd*
17-3984	2nd	17-4024	6th*	17-4064	Original
17-3985	Original	17-4025	6th*	17-4065	6th*
17-3986	Original	17-4026	6th*	17-4066	Original
17-3987	Original	17-4027	Original	17-4067	Original
17-3988	1st	17-4028	3rd	17-4068	Original
17-3989	1st	17-4029	2nd	17-4069	Original
17-3990	1st	17-4030	5th*	17-4070	Original
17-3991	1st	17-4031	Original	17-4071	6th*
17-3992	1st	17-4032	Original	17-4072	5th*
17-3993	1st	17-4033	Original	17-4073	6th*
17-3994	1st	17-4034	Original	17-4074	6th*
17-3995	3rd	17-4035	Original	17-4075	Original
17-3996	2nd	17-4036	Original	17-4076	Original
17-3997	2nd	17-4037	Original	17-4077	Original
17-3998	2nd	17-4038	Original	17-4078	6th*
17-3999	2nd	17-4039	Original	17-4079	6th*
17-4000	1st	17-4040	Original	17-4080	6th*
17-4001	2nd	17-4041	Original	17-4081	6th*
17-4002	2nd	17-4042	Original	17-4082	6th*
17-4003	Original	17-4043	1st	17-4083	Original
17-4004	Original	17-4044	1st	17-4084	3rd
17-4005	Original	17-4045	1st	17-4085	2nd
17-4006	Original	17-4046	1st	17-4086	5th*
17-4007	3rd*	17-4047	1st	17-4087	Original
17-4008	Original	17-4048	1st	17-4088	Original
17-4009	6th*	17-4049	1st	17-4089	Original
17-4010	Original	17-4050	3rd	17-4090	Original
17-4011	Original	17-4051	2nd		
17-4012	Original				
	-	Trans	mittal No. 251		
*Iccued In	na 16 2022				

\*Issued June 16, 2023

## **CHECK SHEET**

<u>Page</u>	Number of Revision Except as <u>Indicated</u>	<u>Page</u>	Number of Revision Except as <u>Indicated</u>	Page	Number of Revision Except as <u>Indicated</u>
17-4091	Original	17-4132	Original	17-4172	Original
17-4092	Original	17-4133	6th*	17-4173	3rd*
17-4093	Original	17-4134	6th*	17-4174	Original
17-4094	Original	17-4135	6th*	17-4175	6th*
17-4095	2nd	17-4136	6th*	17-4176	Original
17-4096	Original	17-4137	6th*	17-4177	Original
17-4097	Original	17-4138	Original	17-4178	Original
17-4098	Original	17-4139	3rd	17-4179	Original
17-4099	1st	17-4140	2nd	17-4180	Original
17-4100	1st	17-4141	5th*	17-4181	6th*
17-4101	1st	17-4142	Original	17-4182	6th*
17-4102	1st	17-4143	Original	17-4183	6th*
17-4103	1st	17-4144	Original	17-4184	6th*
17-4104	1st	17-4145	Original	17-4185	Original
17-4105	1st	17-4146	Original	17-4186	Original
17-4106	3rd	17-4147	Original	17-4187	Original
17-4107	2nd	17-4148	Original	17-4188	6th*
17-4108	2nd	17-4149	Original	17-4189	6th*
17-4109	2nd	17-4150	1st	17-4190	6th*
17-4110	2nd	17-4151	Original	17-4191	6th*
17-4111	1st	17-4152	Original	17-4192	6th*
17-4112	2nd	17-4153	Original	17-4193	Original
17-4113	2nd	17-4154	1st	17-4194	3rd
17-4114	Original	17-4155	1st	17-4195	2nd 4th*
17-4115	Original	17-4156	1st	17-4196 17-4197	Original
17-4116	Original	17-4157	1st	17-4197	Original
17-4117	Original 3rd*	17-4158	1st	17-4198	Original
17-4118 17-4119	Original	17-4159 17-4160	1st 1st	17-4199	Original
17-4119	6th*	17-4160	3rd	17-4200	Original
17-4120	Original	17-4161	2nd	17-4202	Original
17-4121	Original	17-4162	2nd 2nd	17-4202	Original
17-4122	Original	17-4164	2nd 2nd	17-4204	Original
17-4124	Original	17-4165	2nd	17-4205	2nd*
17-4125	Original	17-4166	1st	17-4206	Original
17-4126	6th*	17-4167	2nd	17-4207	Original
17-4127	4th*	17-4168	2nd	17-4208	Original
17-4128	5th*	17-4169	Original	17-4209	1st
17-4129	6th*	17-4170	Original	17-4210	1st
17-4130	Original	17-4171	Original	17-4211	1st
17-4131	Original		o Binni		
_	0	_			
*Iccued Iu	$n_{0.16} = 2023$	Trans	smittal No. 251		

\*Issued June 16, 2023

## **CHECK SHEET**

Page	Number of Revision Except as Indicated	Page	Number of Revision Except as <u>Indicated</u>	Page	Number of Revision Except as Indicated
Tage	mulcateu	<u>I age</u>	mulcateu	<u>- «go</u>	
17-4212	1st	17-4253	Original	17-4289	1st
17-4213	1st	17-4254	Original	17-4290	Original
17-4214	1st	17-4255	Original	17-4291	Original
17-4215	1st	17-4256	Original	17-4292	6th*
17-4216	3rd	17-4257	Original	17-4293	6th*
17-4217	2nd	17-4258	Original	17-4294	6th*
17-4218	2nd	17-4259	Original	17-4295	6th*
17-4219	2nd	17-4260	Original	17-4296	Original
17-4220	2nd	17-4261	Original	17-4297	Original
17-4221	1st	17-4262	Original	17-4298	Original
17-4222	2nd	17-4263	Original	17-4299	6th*
17-4223	2nd	17-4264	1st	17-4300	6th*
17-4224	Original	17-4265	1st	17-4301	6th*
17-4225	Original	17-4266	1st	17-4302	6th*
17-4226	Original	17-4267	1st	17-4303	6th*
17-4227	Original	17-4268	1st	17-4304	Original
17-4228	3rd*	17-4269	1st	17-4305	4th
17-4229	Original	17-4270	1st	17-4306	3rd
17-4230	7th*	17-4271	3rd	17-4307	4th*
17-4231	Original	17-4272	2nd	17-4308	Original
17-4232	Original	17-4273	2nd	17-4309	Original
17-4233	Original	17-4274	2nd	17-4310	Original
17-4234	Original	17-4275	2nd	17-4311	Original
17-4235	Original	17-4276	1st	17-4312	Original
17-4236	6th*	17-4277	2nd	17-4313	Original
17-4237	6th*	17-4278	2nd	17-4314	Original
17-4238	6th*	17-4279	3rd	17-4315	Original
17-4239	6th*	17-4280	9th	17-4316	2nd
17-4240	Original	17-4281	Original	17-4317	Original
17-4241	Original	17-4282	Original	17-4318	Original
17-4242	Original	17-4283	Original	17-4319	Original
17-4243	6th*	17-4284	3rd*	17-4320	1st
17-4244	6th*	17-4285	Original	17-4321	1st
17-4245	6th*	17-4286	6th*	17-4322	1st
17-4246	6th*	17-4287	Original	17-4323	1st
17-4247	6th*	17-4288	Original	17-4324	1st
17-4248	Original			17-4325	1st
17-4249	3rd				
17-4250	2nd				
17-4251	5th*				
17-4252	Original				
*Issued Jun	ne 16, 2023	I			

## **CHECK SHEET**

		1		I	
	Number of Revision		Number of Revision		Number of Revision
	Except as		Except as		Except as
Page	Indicated	Page	Indicated	Page	Indicated
17-4326	1st	17-4364	Original	17-4401	1st
17-4327	4th	17-4365	Original	17-4402	1st
17-4327.1	1st	17-4366	Original	17-4403	6th*
17-4328	3rd	17-4367	Original	17-4404	6th*
17-4329	3rd	17-4368	Original	17-4405	6th*
17-4330	3rd	17-4369	Original	17-4406	6th*
17-4331	3rd	17-4370	Original	17-4407	1st
17-4332	2nd	17-4371	Original	17-4408	1st
17-4333	3rd	17-4372	2nd	17-4409	1st
17-4334	3rd	17-4373	Original	17-4410	2nd
17-4335	4th	17-4374	Original	17-4411	2nd
17-4336	Original	17-4375	Original	17-4412	5th*
17-4337	Original	17-4376	1st	17-4413	5th*
17-4338	Original	17-4377	1st	17-4414	5th*
17-4339	Original	17-4378	1st	17-4415	Original
17-4340	3rd*	17-4379	1st	17-4416	5th
17-4341	Original	17-4380	1st	17-4417	4th
17-4342	6th*	17-4381	1st	17-4418	Original
17-4343	Original	17-4382	1st	17-4419	Original
17-4344	Original	17-4383	3rd	17-4420	Original
17-4345	Original	17-4384	2nd	17-4421	Original
17-4346	Original	17-4385	2nd	17-4422	Original
17-4347	Original	17-4386	2nd	17-4423	Original
17-4348	6th*	17-4387	2nd	17-4424	Original
17-4349	6th*	17-4388	1st	17-4425	Original
17-4350	6th*	17-4389	2nd	17-4426	Original
17-4351	6th*	17-4390	2nd	17-4427	1st
17-4352	Original	17-4391	Orginal	17-4428	Original
17-4353	Original	17-4392	Original	17-4429	Original
17-4354	Original	17-4393	Original	17-4430	Original
17-4355	6th*	17-4394	Original	17-4431	2nd 2nd
17-4356	6th*	17-4395	3rd*	17-4432	2nd
17-4357	6th*	17-4396	Original	17-4433	2nd
17-4358	6th*	17-4397	6th*	17-4434	2nd 2nd
17-4359	6th*	17-4398	Original	17-4435	2nd 2nd
17-4360	Original	17-4399	Original	17-4436 17-4437	2nd 2nd
17-4361	3rd	17-4400	Original	1/-443/	2nd
17-4362	2nd				
17-4363	5th*				
		Trans	mittal No. 251		

## **CHECK SHEET**

Page	Number of Revision Except as <u>Indicated</u>	Page	Number of Revision Except as <u>Indicated</u>	Page	Number of Revision Except as <u>Indicated</u>
17-4438	4th	17-4478	Original	17-4515	Original
17-4439	3rd	17-4479	Original	17-4516	Original
17-4440	3rd	17-4480	Original	17-4517	1st
17-4441	3rd	17-4481	Original	17-4518	1st
17-4442	3rd	17-4482	Original	17-4519	6th*
17-4443	3rd	17-4483	Original	17-4520	6th*
17-4444	3rd	17-4484	Original	17-4521	6th*
17-4445	2nd	17-4485	1st	17-4522	6th*
17-4446	3rd	17-4486	Original	17-4523	1st
17-4447	3rd	17-4487	Original	17-4524	1st
17-4448	4th	17-4488	Original	17-4525	1st
17-4449	Original	17-4489	2nd	17-4526	2nd
17-4450	Original	17-4490	2nd	17-4527	2nd
17-4451	Original	17-4491	2nd	17-4528	6th*
17-4452	Original	17-4492	2nd	17-4529	6th*
17-4453	4th*	17-4493	2nd	17-4530	6th*
17-4454	Original	17-4494	2nd	17-4531	Original
17-4455	6th*	17-4495	2nd	17-4532	4th
17-4456	Original	17-4496	4th	17-4533	3rd
17-4457	Original	17-4496.1	1st	17-4534	Original
17-4458	Original	17-4497	3rd	17-4535	Original
17-4459	1st	17-4498	3rd	17-4536	Original
17-4460	1st	17-4499	3rd	17-4537	Original
17-4461	6th*	17-4500	3rd	17-4538	Original
17-4462	6th*	17-4501	3rd	17-4539	Original
17-4463	6th*	17-4502	3rd	17-4540	Original
17-4464	6th*	17-4503	2nd	17-4541	Original
17-4465	1st	17-4504	3rd	17-4542	Original
17-4466	1st	17-4505	3rd	17-4543	1st
17-4467	1st	17-4506	4th	17-4544	Original
17-4468	3rd	17-4507	Original	17-4545	Original
17-4469	3rd	17-4508	Original	17-4546	Original
17-4470	6th*	17-4509	Original	17-4547	2nd
17-4471	6th*	17-4510	Original	17-4548	2nd
17-4472	6th*	17-4511	3rd*	17-4549	2nd
17-4473	Original	17-4512	Original	17-4550	2nd
17-4474	4th	17-4513	6th*	17-4551	2nd
17-4475	3rd	17-4514	Original		
17-4476	Original				
17-4477	Original				
*Iccued Iu	ne 16, 2023	Trans	mittal No. 251		

\*Issued June 16, 2023

## **CHECK SHEET**

Page	Number of Revision Except as <u>Indicated</u>	<u>Page</u>	Number of Revision Except as <u>Indicated</u>	Page	Number of Revision Except as <u>Indicated</u>
17-4552	2nd	17-4591	2nd	17-4627	3rd*
17-4553	2nd 2nd	17-4592	211d 4th*	17-4628	Original
17-4554	4th	17-4593	Original	17-4629	6th*
17-4554.1	1st	17-4594	Original	17-4630	Original
17-4555	3rd	17-4595	Original	17-4631	Original
17-4556	3rd	17-4596	Original	17-4632	Original
17-4557	3rd	17-4590	Original	17-4633	1st
17-4558	3rd	17-4598	Original	17-4634	1st
17-4558	3rd	17-4598	Original	17-4635	5th*
17-4559	3rd	17-4600	Original	17-4636	5th*
17-4561	2nd			17-4637	5th*
	3rd	17-4601	Original 1st	17-4638	5th*
17-4562 17-4563	3rd	17-4602	Original	17-4639	1st
		17-4603		17-4640	1st 1st
17-4564	4th	17-4604	Original	17-4641	1st
17-4565	1st*	17-4605	2nd	17-4642	2nd
17-4566	1st	17-4606	2nd	17-4643	2nd 2nd
17-4567	1st	17-4607	2nd	17-4644	211d 5th*
17-4568	1st	17-4608	2nd		5th*
17-4569	4th*	17-4609	2nd	17-4645	5th*
17-4570	Original	17-4610	2nd	17-4646	
17-4571	5th	17-4611	2nd	17-4647	Original
17-4572	Original	17-4612	3rd	17-4648	2nd
17-4573	Original	17-4613	2nd	17-4649	2nd
17-4574	Original	17-4614	1st	17-4650	Original
17-4575	1st	17-4615	2nd	17-4651	Original
17-4576	1st	17-4616	2nd	17-4652	Original
17-4577	6th	17-4617	2nd	17-4653	Original
17-4578	6th	17-4618	2nd	17-4654	Original
17-4579	6th	17-4619	1st	17-4655	Original
17-4580	6th	17-4620	2nd	17-4656	Original
17-4581	1st	17-4621	2nd	17-4657	Original
17-4582	1st	17-4622	3rd	17-4658	Original
17-4583	1st	17-4623	Original	17-4659	3rd
17-4584	2nd	17-4624	Original	17-4660	Original
17-4585	2nd	17-4625	Original	17-4661	Original
17-4586	6th*	17-4626	Original	17-4662	Original
17-4587	6th*			17-4663	1st
17-4588	6th*			17-4664	1st
17-4589	Original			17-4665	1st
17-4590	2nd				
		Trans	smittal No. 246		
*Iccuad Iu	no 16, 2023				

## **CHECK SHEET**

Page	Number of Revision Except as <u>Indicated</u>	Page	Number of Revision Except as <u>Indicated</u>	Page	Number of Revision Except as <u>Indicated</u>
17-4666	1st	17-4709	Original	17-4741	6th*
17-4667	1st	17-4710	1st	17-4742	6th*
17-4668	1st	17-4711	3rd*	17-4743	Original
17-4669	1st	17-4712	Original	17-4744	Original
17-4670	5th*	17-4713	1st	17-4745	Original
17-4671	5th*	17-4714	3rd*	17-4746	2nd
17-4672	4th*	17-4715	Original	17-4747	2nd
17-4673	5th*	17-4716	1st	17-4748	6th*
17-4674	4th*	17-4717	3rd*	17-4749	6th*
17-4675	5th*	17-4718	Original	17-4750	6th*
17-4676	5th*	17-4718.1	Original	17-4751	6th*
17-4677	Original	17-4718.2	1st*	17-4752	2nd
17-4678	4th*	17-4718.3	Original	17-4753	2nd
17-4679	5th*	17-4718.4	Original	17-4754	2nd
17-4680	5th*	17-4718.5	1st*	17-4755	6th*
17-4681	1st	17-4718.6	Original	17-4756	6th*
17-4682	Original	17-4719	1st	17-4757	6th*
17-4683	1st	17-4720	3rd*	17-4758	6th*
17-4684	3rd*	17-4721	Original	17-4759	6th*
17-4685	Original	17-4722	1st	17-4760	Original
17-4686	1st	17-4723	3rd*	17-4761	6th*
17-4687	3rd*	17-4724	Original	17-4762	6th*
17-4688	Original	17-4725	1st	17-4763	Original
17-4689	1st	17-4726	3rd*	17-4764	Original
17-4690	3rd*	17-4727	Original	17-4765	Original
17-4691	Original	17-4728	7th*	17-4766	Original
17-4692	1st	17-4729	7th*	17-4767	Original
17-4693	3rd*	17-4730	7th*	17-4768	Original
17-4694	Original	17-4731	6th*	17-4769	Original
17-4695	1st	17-4732	6th*	17-4770	Original
17-4696	3rd*	17-4733	6th*	17-4771	Original
17-4697	Original	17-4734	6th*	17-4772	Original
17-4698	1st	17-4735	7th*	17-4773	3rd*
17-4699	3rd*	17-4736	6th*	17-4774	Original
17-4700	Original	17-4737	7th*	17-4775	Original
17-4701	1st	17-4738	6th*	17-4776	Original
17-4702	3rd*	17-4739	6th*	17-4777	Original
17-4703	Original	17-4739.1	1st*	17-4778	4th
17-4704	1st	17-4739.2	1st*	17-4779	1st
17-4705	3rd*	17-4740	6th*	17-4780	Original
17-4706	Original			17-4781	1st
17-4707	1st				
17-4708	3rd*				
Ψ <b>Τ</b>	16,0002	Transı	nittal No. 251		

\*Issued June 16, 2023

## **CHECK SHEET**

Page	Number of Revision Except as <u>Indicated</u>	Page	Number of Revision Except as <u>Indicated</u>	<u>Page</u>	Number of Revision Except as <u>Indicated</u>
17-4782	4th	17-4823	Original	17-4861	6th*
17-4783	2nd*	17-4824	1st	17-4862	6th*
17-4783.1	Original	17-4825	3rd*	17-4863	6th*
17-4783.2	Original	17-4826	Original	17-4864	5th
17-4784	Original	17-4827	2nd	17-4865	5th*
17-4785	Original	17-4828	2nd	17-4866	6th*
17-4786	Original	17-4829	1st	17-4867	6th*
17-4787	Original	17-4830	1st	17-4868	6th*
17-4788	Original	17-4831	3rd*	17-4869	6th*
17-4789	Original	17-4832	Original	17-4870	6th*
17-4790	2nd	17-4833	1st	17-4871	6th*
17-4791	2nd	17-4834	3rd*	17-4872	6th*
17-4792	2nd	17-4835	Original	17-4873	6th*
17-4793	2nd	17-4836	1st	17-4873.1	1st*
17-4794	2nd	17-4837	3rd*	17-4873.2	1st*
17-4795	2nd	17-4838	Original	17-4874	Original
17-4796	2nd	17-4839	1st	17-4875	Original
17-4797	3rd	17-4840	3rd*	17-4876	Original
17-4798	3rd	17-4841	Original	17-4877	2nd
17-4799	2nd	17-4842	1st	17-4878	2nd
17-4800	2nd	17-4843	3rd*	17-4879	6th*
17-4801	Original	17-4844	Original	17-4880	6th*
17-4802	Original	17-4845	1st	17-4881	6th*
17-4803	Original	17-4846	3rd*	17-4882	6th*
17-4804	1st	17-4847	Original	17-4883	2nd
17-4805	Original	17-4848	1st	17-4884	2nd
17-4806	1st	17-4849	3rd*	17-4885	2nd
17-4807	2nd*	17-4850	Original	17-4886	6th*
17-4808	Original	17-4851	1st	17-4887	6th*
17-4809	1st	17-4852	3rd*	17-4888	6th*
17-4810	3rd*	17-4853	Original	17-4889	6th*
17-4811	Original	17-4854	1st	17-4890	6th*
17-4812	1st	17-4855	3rd*	17-4891	Original
17-4813	3rd*	17-4856	Original	17-4892	6th*
17-4814	Original	17-4856.1	Original	17-4893	6th*
17-4815	1st	17-4856.2	1st*	17-4894	Original
17-4816	3rd*	17-4856.3	Original	17-4895	Original
17-4817	Original	17-4856.4	Original	17-4896	Original
17-4818	1st	17-4856.5	1st*	17-4897	Original
17-4819	3rd*	17-4856.6	Original	17-4898	Original
17-4820	Original	17-4857	6th*		
17-4821	1st	17-4858	6th*		
17-4822	3rd*	17-4859	6th*		
		17-4860	6th*		
*Issued Jun	e 16, 2023	Transı	nittal No. 251	I	

## **CHECK SHEET**

Page	Number of Revision Except as <u>Indicated</u>	Page	Number of Revision Except as <u>Indicated</u>	Page	Number of Revision Except as <u>Indicated</u>
17-4899	Original	17-4940	3rd*	17-4978	1st
17-4900	Original	17-4941	Original	17-4979	3rd*
17-4901	Original	17-4942	1st	17-4980	Original
17-4902	Original	17-4943	3rd*	17-4981	1st
17-4903	Original	17-4944	Original	17-4982	3rd*
17-4904	Original	17-4945	1st	17-4983	Original
17-4905	1st	17-4946	3rd*	17-4984	1st
17-4906	Original	17-4947	Original	17-4985	3rd*
17-4907	Original	17-4948	1st	17-4986	Original
17-4908	Original	17-4949	3rd*	17-4987	1st
17-4909	Original	17-4950	Original	17-4988	3rd*
17-4910	2nd	17-4951	1st	17-4989	Original
17-4911	Original	17-4952	3rd*	17-4990	1st
17-4912	Original	17-4953	Original	17-4991	3rd*
17-4913	3rd*	17-4954	1st	17-4992	Original
17-4914	2nd	17-4955	3rd*	17-4993	3rd
17-4915	Original	17-4956	Original	17-4994	3rd
17-4916	Original	17-4957	2nd	17-4995	2nd
17-4917	3rd	17-4958	2nd	17-4996	1st
17-4918	Original	17-4959	1st	17-4997	3rd*
17-4919	Original	17-4960	1st	17-4998	Original
17-4919.1	Original	17-4961	3rd*	17-4999	1st
17-4919.2	Original	17-4962	Original	17-5000	3rd*
17-4920	Original	17-4963	1st	17-5001	Original
17-4921	Original	17-4964	3rd*	17-5002	1st
17-4922	Original	17-4965	Original	17-5003	3rd*
17-4923	2nd	17-4966	1st	17-5004	Original
17-4924	2nd	17-4967	3rd*	17-5005	2nd
17-4925	2nd	17-4968	Original	17-5006	2nd
17-4926	2nd	17-4969	1st	17-5007	1st
17-4927	2nd	17-4970	3rd*	17-5008	2nd
17-4928	2nd	17-4971	Original	17-5009	2nd
17-4929	2nd	17-4972	1st	17-5010	1st
17-4930	2nd	17-4973	3rd*	17-5011	2nd
17-4931	2nd	17-4974	Original	17-5012	2nd
17-4932	2nd	17-4975	1st	17-5013	1st
17-4933	2nd	17-4976	3rd*	17-5014	1st
17-4934	Original	17-4977	Original	17-5015	3rd*
17-4935	Original	-, .,,,		17-5016	Original
17-4936	Original				0
17-4937	2nd				
17-4938	Original				
17-4939	1st				
*Issued Jun		Tran	smittal No. 251		

\*Issued June 16, 2023

## **CHECK SHEET**

Page	Number of Revision Except as <u>Indicated</u>	Page	Number of Revision Except as <u>Indicated</u>	Page	Number of Revision Except as <u>Indicated</u>
17-5017	1st	17-5058	6th*	17-5097	1st*
17-5018	3rd*	17-5059	Original	17-5098	4th
17-5019	Original	17-5060	Original	17-5099	Original
17-5020	2nd	17-5061	Original	17-5100	1st
17-5021	2nd	17-5062	2nd	17-5101	2nd*
17-5022	1st	17-5063	2nd	17-5102	Original
17-5023	1st	17-5064	6th*	17-5103	1st
17-5024	3rd*	17-5065	6th*	17-5104	1st
17-5025	Original	17-5066	6th*	17-5105	Original
17-5026	1st	17-5067	5th*	17-5106	2nd
17-5027	3rd*	17-5068	2nd	17-5107	Original
17-5028	Original	17-5069	2nd	17-5108	Original
17-5029	6th*	17-5070	2nd	17-5109	Original
17-5030	6th*	17-5071	6th*	17-5110	1st
17-5031	6th*	17-5072	6th*	17-5111	1st
17-5032	6th*	17-5073	6th*	17-5112	1st
17-5033	6th*	17-5074	6th*	17-5113	Original
17-5034	6th*	17-5075	6th*	17-5114	Original
17-5035	5th	17-5076	Original	17-5115	1st
17-5036	6th*	17-5077	6th*	17-5116	Original
17-5037	6th*	17-5078	6th*	17-5117	1st
17-5038	6th*	17-5079	Original	17-5118	Original
17-5039	6th*	17-5080	Original	17-5119	Original
17-5040	6th*	17-5081	Original	17-5120	Original
17-5041	6th*	17-5082	Original	17-5121	2nd
17-5042	6th*	17-5083	Original	17-5122	2nd
17-5043	6th*	17-5084	Original	17-5123	2nd
17-5044	6th*	17-5085	Original	17-5124	2nd
17-5045	6th*	17-5086	Original	17-5125	2nd
17-5046	6th*	17-5087	Original	17-5126	2nd
17-5047	5th	17-5088	Original	17-5127	2nd
17-5048	6th*	17-5089	3rd	17-5128	2nd
17-5049	6th*	17-5090	Original	17-5129	2nd
17-5050	6th*	17-5091	4th	17-5130	2nd
17-5051	5th	17-5092	Original	17-5131	2nd
17-5052	5th	17-5093	Original	17-5132	Original
17-5053	5th	17-5094	3rd	17-5133	Original
17-5054	6th*	17-5095	Original	17-5134	Original
17-5055	6th*	17-5096	5th*		
17-5056	6th				
17-5057	6th*				
*Issued Ju	ne 16. 2023	Trans	mittal No. 251		

\*Issued June 16, 2023

## **CHECK SHEET**

<u>Page</u>	Number of Revision Except as <u>Indicated</u>	Page	Number of Revision Except as <u>Indicated</u>	Page	Number of Revision Except as <u>Indicated</u>
17-5135	Original	17-5176	4th	17-5215	Original
17-5136	Original	17-5177	4th	17-5216	3rd
17-5137	Original	17-5178	Original	17-5217	Original
17-5138	Original	17-5179	Original	17-5218	5th
17-5139	Original	17-5180	Original	17-5219	Original
17-5140	3rd	17-5181	Original	17-5220	Original
17-5141	Original	17-5182	Original	17-5221	Original
17-5142	Original	17-5183	Original	17-5222	Original
17-5143	Original	17-5184	Original	17-5223	Original
17-5144	4th*	17-5185	Original	17-5224	5th
17-5145	Original	17-5186	Original	17-5225	5th
17-5146	Original	17-5187	Original	17-5226	5th
17-5147	Original	17-5188	Original	17-5227	5th
17-5148	3rd	17-5189	2nd	17-5228	Original
17-5149	Original	17-5190	1st	17-5229	Original
17-5150	Original	17-5191	Original	17-5230	Original
17-5151	Original	17-5192	Original	17-5231	5th
17-5152	3rd	17-5193	Original	17-5232	5th
17-5153	Original	17-5194	Original	17-5233	5th
17-5154	5th	17-5195	Original	17-5234	5th
17-5155	5th	17-5196	Original	17-5235	5th
17-5156	5th	17-5197	Original	17-5236	Original
17-5157	5th	17-5198	Original	17-5237	3rd
17-5158	Original	17-5199	Original	17-5238	2nd
17-5159	Original	17-5200	Original	17-5239	Original
17-5160	Original	17-5201	4th	17-5240	Original
17-5161	Original	17-5202	4th	17-5241	Original
17-5162	Original	17-5203	3rd	17-5242	Original
17-5163	4th	17-5204	4th	17-5243	Original
17-5164	4th	17-5205	4th	17-5244	Original
17-5165	4th	17-5206	4th	17-5245	Original
17-5166	4th	17-5207	4th	17-5246	Original
17-5167	Original	17-5208	Original	17-5247	Original
17-5168	Original	17-5209	3rd	17-5248	4th
17-5169	Original	17-5210	4th	17-5249	Original
17-5170	4th	17-5211	4th	17-5250	Original
17-5171	4th	17-5212	Original	17-5251	Original
17-5172	4th	17-5213	Original	17-5252	1st
17-5173	4th	17-5214	Original		
17-5174	4th				
17-5175	Original				
*Issued Iu	ne 27-2023	Trans	smittal No. 252		

\*Issued June 27, 2023

## **CHECK SHEET**

<u>Page</u>	Number of Revision Except as <u>Indicated</u>	Page	Number of Revision Except as <u>Indicated</u>	Page	Number of Revision Except as <u>Indicated</u>
17-5253	1st	17-5294	Original	17-5330	Original
17-5254	1st	17-5295	5th*	17-5331	Original
17-5255	1st	17-5296	5th*	17-5332	Original
17-5256	1st	17-5296.1	3rd*	17-5333	3rd*
17-5257	1st	17-5296.2	3rd*	17-5334	Original
17-5258	1st	17-5297	Original	17-5335	5th*
17-5259	3rd	17-5298	Original	17-5336	Original
17-5259.1	1st	17-5299	Original	17-5337	Original
17-5260	2nd	17-5300	Original	17-5338	Original
17-5261	2nd	17-5301	Original	17-5339	Original
17-5262	2nd	17-5302	Original	17-5340	Original
17-5263	2nd	17-5303	Original	17-5341	4th*
17-5264	2nd	17-5304	Original	17-5342	4th*
17-5265	2nd	17-5305	Original	17-5343	4th*
17-5266	1st	17-5306	Original	17-5344	4th*
17-5267	2nd	17-5307	Original	17-5345	Original
17-5268	2nd	17-5308	Original	17-5346	Original
17-5269	3rd	17-5309	Original	17-5347	Original
17-5270	Original	17-5310	Original	17-5348	4th*
17-5271	Original	17-5311	Original	17-5349	4th*
17-5272	Original	17-5312	Original	17-5350	4th*
17-5273	Original	17-5313	Original	17-5351	4th*
17-5274	3rd*	17-5314	Original	17-5352	4th*
17-5275	Original	17-5315	Original	17-5353	Original
17-5276	5th*	17-5316	Original	17-5354	4th*
17-5277	Original	17-5317	6th*	17-5355	4th*
17-5278	Original	17-5317.1	5th*	17-5356	Original
17-5279	Original	17-5318	6th*	17-5357	Original
17-5280	Original	17-5319	4th	17-5358	Original
17-5281	Original	17-5320	6th*	17-5359	Original
17-5282	4th*	17-5321	4th	17-5360	Original
17-5283	4th*	17-5322	6th*	17-5361	Original
17-5284	4th*	17-5322.1	5th*	17-5362	Original
17-5285	4th*	17-5323	6th*	17-5363	Original
17-5286	Original	17-5324	1st	17-5364	Original
17-5287	Original	17-5325	4th*	17-5365	1st
17-5288	Original	17-5326	6th*	17-5366	Original
17-5289	4th*	17-5327	2nd	17-5367	Original
17-5290	4th*	17-5328	4th*	17-5368	Original
17-5291	4th*	17-5328.1	3rd*	17-5369	Original
17-5292	4th*	17-5329	Original	17-5370	Original
17-5293	4th*	11 5527	On Sman	1, 00,0	
1. 02/0					
ΨT	16 2022	Trans	mittal No. 251		

\*Issued June 16, 2023

Issued: June 16, 2023

## CHECK SHEET

Page	Number of Revision Except as <u>Indicated</u>	Page	Number of Revision Except as <u>Indicated</u>	Page	Number of Revision Except as <u>Indicated</u>
				17 5451	0 · · · 1
17-5371	Original	17-5412	6th	17-5451	Original
17-5372	Original	17-5413	6th	17-5452	Original
17-5373	Original	17-5414	1st	17-5453	Original
17-5374	Original	17-5415	4th	17-5454	Original
17-5375	Original	17-5416	3rd	17-5455	Original
17-5376	4th	17-5417	1st	17-5456	4th
17-5377	4th	17-5418	1st	17-5457	4th
17-5378	4th	17-5419	1st	17-5458	4th
17-5379	4th	17-5420	1st	17-5459	4th
17-5380	4th	17-5421	1st	17-5460	Original
17-5381	4th	17-5422	1st	17-5461	Original
17-5382	4th	17-5423	1st	17-5462	Original
17-5383	3rd	17-5424	1st	17-5463	4th
17-5384	4th	17-5425	1st	17-5464	4th
17-5385	4th	17-5426	5th	17-5465	4th
17-5386	Original	17-5427	1st	17-5466	4th
17-5387	3rd	17-5428	1st	17-5467	4th
17-5388	22nd*	17-5429	1st	17-5468	Original
17-5389	1st	17-5430	5th	17-5469	1st
17-5390	1st	17-5431	4th	17-5470	1st
17-5391	1st	17-5432	4th	17-5471	Original
17-5392	1st	17-5433	5th	17-5472	Original
17-5393	1st	17-5434	4th	17-5473	Original
17-5394	5th	17-5435	3rd	17-5474	Original
17-5395	1st	17-5436	4th	17-5475	Original
17-5396	6th	17-5437	3rd	17-5476	Original
17-5397	1st	17-5438	3rd	17-5477	Original
17-5398	1st	17-5439	2nd	17-5478	1st
17-5399	1st	17-5440	3rd	17-5479	1st
17-5400	6th	17-5441	3rd	17-5480	1st
17-5401	6th	17-5442	3rd	17-5481	1st
17-5402	6th	17-5443	3rd	17-5482	1st
17-5403	6th	17-5444	3rd	17-5483	1st
17-5404	6th	17-5445	2nd	17-5484	1st
17-5405	6th	17-5446	3rd	17-5485	1st
17-5406	6th	17-5447	3rd	17-5486	lst
17-5407	6th	17-5448	3rd	17-5487	1st
17-5408	6th	17-5449	2nd	17-5488	1st
17-5409	6th	17-5450	4th	17-5489	1st
17-5410	6th				
17-5411	бth				
ΨT					
*Issued Ma	arch 18, 2024	Tran	smittal No. 256		

# CHECK SHEET

Page	Number of Revision Except as <u>Indicated</u>	Page	Number of Revision Except as <u>Indicated</u>	Page	Number of Revision Except as <u>Indicated</u>
17-5490	1st	17-5531	1st	17-5571	Original
17-5491	1st	17-5532	1st	17-5572	Original
17-5492	1st	17-5533	1st	17-5573	Original
17-5493	1st	17-5534	1st	17-5574	Original
17-5494	1st	17-5535	1st	17-5575	Original
17-5495	1st	17-5536	1st	17-5576	Original
17-5496	1st	17-5537	1st	17-5577	Original
17-5497	Original	17-5538	1st	17-5578	Original
17-5498	Original	17-5539	1st	17-5579	Original
17-5499	Original	17-5540	1st	17-5580	2nd*
17-5500	Original	17-5541	1st	17-5581	Original
17-5501	Original	17-5542	1st	17-5582	Original
17-5502	4th*	17-5543	1st	17-5583	Original
17-5503	4th*	17-5544	Original	17-5584	Original
17-5504	4th*	17-5545	Original	17-5585	Original
17-5505	4th*	17-5546	Original	17-5586	Original
17-5506	Original	17-5547	Original	17-5587	Original
17-5507	Original	17-5548	3rd*	17-5588	Original
17-5508	Original	17-5549	Original	17-5589	Original
17-5509	4th*	17-5550	4th*	17-5590	Original
17-5510	4th*	17-5551	Original	17-5591	3rd
17-5511	4th*	17-5552	Original	17-5592	3rd
17-5512	4th*	17-5553	Original	17-5593	3rd
17-5513	4th*	17-5554	Original	17-5594	1st
17-5514	Original	17-5555	Original	17-5595	3rd
17-5515	1st	17-5556	3rd	17-5596	3rd
17-5516	1st	17-5557	3rd	17-5597	3rd
17-5517	4th*	17-5558	3rd	17-5598	3rd
17-5518	Original	17-5559	3rd	17-5599	Original
17-5519	Original	17-5560	Original	17-5600	2nd
17-5520	Original	17-5561	Original	17-5601	3rd
17-5521	Original	17-5562	Original	17-5602	3rd
17-5522	Original	17-5563	3rd	17-5603	Original
17-5523	Original	17-5564	3rd	17-5604	Original
17-5524	1st	17-5565	3rd	17-5605	Original
17-5525	1st	17-5566	3rd	17-5606	Original
17-5526	1st	17-5567	3rd	17-5607	3rd*
17-5527	1st	17-5568	Original	17-5608	Original
17-5528	1st	17-5569	3rd	17-5609	4th*
17-5529	1st	17-5570	3rd	17-5610	Original
17-5530	1st				
*Iccued Iu	$n_{2}$ 16 2022	Tran	smittal No. 251	I	

\*Issued June 16, 2023

# CHECK SHEET

Page	Number of Revision Except as <u>Indicated</u>	Page	Number of Revision Except as <u>Indicated</u>	Page	Number of Revision Except as <u>Indicated</u>
17-5611	Original	17-5652	3rd*	17-5691	3rd*
17-5612	Original	17-5653	1st	17-5692	Original
17-5613	Original	17-5654	3rd*	17-5693	3rd*
17-5614	Original	17-5655	3rd*	17-5694	3rd*
17-5615	3rd*	17-5656	3rd*	17-5695	Original
17-5616	3rd*	17-5657	3rd*	17-5696	Original
17-5617	3rd*	17-5658	Original	17-5697	Original
17-5618	3rd*	17-5659	3rd*	17-5698	Original
17-5619	Original	17-5660	3rd*	17-5699	Original
17-5620	Original	17-5661	Original	17-5700	Original
17-5621	Original	17-5662	3rd*	17-5701	Original
17-5622	3rd*	17-5663	Original	17-5702	Original
17-5623	3rd*	17-5664	Original	17-5703	Original
17-5624	3rd*	17-5665	Original	17-5704	1st*
17-5625	3rd*	17-5666	Original	17-5705	1st*
17-5626	3rd*	17-5667	3rd*	17-5706	Original
17-5627	Original	17-5668	Original	17-5707	Original
17-5628	3rd*	17-5669	Original	17-5708	Original
17-5629	3rd*	17-5670	Original	17-5709	Original
17-5630	Original	17-5671	3rd*	17-5710	Original
17-5631	Original	17-5672	Original	17-5711	Original
17-5632	Original	17-5673	4th*	17-5712	Original
17-5633	Original	17-5674	4th*	17-5713	Original
17-5634	Original	17-5675	Original	17-5714	Original
17-5635	Original	17-5676	Original	17-5715	Original
17-5636	Original	17-5677	Original	17-5716	3rd*
17-5637	Original	17-5678	Original	17-5717	3rd*
17-5638	Original	17-5679	Original	17-5718	3rd*
17-5639	2nd*	17-5680	3rd*	17-5719	2nd*
17-5640	Original	17-5681	3rd*	17-5720	3rd*
17-5641	Original	17-5682	3rd*	17-5721	3rd*
17-5642	Original	17-5683	3rd*	17-5722	3rd*
17-5643	Original	17-5684	Original	17-5723	3rd*
17-5644	Original	17-5685	Original	17-5724	Original
17-5645	Original	17-5686	Original	17-5725	2nd*
17-5646	Original	17-5687	3rd*	17-5726	3rd*
17-5647	Original	17-5688	3rd*	17-5727	Original
17-5648	Original	17-5689	3rd*	17-5728	3rd*
17-5649	Original	17-5690	3rd*	17-5729	Original
17-5650	3rd*			17-5730	Original
17-5651	3rd*				
		Tran	smittal No. 251		

# CHECK SHEET

Page	Number of Revision Except as <u>Indicated</u>	<u>Page</u>	Number of Revision Except as <u>Indicated</u>	Page	Number of Revision Except as <u>Indicated</u>
17-5731	Original	17-5772	4th*	17-5811	Original
17-5732	Original	17-5773	Original	17-5812	3rd*
17-5733	3rd*	17-5774	Original	17-5813	3rd*
17-5734	Original	17-5775	Original	17-5814	3rd*
17-5735	4th*	17-5776	Original	17-5815	3rd*
17-5736	Original	17-5777	3rd*	17-5816	Original
17-5737	Original	17-5778	3rd*	17-5817	Original
17-5738	Original	17-5779	3rd*	17-5818	Original
17-5739	Original	17-5780	1st	17-5819	3rd*
17-5740	Original	17-5781	3rd*	17-5820	3rd*
17-5741	3rd*	17-5782	3rd*	17-5821	3rd*
17-5742	3rd*	17-5783	3rd*	17-5822	3rd*
17-5743	3rd*	17-5784	3rd*	17-5823	3rd*
17-5744	3rd*	17-5785	Original	17-5824	Original
17-5745	Original	17-5786	3rd*	17-5825	3rd*
17-5746	Original	17-5787	3rd*	17-5826	3rd*
17-5747	Original	17-5788	Original	17-5827	Original
17-5748	3rd*	17-5789	3rd*	17-5828	Original
17-5749	3rd*	17-5790	Original	17-5829	Original
17-5750	3rd*	17-5791	Original	17-5830	Original
17-5751	3rd*	17-5792	Original	17-5831	Original
17-5752	3rd*	17-5793	Original	17-5832	Original
17-5753	Original	17-5794	3rd*	17-5833	Original
17-5754	3rd*	17-5795	Original	17-5834	Original
17-5755	3rd*	17-5796	Original	17-5835	Original
17-5756	Original	17-5797	Original	17-5836	2nd*
17-5757	Original	17-5798	3rd*	17-5837	2nd*
17-5758	Original	17-5799	Original	17-5838	1st*
17-5759	Original	17-5800	Original	17-5839	Original
17-5760	Original	17-5801	Original	17-5840	Original
17-5761	Original	17-5802	3rd*	17-5841	Original
17-5762	Original	17-5803	Original	17-5842	Original
17-5763	Original	17-5804	4th*	17-5843	Original
17-5764	Original	17-5805	4th*	17-5844	Original
17-5765	1st*	17-5806	4th*	17-5845	Original
17-5766	1st*	17-5807	Original	17-5846	Original
17-5767	Original	17-5808	Original	17-5847	Original
17-5768	Original	17-5809	Original	17-5848	Original
17-5769	Original	17-5810	Original	17-5849	3rd*
17-5770	4th*			17-5850	3rd*
17-5771	4th*				
		Tran	smittal No. 251		

# CHECK SHEET

Page	Number of Revision Except as <u>Indicated</u>	<u>Page</u>	Number of Revision Except as <u>Indicated</u>	<u>Page</u>	Number of Revision Except as <u>Indicated</u>
17-5851	3rd*	17-5882	4th*	17-5921	1st
17-5852	2nd*	17-5883	4th*	17-5922	Original
17-5853	3rd*	17-5884	4th*	17-5923	Original
17-5854	3rd*	17-5885	4th*	17-5924	Original
17-5855	3rd*	17-5886	Original	17-5925	Original
17-5856	3rd*	17-5887	1st	17-5926	Original
17-5857	Original	17-5888	1st	17-5927	3rd*
17-5858	2nd*	17-5889	3rd	17-5928	Original
17-5859	3rd*	17-5890	Original	17-5929	4th*
17-5860	Original	17-5891	Original	17-5930	Original
17-5861	3rd*	17-5892	Original	17-5931	Original
17-5862	Original	17-5893	Original	17-5932	Original
17-5863	Original	17-5894	Original	17-5933	3rd*
17-5864	Original	17-5895	Original	17-5934	3rd*
17-5865	Original	17-5896	Original	17-5935	3rd*
17-5866	3rd*	17-5897	Original	17-5936	3rd*
17-5867	Original	17-5898	Original	17-5937	3rd*
17-5868	4th*	17-5899	Original	17-5938	3rd*
17-5869	Original	17-5900	Original	17-5939	3rd*
17-5870	Original	17-5901	Original	17-5940	3rd*
17-5871	Original	17-5902	1st	17-5941	3rd*
17-5872	Original	17-5903	1st	17-5942	3rd*
17-5873	Original	17-5904	1st	17-5943	3rd*
17-5874	4th*	17-5905	1st	17-5944	3rd*
17-5875	4th*	17-5906	1st	17-5945	3rd*
17-5876	4th*	17-5907	1st	17-5946	3rd*
17-5877	4th*	17-5908	1st	17-5947	Original
17-5878	Original	17-5909	1st	17-5948	3rd*
17-5879	Original	17-5910	1st	17-5949	3rd*
17-5880	Original	17-5911	1st	17-5950	Original
17-5881	4th*	17-5912	1st	17-5951	Original
		17-5913	1st	17-5952	Original
		17-5914	1st	17-5953	Original
		17-5915	1st	17-5954	Original
		17-5916	1st	17-5955	Original
		17-5917	1st	17-5956	Original
		17-5918	1st	17-5957	Original
		17-5919	1st	17-5958	Original
		17-5920	1st	17-5959	1st
				17-5960	Original
		Tran	smittal No. 251		

# CHECK SHEET

<u>Page</u>	Number of Revision Except as <u>Indicated</u>	Page	Number of Revision Except as <u>Indicated</u>	<u>Page</u>	Number of Revision Except as <u>Indicated</u>
17-5961	Original	17-6002	3rd*	17-6041	Original
17-5962	Original	17-6003	3rd*	17-6042	Original
17-5963	3rd*	17-6004	3rd*	17-6043	3rd*
17-5964	3rd*	17-6005	3rd*	17-6044	3rd*
17-5965	3rd*	17-6006	3rd*	17-6045	3rd*
17-5966	3rd*	17-6007	3rd*	17-6046	3rd*
17-5967	3rd*	17-6008	3rd*	17-6047	3rd*
17-5968	Original	17-6009	Original	17-6048	Original
17-5969	3rd*	17-6010	3rd*	17-6049	3rd*
17-5970	3rd*	17-6011	3rd*	17-6050	Original
17-5971	3rd*	17-6012	Original	17-6051	Original
17-5972	Original	17-6013	Original	17-6052	Original
17-5973	3rd*	17-6014	Original	17-6053	Original
17-5974	3rd*	17-6015	Original	17-6054	1st
17-5975	3rd*	17-6016	Original	17-6055	3rd*
17-5976	3rd*	17-6017	Original	17-6056	Original
17-5977	3rd*	17-6018	Original	17-6057	4th*
17-5978	3rd*	17-6019	Original	17-6058	Original
17-5979	Original	17-6020	Original	17-6059	Original
17-5980	Original	17-6021	1st	17-6060	Original
17-5981	3rd*	17-6022	Original	17-6061	3rd*
17-5982	Original	17-6023	Original	17-6062	3rd*
17-5983	Original	17-6024	Original	17-6063	3rd*
17-5984	Original	17-6025	3rd*	17-6064	3rd*
17-5985	Original	17-6026	3rd*	17-6065	3rd*
17-5986	Original	17-6027	3rd*	17-6066	3rd*
17-5987	Original	17-6028	3rd*	17-6067	3rd*
17-5988	1st	17-6029	3rd*	17-6068	3rd*
17-5989	3rd*	17-6030	Original	17-6069	3rd*
17-5990	Original	17-6031	3rd*	17-6070	3rd*
17-5991	4th*	17-6032	3rd*	17-6071	3rd*
17-5992	Original	17-6033	3rd*	17-6072	3rd*
17-5993	Original	17-6034	Original	17-6073	3rd*
17-5994	Original	17-6035	3rd*	17-6074	3rd*
17-5995	3rd*	17-6036	3rd*	17-6075	Original
17-5996	3rd*	17-6037	3rd*	17-6076	3rd*
17-5997	3rd*	17-6038	3rd*	17-6077	3rd*
17-5998	3rd*	17-6039	3rd*	17-6078	Original
17-5999	3rd*	17-6040	3rd*	17-6079	Original
17-6000	3rd*			17-6080	Original
17-6001	3rd*				
		_			
		Tran	smittal No. 251		

# CHECK SHEET

<u>Page</u>	Number of Revision Except as <u>Indicated</u>	Page	Number of Revision Except as <u>Indicated</u>	Page	Number of Revision Except as <u>Indicated</u>
17-6081	Original	17-6122	1st	17-6161	2nd
17-6082	Original	17-6123	1st	17-6162	2nd
17-6083	Original	17-6124	1st	17-6163	2nd
17-6084	Original	17-6125	2nd	17-6164	2nd
17-6085	Original	17-6126	2nd	17-6165	2nd
17-6086	Original	17-6127	2nd	17-6166	2nd
17-6087	1st	17-6128	2nd	17-6167	2nd
17-6088	Original	17-6129	1st	17-6168	2nd
17-6089	Original	17-6130	1st	17-6169	2nd
17-6090	Original	17-6131	1st	17-6170	2nd
17-6091	3rd*	17-6132	2nd	17-6171	2nd
17-6092	3rd*	17-6133	2nd	17-6172	2nd
17-6093	3rd*	17-6134	2nd	17-6173	Original
17-6094	3rd*	17-6135	2nd	17-6174	Original
17-6095	3rd*	17-6136	2nd	17-6175	Original
17-6096	Original	17-6137	1st	17-6176	Original
17-6097	3rd*	17-6138	2nd	17-6177	Original
17-6098	3rd*	17-6139	2nd	17-6178	3rd*
17-6099	3rd*	17-6140	1st	17-6179	Original
17-6100	Original	17-6141	1st	17-6180	Original
17-6101	3rd*	17-6142	1st	17-6181	Original
17-6102	3rd*	17-6143	1st	17-6182	3rd*
17-6103	3rd*	17-6144	1st	17-6183	Original
17-6104	3rd*	17-6145	1st	17-6184	3rd*
17-6105	3rd*	17-6146	1st	17-6185	3rd*
17-6106	3rd*	17-6147	1st	17-6186	Original
17-6107	Original	17-6148	1st	17-6187	Original
17-6018	Original	17-6149	2nd	17-6188	Original
17-6109	3rd*	17-6150	1st	17-6189	Original
17-6110	Original	17-6151	1st	17-6190	Original
17-6111	Original	17-6152	1st	17-6191	2nd*
17-6112	1st	17-6153	2nd	17-6192	2nd*
17-6113	1st	17-6154	2nd	17-6193	2nd*
17-6114	1st	17-6155	2nd	17-6194	2nd*
17-6115	1st	17-6156	2nd	17-6195	Original
17-6116	1st	17-6157	2nd	17-6196	Original
17-6117	1st	17-6158	2nd	17-6197	2nd*
17-6118	1st	17-6159	2nd	17-6198	2nd*
17-6119	2nd	17-6160	2nd	17-6199	2nd*
17-6120	1st				
17-6121	1st				
		Tran	smittal No. 251		

# CHECK SHEET

Page	Number of Revision Except as <u>Indicated</u>	Page	Number of Revision Except as <u>Indicated</u>	Page	Number of Revision Except as <u>Indicated</u>
17-6200	2nd	17-6241	Original	17-6279	2nd
17-6201	2nd	17-6242	3rd	17-6280	2nd
17-6202	Original	17-6243	3rd	17-6281	2nd
17-6203	2nd	17-6244	Original	17-6282	2nd
17-6204	2nd	17-6245	Original	17-6283	2nd
17-6205	Original	17-6246	Original	17-6284	2nd
17-6206	Original	17-6247	Original	17-6285	Original
17-6207	Original	17-6248	Original	17-6286	2nd
17-6208	Original	17-6249	2nd	17-6287	2nd
17-6209	Original	17-6250	2nd	17-6288	2nd
17-6210	Original	17-6251	2nd	17-6289	1st*
17-6211	Original	17-6252	2nd	17-6290	1st*
17-6212	Original	17-6253	Original	17-6291	1st*
17-6213	Original	17-6254	Original	17-6292	1st*
17-6214	Original	17-6255	2nd	17-6293	4th*
17-6215	Original	17-6256	2nd	17-6294	1st*
17-6216	Original	17-6257	2nd	17-6295	4th*
17-6217	Original	17-6258	2nd	17-6296	1st*
17-6218	Original	17-6259	2nd	17-6297	1st*
17-6219	2nd	17-6260	Original	17-6298	1st*
17-6220	2nd	17-6261	2nd	17-6299	1st*
17-6221	2nd	17-6262	2nd	17-6300	1st*
17-6222	1st	17-6263	Original	17-6301	3rd*
17-6223	2nd	17-6264	Original	17-6302	3rd*
17-6224	2nd	17-6265	Original	17-6303	3rd*
17-6225	2nd	17-6266	Original	17-6304	3rd*
17-6226	2nd	17-6267	Original	17-6305	1st*
17-6227	Original	17-6268	Original	17-6306	1st*
17-6228	2nd	17-6269	Original	17-6307	3rd*
17-6229	2nd	17-6270	Original	17-6308	3rd*
17-6230	2nd	17-6271	Original	17-6309	3rd*
17-6231	Original	17-6272	Original	17-6310	3rd*
17-6232	Original	17-6273	Original	17-6311	3rd*
17-6233	Original	17-6274	Original	17-6312	1st*
17-6234	Original	17-6275	Original	17-6313	3rd*
17-6235	Original	17-6276	Original	17-6314	3rd*
17-6236	3rd	17-6277	2nd	17-6315	1st*
17-6237	Original	17-6278	2nd	17-6316	1st*
17-6238	Original			17-6317	1st*
17-6239	Original				
17-6240	3rd				
		Trar	nsmittal No. 255		
*Iccued D	comber 15, 2023	I			

\*Issued December 15, 2023

# CHECK SHEET

Page	Number of Revision Except as <u>Indicated</u>	Page	Number of Revision Except as <u>Indicated</u>	Page	Number of Revision Except as <u>Indicated</u>
17-6318	1st*	17-6359	3rd	17-6397	Original
17-6319	1st*	17-6360	3rd	17-6398	3rd
17-6320	1st*	17-6361	3rd	17-6399	3rd
17-6321	1st*	17-6362	3rd	17-6400	3rd
17-6322	1st*	17-6363	3rd	17-6401	3rd
17-6323	1st*	17-6364	Original	17-6402	Original
17-6324	1st*	17-6365	1st	17-6403	Original
17-6325	1st*	17-6366	1st	17-6404	Original
17-6326	1st*	17-6367	Original	17-6405	3rd
17-6327	1st*	17-6368	Original	17-6406	3rd
17-6328	1st*	17-6369	Original	17-6407	3rd
17-6329	1st*	17-6370	Original	17-6408	3rd
17-6330	1st*	17-6371	Original	17-6409	3rd
17-6331	1st*	17-6372	Original	17-6410	Original
17-6332	1st*	17-6373	Original	17-6411	1st
17-6333	1st*	17-6374	1st	17-6412	1st
17-6334	1st*	17-6375	1st	17-6413	3rd
17-6335	3rd*	17-6376	1st	17-6414	Original
17-6336	3rd*	17-6377	1st	17-6415	Original
17-6337	3rd*	17-6378	1st	17-6416	Original
17-6338	2nd*	17-6379	1st	17-6417	Original
17-6339	3rd*	17-6380	1st	17-6418	Original
17-6340	3rd*	17-6381	1st	17-6419	Original
17-6341	3rd*	17-6382	1st	17-6420	1st
17-6342	3rd*	17-6383	1st	17-6421	1st
17-6343	1st*	17-6384	1st	17-6422	1st
17-6344	3rd*	17-6385	1st	17-6423	1st
17-6345	3rd*	17-6386	1st	17-6424	1st
17-6346	1st*	17-6387	1st	17-6425	1st
17-6347	3rd*	17-6388	1st	17-6426	1st
17-6348	Original	17-6389	1st	17-6427	1st
17-6349	Original	17-6390	1st	17-6428	1st
17-6350	Original	17-6391	1st	17-6429	1st
17-6351	1st	17-6392	1st	17-6430	1st
17-6352	1st	17-6393	Original	17-6431	1st
17-6353	3rd	17-6394	Original	17-6432	1st
17-6354	3rd	17-6395	Original	17-6433	1st
17-6355	3rd	17-6396	Original	17-6434	1st
17-6356	3rd			17-6435	1st
17-6357	1st				
17-6358	1st				
		Tran	smittal No. 255		

\*Issued December 15, 2023

# CHECK SHEET

<u>Page</u>	Number of Revision Except as <u>Indicated</u>	Page	Number of Revision Except as <u>Indicated</u>	Page	Number of Revision Except as <u>Indicated</u>
17-6436	1st	17-6477	1st	17-6515	1st*
17-6437	1st	17-6478	1st	17-6516	1st*
17-6438	1st	17-6479	1st	17-6517	1st*
17-6439	1st	17-6480	1st	17-6518	1st*
17-6440	1st	17-6481	1st	17-6519	1st*
17-6441	1st	17-6482	1st	17-6520	1st*
17-6442	1st	17-6483	1st	17-6521	1st*
17-6443	1st	17-6484	1st	17-6522	1st*
17-6444	1st	17-6485	1st	17-6523	1st*
17-6445	1st	17-6486	1st	17-6524	1st*
17-6446	1st	17-6487	Original	17-6525	1st*
17-6447	1st	17-6488	Original	17-6526	1st*
17-6448	1st	17-6489	Original	17-6527	1st*
17-6449	1st	17-6490	1st*	17-6528	1st*
17-6450	1st	17-6491	1st*	17-6529	1st*
17-6451	1st	17-6492	3rd*	17-6530	1st*
17-6452	1st	17-6493	3rd*	17-6531	1st*
17-6453	1st	17-6494	3rd*	17-6532	Original
17-6454	1st	17-6495	3rd*	17-6533	Original
17-6455	1st	17-6496	Original	17-6534	Original
17-6456	1st	17-6497	Original	17-6535	1st*
17-6457	1st	17-6498	3rd*	17-6536	1st*
17-6458	1st	17-6499	3rd*	17-6537	3rd*
17-6459	1st	17-6500	3rd*	17-6538	3rd*
17-6460	1st	17-6501	3rd*	17-6539	3rd*
17-6461	1st	17-6502	3rd*	17-6540	3rd*
17-6462	1st	17-6503	Original	17-6541	1st*
17-6463	1st	17-6504	1st*	17-6542	1st*
17-6464	1st	17-6505	1st*	17-6543	3rd*
17-6465	1st	17-6506	Original	17-6544	3rd*
17-6466	1st	17-6507	Original	17-6545	3rd*
17-6467	1st	17-6508	Original	17-6546	3rd*
17-6468	1st	17-6509	Original	17-6547	3rd*
17-6469	1st	17-6510	Original	17-6548	Original
17-6470	1st	17-6511	Original	17-6549	1st*
17-6471	1st	17-6512	Original	17-6550	1st*
17-6472	1st	17-6513	1st*	17-6551	Original
17-6473	1st	17-6514	1st*	17-6552	Original
17-6474	1st			17-6553	Original
17-6475	1st				e
17-6476	1st				
		Trar	asmittal No. 251		

## CHECK SHEET

<u>Page</u>	Number of Revision Except as <u>Indicated</u>	Page	Number of Revision Except as <u>Indicated</u>	Page	Number of Revision Except as <u>Indicated</u>
17-6554	Original	17-6595	1st*	17-6633	Original
17-6555	Original	17-6596	Original	17-6634	3rd*
17-6556	Original	17-6597	Original	17-6635	3rd*
17-6557	Original	17-6598	Original	17-6636	3rd*
17-6558	1st*	17-6599	Original	17-6637	3rd*
17-6559	1st*	17-6600	Original	17-6638	Original
17-6560	1st*	17-6601	Original	17-6639	Original
17-6561	1st*	17-6602	Original	17-6640	Original
17-6562	1st*	17-6603	1st*	17-6641	3rd*
17-6563	1st*	17-6604	1st*	17-6642	3rd*
17-6564	1st*	17-6605	1st*	17-6643	3rd*
17-6565	1st*	17-6606	1st*	17-6644	Original
17-6566	1st*	17-6607	1st*	17-6645	1st
17-6567	1st*	17-6608	1st*	17-6646	1st
17-6568	1st*	17-6609	1st*	17-6647	Original
17-6569	1st*	17-6610	1st*	17-6648	Original
17-6570	1st*	17-6611	1st*	17-6649	Original
17-6571	1st*	17-6612	1st*	17-6650	Original
17-6572	1st*	17-6613	1st*	17-6651	Original
17-6573	1st*	17-6614	1st*	17-6652	Original
17-6574	1st*	17-6615	1st*	17-6653	Original
17-6575	1st*	17-6616	1st*	17-6654	Original
17-6576	1st*	17-6617	1st*	17-6655	Original
17-6577	Original	17-6618	1st*	17-6656	Original
17-6578	Original	17-6619	1st*	17-6657 17-6658	Original
17-6579	Original	17-6620	1st*	17-6659	Original Original
17-6580	1st*	17-6621	1st*	17-6660	1st
17-6581	1st* 3rd*	17-6622	Original	17-6661	1st
17-6582 17-6583	3rd*	17-6623 17-6624	Original Original	17-6662	1st
17-6584	3rd*	17-6625	Original	17-6663	1st
17-6585	3rd*	17-6626	3rd*	17-6664	1st
17-6586	Original	17-6627	Original	17-6665	1st
17-6587	Original	17-6628	3rd*	17-6666	1st
17-6588	3rd*	17-6629	Original	17-6667	1st
17-6589	3rd*	17-6630	Original	17-6668	1st
17-6590	3rd*	17-6631	Original	17-6669	1st
17-6591	3rd*	17-6632	Original	17-6670	1st
17-6592	3rd*	17 0052	Onginai	17-6671	1st
17-6593	Original			_,	
17-6594	1st*				
		Tran	smittal No. 251		

\*Issued June 16, 2023

Issued: June 16, 2023

# **CHECK SHEET**

17-66731st17-67143rd17-67553rd17-66741st17-6715Original17-6756Ori17-6675Original17-67161st17-675717-6676Original17-67171st17-675817-6677Original17-67183rd17-675917-66783rd17-6719Original17-670017-6679Original17-6720Original17-676017-66813rd17-6721Original17-676317-66823rd17-6722Original17-676317-66833rd17-6724Original17-676617-6684Original17-67251st17-676617-6685Original17-67271st17-676617-66863rd17-67281st17-676917-66873rd17-67281st17-677017-66893rd17-67301st17-677217-66903rd17-67311st17-677317-6691Original17-67331st17-677317-6692Original17-67341st17-677817-6693Original17-67361st17-678017-6694Original17-67371st17-678017-6695Original17-67341st17-678017-6696Original17-67341st17-678017-6697Original17-67401st17-678017-6696Original17-6740 <t< th=""><th><u>Page</u></th><th>Number of Revision Except as <u>Indicated</u></th><th>Page</th><th>Number of Revision Except as <u>Indicated</u></th><th>Page</th><th>Number of Revision Except as <u>Indicated</u></th></t<>	<u>Page</u>	Number of Revision Except as <u>Indicated</u>	Page	Number of Revision Except as <u>Indicated</u>	Page	Number of Revision Except as <u>Indicated</u>
17-66731st17-67143rd17-67553rd17-66741st17-6715Original17-6756Ori17-6675Original17-67161st17-675717-6676Original17-67171st17-675817-6677Original17-67183rd17-675917-66783rd17-6719Original17-670017-6679Original17-6720Original17-676017-66813rd17-6721Original17-676317-66823rd17-6722Original17-676317-66833rd17-6724Original17-676617-6684Original17-67251st17-676617-6685Original17-67271st17-676617-66863rd17-67281st17-676917-66873rd17-67281st17-677017-66893rd17-67301st17-677217-66903rd17-67311st17-677317-6691Original17-67331st17-677317-6692Original17-67341st17-677817-6693Original17-67361st17-678017-6694Original17-67371st17-678017-6695Original17-67341st17-678017-6696Original17-67341st17-678017-6697Original17-67401st17-678017-6696Original17-6740 <t< td=""><td>17-6672</td><td>1st</td><td>17-6713</td><td>3rd</td><td>17-6754</td><td>Original</td></t<>	17-6672	1st	17-6713	3rd	17-6754	Original
17-6675Original17-67161st17-6757Ori17-6676Original17-67171st17-67583rd17-6677Original17-67183rd17-67593rd17-66783rd17-6719Original17-6760Ori17-6679Original17-6720Original17-6761Ori17-66803rd17-6721Original17-6763Ori17-66813rd17-6722Original17-6763Ori17-66823rd17-6723Original17-6763Ori17-66833rd17-6724Original17-6766Ori17-6684Original17-67261st17-6766Ori17-6685Original17-67281st17-6769Ori17-66863rd17-67281st17-67702nc17-66873rd17-67301st17-6770Ori17-66883rd17-67311st17-6773Ori17-6691Original17-67331st17-6773Ori17-6692Original17-67341st17-6778Ori17-6694Original17-67381st17-6780Ori17-6695Original17-67381st17-6784Ori17-6696Original17-67441st17-6784Ori17-6700Nriginal17-67441st17-6784Ori17-67053rd17-67441st17-6786Ori <td>17-6673</td> <td>1st</td> <td>17-6714</td> <td>3rd</td> <td>17-6755</td> <td>3rd</td>	17-6673	1st	17-6714	3rd	17-6755	3rd
17-6676Original17-67171st17-67583rd17-6677Original17-67183rd17-67593rd17-66783rd17-6719Original17-6760Ori17-6679Original17-6721Original17-6761Ori17-66803rd17-6721Original17-6762Ori17-66813rd17-6722Original17-6763Ori17-66823rd17-6723Original17-6764Ori17-66833rd17-6724Original17-6766Ori17-6684Original17-67251st17-6766Ori17-6685Original17-67261st17-6768Ori17-66863rd17-67281st17-6768Ori17-66883rd17-67301st17-6770Ori17-66993rd17-67311st17-6773Ori17-6691Original17-67331st17-6773Ori17-6692Original17-67351st17-6778Ori17-6693Original17-67361st17-67783rd17-6694Original17-67381st17-67802m17-6695Original17-67441st17-6783Ori17-6700Ist17-67431st17-6780Ori17-67021st17-67441st17-6780Ori17-67043rd17-67441st17-6786Ori<	17-6674	1st	17-6715	Original	17-6756	Original
17-6677Original17-67183rd17-67593rd17-66783rd17-6719Original17-6760Ori17-6679Original17-6720Original17-6760Ori17-66803rd17-6721Original17-6761Ori17-66813rd17-6722Original17-6763Ori17-66823rd17-6723Original17-6764Ori17-66833rd17-6723Original17-6766Ori17-6684Original17-67261st17-6766Ori17-6685Original17-67261st17-6766Ori17-6685Original17-67281st17-6769Ori17-66873rd17-67291st17-67702nc17-66883rd17-67301st17-6771Ori17-66903rd17-67311st17-6773Ori17-6691Original17-67331st17-6773Ori17-6692Original17-67361st17-6776Ori17-6693Original17-67361st17-67783rd17-6694Original17-67381st17-67802nc17-6695Original17-67381st17-6780Ori17-6699Original17-67441st17-6783Ori17-6700Original17-67431st17-6780Ori17-67031st17-67831st17-6780Ori <td>17-6675</td> <td>Original</td> <td>17-6716</td> <td>1st</td> <td></td> <td>Original</td>	17-6675	Original	17-6716	1st		Original
17-6678 $3rd$ 17-6719Original17-6760Original17-6679Original17-6720Original17-6761Ori17-6680 $3rd$ 17-6722Original17-6762Ori17-6681 $3rd$ 17-6722Original17-6763Ori17-6682 $3rd$ 17-6723Original17-6764Ori17-6683 $3rd$ 17-6724Original17-6765Ori17-6684Original17-67261st17-6766Ori17-6685Original17-67261st17-6769Ori17-6686 $3rd$ 17-67281st17-6769Ori17-6688 $3rd$ 17-67291st17-67702nd17-6689 $3rd$ 17-67301st17-6772Ori17-6690 $3rd$ 17-67311st17-6773Ori17-6691Original17-67331st17-6774Ori17-6692Original17-67351st17-6776Ori17-6693Original17-67361st17-6778ori17-6694Original17-67381st17-6778ori17-6695Original17-67391st17-67802nd17-6700Original17-67441st17-67802nd17-67031st17-67431st17-67802nd17-67043rd17-67441st17-6785Ori17-67053rd17-67441st17-6785 <td< td=""><td></td><td>Original</td><td></td><td></td><td></td><td>3rd</td></td<>		Original				3rd
17-6679Original17-6720Original17-6761Ori17-66803rd17-6721Original17-6762Ori17-66813rd17-6722Original17-6763Ori17-66823rd17-6722Original17-6764Ori17-66833rd17-6724Original17-6765Ori17-6684Original17-67251st17-6766Ori17-6685Original17-67261st17-6766Ori17-66863rd17-67281st17-6769Ori17-66873rd17-67291st17-67702nc17-66883rd17-67311st17-6772Ori17-66993rd17-67321st17-6773Ori17-66903rd17-67331st17-6774Ori17-6692Original17-67351st17-6775Ori17-6693Original17-67361st17-67783rd17-6694Original17-67371st17-67783rd17-6695Original17-67381st17-67802nc17-6696Original17-67401st17-67802nc17-6700Original17-67431st17-67802nc17-6701Original17-67441st17-6783Ori17-67043rd17-674521th*17-6786Ori17-67053rd17-67441st17-6786Ori <td< td=""><td></td><td></td><td></td><td></td><td></td><td>3rd</td></td<>						3rd
17-6680 $3rd$ 17-6721Original17-6762Original17-6681 $3rd$ 17-6722Original17-6763Ori17-6682 $3rd$ 17-6723Original17-6764Ori17-6683 $3rd$ 17-6724Original17-6765Ori17-6684Original17-67251st17-6766Ori17-6685Original17-67261st17-6766Ori17-66863rd17-67271st17-6768Ori17-66873rd17-67281st17-6769Ori17-66883rd17-67291st17-67702nc17-66893rd17-67301st17-6771Ori17-66903rd17-67321st17-6773Ori17-6691Original17-67331st17-6775Ori17-6692Original17-67361st17-6776Ori17-6693Original17-67361st17-6778Ori17-6694Original17-67371st17-67783rd17-6696Original17-67381st17-67802nc17-6697Original17-67411st17-6780Ori17-6700Original17-67431st17-6780Ori17-6701Original17-67441st17-6783Ori17-67021st17-674512th*17-6784Ori17-67043rd17-67441st17-6786Ori <td></td> <td></td> <td></td> <td></td> <td></td> <td>Original</td>						Original
17-66813rd17-6722Original17-6763Ori17-66823rd17-6723Original17-6764Ori17-66833rd17-6724Original17-6765Ori17-6684Original17-67251st17-6766Ori17-6685Original17-67261st17-6768Ori17-66863rd17-67271st17-6769Ori17-66883rd17-67281st17-6770Ori17-66893rd17-67301st17-6770Ori17-66893rd17-67311st17-6773Ori17-66903rd17-67321st17-6773Ori17-6691Original17-67331st17-6773Ori17-6692Original17-67351st17-6776Ori17-6693Original17-67361st17-6776Ori17-6694Original17-67371st17-67783rd17-6695Original17-67371st17-67802mc17-6696Original17-67371st17-67802mc17-6700Original17-67401st17-6783Ori17-67031st17-67411st17-6783Ori17-67043rd17-67441st17-6783Ori17-67031st17-67441st17-6784Ori17-67043rd17-674512th*17-6784Ori17-6703 <t< td=""><td></td><td></td><td></td><td></td><td></td><td>Original</td></t<>						Original
17-66823rd17-6723Original17-6764Ori17-66833rd17-6724Original17-6765Ori17-6684Original17-67251st17-6766Ori17-6685Original17-67261st17-6768Ori17-66863rd17-67271st17-6768Ori17-66873rd17-67281st17-6769Ori17-66883rd17-67291st17-67702nd17-66993rd17-67301st17-6771Ori17-66903rd17-67311st17-6773Ori17-6691Original17-67331st17-6773Ori17-6692Original17-67351st17-6776Ori17-6693Original17-67361st17-6778Ori17-6694Original17-67381st17-6779Ori17-6695Original17-67391st17-67802nd17-6696Original17-67391st17-67802nd17-6697Original17-67401st17-67802nd17-6700Original17-67411st17-67802nd17-6701Original17-67431st17-6783Ori17-67031st17-67431st17-6785Ori17-67043rd17-67441st17-6785Ori17-67053rd17-67441st17-6786Ori17-6704 <td></td> <td></td> <td></td> <td></td> <td></td> <td>Original</td>						Original
17-6683 $3rd$ 17-6724Original17-6765Original17-6684Original17-67251st17-6766Original17-6685Original17-67261st17-6767Original17-66863rd17-67281st17-6769Original17-66873rd17-67291st17-67702nc17-66883rd17-67291st17-67702nc17-66893rd17-67301st17-6772Original17-66903rd17-67311st17-6772Original17-6691Original17-67331st17-6773Original17-6692Original17-67341st17-6775Original17-6693Original17-67361st17-6776Original17-6694Original17-67381st17-6779Original17-6696Original17-67381st17-67802nc17-6697Original17-67401st17-67802nc17-6700Original17-67411st17-6782Original17-6701Original17-67431st17-6784Original17-67031st17-67431st17-6785Original17-67043rd17-67441st17-6785Original17-67053rd17-6746Original17-6786Original17-67081st17-67441st17-6786Original17-67043rd <td< td=""><td></td><td></td><td></td><td></td><td></td><td>Original</td></td<>						Original
17-6684Original17-67251st17-6766Ori17-6685Original17-67261st17-6767Ori17-66863rd17-67271st17-6768Ori17-66873rd17-67281st17-6769Ori17-66883rd17-67291st17-67702nd17-66893rd17-67301st17-6771Ori17-66903rd17-67311st17-6773Ori17-6691Original17-67321st17-6773Ori17-6692Original17-67341st17-6775Ori17-6693Original17-67351st17-6776Ori17-6694Original17-67371st17-67783rd17-6695Original17-67381st17-6779Ori17-6696Original17-67391st17-67882nd17-6697Original17-67401st17-67802nd17-6700Original17-67421st17-67802nd17-6701Original17-67431st17-6783Ori17-67021st17-67431st17-6786Ori17-67031st17-67441st17-6786Ori17-67031st17-6746Original17-6786Ori17-67063rd17-6747Original17-6786Ori17-67063rd17-6747Original17-67891st17-670						Original
17-6685Original $17-6726$ 1st $17-6767$ Ori $17-6686$ 3rd $17-6727$ 1st $17-6768$ Ori $17-6687$ 3rd $17-6728$ 1st $17-6769$ Ori $17-6688$ 3rd $17-6729$ 1st $17-6770$ 2nd $17-6689$ 3rd $17-6730$ 1st $17-6771$ Ori $17-6690$ 3rd $17-6731$ 1st $17-6772$ Ori $17-6690$ 3rd $17-6731$ 1st $17-6772$ Ori $17-6691$ Original $17-6732$ 1st $17-6773$ Ori $17-6692$ Original $17-6733$ 1st $17-6775$ Ori $17-6693$ Original $17-6736$ 1st $17-6776$ Ori $17-6694$ Original $17-6736$ 1st $17-6777$ Ori $17-6695$ Original $17-6737$ 1st $17-6778$ 3rd $17-6696$ Original $17-6738$ 1st $17-6780$ 2nd $17-6699$ Original $17-6739$ 1st $17-6780$ 2nd $17-6699$ Original $17-6741$ 1st $17-6782$ Ori $17-6700$ Original $17-6742$ 1st $17-6783$ Ori $17-6701$ Original $17-6743$ 1st $17-6785$ Ori $17-6703$ 1st $17-6744$ 1st $17-6786$ Ori $17-6704$ 3rd $17-6746$ Original $17-6786$ Ori $17-6706$ 3rd $17-6747$ Original $17-6786$ Ori </td <td></td> <td></td> <td></td> <td></td> <td></td> <td>Original</td>						Original
17-6686 $3rd$ 17-6727 $1st$ 17-6768 $Ori17-66873rd17-67281st17-6769Ori17-66883rd17-67291st17-67702nc17-66893rd17-67301st17-6771Ori17-66903rd17-67311st17-6772Ori17-6691Original17-67321st17-6773Ori17-6692Original17-67341st17-6775Ori17-6693Original17-67351st17-6776Ori17-6694Original17-67361st17-6776Ori17-6695Original17-67371st17-67783rd17-6696Original17-67381st17-67802nc17-6697Original17-67401st17-67802nc17-6700Original17-67401st17-6782Ori17-6701Original17-67431st17-6783Ori17-67031st17-67431st17-6785Ori17-67031st17-67441st17-6786Ori17-67053rd17-6747Original17-6786Ori17-67063rd17-6747Original17-6788Ori17-67053rd17-6747Original17-6788Ori17-67063rd17-67483rd17-6789Ist17-6$						Original
$17-6687$ $3rd$ $17-6728$ $1st$ $17-6769$ $Ori17-66883rd17-67291st17-67702nc17-66893rd17-67301st17-6771Ori17-66903rd17-67311st17-6772Ori17-66903rd17-67311st17-6772Ori17-6691Original17-67321st17-6773Ori17-6692Original17-67331st17-6775Ori17-6693Original17-67351st17-6776Ori17-6694Original17-67361st17-6776Ori17-6695Original17-67361st17-67783rd17-6696Original17-67371st17-67783rd17-6697Original17-67381st17-67802nc17-6699Original17-67401st17-67802nc17-6700Original17-67411st17-6783Ori17-67021st17-67431st17-6785Ori17-67031st17-674512th^*17-6786Ori17-67043rd17-674512th^*17-6786Ori17-67053rd17-6746Original17-6787Ori17-67063rd17-67483rd17-6789Ist$		Original				Original
17-6688 $3rd$ $17-6729$ $1st$ $17-6770$ $2nd$ $17-6689$ $3rd$ $17-6730$ $1st$ $17-6771$ $Ori$ $17-6690$ $3rd$ $17-6731$ $1st$ $17-6772$ $Ori$ $17-6691$ $Original$ $17-6732$ $1st$ $17-6773$ $Ori$ $17-6692$ $Original$ $17-6733$ $1st$ $17-6773$ $Ori$ $17-6693$ $Original$ $17-6734$ $1st$ $17-6775$ $Ori$ $17-6694$ $Original$ $17-6735$ $1st$ $17-6776$ $Ori$ $17-6695$ $Original$ $17-6736$ $1st$ $17-6777$ $Ori$ $17-6696$ $Original$ $17-6738$ $1st$ $17-6778$ $3rd$ $17-6695$ $Original$ $17-6738$ $1st$ $17-6778$ $3rd$ $17-6696$ $Original$ $17-6738$ $1st$ $17-6780$ $2nd$ $17-6697$ $Original$ $17-6739$ $1st$ $17-6780$ $2nd$ $17-6699$ $Original$ $17-6740$ $1st$ $17-6781$ $Ori$ $17-6700$ $Original$ $17-6741$ $1st$ $17-6783$ $Ori$ $17-6702$ $1st$ $17-6743$ $1st$ $17-6784$ $Ori$ $17-6703$ $1st$ $17-6745$ $12th*$ $17-6786$ $Ori$ $17-6704$ $3rd$ $17-6746$ $Original$ $17-6786$ $Ori$ $17-6706$ $3rd$ $17-6748$ $3rd$ $17-6789$ $15-6789$ $17-6708$ $1st$ $17-6749$ $3rd$ $17-6789$						Original
$\begin{array}{cccccccccccccccccccccccccccccccccccc$						Original
17-6690 $3rd$ 17-6731 $1st$ $17-6772$ $Ori17-6691Original17-67321st17-6773Ori17-6692Original17-67331st17-6774Ori17-6693Original17-67341st17-6775Ori17-6694Original17-67351st17-6776Ori17-6695Original17-67361st17-6776Ori17-6696Original17-67371st17-67783rd17-6697Original17-67381st17-6779Ori17-6698Original17-67391st17-67802nc17-6799Original17-67401st17-67802nc17-6700Original17-67411st17-6782Ori17-6701Original17-67421st17-6783Ori17-67021st17-67441st17-6785Ori17-67031st17-674512th*17-6786Ori17-67053rd17-6746Original17-6787Ori17-67063rd17-67483rd17-67891st17-67081st17-67493rd17-67891st17-67081st17-67493rd17-67901st17-67081st17-67493rd17-67901st17-67091st17-67493rd17-67$						
17-6691Original $17-6732$ 1st $17-6773$ Ori $17-6692$ Original $17-6733$ 1st $17-6774$ Ori $17-6693$ Original $17-6734$ 1st $17-6775$ Ori $17-6694$ Original $17-6735$ 1st $17-6776$ Ori $17-6695$ Original $17-6736$ 1st $17-6776$ Ori $17-6696$ Original $17-6737$ 1st $17-6778$ 3rd $17-6696$ Original $17-6737$ 1st $17-6778$ 3rd $17-6697$ Original $17-6738$ 1st $17-6779$ Ori $17-6998$ Original $17-6739$ 1st $17-6780$ 2nd $17-6700$ Original $17-6741$ 1st $17-6781$ Ori $17-6701$ Original $17-6742$ 1st $17-6783$ Ori $17-6702$ 1st $17-6743$ 1st $17-6784$ Ori $17-6703$ 1st $17-6745$ 12th* $17-6786$ Ori $17-6704$ 3rd $17-6745$ 12th* $17-6786$ Ori $17-6705$ 3rd $17-6746$ Original $17-6787$ Ori $17-6706$ 3rd $17-6748$ 3rd $17-6789$ 1st $17-6708$ 1st $17-6749$ 3rd $17-6790$ 1st $17-6708$ 1st $17-6749$ 3rd $17-6790$ 1st $17-6709$ 1st $17-6790$ 1st $17-6790$ 1st $17-6709$ 1st $17-6749$ 3rd $17-6790$ 1st <td></td> <td></td> <td></td> <td></td> <td></td> <td>Original</td>						Original
17-6692Original $17-6733$ 1st $17-6774$ Ori $17-6693$ Original $17-6734$ 1st $17-6775$ Ori $17-6694$ Original $17-6735$ 1st $17-6776$ Ori $17-6695$ Original $17-6736$ 1st $17-6776$ Ori $17-6696$ Original $17-6736$ 1st $17-6777$ Ori $17-6696$ Original $17-6737$ 1st $17-6778$ 3rd $17-6697$ Original $17-6738$ 1st $17-6779$ Ori $17-6998$ Original $17-6739$ 1st $17-6780$ 2nd $17-6790$ Original $17-6740$ 1st $17-6781$ Ori $17-6700$ Original $17-6741$ 1st $17-6782$ Ori $17-6701$ Original $17-6742$ 1st $17-6783$ Ori $17-6702$ 1st $17-6743$ 1st $17-6785$ Ori $17-6703$ 1st $17-6744$ 1st $17-6786$ Ori $17-6704$ 3rd $17-6745$ 12th* $17-6786$ Ori $17-6705$ 3rd $17-6746$ Original $17-6787$ Ori $17-6706$ 3rd $17-6748$ 3rd $17-6789$ 1st $17-6708$ 1st $17-6749$ 3rd $17-6790$ 1st $17-6708$ 1st $17-6749$ 3rd $17-6790$ 1st $17-6709$ 1st $17-6790$ 1st $17-6790$ 1st $17-6709$ 1st $17-6749$ 3rd $17-6790$ 1st						Original
17-6693Original $17-6734$ 1st $17-6775$ Ori $17-6694$ Original $17-6735$ 1st $17-6776$ Ori $17-6695$ Original $17-6736$ 1st $17-6777$ Ori $17-6696$ Original $17-6737$ 1st $17-6778$ 3rd $17-6697$ Original $17-6738$ 1st $17-6779$ Ori $17-6998$ Original $17-6739$ 1st $17-6780$ 2nd $17-6697$ Original $17-6740$ 1st $17-6780$ 2nd $17-6699$ Original $17-6740$ 1st $17-6781$ Ori $17-6700$ Original $17-6741$ 1st $17-6782$ Ori $17-6701$ Original $17-6742$ 1st $17-6783$ Ori $17-6702$ 1st $17-6743$ 1st $17-6784$ Ori $17-6703$ 1st $17-6744$ 1st $17-6786$ Ori $17-6704$ 3rd $17-6745$ 12th* $17-6786$ Ori $17-6706$ 3rd $17-6746$ Original $17-6787$ Ori $17-6706$ 3rd $17-6748$ 3rd $17-6789$ Ist $17-6708$ 1st $17-6749$ 3rd $17-6790$ 1st $17-6708$ 1st $17-6749$ 3rd $17-6790$ 1st $17-6709$ 1st $17-6790$ 1st $17-6791$ 1st $17-6709$ 1st $17-6750$ Original $17-6791$ 1st						Original
$\begin{array}{cccccccccccccccccccccccccccccccccccc$						Original
$\begin{array}{c ccccccccccccccccccccccccccccccccccc$						Original
$\begin{array}{cccccccccccccccccccccccccccccccccccc$						Original
$\begin{array}{c ccccccccccccccccccccccccccccccccccc$						Original
$\begin{array}{c ccccccccccccccccccccccccccccccccccc$						Original
$\begin{array}{c ccccccccccccccccccccccccccccccccccc$						
$\begin{array}{c ccccccccccccccccccccccccccccccccccc$						Original
$\begin{array}{c ccccccccccccccccccccccccccccccccccc$						Original
$\begin{array}{cccccccccccccccccccccccccccccccccccc$						Original
17-67031st17-67441st17-6785Ori17-67043rd17-674512th*17-6786Ori17-67053rd17-6746Original17-6787Ori17-67063rd17-6747Original17-6788Ori17-67073rd17-67483rd17-67891st17-67081st17-67493rd17-67901st17-67091st17-6750Original17-67911st						Original
17-67043rd17-674512th*17-6786Ori17-67053rd17-6746Original17-6787Ori17-67063rd17-6747Original17-6788Ori17-67073rd17-67483rd17-67891st17-67081st17-67493rd17-67901st17-67091st17-6750Original17-67911st						Original
17-67053rd17-6746Original17-6787Ori17-67063rd17-6747Original17-6788Ori17-67073rd17-67483rd17-67891st17-67081st17-67493rd17-67901st17-67091st17-6750Original17-67911st						Original
17-67063rd17-6747Original17-6788Original17-67073rd17-67483rd17-67891st17-67081st17-67493rd17-67901st17-67091st17-6750Original17-67911st						Original
17-67073rd17-67483rd17-67891st17-67081st17-67493rd17-67901st17-67091st17-6750Original17-67911st						Original
17-67081st17-67493rd17-67901st17-67091st17-6750Original17-67911st						
17-6709 1st 17-6750 Original 17-6791 1st						
0						
	17-6710	3rd	17-6751	Original	17-6792	1st
						1st
17-6712 3rd 17-6753 3rd						
Transmittal No. 256			Trans	smittal No. 256		

\*Issued March 18, 2024

#### **CHECK SHEET**

Page	Number of Revision Except as Indicated	Page	Number of Revision Except as Indicated	Page	Number of Revision Except as Indicated
<u>1 age</u>	multateu	<u>I age</u>	mulcateu	<u>r ugo</u>	multuteu
17-6794	Original	17-6833	1st*	17-6872	Original
17-6795	1st*	17-6834	Original	17-6873	Original
17-6796	1st*	17-6835	1st*	17-6874	Original
17-6797	Original	17-6836	Original	17-6875	Original
17-6798	Original	17-6837	Original	17-6876	Original
17-6799	Original	17-6838	Original	17-6877	Original
17-6800	Original	17-6839	Original	17-6878	Original
17-6801	Original	17-6840	Original	17-6879	Original
17-6802	Original	17-6841	1st*	17-6880	Original
17-6803	Original	17-6842	1st*	17-6881	Original
17-6804	Original	17-6843	1st*	17-6882	Original
17-6805	Original	17-6844	1st*	17-6883	Original
17-6806	Original	17-6845	Original	17-6884	Original
17-6807	Original	17-6846	Original	17-6885	Original
17-6808	Original	17-6847	1st*	17-6886	Original
17-6809	Original	17-6848	1st*	17-6887	Original
17-6810	Original	17-6849	1st*	17-6888	Original
17-6811	Original	17-6850	1st*	17-6889	Original
17-6812	Original	17-6851	1st*	17-6890	Original
17-6813	Original	17-6852	Original	17-6891	Original
17-6814	Original	17-6853	Original	17-6892	1st*
17-6815	Original	17-6854	Original	17-6893	Original
17-6816	Original	17-6855	Original	17-6894	1st*
17-6817	1st*	17-6856	Original	17-6895	Original
17-6818	1st*	17-6857	Original	17-6896	Original
17-6819	1st*	17-6858	Original	17-6897	Original
17-6820	Original	17-6859	Original	17-6898	Original
17-6821	1st*	17-6860	Original	17-6899	Original
17-6822	1st*	17-6861	Original	17-6900	1st*
17-6823	1st*	17-6862	Original	17-6901	Original*
17-6824	1st*	17-6863	Original	17-6902	Original*
17-6825	Original	17-6864	Original	17-6903	1st*
17-6826	Original	17-6865	Original	17-6904	1st*
17-6827	1st*	17-6866	Original	17-6905	1st*
17-6828	1st*	17-6867	Original	17-6906	1st*
17-6829	Original*	17-6868	Original	17-6907	1st*
17-6830	Original	17-6869	Original	17-6908	Original
17-6831	Original	17-6870	Original	17-6909	1st*
17-6832	Original	17-6871	Original	17-6910	1st 1st*
*Icourd Iv	-	17-00/1	Original	17-0710	150

\*Issued June 16, 2023

#### **CHECK SHEET**

<u>Page</u>	Number of Revision Except as <u>Indicated</u>	Page	Number of Revision Except as <u>Indicated</u>	Page	Number of Revision Except as <u>Indicated</u>
17-6911	Original	17-6951	Original*	17-6991	Original*
17-6912	Original	17-6952	Original*	17-6992	Original*
17-6913	Original	17-6953	Original*	17-6993	Original*
17-6914	Original	17-6954	Original*	17-6994	Original*
17-6915	Original	17-6955	Original*	17-6995	Original*
17-6916	Original	17-6956	Original*	17-6996	Original*
17-6917	Original	17-6957	Original*	17-6997	Original*
17-6918	Original	17-6958	Original*	17-6998	Original*
17-6919	Original	17-6959	Original*	17-6999	Original*
17-6920	1st*	17-6960	Original*	17-7000	Original*
17-6921	Original	17-6961	Original*	17-7001	Original*
17-6922	Original	17-6962	Original*	17-7002	Original*
17-6923	Original	17-6963	Original*	17-7003	Original*
17-6924	Original	17-6964	Original*	17-7004	Original*
17-6925	Original	17-6965	Original*	17-7005	Original*
17-6926	Original	17-6966	Original*	17-7006	Original*
17-6927	Original	17-6967	Original*	17-7007	Original*
17-6928	Original	17-6968	Original*	17-7008	Original*
17-6929	Original	17-6969	Original*	17-7009	Original*
17-6930	Original	17-6970	Original*	17-7010	Original*
17-6931	1st*	17-6971	Original*	17-7011	Original*
17-6932	1st*	17-6972	Original*	17-7012	Original*
17-6933	1st*	17-6973	Original*	17-7013	Original*
17-6934	Original	17-6974	Original*	17-7014	Original*
17-6935	1st*	17-6975	Original*	17-7015	Original*
17-6936	1st*	17-6976	Original*	17-7016	Original*
17-6937	1st*	17-6977	Original*	17-7017	Original*
17-6938	1st*	17-6978	Original*	17-7018	Original*
17-6939	Original	17-6979	Original*	17-7019	Original*
17-6940	1st*	17-6980	Original*	17-7020	Original*
17-6941	1st*	17-6981	Original*	17-7021	Original*
17-6942	1st*	17-6982	Original*	17-7022	Original*
17-6943	Original*	17-6983	Original*	17-7023	Original*
17-6944	Original*	17-6984	Original*	17-7024	Original*
17-6945	Original*	17-6985	Original*	17-7025	Original*
17-6946	Original*	17-6986	Original*	17-7026	Original*
17-6947	Original*	17-6987	Original*	17-7027	Original*
17-6948	Original*	17-6988	Original*	17-7028	Original*
17-6949	Original*	17-6989	Original*	17-7029	Original*
17-6950	Original*	17-6990	Original*	17-7030	Original*

\*Issued June 16, 2023

Transmittal No. 251

## CHECK SHEET

	Number of Revision Except as		Number of Revision Except as		Number of Revision Except as
Page	Indicated	<b>Page</b>	Indicated	<u>Page</u>	Indicated
17-7031	Original*				
17-7032	Original*				
17-7033	Original*				
17-7034	Original*				
17-7035	Original*				
17-7036	Original*				
17-7037	Original*				
17-7038	Original*				
17-7039	Original*				
17-7040	Original*				
17-7041	Original*				
17-7042	Original*				
17-7043	Original*				
17-7044	Original*				
17-7045	Original*				
17-7046	Original*				
17-7047	Original*				
17-7048	Original*				
17-7049	Original*				
17-7050	Original*				
17-7051	Original*				
17-7052	Original*				
17-7053	Original*				
17-7054	Original*				
17-7055	Original*				
17-7056	Original*				
17-7057	Original*				
17-7058	Original*				
17-7059	Original*				
17-7060	Original*				

\*Issued June 16, 2023

Under authority of the Federal Communications Commission's Order In the Matter of December 17, 2001 MAG Access Charge Tariff Filings, DA 01-3023 released December 31, 2001, the effective date of the tariff revisions contained in the following tariff pages originally filed under Transmittal No. 63 and Transmittal No. 64 are advanced for one day to December 31, 2001 and then suspended for a period of one day, and become effective on January 1, 2002.

Page Number – Transmittal No. 63

Page Number - Transmittal No. 64

57th Revised Page 0-1 17th Revised Page 0-2 39th Revised Page 0-4 22nd Revised Page 0-4.1 23rd Revised Page 0-4.2 29th Revised Page 0-4.3 20th Revised Page 0-4.4 14th Revised Page 0-4.5 2nd Revised Page 4-7 4th Revised Page 6-9 3rd Revised Page 6-10.5 7th Revised Page 17-2 5th Revised Page 17-3 3rd Revised Page 17-4 6th Revised Page 17-5.1 7th Revised Page 17-8 6th Revised Page 17-13 5th Revised Page 17-15 6th Revised Page 17-20 1st Revised Page 17-38 6th Revised Page 17-39 9th Revised Page 17-42 7th Revised Page 17-46 6th Revised Page 17-51 6th Revised Page 17-58 9th Revised Page 17-79 10th Revised Page 17-80 6th Revised Page 17-81 6th Revised Page 17-88 9th Revised Page 17-115 6th Revised Page 17-116 6th Revised Page 17-122 9th Revised Page 17-149 10th Revised Page 17-150 6th Revised Page 17-151 6th Revised Page 17-157 8th Revised Page 17-184 9th Revised Page 17-185 6th Revised Page 17-186

6th Revised Page 17-192

58th Revised Page 0-1

30th Revised Page 0-4.3

1st Revised Page 17-322

Page Number – Transmittal No. 63 (Cont'd)

4th Revised Page 17-195 6th Revised Page 17-199 9th Revised Page 17-219 10th Revised Page 17-220 6th Revised Page 17-221 6th Revised Page 17-227 6th Revised Page 17-234 6th Revised Page 17-254 7th Revised Page 17-255 6th Revised Page 17-256 6th Revised Page 17-262 6th Revised Page 17-269 7th Revised Page 17-289 8th Revised Page 17-290 7th Revised Page 17-291 8th Revised Page 17-325 6th Revised Page 17-326 6th Revised Page 17-332 7th Revised Page 17-396 4th Revised Page 17-397 4th Revised Page 17-403 6th Revised Page 17-430 4th Revised Page 17-431 4th Revised Page 17-437 6th Revised Page 17-464 4th Revised Page 17-465 4th Revised Page 17-471 4th Revised Page 17-478 4th Revised Page 17-498 4th Revised Page 17-499 4th Revised Page 17-512 4th Revised Page 17-532 4th Revised Page 17-533 4th Revised Page 17-539 2nd Revised Page 17-548 2nd Revised Page 17-565 4th Revised Page 17-566 3rd Revised Page 17-567 3rd Revised Page 17-573 1st Revised Page 17-574 2nd Revised Page 17-575 2nd Revised Page 17-576 3rd Revised Page 17-580 1st Revised Page 17-581 3rd Revised Page 17-582

Continued...

Page Number – Transmittal No. 63 (Cont'd)

1st Revised Page 17-583 1st Revised Page 17-584 3rd Revised Page 17-600 2nd Revised Page 17-601 2nd Revised Page 17-607 3rd Revised Page 17-631 1st Revised Page 17-631.1 3rd Revised Page 17-633 2nd Revised Page 17-634 2nd Revised Page 17-640 2nd Revised Page 17-642 2nd Revised Page 17-643 2nd Revised Page 17-646 2nd Revised Page 17-648 4th Revised Page 17-665 5th Revised Page 17-666 5th Revised Page 17-667 4th Revised Page 17-673 4th Revised Page 17-674 4th Revised Page 17-678 4th Revised Page 17-680 5th Revised Page 17-681

Under authority of the Federal Communications Commission's Order In the Matter of July 1, 2004 Annual Access Charge Tariff Filings, DA 04-1997 released July 1, 2004, the effective date of the tariff revisions contained in the following tariff pages originally filed under Transmittal No. 96 and Transmittal No. 97 are advanced for one day to June 30, 2004 and then suspended for a period of one day, and become effective on July 1, 2004.

#### **Transmittal No. 96**

Coastal Utilities, Inc. Concord Telephone Company Horry Telephone Cooperative, Inc.

#### Page Number

89th Revised Page 0-1 36th Revised Page 0-4.1 34th Revised Page 0-4.2 42nd Revised Page 0-4.3 9th Revised Page 17-39 6th Revised Page 17-41 11th Revised Page 17-42 9th Revised Page 17-45 9th Revised Page 17-46 8th Revised Page 17-51 6th Revised Page 17-54 8th Revised Page 17-58 7th Revised Page 17-60 7th Revised Page 17-61 13th Revised Page 17-115 10th Revised Page 17-116 4th Revised Page 17-120 4th Revised Page 17-121 10th Revised Page 17-122 6th Revised Page 17-123 8th Revised Page 17-124 9th Revised Page 17-129 9th Revised Page 17-131 5th Revised Page 17-133 1st Revised Page 17-146.2 2nd Revised Page 17-146.3 11th Revised Page 17-219 12th Revised Page 17-220 8th Revised Page 17-221 8th Revised Page 17-227 5th Revised Page 17-228 6th Revised Page 17-229 8th Revised Page 17-234 7th Revised Page 17-236 7th Revised Page 17-237 1st Revised Page 17-251.2

#### **Transmittal No. 97**

Fort Mill Telephone Company Lancaster Telephone Company Rock Hill Telephone Company

#### Page Number

90th Revised Page 0-1 28th Revised Page 0-4.4 25th Revised Page 0-4.5 4th Revised Page 17-395 9th Revised Page 17-396 6th Revised Page 17-397 6th Revised Page 17-403 3rd Revised Page 17-405 3rd Revised Page 17-406 5th Revised Page 17-410 6th Revised Page 17-412 5th Revised Page 17-413 3rd Revised Page 17-415.1 2nd Revised Page 17-427.1 2nd Revised Page 17-427.2 1st Revised Page 17-427.2.2 8th Revised Page 17-430 6th Revised Page 17-431 6th Revised Page 17-437 4th Revised Page 17-439 4th Revised Page 17-440 5th Revised Page 17-444 6th Revised Page 17-446 4th Revised Page 17-461.1 1st Revised Page 17-461.2.2 8th Revised Page 17-464 6th Revised Page 17-465 6th Revised Page 17-471 4th Revised Page 17-473 6th Revised Page 17-478 6th Revised Page 17-480 2nd Revised Page 17-481 1st Revised Page 17-495.2.2

Under authority of the Order, DA 07-2862 released June 28, 2007, the effective date of the tariff revisions contained in the following tariff pages originally filed under Transmittal No. 130 are advanced for one day to June 29, 2007 and then suspended for a period of one day, to become effective on June 30, 2007.

#### **Carriers:**

TDS Telecom Companies:
Camden Telephone & Telegraph Company, Inc. d/b/a TDS Telecom Mt. Vernon Telephone Company d/b/a TDS Telecom Oklahoma Communication Systems, Inc. d/b/a TDS Telecom Tennessee Telephone Company d/b/a TDS Telecom
Chesnee Telephone Company, Inc.
Gearheart Communications Company, Inc. d/b/a Coalfields Telephone Company Skyline Telephone Membership Corporation Yadkin Valley Telephone Membership Corporation
Page Number

Original Page 17-752 Original Page 17-753 Original Page 17-754 Original Page 17-755 Original Page 17-756 Original Page 17-757 Original Page 17-758 Original Page 17-803 Original Page 17-804 Original Page 17-805 Original Page 17-806 Original Page 17-807 Original Page 17-808 Original Page 17-809 Original Page 17-854 Original Page 17-855 Original Page 17-856 Original Page 17-857 Original Page 17-858 Original Page 17-859 Original Page 17-860 Original Page 17-905 Original Page 17-906 Original Page 17-907 Original Page 17-908 Original Page 17-909 Original Page 17-910 Original Page 17-911 Original Page 17-952 Original Page 17-953 Original Page 17-954 Original Page 17-955 Original Page 17-956 Original Page 17-957 Original Page 17-958

Under authority of the Order, DA 12-1037 released July 2, 2012, the effective date of the tariff revisions contained in the following tariff pages originally filed under Transmittal No. 165, Transmittal No. 166 and Transmittal No. 167 are advanced for one day to July 2, 2012 and then suspended for a period of one day, to become effective on July 3, 2012.

#### **Transmittal No. 165**

**Issuing Carriers:** 

Atlantic Telephone Membership Corporation Bluffton Telephone Company. Inc. Camden Telephone. & Telegraph. Company Inc. d/b/a TDS Telecom Chesnee Telephone Company Chester Telephone Company d/b/a TruVista Communications Citizens Telephone Company d/b/a Comporium Communications Farmers Telephone Cooperative, Inc. Fort Mill Telephone Company d/b/a Comporium Communications Gearheart Communications Company, Inc. d/b/a Coalfields Telephone Company Hargray Telephone Company, Inc. Home Telephone ILEC, LLC d/b/a Home Telecom Horry Telephone Cooperative, Inc. Knology of the Valley, Inc. Lancaster Telephone Company d/b/a Comporium Communications Lockhart Telephone Company d/b/a TruVista Communications Millington Telephone Company, Inc. Mt. Horeb Telephone Company Mt. Vernon Telephone Company d/b/a TDS Telecom Oklahoma Communication Systems, Inc. d/b/a TDS Telecom Rock Hill Telephone Company d/b/a Comporium Communications Ridgeway Telephone Company d/b/a TruVista Communications Skyline Telephone Membership Corporation Smart City Telecommunications LLC d/b/a Smart City Telecom South Central Rural Telephone Cooperative Tennessee Telephone Company d/b/a TDS Telecom Yadkin Valley Telephone Membership Corporation Tri County Telephone Association, Inc.

Transmittal No. 165 Page Numbers

Original Page 17-109.1 Original Page 17-178.1 Original Page 17-213.1 Original Page 17-248.1 Original Page 17-283.1 Original Page 17-318.1 2nd Revised Page 17-424.1 2nd Revised Page 17-458.1 2nd Revised Page 17-458.1

#### Transmittal No. 165 (Cont'd)

Transmittal No. 165 Page Numbers (Cont'd)

Original Page 17-526.1 Original Page 17-630.0 Original Page 17-660.1 1st Revised Page 17-701.1 Original Page 17-741.1 2nd Revised Page 17-786 Original Page 17-836.1 Original Page 17-887.1 Original Page 17-938.1 Original Page 17-985.1 1st Revised Page 17-1032.1 Original Page 17-1069.1 Original Page 17-1103.1

#### Transmittal No. 166

Issuing Carriers:

Bluffton Telephone Company, Inc. Hargray Telephone Company, Inc.

Transmittal No. 166 Page Numbers

1st Revised Page 17-213.1 1st Revised Page 17-630.0

#### **Transmittal No. 167**

Issuing Carrier:

Tri County Telephone Association, Inc.

Transmittal No. 167 Page Number

1st Revised Page 17-1103.1

# **TABLE OF CONTENTS**

				Page No.
Title Pag	ge			Title
Check S	heet			1
Table O	f Conten	ts		5
Concurr	ing Carri	ers		25
Connect	ting Carri	iers		25
Other Pa	articipatii	ng Carri	ers	25
Register	ed Servio	ce Mark	S	25
Register	ed Trade	marks		25
Explana	tion Of S	symbols		
- Explana	tion Of A	Abbrevia	ations	
Referen	ce To Otl	her Tari	ffs	
Referen	ce To Te	chnical	Publications	
1.	<u>APPLIC</u>	CATION	<u>I OF TARIFF</u>	1-1
2.	<u>GENER</u>	AL RE	<u>GULATIONS</u>	2-1
	2.1	Underta	aking of the Telephone Company	
		2.1.1 2.1.2 2.1.3 2.1.4 2.1.5 2.1.6 2.1.7 2.1.8 2.1.9 2.1.10 2.1.11	Scope Limitations Liability Provision of Services Facility Terminations Service Maintenance Changes and Substitutions Refusal and Discontinuance of Service Notification of Service-Affecting Activities Coordination with Respect to Network Contingencies Provision and Ownership of Telephone Numbers	2-1 2-3 2-7 2-7 2-7 2-8 2-8 2-9 2-12 2-12

# TABLE OF CONTENTS (Cont'd)

### Page No.

### 2. <u>GENERAL REGULATIONS</u> (Cont'd)

2.2	<u>Use</u>	
	2.2.1	Interference or Impairment
	2.2.2	Unlawful and Abusive Use
2.3	<u>Obliga</u>	tions of the Customer
	2.3.1	Damages
	2.3.2	Ownership of Facilities and Theft
	2.3.3	Equipment Space and Power 2-15
	2.3.4	Availability for Testing
	2.3.5	Limitation of Use of Metallic Facilities
	2.3.6	Balance
	2.3.7	Design of Customer Services
	2.3.8	References to the Telephone Company 2-16
	2.3.9	Claims and Demands for Damages
	2.3.10	Coordination with Respect to Network Contingencies
	2.3.11	Jurisdictional Report and Certification Requirements
	2.3.12	Determination of Interstate Charges for Mixed Interstate and
		Intrastate Access Service
2.4	Payme	nt Arrangements and Credit Allowances
	2.4.1	Payment of Rates, Charges and Deposits
	2.4.2	Minimum Periods
	2.4.3	Cancellation of an Order for Service
	2.4.4	Credit Allowance for Service Interruptions
	2.4.5	Re-establishment of Service Following Fire, Flood or Other
	2.4.6	Occurrence
	2.4.0	Title or Ownership Rights
	2.4.7	Access Services Provided By More Than One Telephone Company
2.5	Connec	<u>etions</u>

2.6

#### ACCESS SERVICE

# TABLE OF CONTENTS (Cont'd)

Page No.

# 2. <u>GENERAL REGULATIONS</u> (Cont'd)

Definitions	2-59
800 Series Service	2-59
Access Code	
Access Minutes	
Access Tandem	
Add/Drop Multiplexing	2-60
Advanced Intelligent Network (AIN)	2-60
Aggregator	
Answer/Disconnect Supervision	2-60
Asymmetrical Digital Subscriber Line (ADSL)	2-60
Asynchronous Transfer Mode (ATM)	2-60
Attenuation Distortion	601
Automatic Number Identification (ANI)	60.1
Balance (100 Type) Test Line 2-	60.1
Balance (100 Type) Test Line	60.1
Billing Name and Address	60.1
Broadband	60.1
Broadband Internet Access Service	60.1
Bioladolatid Internet Access Service	60.1
Business Day	$2_{-61}$
Call	2-01
Calling Party Number (CPN)	2-01
Carrier Identification Code (CIC)	2-01
Carrier or Common Carrier	2-01
CCS	
Cell	
Central Office	2-01
Central Office Maintenance Technician	2-62
Central Office Prefix	2-62
Channel(s)	2-62
Channel Service Unit	
Channelize	
Charge Number	
C-Message Noise	2-62
C-Notched Noise	2-63
Coin Station	2-63
Committed Information Rate	2-63
Common Line	
Common Channel Signalling	2-63
Consumer Broadband-Only Loop	2-63
Communications System	2-63
Customer(s)	2-63
Customer Designated Premises	
Customer Node	2-64

Certain material formerly found on this page now appears on 9th Revised Page 0-9.

# TABLE OF CONTENTS (Cont'd)

Page No.

# 2. <u>GENERAL REGULATIONS</u> (Cont'd)

### 2.6 <u>Definitions</u> (Cont'd)

Data-Only DSL Access Service	(N)
Data Transmission (107 Type) Test Line	. ,
Decibel	
Decibel Reference Noise C-Message Weighting	
Decibel Reference Noise C-Message Referenced to 0	(T)
	(T)
Detail Billing	
Digital Subscriber Line (DSL) Access Service Connection Point	
Digital Switched 56 Service	
Direct-Trunked Transport	
Directory Assistance (Interstate)	
Directory Assistance Location (Interstate)	
Downstream	
Dual Tone Multifrequency Address Signaling	
Echo Control	
Echo Path Loss	
Echo Return Loss	
Effective - 2-wire	
Effective - 4-wire	
End Office	
End User	
Enhanced Service	
Entrance Facility	
Entry Switch	
Envelope Delay Distortion	
Equal Level Echo Path Loss	
Ethernet	
Exchange	
Exit Message	
Expected Measured Loss	
Extended Area Service	
Extended PVC2-68	

# TABLE OF CONTENTS (Cont'd)

Page No.

### 2. <u>GENERAL REGULATIONS</u> (Cont'd )

### 2.6 <u>Definitions</u> (Cont'd)

First Point of Switching	2-68
Frame	
Frame Relay Access Connection (FRAC)	
Frame Relay Access Customer Port	2-00
Frame Relay Access Service	2-00
Frame Relay End User Port	
Frame Relay Inter-network Connection (FRIC)	
Frame Relay Inter-network Customer Port	
Frequency Shift Grandfathered	
Grandfathered	
Host Central Office	
Hub	2-68.1
Immediately Available Funds	
Impedance Balance	
Impulse Noise	
Individual Case Basis	
Initial Address Message	
Inserted Connection Loss	
Installation and Repair Technician	
Installation and Repair Technician Interexchange Carrier (IC) or Interexchange Common Carrier	
Intermediate Hub	
Intermodulation Distortion	2-70
Internet Protocol	2-70
Internet Protocol (IP) Signaling	2-70 1
Interstate Communications	2-701
Intrastate Communications	2-70.1
Inverse Multiplexing - ATM (IMA)	2-70.1
Joint Tandem Switched Transport	2-70.1
Legal Holiday	2 70.1
Line Side Connection	
Local Access and Transport Area (LATA)	
Local Area Network	
Local Number Dortability (LND)	
Local Number Portability (LNP)	
Location Routing Number (LRN)	
Loss Deviation Major Fraction Thereof	
Major Fraction Thereof	
Message Milliwatt (102 Type) Test Line Multi-Frequency (MF) Signaling	2 - 71
Milliwali (102 Type) Test Line	$2^{-/1.1}$
MultiMedia	$2^{-71.1}$
MultiMedia	$2^{-71.1}$
N-1 Carrier	$2^{-71.1}$ $2_{-72}$
N-1 Carrier Network Control Signaling	2-72
Nonpublished Number	
Nonsynchronous Test Line	
North American Numbering Plan	

#### TABLE OF CONTENTS (Cont'd)

#### 2. <u>GENERAL REGULATIONS</u> (Cont'd)

Page No.

#### 2.6 <u>Definitions</u> (Cont'd)

Off-hook
On-hook
Open Circuit Test Line
Optical Carrier Channel
Optical Carrier Rate (OC-N) 2-73
Optical Carrier Rate Concatenated
Optical Line Termination 273
Optical Line Terminan
Originating Direction
Pay Telephone
Payphone Service Provider 2-73.1
Open Circuit Test Line2-73Optical Carrier Channel2-73Optical Carrier Rate (OC-N)2-73Optical Carrier Rate Concatenated2-73Optical Line Termination2-73Originating Direction2-73Pay Telephone2-73Payphone Service Provider2-73.1Permanent Virtual Connection (PVC)2-73.1Phase Jitter2-73.1Point of Termination2-73.1Premises2-73.1Primary Exchange Carrier2-73
Phase Jitter
Point of Termination
Premises
Primary Exchange Carrier
Primary Exchange Carrier
Remote Switching Modules/Systems 2-74
Return Loss 2-74
Registered Equipment 2-74
Signal Transfer Doint (STD) 274
Signal Hansler Fond 275
Service Access Code 2-75
Service Switching Point (SSP)
Serving wire Center
Return Loss2-74Registered Equipment2-74Signal Transfer Point (STP)2-74Service Access Code2-75Service Switching Point (SSP)2-75Serving Wire Center2-75Seven Digit Manual Test Line2-75Shortage of Facilities or Equipment2-75Short Circuit Test Line2-75Signal-To-C-Notched Noise Ratio2-75Signaling Point (SP)2-76Signaling Point of Interface (SPOI)2-76Signaling System 7 (SS7)2-76Signaling Return Loss2-76Signaling Return Loss2-76Signaling Return Loss2-76Study Area2-76Study Area2-76
Shortage of Facilities or Equipment
Short Circuit Test Line
Signal-To-C-Notched Noise Ratio
Signaling Point (SP)
Signaling Point of Interface (SPOI)
Signaling System 7 (SS7)
Signaling Transfer Point (STP)
Signal Transfer Point (STP) Port
Signaling Return Loss 2-76
Special Order 2-76
Special order 2.76
Study Area 2-77
Subtrading End Office of an Access Tandom 276
Standard P VC2-76Study Area2-77Subtending End Office of an Access Tandem2-76Super Intermediate Hub2-76Synchronous Digital Hierarchy2-77Synchronous Optical Network (SONET)2-77Synchronous Transfer Module (STM)2-77Synchronous Transfer Module (STS)2-77
Super Interinediate Hub
Synchronous Digital Hierarchy.
Synchronous Optical Network (SONE1)
Synchronous Test Line
Synchronous Transfer Module (STM)
Synchronous Transport Signal (STS)
Tandem Switched Transport
Terminating Direction
Terminus Hub
Throughput
Toll Free Database Access Service
Toll VoIP-PSTN Traffic 2-77 1
Throughput.2-77.1Toll Free Database Access Service.2-77.1Toll VoIP-PSTN Traffic2-77.1Transmission Measuring (105 Type) Test Line/Responder.2-77.1
Turisinission Measuring (105 Type) Test EnterResponder

Certain material currently found on this page previously appeared on 11th Revised Page 0-7.

Transmittal No. 238

Effective: July 1, 2021

### TABLE OF CONTENTS (Cont'd)

### 2. <u>GENERAL REGULATIONS</u> (Cont'd )

### Page No.

### 2.6 <u>Definitions</u> (Cont'd)

Transmission Path	
Trunk	
Trunk Group	
Trunk Side Connection	
Two-Wire to Four-Wire Conversion	
Unlisted Number	
Upstream	
V and H Coordinates Method	
Voice-Data DSL Access Service	
WATS Serving Office	
Wireless Switching Center Wire Center	
Wire Center	

(T) (N) (T) (T)

3.

#### ACCESS SERVICE

### TABLE OF CONTENTS (Cont'd)

# Page No.

(T)

(T)

<u>FEDE</u> AND	RAL UN	<u>NIVERSAL SERVICE CHARGE, ISDN LINE PORTS, DS1 LINE PORT</u> <u>MER BROADBAND-ONLY LOOP CHARGE</u>
3.1		al Description
3.2	<u>Limita</u>	<u>ations</u>
	3.2.1 3.2.2 3.2.3	Exclusions3-2Access Groups3-2WATS Access Lines3-2
3.3	<u>Under</u>	taking of the Telephone Company
	3.3.1 3.3.2	Provision of Service
3.4	<u>Obliga</u>	ations of the Customer
	3.4.1 3.4.2	Switched Access Service Requirement
3.5	Deterr	nination of Usage Subject to Carrier Common Line Access Charges
	3.5.1 3.5.2 3.5.3	Determination of Jurisdiction3-4Cases Involving Usage Recording By the Customer3-4Local Exchange Access and the Enhanced Services Exemption3-5

### TABLE OF CONTENTS (Cont'd)

### Page No.

(T) (T)

#### 

-5
-6
-7
-8
-

3.8	Rate Regulations	3-20	
	<ul><li>3.8.1 Billing of Charges</li><li>3.8.2 Measuring and Recording of Call Detail</li></ul>	3-20 3-20	
	<ul><li>3.8.3 Unmeasured Feature Group A and B Usage</li><li>3.8.4 Percent Interstate Use (PIU)</li></ul>	3-21 3-21	
	3.8.5 Determination of Premium and Non-Premium Charges	3-22	
3.9	Federal Universal Service Charge	3-25	
	3.9.1 Rate Application	3-25	
3.10	ISDN Line Ports	3-26	(N)
	3.10.1 Rate Application	3-26	(N)
3.11	DS1 Line Port	3-26	(N)
	3.11.1 Rate Application	3-26	(N)
3.12	Consumer Broadband-Only Loop Charge	3-27	(N)
	3.12.1 Rate Application	3-27	(N)

### ACCESS SERVICE

# TABLE OF CONTENTS (Cont'd)

4. <u>END</u>	USER ACCESS SERVICE
4.1	General Description
4.2	Limitations
4.3	Undertaking of the Telephone Company
4.4	Obligations of Radio Common Carriers
4.5	Payment Arrangements and Credit Allowances
	4.5.1Minimum Period4-24.5.2Cancellation of Orders4-24.5.3Changes to Orders4-24.5.4Allowance for Interruptions4-24.5.5Temporary Suspension of Service4-24.5.6Proration of Charges4-2
4.6	Rate Regulations4-34.6.1Who Is Billed4-34.6.2Multiparty Service4-34.6.3Pay Telephone Service4-34.6.4Business Services4-34.6.5Radio Common Carriers4-64.6.6Remote Call Forwarding4-64.6.7Residence Services4-74.6.8Integrated Services Digital Network (ISDN) Services4-74.6.9DS1 Channel Service4-8

(N)

#### ACCESS SERVICE

# TABLE OF CONTENTS (Cont'd)

5.1	General	
	5.1.1 Service l	Installation
	5.1.2 Expedite	d Orders 5-
	5.1.3 Selection	n of Facilities for Access Orders
5.2	Ordering Require	<u>ements</u>
	5.2.1 Switched	Access Service
	5.2.2 Special A	Access Service
	5.2.3 ŴATS o	or WATS-type Service 5-1
	5.2.4 Mixed U	se Facilities - Switched and Special Access
		neous Services
	5.2.6 Frame R	elay Access Service
	5.2.7 Internet	Protocol Gateway Access Service (IPG)
		Transport Service (ETS) 5-14.
5.3	Access Orders	for Services Provided by More Than One
	Telephone Cor	<u>npany</u>
	5.3.1 Non Mee	et Point Billing Ordering 5-1
	5.3.2 Meet Por	int Billing Ordering
5.4	Charges Associa	ted with Access Ordering 5-1
	5.4.1 Access (	Order Charge 5-1
	5.4.2 Miscella	neous Service Order Charge 5-1
	5.4.3 Access (	Order Change Charges
5.5	Minimum Period	ls and Cancellations
	5.5.1 Minimur	n Periods
	5.5.2 Develop	ment of Minimum Period Charges 5-2
	5.5.3 Cancella	tion of an Access Order
		ancellation Charge

(N)

6

Page No.

#### **ACCESS SERVICE**

# TABLE OF CONTENTS (Cont'd)

<u>SWIT</u>	CHED A	ACCESS SERVICE
6.1	Genera	<u>al</u>
	6.1.1	Description and Provision of Switched Access Service
	6.1.2	Arrangements
	6.1.2	Ordering Options and Conditions
	6.1.3	Rate Categories
	6.1.4	Special Facilities Routing
	0.1.5	Design Layout Report
6.2	Under	taking of the Telephone Company
	6.2.1	Network Management
	6.2.2	Transmission Specifications
	6.2.3	Provision of Service Performance Data
	6.2.4	Testing
	6.2.5	Determination of Number of Transmission Paths
	6.2.6	Trunk Group Measurement Reports
	0.2.0	
6.3	Obliga	tions of the Customer
	6.3.1	Report Requirements
	6.3.2	Trunk Group Measurement Reports
	6.3.3	Supervisory Signaling
	6.3.4	Short Duration Mass Calling Requirements

# TABLE OF CONTENTS (Cont'd)

# Page No.

### 6. <u>SWITCHED ACCESS SERVICE</u> (Cont'd)

6.4	<u>Rate R</u>	Regulations	30
	6.4.1	Description and Application of Rates and Charges	30
	6.4.2	Minimum Monthly Charge	
	6.4.3	Change of Switched Access Service Arrangements	46
	6.4.4	Moves	47
	6.4.5	Local Information Delivery Services	47
	6.4.6	Mileage Measurement	48
	6.4.7	Mixed Use 6-4	
	6.4.8	Message Unit Credit for Feature Group A 6-5	53
	6.4.9	Application of Rates for Feature Group A Extension Service	54
6.5	Descri	ption and Provision of Feature Group A (FGA)6-5	55
	6.5.1	Description	55
	6.5.2	Optional Features	
	6.5.3	Optional Features Provided in Local Tariffs	
	6.5.4	Measuring Access Minutes	
	6.5.5	Testing Capabilities	55
6.6	Descri	ption and Provision of Feature Group B (FGB)	56
	6.6.1	Description	56
	6.6.2	Optional Features	70
	6.6.3	Design and Traffic Routing	
	6.6.4	Measuring Access Minutes	
	6.6.5	Testing Capabilities	77

# TABLE OF CONTENTS (Cont'd)

Page No.

### 6. <u>SWITCHED ACCESS SERVICE</u> (Cont'd)

6.7	Descrip	otion and Provision of Feature Group C (FGC)	5-78
	6.7.1 6.7.2 6.7.3 6.7.4 6.7.5 6.7.6	Description	5-83 5-86 5-87 5-91
6.8	Descrip	otion and Provision of Feature Group D (FGD)	5-94
	$\begin{array}{c} 6.8.1 \\ 6.8.2 \\ 6.8.3 \\ 6.8.4 \\ 6.8.5 \\ 6.8.6 \\ 6.8.7 \end{array}$	Description	5-99 -101 -101 -104 -106
6.9	Charge	able and Nonchargeable Optional Features6-	·108
	6.9.1 6.9.2 6.9.3	Common Switching Nonchargeable Optional Features	-124
6.10	<u>Databa</u>	se Services	·131

#### ACCESS SERVICE

# TABLE OF CONTENTS (Cont'd)

7.	<u>SPECL</u>	<u>L ACCESS SERVICE</u>
	7.1	<u>General</u>
		1.1Channel Types7-11.2Service Descriptions7-41.3Service Configurations7-6.11.4Alternate Use7-111.5Special Facilities Routing7-111.6Design Layout Report7-111.7Acceptance Testing7-121.8Ordering Options and Conditions7-12
	7.2	Rate Regulations
		2.1Rate Categories7-132.2Types of Rates and Charges7-162.3Moves7-202.4Minimum Periods7-212.5Mileage Measurement7-222.6Facility Hubs7-232.7Mixed Use7-262.8High Capacity Optional Rate Plans7-27.22.9Other Optional Rate Plans7-34.1
	7.3	Surcharge For Special Access Service
		7.3.1General

(T)

### TABLE OF CONTENTS (Cont'd)

Page No.

### 7. <u>SPECIAL ACCESS SERVICE</u> (Cont'd)

7.4	Metallic Service	
	7.4.1 7.4.2 7.4.3	Basic Channel Description
7.5	Telegra	aph Grade Service
	7.5.1 7.5.2 7.5.3	Basic Channel Description
7.6	Voice	Grade Service
	7.6.1 7.6.2 7.6.3	Basic Channel Description
7.7	Program	m Audio Service
	7.7.1 7.7.2 7.7.3	Basic Channel Description
7.8	Video	<u>Service</u>
	7.8.1 7.8.2	Basic Channel Description

Effective: September 1, 1993

# TABLE OF CONTENTS (Cont'd)

Page No.

### 7. <u>SPECIAL ACCESS SERVICE</u> (Cont'd)

7.9	<u>Digital</u>	igital Data Service		
	7.9.1 7.9.2 7.9.3	Basic Channel Description		
7.10	<u>High C</u>	Papacity Service		
		Basic Channel Description		
7.11	Synchr	onous Optical Channel Service		
	7.11.2	Basic Channel Description		
7.12	<u>Digital</u>	Access Cross Connect Service		
	7.12.1 7.12.2	Service Description		
7.13	Individ	ual Case Filings		

(T)

### ACCESS SERVICE

# TABLE OF CONTENTS (Cont'd)

8.	DIGIT	L SUBSCRIBER LINE ACCESS SERVICES
	8.1	Asymmetric Digital Subscriber Line Access Service
		8.1.1General
		8.1.5 Rate Regulations
	0.2	1
	8.2	Reserved for Future Use
	8.3	DSL Access Services Wholesale Rate Plan
		8.3.1       General
	8.4	DSL Access Services Wholesale Pricing Plan
		8.4.1         General
9.	<u>RESER</u>	VED FOR FUTURE USE

(N) | (N)

10.

Page No.

### ACCESS SERVICE

### TABLE OF CONTENTS (Cont'd)

### 10.1 10.2 10.3 10.4 10.5 10.6

11.	<u>SPEC</u>	IAL FACILITIES ROUTING OF ACCESS SERVICES	
	11.1	Description	
		11.1.1 Diversity 11.1.2 Avoidance	
		<ul><li>11.1.2 Avoidance</li><li>11.1.3 Diversity and Avoidance Combined</li><li>11.1.4 Cable-Only Facilities</li></ul>	
		11.1.4 Cable-Only Facilities	
12.	SPEC	TAL CONSTRUCTION	

# TABLE OF CONTENTS (Cont'd)

# Page No.

		ENGINEERING, ADDITIONAL LABOR AND EOUS SERVICES	13-1
13.1	Additiona	al Engineering	
13.2	Additiona	al Labor	13-2
	13.2.2 C 13.2.3 S 13.2.4 T	Overtime Installation Overtime Repair Stand by Cesting and Maintenance with Other Telephone Companies Other Labor	
13.3	Miscellar	neous Services	13-3
	13.3.2 N 13.3.3 T	Testing Services Maintenance of Service Telecommunications Service Priority Miscellaneous Equipment	13-10 13-10
13.4	Presubsci	ription	13-13
13.5			
13.6	<u>Unauthor</u>	ized Primary Interexchange Carrier (PIC) Change	13-18
13.7			
13.8	Blocking	Service	13-19
		nternational Blocking Service 00 Blocking Service	
13.9	<u>Billing N</u>	ame and Address Service	13-21
	13.9.1	General Description	
	13.9.2	Undertaking of the Telephone Company	13-21.1
	13.9.3	Obligations of the Customer	13-22
	13.9.4	Rate Regulations	13-22
13.10	Originatio	ng Line Screening (OLS) Service	13-23
13.11	Noncharg	geable Confirmation Services	13-23
	13.11.1	Billed Number Screening (BNS)	13-23
	13.11.2	Originating Line Screening (OLS)	13-23
13.12	<u>Coin Sup</u>	ervision Additive Service	13-23

#### ACCESS SERVICE

# TABLE OF CONTENTS (Cont'd)

	13.13	Central Office Blocking Service
	13.14	Flexible Automatic Number Identification Service
	13.15	Local Number Portability
		13.15.1 LNP End User Service       13-26         13.15.2 LNP Query Service       13-28
	13.16	Access Recovery Charge (ARC)
14.	RESER	<u>EVED FOR FUTURE USE</u>
15.	ACCES	SS SERVICE INTERFACES AND TRANSMISSION SPECIFICATIONS
	15.1	Switched Access Service
		15.1.1Local Transport Interface Groups15-115.1.2Standard Transmission Specifications15-1115.1.3Data Transmission Parameters15-20
	15.2	Special Access Service
		15.2.1Network Channel (NC) Codes15-2715.2.2Network Channel Interface (NCI) Codes15-36
16.	<u>PUBLI</u>	<u>C PACKET DATA NETWORK</u> 16-1
	16.1	Frame Relay Service
		16.1.1       General
	16.2	Asymmetrical Digital Subscriber Line (ADSL) Service 16-12
		16.2.1General Description16-1216.2.2Rate Regulations16-1516.2.3ADSL Service Discount Pricing Arrangement16-20.1
	16.3	Symmetrical Digital Subscriber Line (SDSL) Service
		16.3.1       General

### ACCESS SERVICE

# TABLE OF CONTENTS (Cont'd)

<u>PUBL</u>	IC PACKET DATA NETWORK (Cont'd)16-	1
16.4	Ethernet Transport Service (ETS)	7
	16.4.1 General	
	16.4.2 Service Description	.1
	16.4.3 Obligations of the Customer 16-2	8
	16.4.4 Rate Regulations	9
	16.4.5 ETS Term Discount Plan	3
	16.4.6 ETS Port Term Discount Plan	2
16.5	Metro Ethernet Service (Metro Ethernet)	1
	16.5.1 General Description	-1
	16.5.2 Typical Arrangements	
	16.5.3 Rate Regulations	
16.6	High Speed Internet (HSI) Access Service	1
	16.6.1 General Description	1
	16.6.2 Rate Regulations	
16.7	Asynchronous Transfer Mode Cell Relay Access Service (ATM-CRS) 16-6	1
	16.7.1 General	1
	16.7.2 Service Description	.1
	16.7.3 Obligations of the Customer 16-6	2
	16.7.4 Rate Regulations 16-6	2
16.8	Stand-Alone Broadband Network Transport (SABNT)	9
	16.8.1 General	9
	16.8.2 Regulations	2
16.9	Internet Protocol Gateway Access Service	3
	16.9.1 General	
	16.9.2 Service Description	3
	16.9.3 Obligations of the Customer	
	16.9.4 Rate Regulations	6
16.10	Optical Network Transport Service 16-11	1
	16.10.1 General	1
	16.10.2 Service Description	1
	16-10.3 Obligations of the Customer	2
	16-10.4 Rate Regulations	3

Transmittal No. 231

(Ŋ)

(N)

(D)

### ACCESS SERVICE

### TABLE OF CONTENTS (Cont'd)

#### 

(D)

### ACCESS SERVICE

# TABLE OF CONTENTS (Cont'd)

(D)

#### ACCESS SERVICE

# TABLE OF CONTENTS (Cont'd)

17.	RATES	AND CHARGES - General	7
	17.1	Common Line Access Service - Atlantic Telephone Membership Corporation 17-77	7
		17.1.1 Carrier Common Line Access Service	
		17.1.2 End User Access Service	
		17.1.3 Lifeline Assistance and Universal Service Fund Charges 17-77	7
	17.2	Switched Access Service - Atlantic Telephone Membership Corporation	8
		17.2.1 Nonrecurring Charges	8
		17.2.2 Local Transport	9
		17.2.3 End Office	
		17.2.4 Reserved for Future Use	
		17.2.5 Assumed Minutes of Use	4
	17.3	Special Access Service - Atlantic Telephone Membership Corporation 17-85	5
		17.3.1 Surcharge for Special Access Service	5
		17.3.2 Reserved For Future Use	6
		17.3.3 Reserved For Future Use	7
		17.3.4 Voice Grade Service	8
		17.3.5 Reserved For Future Use	2
		17.3.6 Reserved For Future Use	4
		17.3.7 Digital Data Service	5
		17.3.8 High Capacity Service	7
		17.3.9 Individual Case Filings	0
	17.4	Other Services - Atlantic Telephone Membership Corporation	1
		17.4.1 Access Ordering	1
		17.4.2 Additional Engineering	2
		17.4.3 Additional Labor	3
		17.4.4 Miscellaneous Services	5
		17.4.5 Special Federal Government Access Services	0
		17.4.6 Special Facilities Routing of Access Services	
		17.4.7 Specialized Service or Arrangements	2
		17.4.8 Public Packet Data Network	1

# TABLE OF CONTENTS (Cont'd)

Page No.

(D)

 $(\mathbf{D})$ 

Issued: November 24, 2004

### ACCESS SERVICE

# TABLE OF CONTENTS (Cont'd)

17.	RATE	<u>S AND CHARGES</u> - General 17-147
	17.1	Common Line Access Service - Farmers Telephone Cooperative, Inc 17-147
		17.1.1Carrier Common Line Access Service
	17.2	Switched Access Service - Farmers Telephone Cooperative, Inc
	17.2	<u>Switched / Recess Bervice</u> - Furners Folephone Cooperative, inc
		17.2.1       Nonrecurring Charges       17-148         17.2.2       Local Transport       17-149
		17.2.3 End Office
		17.2.4 Reserved for Future Use
		17.2.5 Assumed Minutes of Use 17-153
	17.3	Special Access Service - Farmers Telephone Cooperative, Inc 17-154
		17.3.1Surcharge for Special Access Service
		17.3.3 Reserved For Future Use
		17.3.4 Voice Grade Service
		17.3.5 Reserved For Future Use
		17.3.6 Reserved For Future Use
		17.3.7 Digital Data Service
		17.3.8 High Capacity Service 17-166
		17.3.9 Individual Case Filings 17-169
		17.3.10 Synchronous Optical Channel Service
	17.4	Other Services - Farmers Telephone Cooperative, Inc
		17.4.1 Access Ordering
		17.4.2 Additional Engineering
		17.4.3 Additional Labor
		17.4.4 Miscellaneous Services
		17.4.5 Special Federal Government Access Services
		17.4.6 Special Facilities Routing of Access Services
		17.4.7 Specialized Service or Arrangements
		17.4.8 Public Packet Data Network

#### ACCESS SERVICE

### TABLE OF CONTENTS (Cont'd)

<u>RATE</u>	<u>S AND CHARGES</u> - General	
17.1	Common Line Access Service – Hargray Telephone Company, LLC 17-182	(T)
	<ul> <li>17.1.1 Carrier Common Line Access Service</li></ul>	
17.2	Switched Access Service - Hargray Telephone Company, LLC 17-183	(T)
	17.2.1       Nonrecurring Charges       17-183         17.2.2       Local Transport       17-184         17.2.3       End Office       17-186         17.2.4       Reserved for Future Use       17-187         17.2.5       Assumed Minutes of Use       17-188	
17.3	Special Access Service - Hargray Telephone Company, LLC 17-189	(T)
	17.3.1Surcharge for Special Access Service.17-18917.3.2Metallic Service17-19017.3.3Telegraph Grade Service17-19117.3.4Voice Grade Service17-19217.3.5Program Audio Service17-19617.3.6Video Service17-19817.3.7Digital Data Service17-19917.3.8High Capacity Service17-20117.3.9Individual Case Filings17-20417.3.10Synchronous Optical Channel Service17-20417.3.11Special Access Service Term and Monthly Minimum Payment17-204.1Discount (MMPD) Plan17-204.1	
17.4	Other Services - Hargray Telephone Company, LLC 17-205	(T)
	17.4.1Access Ordering.17-20517.4.2Additional Engineering.17-20617.4.3Additional Labor.17-20717.4.4Miscellaneous Services.17-20917.4.5Special Federal Government Access Services.17-21417.4.6Special Facilities Routing of Access Services.17-21517.4.7Specialized Service or Arrangements17-21617.4.8Public Packet Data Network17-216.1	

### ACCESS SERVICE

# TABLE OF CONTENTS (Cont'd)

17. <u>RATES AND CHARGES</u> - General		
	17.1	Common Line Access Service-Horry Telephone Cooperative, Inc 17-217
		17.1.1 Carrier Common Line Access Service
		17.1.2 End User Access Service 17-217
		17.1.3 Lifeline Assistance and Universal Service Fund Charges 17-217
	17.2	Switched Access Service - Horry Telephone Cooperative, Inc
		17.2.1 Nonrecurring Charges
		17.2.2 Local Transport
		17.2.3 End Office
		17.2.4 Reserved for Future Use
		17.2.5 Assumed Minutes of Use
	17.3	Special Access Service - Horry Telephone Cooperative, Inc
		17.3.1 Surcharge for Special Access Service
		17.3.2 Reserved For Future Use
		17.3.3 Reserved For Future Use
		17.3.4 Voice Grade Service
		17.3.5 Reserved For Future Use
		17.3.6 Reserved For Future Use
		17.3.7 Digital Data Service
		17.3.8 High Capacity Service
		17.3.9 Individual Case Filings
		17.3.10 Synchronous Optical Channel Service
	17.4	Other Services - Horry Telephone Cooperative, Inc 17-240
		17.4.1 Access Ordering
		17.4.2 Additional Engineering
		17.4.3 Additional Labor
		17.4.4 Miscellaneous Services
		17.4.5 Special Federal Government Access Services
		17.4.6 Special Facilities Routing of Access Services
		17.4.7 Specialized Service or Arrangements
		17.4.8 Public Packet Data Network

### ACCESS SERVICE

### TABLE OF CONTENTS (Cont'd)

RATE	ES AND CHARGES - General	17-252
17.1	Common Line Access Service-Millington Telephone Company, Inc.	
	d/b/a Ritter Communications	17-252
	17.1.1 Carrier Common Line Access Service	17-252
	17.1.2 End User Access Service	17-252
	17.1.3 Lifeline Assistance and Universal Service Fund Charges	17-252
17.2	Switched Access Service - Millington Telephone Company, Inc.	
	d/b/aRitter Communications.	17-253
	17.2.1 Nonrecurring Charges	
	17.2.2 Local Transport	17-254
	17.2.3 End Office.	
	17.2.4 Reserved for Future Use	
	17.2.5 Assumed Minutes of Use	
17.3	Special Access Service - Millington Telephone Company, Inc.	
	d/b/a Ritter Communications	17-259
	17.3.1 Surcharge for Special Access Service	17-259
	17.3.2 Reserved For Future Use	17-260
	17.3.3 Reserved For Future Use	
	17.3.4 Voice Grade Service	17-262
	17.3.5 Reserved For Future Use	
	17.3.6 Reserved For Future Use	
	17.3.7 Digital Data Service	17-269
	17.3.8 High Capacity Service	17-271
	17.3.9 Individual Case Filings	17-274
	17.3.10 Reserved For Future Use	17-274
17.4	Other Services - Millington Telephone Company, Inc.	
	d/b/a Ritter Communications	17-275
	17.4.1 Access Ordering	17-275
	17.4.2 Additional Engineering	
	17.4.3 Additional Labor	
	17.4.4 Miscellaneous Services	
	17.4.5 Special Federal Government Access Services	
	17.4.6 Special Facilities Routing of Access Services	
	17.4.7 Specialized Service or Arrangements	
	17.4.8 Public Packet Data Network	17-286.1

Transmittal No. 221

(C)

#### ACCESS SERVICE

### TABLE OF CONTENTS (Cont'd)

17.	RATES	S AND CHARGES - General	7
	17.1	Common Line Access Service - Mt. Horeb Telephone Company 17-28	7
		17.1.1 End User Access Service 17-28	7
		17.1.2 ISDN Line and DS1 Line Port Charges	7
		17.1.3 Federal Universal Service Charges	
		17.1.4 Consumer Broadband-Only Loop (CBOL) Charge 17-28	7
	17.2	Switched Access Service - Mt. Horeb Telephone Company 17-28	8
		17.2.1 Nonrecurring Charges	8
		17.2.2 Local Transport	
		17.2.3 End Office	
		17.2.4 Reserved for Future Use	
		17.2.5 Assumed Minutes of Use	
	17.3	Special Access Service - Mt. Horeb Telephone Company 17-29	4
		17.3.1 Surcharge for Special Access Service	4
		17.3.2 Reserved For Future Use	5
		17.3.3 Reserved For Future Use	6
		17.3.4 Voice Grade Service	
		17.3.5 Reserved For Future Use	
		17.3.6 Reserved For Future Use	
		17.3.7 Digital Data Service	
		17.3.8 High Capacity Service	
		17.3.9 Individual Case Filings	9
	17.4	Other Services - Mt. Horeb Telephone Company	0
	1/.4	<u>Other Services</u> - Mit. Horeb Telephone Company	U
		17.4.1 Access Ordering 17-31	0
		17.4.2 Additional Engineering	
		17.4.3 Additional Labor	
		17.4.4 Miscellaneous Services	
		17.4.5 Special Federal Government Access Services 17-31	
		17.4.6 Special Facilities Routing of Access Services 17-32	
		17.4.7 Specialized Service or Arrangements 17-32	1

(D)

(D)

# TABLE OF CONTENTS (Cont'd)

Page No.

(D)

 $(\mathbb{D})$ 

Transmittal No. 152

Effective: July 1, 2010

# TABLE OF CONTENTS (Cont'd)





### ACCESS SERVICE

# TABLE OF CONTENTS (Cont'd)

7. <u>RATE</u>	ES AND CHARGES - General	17-394	
17.1	Common Line Access Service - Comporium, Inc.	17-394	(T)
	17.1.1 Carrier Common Line Access Service	17-394	
	17.1.2 End User Access Service		
	17.1.3 Lifeline Assistance and Universal Service Fund Charges		
17.2	Switched Access Service - Comporium, Inc	17-395	(T)
	17.2.1 Nonrecurring Charges	17-395	
	17.2.2 Local Transport		
	17.2.3 End Office.		
	17.2.4 Reserved for Future Use		
	17.2.5 Assumed Minutes of Use		
17.3	Special Access Service - Comporium, Inc	17-400	(T)
	17.3.1 Surcharge for Special Access Service	17-400	
	17.3.2 Metallic Service		
	17.3.3 Telegraph Grade Service	17-402	
	17.3.4 Voice Grade Service		
	17.3.5 Program Audio Service		
	17.3.6 Video Service	17-409	
	17.3.7 Digital Data Service		
	17.3.8 High Capacity Service		
	17.3.9 Individual Case Filings		
	17.3.10 Synchronous Optical Channel Service	17-415.1	
17.4	Other Services - Comporium, Inc.	17-416	(T)
	17.4.1 Access Ordering	17-416	
	17.4.2 Additional Engineering		
	17.4.3 Additional Labor	17-418	
	17.4.4 Miscellaneous Services		
	17.4.5 Special Federal Government Access Services		
	17.4.6 Special Facilities Routing of Access Services	17-426	
	17.4.7 Specialized Service or Arrangements		
	17.4.8 Public Packet Data Network		

Transmittal No. 177

Effective: January 1, 2014

### ACCESS SERVICE

# TABLE OF CONTENTS (Cont'd)

17.	RATES	S AND C	<u>CHARGES</u> - General
	17.1	Commo	on Line Access Service - Lancaster Telephone Company 17-428
			Carrier Common Line Access Service
		17.1.2	End User Access Service
		17.1.3	Lifeline Assistance and Universal Service Fund Charges 17-428
	17.2	Switche	ed Access Service - Lancaster Telephone Company 17-429
		17.2.1	Nonrecurring Charges
			Local Transport
			End Office
		17.2.4	Reserved for Future Use
		17.2.5	Assumed Minutes of Use
	17.3	<u>Special</u>	Access Service - Lancaster Telephone Company 17-434
		17.3.1	Surcharge for Special Access Service
			Metallic Service
			Telegraph Grade Service
		17.3.4	Voice Grade Service
			Program Audio Service
			Video Service
			Digital Data Service
		17.3.8	High Capacity Service 17-446
		17.3.9	Individual Case Filings
	17.4	Other S	ervices - Lancaster Telephone Company 17-450
		17.4.1	Access Ordering
		17.4.2	Additional Engineering
			Additional Labor
			Miscellaneous Services
		17.4.5	Special Federal Government Access Services
		17.4.6	Special Facilities Routing of Access Services
			Specialized Service or Arrangements
			Public Packet Data Network

(N)

### ACCESS SERVICE

# TABLE OF CONTENTS (Cont'd)

17.	RATES	S AND C	CHARGES - General 17-462
	17.1	Commo	on Line Access Service - Fort Mill Telephone Company 17-462
		1711	Carrier Common Line Access Service
			End User Access Service
			Lifeline Assistance and Universal Service Fund Charges
	17.2	Switche	ed Access Service - Fort Mill Telephone Company 17-463
		17.2.1	Nonrecurring Charges
			Local Transport
		17.2.3	End Office
		17.2.4	Reserved for Future Use
		17.2.5	Assumed Minutes of Use
	17.3	<u>Special</u>	Access Service - Fort Mill Telephone Company 17-468
		17.3.1	Surcharge for Special Access Service
		17.3.2	Metallic Service
		17.3.3	Telegraph Grade Service
		17.3.4	Voice Grade Service
		17.3.5	Program Audio Service
			Video Service
			Digital Data Service
			High Capacity Service 17-480
	17.4	Other S	Services - Fort Mill Telephone Company 17-484
		17.4.1	Access Ordering
		17.4.2	
		17.4.3	Additional Labor
		17.4.4	Miscellaneous Services
		17.4.5	Special Federal Government Access Services
		17.4.6	
		17.4.7	Specialized Service or Arrangements
			Public Packet Data Network

#### ACCESS SERVICE

### TABLE OF CONTENTS (Cont'd)

17.	RATE	S AND CHARGES - General	17-496
	17.1	<u>Common Line Access Service</u> - Home Telephone ILEC, LLC d/b/a Home Telecom	17-496
		<ul> <li>17.1.1 Carrier Common Line Access Service</li> <li>17.1.2 End User Access Service</li> <li>17.1.3 Lifeline Assistance and Universal Service Fund Charges</li> </ul>	17-496
	17.2	<u>Switched Access Service</u> - Home Telephone ILEC, LLC d/b/a Home Telecom	
		<ul> <li>17.2.1 Nonrecurring Charges</li></ul>	17-498 17-499 17-500
	17.3	<u>Special Access Service</u> - Home Telephone ILEC, LLC d/b/a Home Telecom	17-502
		<ul> <li>17.3.1 Surcharge for Special Access Service</li></ul>	17-503 17-504 17-505 17-509 17-511 17-512 17-514
	17.4	Other Services- Home Telephone ILEC, LLC d/b/a Home Telecom17.4.1Access Ordering17.4.2Additional Engineering17.4.3Additional Labor17.4.4Miscellaneous Services17.4.5Special Federal Government Access Services17.4.6Special Facilities Routing of Access Services17.4.7Specialized Service or Arrangements	17-518 17-519 17-520 17-522 17-527 17-528

(D)

Transmittal No. 241

Effective: January 1, 2022

# TABLE OF CONTENTS (Cont'd)

Page No.

(D)

(D)

Transmittal No. 146

Effective: July 1, 2009

# TABLE OF CONTENTS (Cont'd)

Page No.

(D)

(₺)

### TABLE OF CONTENTS (Cont'd)

		Page No	<u>.</u>
17.	RATE	<u>S AND CHARGES</u> - General 17-598	
	17.1	Common Line Access Service - Bluffton Telephone Company, LLC 17-598	(T)
		17.1.1 End User Access Service	
		17.1.2 Federal Universal Service Charge (FUSC) 17-598.1	
	17.2	Switched Access Service - Bluffton Telephone Company, LLC 17-599	(T)
		17.2.1 Nonrecurring Charges	1
		17.2.2 Local Transport	
		17.2.3 End Office	
		17.2.4 Reserved for Future Use 17-604	
		17.2.5 Assumed Minutes of Use	
	17.3	Special Access Service - Bluffton Telephone Company, LLC 17-606	(T)
		17.3.1 Surcharge for Special Access Service	I
		17.3.2 Metallic Service	
		17.3.3 Telegraph Grade Service	
		17.3.4 Voice Grade Service	1
		17.3.5 Program Audio Service 17-613	
		17.3.6 Video Service 17-615	
		17.3.7 Digital Data Service	
		17.3.8 High Capacity Service 17-618	
		17.3.9 Individual Case Filings 17-621	
		17.3.10 Synchronous Optical Channel Service 17-621	
		17.3.11 Special Access Service Term and Monthly Minimum Payment Discount	
		(MMPD) Plan	
	17.4	Other Services - Bluffton Telephone Company, LLC 17-622	(T)
		17.4.1 Access Ordering 17-622	
		17.4.2 Additional Engineering 17-623	
		17.4.3 Additional Labor	
		17.4.4 Miscellaneous Services	
		17.4.5 Special Federal Government Access Services	
		17.4.6 Special Facilities Routing of Access Services	
		17.4.7 Specialized Service or Arrangements	
		17.4.8 Public Packet Data Network	

#### ACCESS SERVICE

### TABLE OF CONTENTS (Cont'd)

17			(01
17.	RAIE	<u>S AND CHARGES</u> - General 17-	631
	17.1	Common Line Access Service, End User Port Charges and Federal	
		Universal Service Charge	(21 (
		– Knology of the Valley, Inc	631
		17.1.1 Carrier Common Line Access Service	631
		17.1.2 End User Access Service 17-	631
		17.1.3 Federal Universal Service Charge 17-63	31.1
		17.1.4 End User Port Charges	31.1
	17.2	Switched Access Service – Knology of the Valley, Inc	632 (
		17.2.1 Nonrecurring Charges	632
		17.2.2 Local Transport	
		17.2.3 End Office	
		17.2.4 Reserved for Future Use	
		17.2.5 Assumed Minutes of Use 17-	636
		17.2.6 Operator Transfer Service	
	17.3	Special Access Service – Knology of the Valley, Inc 17-	637 (
		17.3.1 Surcharge for Special Access Service	637
		17.3.2 Metallic Service	
		17.3.3 Telegraph Grade Service 17-	639
		17.3.4 Voice Grade Service	
		17.3.5 Program Audio Service	
		17.3.6 Video Service	645
		17.3.7 Digital Data Service	646
		17.3.8 High Capacity Service 17-	
		17.3.9 Individual Case Filings 17-	651
	17.4	Other Services – Knology of the Valley, Inc 17-	652 (*
		17.4.1 Access Ordering	652
		17.4.2 Additional Engineering	
		17.4.3 Additional Labor	
		17.4.4 Miscellaneous Services	
		17.4.5 Special Federal Government Access Services	
		17.4.6 Special Facilities Routing of Access Services	662
		17.4.7 Specialized Service or Arrangements 17-	663

### ACCESS SERVICE

### TABLE OF CONTENTS (Cont'd)

17.	RATES	S AND CHARGES - General	17-664
	17.1	<u>Common Line Access Service</u> – Smart City Telecommunications LLC d/b/a Smart City Telecom	17-664
		<ul> <li>17.1.1 Reserved</li> <li>17.1.2 End User Access Service</li> <li>17.1.3 Federal Universal Service Charge (FUSC)</li> </ul>	17-664
	17.2	<u>Switched Access Service</u> – Smart City Telecommunications LLC d/b/a Smart City Telecom	17-665
		<ul> <li>17.2.1 Nonrecurring Charges</li></ul>	17-667 17-669 17-671 17-671 17-672
	17.3	<u>Special Access Service</u> – Smart City Telecommunications LLC d/b/a Smart City Telecom	17-675
		<ul> <li>17.3.1 Surcharge for Special Access Service</li></ul>	17-675 17-676 17-677 17-682 17-684 17-685 17-687 17-690
	17.4	<u>Other Services</u> – Smart City Telecommunications LLC d/b/a Smart City Telecom	17-693
		<ul> <li>17.4.1 Access Ordering</li> <li>17.4.2 Additional Engineering</li> <li>17.4.3 Additional Labor</li> <li>17.4.4 Miscellaneous Services</li></ul>	17-694 17-695 17-697 17-702 17-703

Transmittal No. 123

(D) (D)

# TABLE OF CONTENTS (Cont'd)

Page No.

(D)

(**D**)

Transmittal No. 223

President 7852 Walker Drive, Greenbelt, Maryland 20770

### TABLE OF CONTENTS (Cont'd)

Page No.

17.	Ca Mt Ok	<u>AND CHARGES</u> - TDS Telecom Companies-Group A: nden Telephone & Telegraph Company, Inc. d/b/a TDS Telecom Vernon Telephone Company d/b/a TDS Telecom ahoma Communication Systems, LLC d/b/a TDS Telecom lico Telephone Company, IncTennessee d/b/a TDS Telecom	(C)
	17.1	Common Line Access Service - TDS Telecom Companies-Group A 17-751	
		17.1.1End User Access Service17-75117.1.2Federal Universal Service Charge (FUSC)17-751	
	17.2	Switched Access Service - TDS Telecom Companies-Group A 17-752	
		17.2.1       Nonrecurring Charges       17-752         17.2.2       Local Transport       17-753         17.2.3       End Office       17-756         17.2.4       Reserved for Future Use       17-757         17.2.5       Assumed Minutes of Use       17-758	
	17.3	Special Access Service - TDS Telecom Companies-Group A 17-759	
	17.4	17.3.1       Surcharge for Special Access Service.       17-759         17.3.2       Reserved For Future Use       17-760         17.3.3       Reserved For Future Use       17-761         17.3.4       Voice Grade Service       17-762         17.3.5       Reserved For Future Use       17-766         17.3.6       Reserved For Future Use       17-768         17.3.7       Digital Data Service.       17-769         17.3.8       High Capacity Service       17-771         17.3.9       Individual Case Filings       17-774         17.3.10       Synchronous Optical Channel Service.       17-775         Other Service.       TDS Talacem Companies Crown A       17-773	
	17.4	Other Services- TDS Telecom Companies-Group A	

### TABLE OF CONTENTS (Cont'd)

Page No.

17.	RATES	<u>S AND CHARGES</u> - Chesnee Telephone Company, Inc. d/b/a Chesnee Communications	2
	17.1	<u>Common Line Access Service</u> – Chesnee Telephone Company, Inc. d/b/a Chesnee Communications	2
		17.1.1End User Access Service17-80217.1.2Federal Universal Service Charge (FUSC)17-802	2
	17.2	Switched Access Service - Chesnee Telephone Company, Inc. d/b/a Chesnee Communications	3
		17.2.1       Nonrecurring Charges       17-802         17.2.2       Local Transport       17-804         17.2.3       End Office       17-807         17.2.4       Reserved for Future Use       17-808         17.2.5       Assumed Minutes of Use       17-809	4 7 3
	17.3	<u>Special Access Service</u> - Chesnee Telephone Company, Inc. d/b/a Chesnee Communications	)
		17.3.1Surcharge for Special Access Service.17-81017.3.2Reserved For Future Use17-81117.3.3Reserved For Future Use17-81217.3.4Voice Grade Service17-81217.3.5Reserved For Future Use17-81217.3.6Reserved For Future Use17-81217.3.7Digital Data Service17-82017.3.8High Capacity Service17-82217.3.9Individual Case Filings17-82617.3.10Synchronous Optical Channel Service.17-826	12379025
	17.4	Other Services - Chesnee Telephone Company, Inc. d/b/a Chesnee Communications	3
		17.4.1Access Ordering.17-82817.4.2Additional Engineering.17-74217.4.3Additional Labor.17-83017.4.4Miscellaneous Services.17-83217.4.5Special Federal Government Access Services17-83717.4.6Special Facilities Routing of Access Services17-83817.4.7Specialized Service or Arrangements17-83917.4.8Public Packet Data Network17-840	202789

17.

#### ACCESS SERVICE

### TABLE OF CONTENTS (Cont'd)

		<u>Page No.</u>
RATE	S AND CHARGES - Gearheart Communications Company, Inc.	
	d/b/a Coalfields Telephone Company	17-853
17.1	Common Line Access Service – Gearheart Communications Company, Inc.	
	d/b/a Coalfields Telephone Company	17-853
	17.1.1 End User Access Service	17-853
	17.1.2 Federal Universal Service Charge (FUSC)	17-853
17.2	Switched Access Service - Gearheart Communications Company, Inc.	
	d/b/a Coalfields Telephone Company	17-854
	17.2.1 Nonrecurring Charges	17-854
	17.2.2 Local Transport	17-855
	17.2.3 End Office.	17-858
	17.2.4 Reserved for Future Use	
	17.2.5 Assumed Minutes of Use	
17.3	Special Access Service - Gearheart Communications Company, Inc.	
	d/b/a Coalfields Telephone Company	17-861
	17.3.1 Surcharge for Special Access Service	17-861
	17.3.2 Reserved For Future Use	17-862
	17.3.3 Reserved For Future Use	
	17.3.4 Voice Grade Service	
	17.3.5 Reserved For Future Use	
	17.3.6 Reserved For Future Use	
	17.3.7 Digital Data Service	
	17.3.8 High Capacity Service	17-873
	17.3.9 Individual Case Filings	
	17.3.10 Reserved For Future Use	17-877
17.4	Other Services - Gearheart Communications Company, Inc.	
17.1	d/b/a Coalfields Telephone Company	17-879
	17.4.1 Access Ordering	17-879
	17.4.2 Additional Engineering	17-880
	17.4.3 Additional Labor	
	17.4.5 Additional Labor	
	17.4.4 Wiscentaleous Services	17_888
	17.4.5 Special Facilities Routing of Access Services	
	17.4.8 Public Packet Data Network	17-891

Transmittal No. 221

(C) (C)

(C) (C)

(C)

(C) (C)

(C) (C)

#### ACCESS SERVICE

### TABLE OF CONTENTS (Cont'd)

			_
17.	RATES	S AND CHARGES - Skyline Telephone Membership Corporation	4
	17.1	Common Line Access Service – Skyline Telephone Membership	
		Corporation 17-90	4
		17.1.1 End User Access Service	4
		17.1.2 Federal Universal Service Charge (FUSC)	4
	17.2	Switched Access Service - Skyline Telephone Membership Corporation	5
		17.2.1 Nonrecurring Charges	5
		17.2.1 Nonrecurring Charges	
		17.2.2 Eocal Hansport	
		17.2.3 End Office	
		17.2.4 Reserved for Future Use	
		17.2.5 Assumed Minutes of Use	1
	17.3	Special Access Service - Skyline Telephone Membership Corporation	2
		17.3.1 Surcharge for Special Access Service	2
		17.3.2 Reserved For Future Use	3
		17.3.3 Reserved For Future Use	
		17.3.4 Voice Grade Service	
		17.3.5 Reserved For Future Use	
		17.3.6 Reserved For Future Use	
		17.3.7 Digital Data Service	
		17.3.8 High Capacity Service	
		17.3.9 Individual Case Filings	
		17.3.10 Synchronous Optical Channel Service	8
			0
	17.4	Other Services - Skyline Telephone Membership Corporation	0
		17.4.1 Access Ordering	0
		17.4.2 Additional Engineering	1
		17.4.3 Additional Labor	
		17.4.4 Miscellaneous Services	
		17.4.5 Special Federal Government Access Services	
		17.4.6 Special Facilities Routing of Access Services	
		17.4.7 Specialized Service or Arrangements	
		17.4.8 Public Packet Data Network	

# TABLE OF CONTENTS (Cont'd)

Page No.

(D)

(D)

(N)

#### **ACCESS SERVICE**

# TABLE OF CONTENTS (Cont'd)

17.	RATES	S AND CHARGES - Citizens Telephone Company d/b/a Comporium	
		d/b/a Comporium Communications	17-1002
	171	Common Line Access Service Citizens Telenhone Commons d/k/a	
	17.1	<u>Common Line Access Service</u> – Citizens Telephone Company d/b/a Comporium Communications	17 1002
		Comportum Communications	17-1002
		17.1.1 End User Access Service	17-1002
		17.1.2 Federal Universal Service Charge (FUSC)	17-1002
	17.2	Switched Access Service - Citizens Telephone Company d/b/a Comporium	
	17.2	Communications	17-1003
		17.2.1 Nonrecurring Charges	17-1003
		17.2.2 Local Transport	17-1004
		17.2.3 End Office	17-1005
		17.2.4 Reserved for Future Use	17-1006
		17.2.5 Assumed Minutes of Use	17-1007
	15.0		
	17.3	Special Access Service - Citizens Telephone Company d/b/a Comporium	17 1000
		Communications	17-1008
		17.3.1 Surcharge for Special Access Service	17-1008
		17.3.2 Metallic Service	
		17.3.3 Telegraph Grade Service	
		17.3.4 Voice Grade Service	17-1011
		17.3.5 Program Audio Service	
		17.3.6 Video Service	
		17.3.7 Digital Data Service	17-1018
		17.3.8 High Capacity Service	17-1020
		17.3.9 Individual Case Filings	17-1023
	17.4	Other Services Citizens Telephone Company d/b/a Comparium	
	17.4	Other Services - Citizens Telephone Company d/b/a Comporium Communications	17 1024
			17-1024
		17.4.1 Access Ordering	17-1024
		17.4.2 Additional Engineering	
		17.4.3 Additional Labor	17-1026
		17.4.4 Miscellaneous Services	
		17.4.5 Special Federal Government Access Services	
		17.4.6 Special Facilities Routing of Access Services	
		17.4.7 Specialized Service or Arrangements	

(Ń)

### TABLE OF CONTENTS (Cont'd)

Page No.

(N)

17.	RATES	<u>S AND CHARGES</u> – TruVista Communications Companies: Chester Telephone Company d/b/a TruVista Communications Lockhart Telephone Company d/b/a TruVista Communications Ridgeway Telephone Company d/b/a TruVista Communications	17-1036
	17.1	Common Line Access Service – TruVista Communications Companies	17-1036
		<ul><li>17.1.1 End User Access Service</li><li>17.1.2 Federal Universal Service Charge (FUSC)</li></ul>	
	17.2	Switched Access Service - TruVista Communications Companies	17-1037
		<ul> <li>17.2.1 Nonrecurring Charges</li></ul>	17-1038 17-1041 17-1042
	17.3	Special Access Service - TruVista Communications Companies	17-1044
		<ul> <li>17.3.1 Surcharge for Special Access Service</li></ul>	17-1045 17-1046 17-1047 17-1051 17-1052 17-1053 17-1055 17-1058
	17.4	Other Services- TruVista Communications Companies17.4.1Access Ordering17.4.2Additional Engineering17.4.3Additional Labor17.4.4Miscellaneous Services17.4.5Special Federal Government Access Services17.4.6Special Facilities Routing of Access Services17.4.7Specialized Service or Arrangements	17-1061 17-1062 17-1063 17-1065 17-1070 17-1071

(N)

#### **ACCESS SERVICE**

# TABLE OF CONTENTS (Cont'd)

RATE	<u>S AND CHARGES</u> – Tri County Telephone Association, Inc 17-1073	(N)
17.1	Common Line Access Service – Tri County Telephone Association, Inc 17-1073	
	17.1.1 Reserved for Future Use	
	17.1.2 End User Access Service	
	17.1.3 Federal Universal Service Charge (FUSC)	
17.2	Switched Access Service - Tri County Telephone Association, Inc 17-1074	
	17.2.1 Nonrecurring Charges	
	17.2.2 Local Transport	
	17.2.3 End Office	
17.3	Special Access Service - Tri County Telephone Association, Inc 17-1081	
	17.3.1 Surcharge for Special Access Service	
	17.3.2 Reserved for Future Use	
	17.3.3 Reserved for Future Use	
	17.3.4 Voice Grade Service	
	17.3.5 Reserved for Future Use	
	17.3.6 Reserved for Future Use	
	17.3.7 Digital Data Service	
	17.3.8 High Capacity Service	
	17.3.9 Individual Case Filings	
17.4	Other Services - Tri County Telephone Association, Inc	
	17.4.1 Access Ordering	
	17.4.2 Additional Engineering	
	17.4.3 Additional Labor	
	17.4.4 Miscellaneous Services	
	17.4.5 Special Federal Government Access Services	
	17.4.6 Special Facilities Routing of Access Services	
	17.4.7 Specialized Service or Arrangements 17-1106	(N)

#### ACCESS SERVICE

### TABLE OF CONTENTS (Cont'd)

17.	RATES	S AND CHARGES –Livingston Telephone Company	17-1107	(Ŋ)
	17.1	Common Line Access Service, Federal Universal Service Charge, ISDN Line Ports and DS1 Line Port – Livingston Telephone Company	. 17-1107	
	17.2	Switched Access Service - Livingston Telephone Company	. 17-1108	
		<ul><li>17.2.1 Nonrecurring Charges</li><li>17.2.2 Local Transport</li><li>17.2.3 End Office</li></ul>	17-1109	
	17.3	Special Access Service - Livingston Telephone Company	17-1113	
		<ul> <li>17.3.1 Surcharge for Special Access Service</li></ul>	17-1114 17-1115 17-1116 17-1121 17-1123 17-1124 17-1126 17-1130 17-1130 17-1131	
	17.4	Other Services- Livingston Telephone Company17.4.1Access Ordering17.4.2Additional Engineering17.4.3Additional Labor17.4.4Miscellaneous Services17.4.5Special Federal Government Access Services17.4.6Special Facilities Routing of Access Services17.4.7Specialized Service or Arrangements17.4.8Public Packet Data Network	17-1133 17-1134 17-1135 17-1137 17-1144 17-1145 17-1146	(N)

Ń)

# TABLE OF CONTENTS (Cont'd)

Page No.

17.	Ar Ba Bh Bri Ce Hu Mi Mi Ne Qu Qu Sto Str Te	<u>S AND CHARGES</u> - TDS Telecom Companies-Group B: vig Telephone Company dger Telecom, LLC ue Ridge Telephone Company idge Water Telephone Company, LLC umphreys County Telephone Company-Concord d-Plains Telephone Company, LLC d-State Telephone Company lson-Ball Ground Telephone Company incy Telephone Company SAC 210338 incy Telephone Company SAC 220338 ockbridge & Sherwood Telephone Company asburg Telephone Company lico Telephone Company, Inc. TELCO, LLC	(C)
	17.1	Common Line Access Service - TDS Telecom Companies-Group B 17-1161	
		17.1.1End User Access Service17-116117.1.2Federal Universal Service Charge (FUSC)17-1161	
	17.2	Switched Access Service - TDS Telecom Companies-Group B 17-1162	
		17.2.1Nonrecurring Charges17-116217.2.2Local Transport-Arvig Telephone Company17-116317.2.2Local Transport-Badger Telecom, LLC17-116617.2.2Local Transport-Blue Ridge Telephone Company17-116917.2.2Local Transport-Bridge Water Telephone Company,17-117217.2.2Local Transport-Central State Telephone Company, LLC17-117517.2.2Local Transport-Central State Telephone Company, LLC17-117817.2.2Local Transport-Humphreys County Telephone Company, Concord17-118117.2.2Local Transport-Mid-Plains Telephone Company, LLC17-118117.2.2Local Transport-Mid-State Telephone Company, LLC17-118117.2.2Local Transport-Mid-State Telephone Company, LLC17-118117.2.2Local Transport-Mid-State Telephone Company17-118417.2.2Local Transport-Nelson-Ball Ground Telephone Company17-118717.2.2Local Transport-Quincy Telephone Company-21033817-119017.2.2Local Transport-Quincy Telephone Company-22033817-119317.2.2Local Transport-Stockbridge & Sherwood Telephone Company17-119617.2.2Local Transport-Strasburg Telephone Company, Inc.17-120217.2.3End Office-Arvig Telephone Company, Inc.17-120517.2.4Local Transport-UTELCO, LLC17-120517.2.5End Office-Arvig Telephone Company17-1208	(C)
		17.2.3End Office-Badger Telecom, LLC17-120917.2.3End Office-Blue Ridge Telephone Company17-121017.2.3End Office-Bridge Water Telephone Company17-121117.2.3End Office-Central State Telephone Company, LLC17-121217.2.3End Office-Humphreys County Telephone Company-Concord17-121317.2.3End Office-Mid-Plains Telephone Company, LLC17-121417.2.3End Office-Mid-State Telephone Company17-121517.2.3End Office-Mid-State Telephone Company17-121517.2.3End Office-Nelson-Ball Ground Telephone Company17-121617.2.3End Office-Quincy Telephone Company-21033817-121717.2.3End Office-Quincy Telephone Company-22033817-1218	(C)

Transmittal No. 255

President 6404 Ivy Lane, Greenbelt, Maryland 20770

### TABLE OF CONTENTS (Cont'd)

Page No.

# 17.2 <u>Switched Access Service</u> - TDS Telecom Companies-Group B (Cont'd)

	17.2.3	End Office-Stockbridge & Sherwood Telephone Company	17-1219
	17.2.3	End Office-Strasburg Telephone Company	17-1220
	17.2.3	End Office-Strasburg Telephone Company End Office-Tellico Telephone Company, Inc	17-1221
	17.2.3	End Office-UTELCO, LLC	17-1222
	1724	Reserved for Future Use	17-1223
	17 2 5	Assumed Minutes of Use	17-1224
	17.2.0		1, 1221
17.3	Special	Access Service - TDS Telecom Companies-Group B	17-1225
	17.3.1	Surcharge for Special Access Service Reserved For Future Use	17-1225
	17.3.2	Reserved For Future Use	17-1226
	17.3.3	Reserved For Future Use	17-1227
	17.3.4	Voice Grade Service	17-1228
	17.3.5	Reserved For Future Use	17-1232
	17.3.6	Reserved For Future Use	17-1234
	17.3.7	Digital Data Service High Capacity Service	17-1235
	17.3.8	High Capacity Service	17-1237
	17.3.9	Individual Case Filings	17-1240
	17.3.10	) Synchronous Optical Channel Service	17-1241
17.4		Services - TDS Telecom Companies-Group B	
	17.4.1	Access Ordering	17-1243
	17.4.2	Additional Engineering	17-1244
	17.4.3	Additional Labor	17-1245
	17.4.4	Miscellaneous Services	17-1247
	17.4.4	Access Recovery Charge-Arvig Telephone Company	17-1252
	17.4.4	Access Recovery Charge-Badger Telecom, LLC	17-1253
	17.4.4	Access Recovery Charge-Blue Ridge Telephone Company	17-1254
	17.4.4	Access Recovery Charge-Bridge Water Telephone Company	17-1255
		Access Recovery Charge-Central State Telephone Company, LLC	
	17.4.4	Access Recovery Charge-Humphreys County Telephone CoConcord	17-1257
		Access Recovery Charge-Mid-Plains Telephone Company, LLC	
	17.4.4	Access Recovery Charge-Mid-State Telephone Company	17-1259
		Access Recovery Charge-Nelson-Ball Ground Telephone Company.	
	17.4.4	Access Recovery Charge-Quincy Telephone Company-210338	17-1261
	17.4.4	Access Recovery Charge-Quincy Telephone Company-220338	17-1262
		Access Recovery Charge-Stockbridge & Sherwood Telephone Co	
	17.4.4	Access Recovery Charge-Strasburg Telephone Company	17-1264
	17.4.4	Access Recovery Charge-Tellico Telephone Company, Inc.	17-1265
	17.4.4	Access Recovery Charge-UTELCO, LLC	17-1266
	17.4.5	Special Federal Government Access Services	17-1267
	17.4.6	Special Facilities Routing of Access Services	17-1268
	17.4.7	Specialized Service or Arrangements	17-1269
	17.4.8	Public Packet Data Network	

(N)

### ACCESS SERVICE

### TABLE OF CONTENTS (Cont'd)

17.	RATES	S AND CHARGES – Bixby Telephone Company	17-1284
	17.1	Common Line Access Service - Bixby Telephone Company	17-1284
		<ul><li>17.1.1 End User Access Service</li><li>17.1.2 Federal Universal Service Charge (FUSC)</li></ul>	17-1284 17-1284
	17.2	Switched Access Service - Bixby Telephone Company	17-1285
		<ul> <li>17.2.1 Nonrecurring Charges</li></ul>	17-1286 17-1289 17-1290
	17.3	Special Access Service - Bixby Telephone Company	17-1292
		<ul> <li>17.3.1 Surcharge for Special Access Service</li></ul>	17-1293 17-1294 17-1295 17-1299 17-1301 17-1302 17-1304 17-1307
	17.4	Other Services - Bixby Telephone Company	17-1310
		<ul> <li>17.4.1 Access Ordering</li></ul>	17-1311 17-1312 17-1314 17-1320 17-1321 17-1322

(N)

### ACCESS SERVICE

### TABLE OF CONTENTS (Cont'd)

			-	
17.	RATES	SAND C	HARGES – Ellijay Telephone Company	17-1335
	17.1	Commo	n Line Access Service – Ellijay Telephone Company	17-1335
		17.1.1	End User Access Service Federal Universal Service Charge (FUSC)	17-1335
		1/.1.2	rederal Universal Service Charge (FUSC)	1/-1555
	17.2	Switche	<u>d Access Service</u> – Ellijay Telephone Company	17-1336
		17.2.1	Nonrecurring Charges	17-1336
		17.2.2	Local Transport	17-1337
			End Office	
			Reserved for Future Use	
			Assumed Minutes of Use	
	17.3	Special .	Access Service - Ellijay Telephone Company	17-1343
		17.3.1	Surcharge for Special Access Service	17-1343
		17.3.2	Reserved For Future Use	17-1344
			Reserved For Future Use	
			Voice Grade Service	
			Reserved For Future Use	
			Reserved For Future Use	
			Digital Data Service	
			High Capacity Service	
		1739	Individual Case Filings	17-1358
		17 3 10	Synchronous Optical Channel Service	17-1359
		17.5.10	Synemonous option channel bet recommendation	17 1557
	17.4	Other Se	ervices - Ellijay Telephone Company	17-1361
		17.4.1	Access Ordering	17-1361
			Additional Engineering	
		17.4.3	Additional Labor	17-1363
			Miscellaneous Services	
			Special Federal Government Access Services	
			Special Facilities Routing of Access Services	
			Specialized Service or Arrangements	
			Public Packet Data Network	

#### ACCESS SERVICE

### TABLE OF CONTENTS (Cont'd)

17.	RATES	S AND CHARGES – Brindlee Mountain Telephone LLC
	17.1	Common Line Access Service - Brindlee Mountain Telephone LLC 17-1386
		17.1.1End User Access Service17-138617.1.2Federal Universal Service Charge (FUSC)17-1386
	17.2	Switched Access Service - Brindlee Mountain Telephone LLC 17-1387
		17.2.1       Nonrecurring Charges       17-1387         17.2.2       Local Transport       17-1388         17.2.3       End Office       17-1391         17.2.4       Reserved for Future Use       17-1392         17.2.5       Assumed Minutes of Use       17-1393
	17.3	Special Access Service- Brindlee Mountain Telephone LLC.17-139417.3.1Surcharge for Special Access Service.17-139417.3.2Metallic Service17-139517.3.3Telegraph Grade Service17-139617.3.4Voice Grade Service.17-139717.3.5Program Audio Service.17-140117.3.6Video Service.17-140317.3.7Digital Data Service.17-1404
		17.3.8 High Capacity Service17-140617.3.9 Individual Case Filings17-1409
	17.4	Other Services - Brindlee Mountain Telephone LLC 17-1412
		17.4.1 Access Ordering

1/.4.1	Access Ordening	
	Additional Engineering	
17.4.3	Additional Labor	17-1414
17.4.4	Miscellaneous Services	17-1416
17.4.5	Special Federal Government Access Services	17-1422
17.4.6	Special Facilities Routing of Access Services	17-1423
17.4.7	Specialized Service or Arrangements	17-1424

(D)

### ACCESS SERVICE

### TABLE OF CONTENTS (Cont'd)

17.	RATES	S AND CHARGES – Otelco Telephone LLC 1	17-1437
	17.1	Common Line Access Service - Otelco Telephone LLC 1	17-1437
		17.1.1End User Access Service117.1.2Federal Universal Service Charge (FUSC)1	17-1437 17-1437
	17.2	Switched Access Service - Otelco Telephone LLC 1	17-1438
		17.2.1Nonrecurring Charges117.2.2Local Transport117.2.3End Office117.2.4Reserved for Future Use117.2.5Assumed Minutes of Use1	17-1439 17-1442 17-1443
	17.3	Special Access Service - Otelco Telephone LLC 1	17-1445
		17.3.1Surcharge for Special Access Service	17-1446 17-1447 17-1448 17-1452 17-1454 17-1455 17-1457
	17.4	Other Services - Otelco Telephone LLC 1	17-1463
		17.4.1Access Ordering.117.4.2Additional Engineering.117.4.3Additional Labor.117.4.4Miscellaneous Services.117.4.5Special Federal Government Access Services.117.4.6Special Facilities Routing of Access Services.117.4.7Specialized Service or Arrangements1	17-1464 17-1465 17-1467 17-1473 17-1474

(D)

(D)

# TABLE OF CONTENTS (Cont'd)

Page No.

(D)

**(⊅)** 

# TABLE OF CONTENTS (Cont'd)

17. <u>RATES AND CHARGES</u> –

Page No.

(D)

(Ď)

#### ACCESS SERVICE

### TABLE OF CONTENTS (Cont'd)

17.	RATES	S AND CHARGES – Saco River Telephone LLC 17-1562
	17.1	Common Line Access Service - Saco River Telephone LLC 17-1562
		17.1.1 End User Access Service
		17.1.2 Federal Universal Service Charge (FUSC) 17-1562
	17.2	Switched Access Service - Saco River Telephone LLC 17-1563
		17.2.1 Nonrecurring Charges
		17.2.2 Local Transport
		17.2.3 End Office
		17.2.5 End Office
		17.2.4 Reserved for Future Ose
		17.2.5 Assumed Minutes of Ose
	17.3	Special Access Service - Saco River Telephone LLC 17-1570
		17.3.1 Surcharge for Special Access Service
		17.3.2 Metallic Service
		17.3.3 Telegraph Grade Service
		17.3.4 Voice Grade Service
		17.3.5 Program Audio Service
		17.3.6 Video Service
		17.3.7 Digital Data Service
		17.3.8 High Capacity Service
		17.3.8         High Capacity Service         17-1582           17.3.9         Individual Case Filings         17-1585
		17.5.9 Inuividual Case Fillings
	17.4	Other Services - Saco River Telephone LLC
		17.4.1 Access Ordering
		17.4.1 Access Ordering
		17.7.2 Additional Elignicering

(D)

17.4	Other Serv	vices - Saco River Telephone LLC	17-1588
	17.4.1 A	ccess Ordering	17-1588
		dditional Engineering	
	17.4.3 A	dditional Labor	17-1590
	17.4.4 M	liscellaneous Services	17-1592
	17.4.5 St	pecial Federal Government Access Services	17-1598
	17.4.6 S	pecial Facilities Routing of Access Services	17-1599
	17.4.7 Sp	pecialized Service or Arrangements	17-1600

(D)

### ACCESS SERVICE

### TABLE OF CONTENTS (Cont'd)

17.	RATES	<u>S AND CHARGES</u> – Etex Telephone Cooperative, Inc 1	7-1614
	17.1	Common Line Access Service - Etex Telephone Cooperative, Inc 1	7-1614
		17.1.1 End User Access Service	7-1614
		17.1.2 Federal Universal Service Charge (FUSC) 1	7-1614
	17.2	Switched Access Service - Etex Telephone Cooperative, Inc 1	7-1615
		17.2.1 Nonrecurring Charges	7-1615
		17.2.2 Local Transport	
		17.2.3 End Office	
		17.2.4 Reserved for Future Use	
		17.2.5 Assumed Minutes of Use	
			1020
	17.3	Special Access Service - Etex Telephone Cooperative, Inc 1	7-1621
		17.3.1 Surcharge for Special Access Service	7-1621
		17.3.2 Reserved for Future Use	7_1622
		17.3.3 Reserved for Future Use	7-1622
		17.3.4 Voice Grade Service	
		17.3.5 Reserved for Future Use	
		17.3.6 Reserved for Future Use	
		17.3.7 Digital Data Service	7 1 (21
		17.3.8 High Capacity Service	7-1031
		17.3.9 Individual Case Filings 1	7-1634
	17.4	Other Services - Etex Telephone Cooperative, Inc 1	7-1635
		17.4.1 Access Ordering 1	7 1635
		17.4.1 Access ordering	7 1636
		17.4.2 Additional Engineering	7 1627
		17.4.4 Miscellaneous Services	
		17.4.5 Special Federal Government Access Services	7-1045
		17.4.6 Special Facilities Routing of Access Services	/-1646
		17.4.7 Specialized Service or Arrangements	/-164/
		17.4.8 Public Packet Data Network	-1647.1

(N)

#### TABLE OF CONTENTS (Cont'd)

Page No.

17.	But Con Ed Kea MC Me Peo Son Son	tler Telepl mmunicat wards Te arsarge Te CTA, Inc. rrimack C pples Tele nerset Tel uthwesterr	HARGES - TDS Telecom Companies-Group C: hone Company, Inc. d/b/a TDS Telecom ions Corporation of Indiana d/b/a TDS Telecom elephone Company, Inc. d/b/a TDS Telecom d/b/a TDS Telecom County Telephone Company d/b/a TDS Telecom phone Company, Inc. d/b/a TDS Telecom lephone Company d/b/a TDS Telecom n Telephone Company d/b/a TDS Telecom h Telephone Company d/b/a TDS Telecom	17-1648
	17.1	Common	n Line Access Service - TDS Telecom Companies-Group C	17-1648
		1711	End Lloon A coose Somico	17 1610
			End User Access Service	17-1048
		17.1.2	Federal Universal Service Charge (FUSC)	17-1648
	17.2	Switched	d Access Service - TDS Telecom Companies-Group C.	17-1649
		1721	Nonrecurring Charges	17-1649
			Local Transport	
			End Office	
			Reserved for Future Use	
		17.2.5	Assumed Minutes of Use	1/-168/
	17.3	Special A	Access Service - TDS Telecom Companies-Group C	17-1688
		1731	Surcharge for Special Access Service	17-1688
		1732	Reserved For Future Use	17 1680
			Reserved For Future Use	
			Voice Grade Service	
			Reserved For Future Use	
			Reserved For Future Use	
			Digital Data Service	
		17.3.8	High Capacity Service	17-1700
		17.3.9	Individual Case Filings	17-1703
		17.3.10	Synchronous Optical Channel Service	17-1704
	17.4	Other Se	ervices - TDS Telecom Companies-Group C	17-1706
		17.4.1	Access Ordering	17-1706
			Additional Engineering	17-1707
			Additional Labor	
			Miscellaneous Services	
			Special Federal Government Access Services	
		17.4.0	Special Facilities Routing of Access Services	1/-1/23
		17.4.7	Specialized Service or Arrangements	1/-1/20
		1/.4.8	Public Packet Data Network	1/-1/2/

### TABLE OF CONTENTS (Cont'd)

Page No.

17.	RATES	S AND CH	HARGES - TDS Telecom Companies-Group D:					
	Amelia Telephone Corporation d/b/a TDS Telecom							
	Δri	Arizona Telephone Company d/b/a TDS Telecom						
		Ito County	Tala Comm Inc. d/b/a TDS Telecom					
		Delta County Tele-Comm, Inc. d/b/a TDS Telecom						
	Leslie County Telephone Company d/b/a TDS Telecom							
	M1	dway Tele	phone Company, LLC d/b/a TDS Telecom					
			lecom, LLC d/b/a TDS Telecom					
	Th	e Home T	Telephone Company of Pittsboro, Inc.					
	Tip	ton Telepł	hone Company, Inc. d/b/a TDS Telecom					
	Tri	-County T	elephone Company, Inc. d/b/a TDS Telecom					
	Un	ion Teleph	none Company d/b/a TDS Telecom					
	Vir	ginia Tele	phone Company d/b/a TDS Telecom					
	Wa	unakee Te	elephone Company, LLC d/b/a TDS Telecom					
	Wi	lton Telep	hone Company, Inc. d/b/a TDS Telecom17	7-1742				
				17.2				
	17.1	Common	<u>n Line Access Service</u> - TDS Telecom Companies-Group D 17	7-1742				
		1711 1	End Lloon Accord Service 17	1740				
		17.1.1 E	End User Access Service	1742				
		17.1.2 f	rederal Universal Service Charge (FUSC)	1/42				
	17.2	Switched	<u>Access Service</u> - TDS Telecom Companies-Group D 17	7-1743				
		1721	Nonrecurring Charges	7-17/3				
			Local Transport					
			End Office					
			Reserved for Future Use					
		17.2.3 F	Assumed Minutes of Use 17	/-1/93				
	17.3	Special A	Access Service - TDS Telecom Companies-Group D 17	7-1794				
		1721	Surcharge for Special Access Service17	7 1704				
		17.3.1 C	Reserved For Future Use	7 1705				
			Reserved For Future Use					
			Voice Grade Service					
			Reserved For Future Use					
			Reserved For Future Use					
			Digital Data Service17					
		17.3.8 H	High Capacity Service 17	7-1806				
		17.3.9 I	Individual Case Filings 17	7-1809				
		17.3.10 \$	Synchronous Optical Channel Service17	7-1810				
	17.4	Other Se	rvices - TDS Telecom Companies-Group D	7-1812				
		17.4.1 A	Access Ordering17	7-1812				
		17.4.2 A	Additional Engineering17	7-1813				
		17.4.3 A	Additional Labor	7-1814				
			Miscellaneous Services					
		17.4.5	Special Federal Government Access Services	7-1833				
		17.4.6	Special Facilities Routing of Access Services	7_183/				
		17.4.7 \$	Specialized Service or Arrangements	7_1825				
		17.4.7 C	Specialized Service or Arrangements	7 1826				
		17.4.8 1	r uune r acket Data metwork 1	-1030				

#### Transmittal No. 244

Issued: June 16, 2022

Effective: July 1, 2022

### TABLE OF CONTENTS (Cont'd)

		Page No.
17.	<u>RATES AND CHARGES</u> – Hancock Rural Telephone Corporation, Inc. d/b/a NineStar Connect	17-1851
17.1	<u>Common Line Access Service</u> - Hancock Rural Telephone Corporation, Inc. d/b/a NineStar Connect	17-1851
	<ul><li>17.1.1 End User Access Service</li><li>17.1.2 Federal Universal Service Charge (FUSC)</li></ul>	17-1851 17-1851
17.2	Switched Access Service - Hancock Rural Telephone Corporation, Inc. d/b/a NineStar Connect	17-1852
	<ul> <li>17.2.1 Nonrecurring Charges</li> <li>17.2.2 Local Transport</li> <li>17.2.3 End Office</li> <li>17.2.4 Reserved for Future Use</li></ul>	17-1853 17-1857 17-1858
17.3	Special Access Service - Hancock Rural Telephone Corporation, Inc. d/b/a NineStar Connect	17-1860
	<ul> <li>17.3.1 Surcharge for Special Access Service</li></ul>	17-1861 17-1862 17-1863 17-1867 17-1869 17-1870 17-1872 17-1875
17.4	Other Services       - Hancock Rural Telephone Corporation, Inc. d/b/a NineStar Connect         17.4.1       Access Ordering	17-1878 17-1879 17-1880 17-1882 17-1888 17-1889 17-1890

(N)

(N)

### ACCESS SERVICE

# TABLE OF CONTENTS (Cont'd)

			·
17.	RATES AND O	CHARGES – Piedmont Rural Telephone Cooperative, Inc.	17-1912
17.1	Common Line	Access Service - Piedmont Rural Telephone Cooperative, Inc.	17-1912
		End User Access Service Federal Universal Service Charge (FUSC)	
17.2	Switched Acce	ss Service - Piedmont Rural Telephone Cooperative, Inc.	17-1913
	17.2.2 17.2.3 17.2.4	Nonrecurring Charges Local Transport End Office Reserved for Future Use Assumed Minutes of Use	17-1914 17-1918 17-1919
17.3	Special Access	Service - Piedmont Rural Telephone Cooperative, Inc	17-1921
	17.3.3 17.3.4 17.3.5 17.3.6 17.3.7 17.3.8 17.3.9	Voice Grade Service Reserved For Future Use Reserved For Future Use	17-1922 17-1923 17-1924 17-1928 17-1930 17-1931 17-1933 17-1936
17.4	Other Services	- Piedmont Rural Telephone Cooperative, Inc.	. 17-1939
	$17.4.1 \\ 17.4.2 \\ 17.4.3 \\ 17.4.4 \\ 17.4.5 \\ 17.4.6 \\ 17.4.7 \\ 17.4.8 $	Access Ordering Additional Engineering Additional Labor Miscellaneous Services Special Federal Government Access Services Special Facilities Routing of Access Services Specialized Service or Arrangements Public Packet Data Network	17-1940 17-1941 17-1943 17-1949 17-1950 17-1951

(C) (C) (C) (C) (C)

(C)

# TABLE OF CONTENTS (Cont'd)

Page No.

(D)

(D)

### ACCESS SERVICE

# TABLE OF CONTENTS (Cont'd)

17.	RATES AND O	CHARGES – Star Telephone Membership Corp 17-2032
17.1	Common Line	Access Service - Star Telephone Membership Corp 17-2032
	17.1.1 17.1.2	End User Access Service
17.2	Switched Acces	ss Service - Star Telephone Membership Corp 17-2033
	17.2.2 17.2.3 17.2.4	Nonrecurring Charges17-2033Local Transport17-2035End Office17-2038Reserved for Future Use17-2039Assumed Minutes of Use17-2040
17.3	Special Access	Service - Star Telephone Membership Corp 17-2041
	17.3.3 17.3.4 17.3.5 17.3.6 17.3.7 17.3.8 17.3.9	Reserved For Future Use17-2042Reesrved For Future Use17-2043Voice Grade Service17-2044Reserved For Future Use17-2048
17.4	Other Services	- Star Telephone Membership Corp 17-2059
	$17.4.1 \\ 17.4.2 \\ 17.4.3 \\ 17.4.4 \\ 17.4.5 \\ 17.4.6 \\ 17.4.7 \\ 17.4.8 $	Access Ordering.17-2059Additional Engineering.17-2060Additional Labor.17-2061Miscellaneous Services.17-2063Special Federal Government Access Services17-2069Special Facilities Routing of Access Services17-2070Specialized Service or Arrangements17-2071Public Packet Data Network17-2072

(C) (C) (C) (C)

(C)

### ACCESS SERVICE

# TABLE OF CONTENTS (Cont'd)

17.	RATES AND (	CHARGES – Winnebago Cooperative Telecom Association	. 17-2087
17.1	Common Line	Access Service - Winnebago Cooperative Telecom Association	. 17-2087
	17.1.1 17.1.2	End User Access Service Federal Universal Service Charge (FUSC)	. 17-2087 . 17-2087
17.2	Switched Acce	ss Service - Winnebago Cooperative Telecom Association	. 17-2088
	17.2.2 17.2.3 17.2.4	Nonrecurring Charges Local Transport End Office Reserved for Future Use Assumed Minutes of Use	. 17-2089 . 17-2095 . 17-2097
17.3	Special Access	Service - Winnebago Cooperative Telecom Association	. 17-2099
	17.3.1 17.3.2 17.3.3 17.3.4 17.3.5 17.3.6 17.3.7 17.3.8 17.3.9 17.3.10	Surcharge for Special Access Service Reserved For Future Use Reserved For Future Use Voice Grade Service Reserved For Future Use Reserved For Future Use Digital Data Service High Capacity Service Individual Case Filings Reserved For Future Use	. 17-2100 . 17-2101 . 17-2102 . 17-2106 . 17-2108 . 17-2119 . 17-2111 . 17-2114
17.4	Other Services	- Winnebago Cooperative Telecom Association	. 17-2117
	17.4.1 17.4.2 17.4.3 17.4.4 17.4.5 17.4.6 17.4.7 17.4.8	Access Ordering Additional Engineering Additional Labor Miscellaneous Services Special Federal Government Access Services Special Facilities Routing of Access Services Specialized Service or Arrangements Reserved for Future Use	. 17-2118 . 17-2119 . 17-2121 . 17-2128 . 17-2129 . 17-2130

(C)

(N)

### ACCESS SERVICE

### TABLE OF CONTENTS (Cont'd)

17.	RATES AND O	CHARGES – Totah Communications, Inc	17-2152
17.1	Common Line	Access Service – Totah Communications, Inc.	17-2152
	17.1.1	End User Access Service	17-2152
		Federal Universal Service Charge (FUSC)	
17.2	Switched Acces	ss Service - Totah Communications, Inc	17-2153
	17.2.1	Nonrecurring Charges	17-2153
	17.2.2	Local Transport	. 17-2154
	17.2.3	End Office.	17-2160
		Reserved for Future Use	
	17.2.5	Assumed Minutes of Use	17-2163
17.3	Special Access	Service - Totah Communications, Inc.	17-2164
	17.3.1	Surcharge for Special Access Service	. 17-2164
	17.3.2	Metallic Service	17-2165
	17.3.3	Telegraph Service	17-2166
	17.3.4	Voice Grade Service	17-2167
	17.3.5	Program Audio Service	
	17.3.6	Video Service	
	17.3.7	Digital Data Service	17-2174
	17.3.8	High Capacity Service	17-2176
		Individual Case Filings	
	17.3.)	) Synchronous Optical Channel Service	17 2180
	17.5.10	Synchronous Optical Channel Service	. 17-2180
17.4	Other Services	- Totah Communications, Inc	17-2182
	17.4.1	Access Ordering	17-2182
	17.4.2	Additional Engineering	. 17-2183
	17.4.3	Additional Labor	
	17.4.4	Miscellaneous Services	
	17.4.5	Special Federal Government Access Services	17-2193
	17.4.6	Special Facilities Routing of Access Services	17-2194
	17.4.7	Specialized Service or Arrangements	17-2195
		Public Packet Data Network	17-2196
	± / • •••0		/ / /

(N)

# TABLE OF CONTENTS (Cont'd)

Page No.

(D)

(D)

# TABLE OF CONTENTS (Cont'd)

Page No.

(D)

(D)

# TABLE OF CONTENTS (Cont'd)

Page No.

(D)

(D)

#### TABLE OF CONTENTS (Cont'd)

#### Page No.

17.	RATES AND C	<u>CHARGES</u> – Heartland Telecommunications Company of Iowa d/b/a Premier Communciations	17-2396
17.1	Common Line A	Access Service – Heartland Telecommunications Company of Iowa d/b/a Premier Communciations	17-2396
		End User Access Service Federal Universal Service Charge (FUSC)	
17.2	Switched Acces	ss Service - Heartland Telecommunications Company of Iowa d/b/a Premier Communciations	17-2397
	17.2.2 17.2.3 17.2.4	Nonrecurring Charges Local Transport End Office Reserved for Future Use Assumed Minutes of Use	17-2398 17-2400 17-2401
17.3	Special Access	<u>Service</u> - Heartland Telecommunications Company of Iowa d/b/a Premier Communciations	17-2403
	17.3.2 17.3.3 17.3.4 17.3.5 17.3.6 17.3.7 17.3.8	Reserved for Future Use Voice Grade Service Reserved for Future Use Reserved for Future Use	17-2404 17-2405 17-2406 17-2409 17-2410 17-2411 17-2413
17.4	Other Services -	- Heartland Telecommunications Company of Iowa d/b/a Premier Communciations	17-2418
	17.4.2	Access Ordering Additional Engineering	17-2419

 (D)

### ACCESS SERVICE

## TABLE OF CONTENTS (Cont'd)

17.	RATES AND C	CHARGES – Winnebago Cooperative Telecom Association-LB 17-	-2429
17.1	Common Line	Access Service – Winnebago Cooperative Telecom Association-LB 17-	-2429
	17.1.1 17.1.2	End User Access Service	-2429 -2429
17.2	Switched Acces	ss Service - Winnebago Cooperative Telecom Association-LB 17-	-2430
	17.2.2 17.2.3 17.2.4	Nonrecurring Charges17-Local Transport17-End Office17-Reserved for Future Use17-Assumed Minutes of Use17-	-2431 -2433 -2434
17.3	Special Access	Service - Winnebago Cooperative Telecom Association-LB 17-	-2436
	17.3.2 17.3.3 17.3.4 17.3.5 17.3.6 17.3.7 17.3.8 17.3.9 17.3.10	Reserved For Future Use 17-	-2437 -2438 -2439 -2442 -2443 -2443 -2444 -2446 -2448 -2448
17.4	17.4.1	- Winnebago Cooperative Telecom Association-LB	-2451 -2452 -2453 -2455 -2459 -2460

### ACCESS SERVICE

# TABLE OF CONTENTS (Cont'd)

17.	<u>COMMON LINE RATES AND CHARGES</u> – Alternative Connect America Model Carriers		
	17.1	Mt. Horeb Telephone Company 17-2467	
	17.1	Home Telephone ILEC, LLC d/b/a Home Telecom 17-2468	
	17.1	Smart City Telecommunications d/b/a Smart City Telecom 17-2469	
	17.1	Etex Telephone Cooperative, Inc	
	17.1	Dalton Telephone Company, LLC	
	17.1	Elsie Communications, LLC	
	17.1	<u>S&amp;A Telephone Company, Inc.</u> 17-2473	
	17.1	Otelco, Inc. Carriers	
	17.1	TDS Telecom Carriers	
	17.1	Blackfoot Telephone Cooperative, Inc	
	17.1	ComSouth Telecommunications, LLC	

17.1	<u>Cross Tel. Co.</u> 17-2487
17.1	Fail, Inc. Carriers
17.1	Fremont Telcom Co 17-2489
17.1	Highland Telephone Cooperative
17.1	Industry Telephone Company
17.1	Mark Twain Rural Telephone Company 17-2492
17.1	Mid-Plains Rural Tel. Coop., Inc
17.1	Taylor Telephone Cooperative, Inc
17.1	Inter-Community Telephone Company, L.L.C
17.1	West Carolina Telephone Cooperative, Inc
17.1	TEC Companies

Effective: January 1, 2024

(D)

### ACCESS SERVICE

#### TABLE OF CONTENTS (Cont'd)

#### 

(N)

### ACCESS SERVICE

# TABLE OF CONTENTS (Cont'd)

17.	RATES	S AND C	CHARGES – Arkwest Communications, Inc	17-2494
	17.1	Commo	on Line Access Service – Arkwest Communications, Inc	17-2494
			End User Access Service Federal Universal Service Charge (FUSC)	
	17.2	Switche	ed Access Service - Arkwest Communications, Inc.	17-2495
		17.2.2 17.2.3 17.2.4	Nonrecurring Charges Local Transport End Office Reserved for Future Use Assumed Minutes of Use	17-2496 17-2500 17-2501
	17.3	<u>Special</u>	Access Service - Arkwest Communications, Inc.	17-2503
		17.3.2 17.3.3 17.3.4 17.3.5 17.3.6 17.3.7 17.3.8 17.3.9	Surcharge for Special Access Service Metallic Service Telegraph Service Voice Grade Service Program Audio Service Video Service Digital Data Service High Capacity Service Individual Case Filings Synchronous Optical Channel Service	17-2504 17-2505 17-2506 17-2510 17-2512 17-2513 17-2515 17-2518
	17.4	Other S	ervices - Arkwest Communications, Inc	17-2521
		17.4.2 17.4.3 17.4.4 17.4.5 17.4.6 17.4.7	Access Ordering Additional Engineering Additional Labor Miscellaneous Services Special Federal Government Access Services Special Facilities Routing of Access Services Specialized Service or Arrangements Public Packet Data Network	17-2522 17-2523 17-2525 17-2531 17-2532 17-2533

(N)

# TABLE OF CONTENTS (Cont'd)

Page No.

17.	RATES	<u>S AND CHARGES</u> – Blackfoot Telephone Cooperative D/B/A Blackfoot Communications
	17.1	<u>Common Line Access Service</u> – Blackfoot Telephone Cooperative D/B/A Blackfoot Communications 17-2552
		17.1.1End User Access Service17-255217.1.2Federal Universal Service Charge (FUSC)17-255217.1.3ISDN Line and DS1 Line Port Chartes17-2552
	17.2	Switched Access Service - Blackfoot Telephone Cooperative D/B/A Blackfoot Communications
		17.2.1       Nonrecurring Charges       17-2553         17.2.2       Local Transport       17-2554         17.2.3       End Office       17-2562         17.2.4       Reserved for Future Use       17-2564         17.2.5       Assumed Minutes of Use       17-2565
	17.3	Special Access Service - Blackfoot Telephone Cooperative D/B/A Blackfoot Communications
		17.3.1       Surcharge for Special Access Service
	17.4	Other Services - Blackfoot Telephone Cooperative D/B/A Blackfoot Communications
		17.4.1Access Ordering.17-258417.4.2Additional Engineering.17-258517.4.3Additional Labor.17-258617.4.4Miscellaneous Services.17-258817.4.5Special Federal Government Access Services17-259517.4.6Special Facilities Routing of Access Services17-259617.4.7Specialized Service or Arrangements17-2597

#### ACCESS SERVICE

## TABLE OF CONTENTS (Cont'd)

17.	RATES	S AND CHARGES – Chazy & Westport Telephone Corporation 17-2616
	17.1	Common Line Access Service – Chazy & Westport Telephone Corporation 17-2616
		17.1.1End User Access Service
	17.2	Switched Access Service - Chazy & Westport Telephone Corporation 17-2617
		17.2.1       Nonrecurring Charges       17-2617         17.2.2       Local Transport       17-2618         17.2.3       End Office       17-2622         17.2.4       Reserved for Future Use       17-2623         17.2.5       Assumed Minutes of Use       17-2624
	17.3	Special Access Service - Chazy & Westport Telephone Corporation 17-2625
		17.3.1       Surcharge for Special Access Service.       17-2625         17.3.2       Reserved For Future Use       17-2626         17.3.3       Reserved For Future Use       17-2627         17.3.4       Voice Grade Service       17-2628         17.3.5       Reserved For Future Use       17-2632         17.3.6       Reserved For Future Use       17-2634         17.3.7       Digital Data Service       17-2635         17.3.8       High Capacity Service       17-2637         17.3.9       Individual Case Filings       17-2640         17.3.10       Reserved For Future Use       17-2641
	17.4	Other Services - Chazy & Westport Telephone Corporation 17-2643
		17.4.1Access Ordering.17-264317.4.2Additional Engineering.17-264417.4.3Additional Labor.17-264517.4.4Miscellaneous Services.17-264717.4.5Special Federal Government Access Services.17-265317.4.6Special Facilities Routing of Access Services.17-265417.4.7Specialized Service or Arrangements17-265517.4.8Public Packet Data Network17-2656

# TABLE OF CONTENTS (Cont'd)

	Page No.	
RATE	S AND CHARGES – ComSouth Telecommunications, LLC 17-2674	
17.1	Common Line Access Service - ComSouth Telecommunications, LLC 17-2674	
	17.1.1 End User Access Service	
	17.1.2 Federal Universal Service Charge (FUSC) 17-2674	
17.2	Switched Access Service - ComSouth Telecommunications, LLC 17-2675	
	17.2.1 Nonrecurring Charges 17-2675	
	17.2.2 Local Transport	
	17.2.3 End Office	
	17.2.4 Reserved for Future Use	
	17.2.5 Assumed Minutes of Use	
C17.3	Special Access Service - ComSouth Telecommunications, LLC 17-2683	
	17.3.1 Surcharge for Special Access Service	
	17.3.2 Metallic Service	
	17.3.3 Telegraph Service	
	17.3.4 Voice Grade Service	
	17.3.5 Program Audio Service	
	17.3.6 Video Service	
	17.3.7 Digital Data Service	
	17.3.8 High Capacity Service 17-2695	
	17.3.9 Individual Case Filings 17-2698	
17.4	Other Services - ComSouth Telecommunications, LLC 17-2701	
	17.4.1 Access Ordering	
	17.4.2 Additional Engineering	
	17.4.3 Additional Labor	
	17.4.4 Miscellaneous Services	
	17.4.5 Special Federal Government Access Services	
	17.4.6 Special Facilities Routing of Access Services	
	17.4.7 Specialized Service or Arrangements	


# TABLE OF CONTENTS (Cont'd)

Page No.

(D)

(D)

# TABLE OF CONTENTS (Cont'd)



(D)

# TABLE OF CONTENTS (Cont'd)

Page No.

(D)

(D)

#### ACCESS SERVICE

## TABLE OF CONTENTS (Cont'd)

		<u>1 age 110.</u>
17. <u>R</u> A	ATES AND	CHARGES – Cross Tel. Co 17-2897
17	.1 <u>Comm</u>	on Line Access Service – Cross Tel. Co
	17.1.1 17.1.2	End User Access Service
17	.2 <u>Switch</u>	ed Access Service - Cross Tel. Co
		Local Transport
17	.3 <u>Specia</u>	<u>l Access Service</u> - Cross Tel. Co 17-2906
	17.3.3 17.3.4 17.3.5 17.3.6 17.3.7 17.3.8 17.3.9	
17	.4 <u>Other</u>	<u>Services</u> - Cross Tel. Co
	17.4.1 17.4.2 17.4.3 17.4.4 17.4.5 17.4.6 17.4.7	Access Ordering.17-2924Additional Engineering.17-2925Additional Labor.17-2926Miscellaneous Services.17-2928Special Federal Government Access Services17-2934Special Facilities Routing of Access Services17-2935Specialized Service or Arrangements17-2936

(D)

(N)

### ACCESS SERVICE

# TABLE OF CONTENTS (Cont'd)

17.	RATES	S AND CHARGES – Eastex Telephone Cooperative, Inc 17-2955	
	17.1	Common Line Access Service – Eastex Telephone Cooperative, Inc 17-2955	
		17.1.1End User Access Service17-295517.1.2Federal Universal Service Charge (FUSC)17-2955	
	17.2	Switched Access Service - Eastex Telephone Cooperative, Inc 17-2956	
		17.2.1       Nonrecurring Charges       17-2956         17.2.2       Local Transport       17-2957         17.2.3       End Office       17-2961         17.2.4       Reserved for Future Use       17-2962         17.2.5       Assumed Minutes of Use       17-2963	
	17.3	Special Access Service - Eastex Telephone Cooperative, Inc 17-2964	
		17.3.1       Surcharge for Special Access Service.       17-2964         17.3.2       Metallic Service.       17-2965         17.3.3       Telegraph Service.       17-2966         17.3.4       Voice Grade Service.       17-2967         17.3.5       Program Audio Service.       17-2971         17.3.6       Video Service.       17-2973         17.3.7       Digital Data Service.       17-2974         17.3.8       High Capacity Service.       17-2976         17.3.9       Individual Case Filings       17-2979         17.3.10       Synchronous Optical Channel Service.       17-2980	
	17.4	Other Services - Eastex Telephone Cooperative, Inc	
		17.4.1Access Ordering.17-298217.4.2Additional Engineering.17-298317.4.3Additional Labor.17-298417.4.4Miscellaneous Services.17-298617.4.5Special Federal Government Access Services17-299217.4.6Special Facilities Routing of Access Services17-299317.4.7Specialized Service or Arrangements17-299417.4.8Public Packet Data Network17-2995	

(N)

## TABLE OF CONTENTS (Cont'd)

Page N
--------

17.	RATES	<u>S AND CHARGES</u> – Fremont Telcom Co. D/B/A Blackfoot Communications
	17.1	<u>Common Line Access Service</u> – Fremont Telcom Co. D/B/A Blackfoot Communications 17-3013
		17.1.1End User Access Service17-301317.1.2Federal Universal Service Charge (FUSC)17-301317.1.3ISDN Line and DS1 Line Port Charges17-3013
	17.2	Switched Access Service - Fremont Telcom Co. D/B/A Blackfoot Communications
		17.2.1       Nonrecurring Charges       17-3014         17.2.2       Local Transport       17-3015         17.2.3       End Office       17-3019         17.2.4       Reserved for Future Use       17-3020         17.2.5       Assumed Minutes of Use       17-3021
	17.3	Special Access Service - Fremont Telcom Co. D/B/A Blackfoot Communications
		17.3.1       Surcharge for Special Access Service.       17-3022         17.3.2       Reserved For Future Use       17-3023         17.3.3       Reserved For Future Use       17-3024         17.3.4       Voice Grade Service       17-3025         17.3.5       Reserved For Future Use       17-3029         17.3.6       Reserved For Future Use       17-3031         17.3.7       Reserved For Future Use       17-3032         17.3.8       High Capacity Service       17-3034         17.3.9       Individual Case Filings       17-3037         17.3.10       Reserved For Future Use       17-3038
	17.4	Other Services - Fremont Telcom Co. D/B/A Blackfoot Communications
		17.4.1Access Ordering.17-304017.4.2Additional Engineering.17-304117.4.3Additional Labor.17-304217.4.4Miscellaneous Services.17-304417.4.5Special Federal Government Access Services.17-305017.4.6Special Facilities Routing of Access Services.17-305117.4.7Specialized Service or Arrangements17-3052

### ACCESS SERVICE

## TABLE OF CONTENTS (Cont'd)

17.	RATES	S AND CHARGES – Grand River Mutual Telephone Company-Iowa 17	-3071
	17.1	Common Line Access Service –	
		Grand River Mutual Telephone Company-Iowa	-3071
		17.1.1 End User Access Service	-3071
		17.1.2 Federal Universal Service Charge (FUSC)	-3071
	17.2	Switched Access Service - Grand River Mutual Telephone Company-Iowa 17	-3072
		17.2.1 Nonrecurring Charges	-3072
		17.2.2 Local Transport	
		17.2.3 End Office	
		17.2.4 Reserved for Future Use	-3078
		17.2.5 Assumed Minutes of Use 17	-3079
	17.3	Special Access Service - Grand River Mutual Telephone Company-Iowa 17	-3080
		17.3.1 Surcharge for Special Access Service	-3080
		17.3.2 Reserved For Future Use	-3081
		17.3.3 Reserved For Future Use	-3082
		17.3.4 Voice Grade Service	-3083
		17.3.5 Reserved For Future Use	-3087
		17.3.6 Reserved For Future Use	-3089
		17.3.7 Digital Data Service	
		17.3.8 High Capacity Service 17	-3092
		17.3.9 Individual Case Filings	-3095
		17.3.10 Reserved For Future Use	-3096
	17.4	Other Services - Grand River Mutual Telephone Company-Iowa	-3098
		17.4.1 Access Ordering	-3098
		17.4.2 Additional Engineering 17	-3099
		17.4.3 Additional Labor 17	-3100
		17.4.4 Miscellaneous Services	-3102
		17.4.5 Special Federal Government Access Services	-3108
		17.4.6 Special Facilities Routing of Access Services	-3109
		17.4.7 Specialized Service or Arrangements 17	-3110
		17.4.8 Public Packet Data Network	-3111

(C)

### ACCESS SERVICE

## TABLE OF CONTENTS (Cont'd)

17.1       Common Line Access Service – Grand River Mutual Telephone Company-Missouri       17.3129         17.1.1       End User Access Service       17.3129         17.1.2       Federal Universal Service Charge (FUSC)       17.3129         17.2       Switched Access Service – Grand River Mutual Telephone Company-Missouri       17.3130         17.2.1       Nonrecurring Charges       17.3132         17.2.2       Local Transport       17.3132         17.2.3       End Office       17.3132         17.2.4       Reserved for Future Use       17.3132         17.2.5       Assumed Minutes of Use       17.3133         17.3       Special Access Service – Grand River Mutual Telephone Company-Missouri 17.3138         17.3       Special Access Service – Grand River Mutual Telephone Company-Missouri 17.3138         17.3.1       Surcharge for Special Access Service       17.3140         17.3.3       Reserved For Future Use       17.3141         17.3.4       Voice Grade Service       17.3141         17.3.5       Reserved For Future Use       17.3142         17.3.6       Reserved For Future Use       17.3142         17.3.7       Digital Data Service       17.3142         17.3.8       High Capacity Service       17.3154         17.3.9						
Grand River Mutual Telephone Company-Missouri         17-3129           17.1.1         End User Access Service         17-3129           17.1.2         Federal Universal Service Charge (FUSC)         17-3129           17.1.2         Switched Access Service –         17-3129           Grand River Mutual Telephone Company-Missouri         17-3130           17.2.1         Nonrecurring Charges         17-3132           17.2.2         Local Transport         17-3132           17.2.3         End Office         17-3132           17.2.4         Reserved for Future Use         17-3133           17.2.5         Assumed Minutes of Use         17-3133           17.2.6         Access Service - Grand River Mutual Telephone Company-Missouri 17-3138         17-3137           17.3         Special Access Service - Grand River Mutual Telephone Company-Missouri 17-3138         17-3137           17.3         Succharge for Special Access Service         17-3148           17.3.1         Surcharge for Special Access Service         17-3141           17.3.3         Reserved For Future Use         17-3142           17.3.4         Voice Grade Service         17-3142           17.3.5         Reserved For Future Use         17-3142           17.3.6         Reserved For Future Use	17.	17. <u>RATES AND CHARGES</u> – Grand River Mutual Telephone Company-Missouri				
Grand River Mutual Telephone Company-Missouri         17-3129           17.1.1         End User Access Service         17-3129           17.1.2         Federal Universal Service Charge (FUSC)         17-3129           17.1.2         Switched Access Service –         17-3129           Grand River Mutual Telephone Company-Missouri         17-3130           17.2.1         Nonrecurring Charges         17-3132           17.2.2         Local Transport         17-3132           17.2.3         End Office         17-3132           17.2.4         Reserved for Future Use         17-3133           17.2.5         Assumed Minutes of Use         17-3133           17.2.6         Access Service - Grand River Mutual Telephone Company-Missouri 17-3138         17-3137           17.3         Special Access Service - Grand River Mutual Telephone Company-Missouri 17-3138         17-3137           17.3         Succharge for Special Access Service         17-3148           17.3.1         Surcharge for Special Access Service         17-3141           17.3.3         Reserved For Future Use         17-3142           17.3.4         Voice Grade Service         17-3142           17.3.5         Reserved For Future Use         17-3142           17.3.6         Reserved For Future Use		17.1	Common Line Access Service –			
17.1.2       Federal Universal Service Charge (FUSC)       17-3129         17.2       Switched Access Service – Grand River Mutual Telephone Company-Missouri       17-3130         17.2.1       Nonrecurring Charges       17-3132         17.2.2       Local Transport       17-3132         17.2.3       End Office       17-3132         17.2.4       Reserved for Future Use       17-3135         17.2.5       Assumed Minutes of Use       17-3136         17.2.5       Assumed Minutes of Use       17-3138         17.3       Special Access Service - Grand River Mutual Telephone Company-Missouri 17-3138       17-3138         17.3       Succarge for Special Access Service       17-3136         17.3.1       Surcharge for Special Access Service       17-3138         17.3.2       Reserved For Future Use       17-3140         17.3.4       Voice Grade Service       17-3144         17.3.5       Reserved For Future Use       17-3145         17.3.6       Reserved For Future Use       17-3145         17.3.7       Digital Data Service       17-3145         17.3.8       High Capacity Service       17-3156         17.3.9       Individual Case Filings       17-3156         17.3.10       Reserved For Future Use		1,11	Grand River Mutual Telephone Company-Missouri			
17.1.2       Federal Universal Service Charge (FUSC)       17-3129         17.2       Switched Access Service – Grand River Mutual Telephone Company-Missouri       17-3130         17.2.1       Nonrecurring Charges       17-3132         17.2.2       Local Transport       17-3132         17.2.3       End Office       17-3132         17.2.4       Reserved for Future Use       17-3135         17.2.5       Assumed Minutes of Use       17-3136         17.2.5       Assumed Minutes of Use       17-3138         17.3       Special Access Service - Grand River Mutual Telephone Company-Missouri 17-3138       17-3138         17.3       Succarge for Special Access Service       17-3136         17.3.1       Surcharge for Special Access Service       17-3138         17.3.2       Reserved For Future Use       17-3140         17.3.4       Voice Grade Service       17-3144         17.3.5       Reserved For Future Use       17-3145         17.3.6       Reserved For Future Use       17-3145         17.3.7       Digital Data Service       17-3145         17.3.8       High Capacity Service       17-3156         17.3.9       Individual Case Filings       17-3156         17.3.10       Reserved For Future Use			17.1.1 End User Access Service 17-3129			
Grand River Mutual Telephone Company-Missouri       17-3130         17.2.1       Nonrecurring Charges       17-3031         17.2.2       Local Transport       17-3132         17.2.3       End Office       17-3132         17.2.4       Reserved for Future Use       17-3136         17.2.5       Assumed Minutes of Use       17-3136         17.2.6       Assumed Minutes of Use       17-3136         17.3       Special Access Service - Grand River Mutual Telephone Company-Missouri 17-3138         17.3.1       Surcharge for Special Access Service       17-3136         17.3.2       Reserved For Future Use       17-3138         17.3.3       Reserved For Future Use       17-3138         17.3.4       Voice Grade Service       17-3141         17.3.5       Reserved For Future Use       17-3144         17.3.6       Reserved For Future Use       17-3144         17.3.6       Reserved For Future Use       17-3144         17.3.6       Reserved For Future Use       17-3150         17.3.7       Digital Data Service       17-3150         17.3.8       High Capacity Service       17-3150         17.3.9       Individual Case Filings       17-3156         17.4       Other Services - Grand River M			17.1.2 Federal Universal Service Charge (FUSC)			
Grand River Mutual Telephone Company-Missouri       17-3130         17.2.1       Nonrecurring Charges       17-3031         17.2.2       Local Transport       17-3132         17.2.3       End Office       17-3132         17.2.4       Reserved for Future Use       17-3136         17.2.5       Assumed Minutes of Use       17-3136         17.2.6       Assumed Minutes of Use       17-3136         17.3       Special Access Service - Grand River Mutual Telephone Company-Missouri 17-3138         17.3.1       Surcharge for Special Access Service       17-3136         17.3.2       Reserved For Future Use       17-3138         17.3.3       Reserved For Future Use       17-3138         17.3.4       Voice Grade Service       17-3141         17.3.5       Reserved For Future Use       17-3144         17.3.6       Reserved For Future Use       17-3144         17.3.6       Reserved For Future Use       17-3144         17.3.6       Reserved For Future Use       17-3150         17.3.7       Digital Data Service       17-3150         17.3.8       High Capacity Service       17-3150         17.3.9       Individual Case Filings       17-3156         17.4       Other Services - Grand River M		17.2	Switched Access Service _			
17.2.2       Local Transport		17.2	Grand River Mutual Telephone Company-Missouri			
17.2.2       Local Transport			17.2.1 Neuropenning Changes 17.2021			
17.2.3       End Office.       17-3135         17.2.4       Reserved for Future Use       17-3136         17.2.5       Assumed Minutes of Use       17-3137         17.3       Special Access Service       - Grand River Mutual Telephone Company-Missouri       17-3138         17.3       Special Access Service       - Grand River Mutual Telephone Company-Missouri       17-3138         17.3       Surcharge for Special Access Service.       17-3138         17.3.1       Surcharge for Special Access Service.       17-3139         17.3.2       Reserved For Future Use       17-3139         17.3.3       Reserved For Future Use       17-3141         17.3.4       Voice Grade Service       17-3141         17.3.5       Reserved For Future Use       17-3145         17.3.6       Reserved For Future Use       17-3147         17.3.7       Digital Data Service       17-3148         17.3.8       High Capacity Service       17-3150         17.3.9       Individual Case Filings       17-3153         17.3.10       Reserved For Future Use       17-3156         17.4       Other Services - Grand River Mutual Telephone Company-Missouri       17-3156         17.4.1       Access Ordering       17-3156						
17.2.4Reserved for Future Use17-313617.2.5Assumed Minutes of Use17-313717.3Special Access Service- Grand River Mutual Telephone Company-Missouri 17-313817.3.1Surcharge for Special Access Service.17-313817.3.2Reserved For Future Use17-313917.3.3Reserved For Future Use17-314017.3.4Voice Grade Service17-314117.3.5Reserved For Future Use17-314117.3.6Reserved For Future Use17-314217.3.7Digital Data Service17-314817.3.8High Capacity Service17-315317.3.9Individual Case Filings17-315317.3.10Reserved For Future Use17-315417.4Other Services - Grand River Mutual Telephone Company-Missouri17-315617.4.1Access Ordering17-3156						
17.2.5 Assumed Minutes of Use17-313717.3 Special Access Service- Grand River Mutual Telephone Company-Missouri17.3.1 Surcharge for Special Access Service17-313817.3.2 Reserved For Future Use17-313917.3.3 Reserved For Future Use17-314017.3.4 Voice Grade Service17-314117.3.5 Reserved For Future Use17-314517.3.6 Reserved For Future Use17-314717.3.7 Digital Data Service17-314817.3.8 High Capacity Service17-315017.3.9 Individual Case Filings17-315417.4Other Services - Grand River Mutual Telephone Company-Missouri17-315617.4.1 Access Ordering17-3166			17.2.3 End Office			
17.3Special Access Service - Grand River Mutual Telephone Company-Missouri 17-313817.3.1Surcharge for Special Access Service17-313817.3.2Reserved For Future Use17-313917.3.3Reserved For Future Use17-314017.3.4Voice Grade Service17-314117.3.5Reserved For Future Use17-314517.3.6Reserved For Future Use17-314717.3.7Digital Data Service17-314817.3.8High Capacity Service17-315017.3.9Individual Case Filings17-315417.4Other Services - Grand River Mutual Telephone Company-Missouri17-315617.4.1Access Ordering17-3156						
17.3.1       Surcharge for Special Access Service.       17.3138         17.3.2       Reserved For Future Use       17.3139         17.3.3       Reserved For Future Use       17.3141         17.3.4       Voice Grade Service       17.3141         17.3.5       Reserved For Future Use       17.3145         17.3.6       Reserved For Future Use       17.3145         17.3.7       Digital Data Service       17.3148         17.3.8       High Capacity Service       17.3150         17.3.9       Individual Case Filings       17.3153         17.3.10       Reserved For Future Use       17.3154         17.4       Other Services - Grand River Mutual Telephone Company-Missouri       17.3156         17.4.1       Access Ordering       17.3156			17.2.5 Assumed Minutes of Use			
17.3.2       Reserved For Future Use       17-3139         17.3.3       Reserved For Future Use       17-3140         17.3.4       Voice Grade Service       17-3141         17.3.5       Reserved For Future Use       17-3145         17.3.6       Reserved For Future Use       17-3147         17.3.7       Digital Data Service       17-3148         17.3.8       High Capacity Service       17-3150         17.3.9       Individual Case Filings       17-3153         17.3.10       Reserved For Future Use       17-3154         17.4       Other Services       - Grand River Mutual Telephone Company-Missouri       17-3156         17.4.1       Access Ordering       17-3156		17.3	Special Access Service - Grand River Mutual Telephone Company-Missouri 17-3138			
17.3.2       Reserved For Future Use       17-3139         17.3.3       Reserved For Future Use       17-3140         17.3.4       Voice Grade Service       17-3141         17.3.5       Reserved For Future Use       17-3145         17.3.6       Reserved For Future Use       17-3147         17.3.7       Digital Data Service       17-3148         17.3.8       High Capacity Service       17-3150         17.3.9       Individual Case Filings       17-3153         17.3.10       Reserved For Future Use       17-3154         17.4       Other Services       - Grand River Mutual Telephone Company-Missouri       17-3156         17.4.1       Access Ordering       17-3156			17.3.1 Surcharge for Special Access Service			
17.3.3       Reserved For Future Use       17-3140         17.3.4       Voice Grade Service       17-3141         17.3.5       Reserved For Future Use       17-3145         17.3.6       Reserved For Future Use       17-3147         17.3.7       Digital Data Service       17-3148         17.3.8       High Capacity Service       17-3150         17.3.9       Individual Case Filings       17-3153         17.3.10       Reserved For Future Use       17-3154         17.4       Other Services       - Grand River Mutual Telephone Company-Missouri       17-3156         17.4.1       Access Ordering       17-3156			17.3.2 Reserved For Future Use			
17.3.4       Voice Grade Service       17-3141         17.3.5       Reserved For Future Use       17-3145         17.3.6       Reserved For Future Use       17-3147         17.3.7       Digital Data Service       17-3148         17.3.8       High Capacity Service       17-3150         17.3.9       Individual Case Filings       17-3153         17.3.10       Reserved For Future Use       17-3154         17.4       Other Services       - Grand River Mutual Telephone Company-Missouri       17-3156         17.4.1       Access Ordering       17-3156						
17.3.5       Reserved For Future Use       17-3145         17.3.6       Reserved For Future Use       17-3147         17.3.7       Digital Data Service       17-3148         17.3.8       High Capacity Service       17-3150         17.3.9       Individual Case Filings       17-3153         17.3.10       Reserved For Future Use       17-3154         17.4       Other Services       - Grand River Mutual Telephone Company-Missouri       17-3156         17.4.1       Access Ordering       17-3156						
17.3.6       Reserved For Future Use       17-3147         17.3.7       Digital Data Service       17-3148         17.3.8       High Capacity Service       17-3150         17.3.9       Individual Case Filings       17-3153         17.3.10       Reserved For Future Use       17-3154         17.4       Other Services       - Grand River Mutual Telephone Company-Missouri       17-3156         17.4.1       Access Ordering       17-3156						
17.3.7 Digital Data Service.17-314817.3.8 High Capacity Service17-315017.3.9 Individual Case Filings17-315317.3.10 Reserved For Future Use17-315417.4Other Services17.4.1 Access Ordering.17-3156						
<ul> <li>17.3.8 High Capacity Service</li></ul>						
<ul> <li>17.3.9 Individual Case Filings</li></ul>						
<ul> <li>17.3.10 Reserved For Future Use</li></ul>						
<ul> <li>17.4 <u>Other Services</u> - Grand River Mutual Telephone Company-Missouri</li></ul>			17.219 Deserved East Fillings			
17.4.1 Access Ordering 17-3156			17.3.10 Reserved For Future Use			
		17.4	Other Services - Grand River Mutual Telephone Company-Missouri 17-3156			
			17.4.1 Access Ordering 17-3156			
1/.4.2 Additional Engineering 1/-515/			17.4.2 Additional Engineering 17-3157			
17.4.3 Additional Labor 17-3158						
17.4.7 Specialized Service or Arrangements						
17.4.8 Public Packet Data Network 17-3160			17.4.8 Public Packet Data Network			

(C)

(N)

### ACCESS SERVICE

# TABLE OF CONTENTS (Cont'd)

17.	RATES	S AND CHARGES – Highland Telephone Cooperative 17-3	187
	17.1	Common Line Access Service – Highland Telephone Cooperative 17-3	187
		17.1.1End User Access Service17-317.1.2Federal Universal Service Charge (FUSC)17-3	187 187
	17.2	Switched Access Service - Highland Telephone Cooperative	188
		17.2.1       Nonrecurring Charges       17-3         17.2.2       Local Transport       17-3         17.2.3       End Office       17-3         17.2.4       Reserved for Future Use       17-3         17.2.5       Assumed Minutes of Use       17-3	189 193 194
	17.3	Special Access Service - Highland Telephone Cooperative 17-3	196
		17.3.1Surcharge for Special Access Service.17-317.3.2Metallic Service.17-317.3.3Telegraph Service17-317.3.4Voice Grade Service.17-317.3.5Program Audio Service.17-317.3.6Video Service.17-317.3.7Digital Data Service.17-317.3.8High Capacity Service17-317.3.9Individual Case Filings17-317.3.10Synchronous Optical Channel Service.17-3	197 198 199 203 205 206 208 211
	17.4	Other Services - Highland Telephone Cooperative	214
		17.4.1Access Ordering.17-3317.4.2Additional Engineering.17-3317.4.3Additional Labor.17-3317.4.4Miscellaneous Services.17-3317.4.5Special Federal Government Access Services.17-3317.4.6Special Facilities Routing of Access Services.17-3317.4.7Specialized Service or Arrangements.17-3317.4.8Public Packet Data Network.17-33	215 216 218 224 225 226

(N)

### ACCESS SERVICE

# TABLE OF CONTENTS (Cont'd)

17.	RATES	S AND CHARGES – Industry Telephone Company	17-3242
	17.1	Common Line Access Service – Industry Telephone Company	17-3242
		<ul><li>17.1.1 End User Access Service</li><li>17.1.2 Federal Universal Service Charge (FUSC)</li></ul>	17-3242 17-3242
	17.2	Switched Access Service - Industry Telephone Company	17-3243
		<ul> <li>17.2.1 Nonrecurring Charges</li></ul>	17-3245 17-3248 17-3249
	17.3	Special Access Service - Industry Telephone Company	17-3251
		<ul> <li>17.3.1 Surcharge for Special Access Service</li></ul>	17-3252 17-3253 17-3254 17-3258 17-3260 17-3261 17-3263 17-3266
	17.4	Other Services - Industry Telephone Company	17-3269
		<ul> <li>17.4.1 Access Ordering</li> <li>17.4.2 Additional Engineering</li></ul>	17-3270 17-3271 17-3273 17-3279 17-3280 17-3281

#### ACCESS SERVICE

## TABLE OF CONTENTS (Cont'd)

			_	
17.	RATES	AND CHARGES – Lumos	Telephone of Botetourt Inc.	17-3298
	17.1	Common Line Access Serv	ice – Lumos Telephone of Botetourt Inc	17-3298
		17.1.1End User Access Sector17.1.2Federal Universal Sector	ervice ervice Charge (FUSC)	17-3298 17-3298
	17.2	Switched Access Service - I	Lumos Telephone of Botetourt Inc	17-3299
		17.2.2Local Transport17.2.3End Office17.2.4Reserved for Future	ges 9 Use 1 Use	17-3300 17-3304 17-3305
	17.3	Special Access Service - Lu	mos Telephone of Botetourt Inc	17-3307
		<ul> <li>17.3.2 Reserved For Futur</li> <li>17.3.3 Reserved For Futur</li> <li>17.3.4 Voice Grade Servic</li> <li>17.3.5 Reserved For Futur</li> <li>17.3.6 Reserved For Futur</li> <li>17.3.7 Digital Data Service</li> <li>17.3.8 High Capacity Serv</li> </ul>	al Access Service e Use e Use e Use e Use e use e ice ings	17-3308 17-3309 17-3310 17-3314 17-3316 17-3317 17-3319
	17.4	<u> Other Services</u> - Lumos Tel	ephone of Botetourt Inc.	17-3325
		<ul> <li>17.4.2 Additional Enginee</li> <li>17.4.3 Additional Labor</li> <li>17.4.4 Miscellaneous Serv</li> <li>17.4.5 Special Federal Go</li> <li>17.4.6 Special Facilities R</li> </ul>	ring ices vernment Access Services outing of Access Services or Arrangements	17-3326 17-3327 17-3329 17-3335 17-3336

(D)

(D)

### ACCESS SERVICE

## TABLE OF CONTENTS (Cont'd)

RATE	ES AND CHARGES – Mark Twain Rural Telephone Company 17-3356
17.1	Common Line Access Service – Mark Twain Rural Telephone Company 17-3356
	17.1.1 End User Access Service
	<ul><li>17.1.2 Federal Universal Service Charge (FUSC)</li></ul>
17.2	Switched Access Service - Mark Twain Rural Telephone Company
	17.2.1 Nonrecurring Charges
	17.2.2 Local Transport
	17.2.3 End Office
	17.2.4 Reserved for Future Use
	17.2.5 Assumed Minutes of Use
17.3	Special Access Service - Mark Twain Rural Telephone Company 17-3365
	17.3.1 Surcharge for Special Access Service
	17.3.2 Metallic Service 17-3366
	17.3.3 Telegraph Service 17-3367
	17.3.4 Voice Grade Service
	17.3.5 Program Audio Service 17-3372
	17.3.6 Video Service
	17.3.7 Digital Data Service 17-3375
	17.3.8 High Capacity Service
	17.3.9 Individual Case Filings
	17.3.10 Synchronous Optical Channel Service 17-3381
17.4	Other Services - Mark Twain Rural Telephone Company 17-3383
	17.4.1 Access Ordering
	17.4.2 Additional Engineering
	17.4.3 Additional Labor 17-3385
	17.4.4 Miscellaneous Services
	17.4.5 Special Federal Government Access Services
	17.4.6 Special Facilities Routing of Access Services
	17.4.7 Specialized Service or Arrangements
	17.4.8 Public Packet Data Network

### ACCESS SERVICE

## TABLE OF CONTENTS (Cont'd)

17.	RATES	S AND CHARGES – Mid-Plains Rural Tel. Coop., Inc 17-3414
	17.1	Common Line Access Service – Mid-Plains Rural Tel. Coop., Inc 17-3414
		17.1.1 End User Access Service
		17.1.2 Federal Universal Service Charge (FUSC) 17-3414
	17.2	Switched Access Service - Mid-Plains Rural Tel. Coop., Inc
		17.2.1 Nonrecurring Charges
		17.2.2 Local Transport
		17.2.3 End Office
		17.2.4 Reserved for Future Use
		17.2.5 Assumed Minutes of Use
	17.3	Special Access Service - Mid-Plains Rural Tel. Coop., Inc
		17.3.1 Surcharge for Special Access Service
		17.3.2 Reserved For Future Use
		17.3.3 Reserved For Future Use
		17.3.4 Voice Grade Service
		17.3.5 Reserved For Future Use
		17.3.6 Reserved For Future Use
		17.3.7 Digital Data Service
		17.3.8 High Capacity Service
		17.3.9 Individual Case Filings
		17.3.10 Reserved For Future Use
	17.4	Other Services - Mid-Plains Rural Tel. Coop., Inc 17-3441
		17.4.1 Access Ordering
		17.4.2 Additional Engineering
		17.4.3 Additional Labor
		17.4.4 Miscellaneous Services
		17.4.5 Special Federal Government Access Services
		17.4.6 Special Facilities Routing of Access Services
		17.4.7 Specialized Service or Arrangements
		17.4.8 Public Packet Data Network

### ACCESS SERVICE

## TABLE OF CONTENTS (Cont'd)

17.	RATES	S AND CHARGES – Pineland Telephone Cooperative, Inc.	17-3472
	17.1	<u>Common Line Access Service</u> – Pineland Telephone Cooperative, Inc	17-3472
		<ul><li>17.1.1 End User Access Service</li><li>17.1.2 Federal Universal Service Charge (FUSC)</li></ul>	17-3472 17-3472
	17.2	Switched Access Service - Pineland Telephone Cooperative, Inc	17-3473
		<ul> <li>17.2.1 Nonrecurring Charges</li></ul>	17-3474 17-3477 17-3479
	17.3	Special Access Service - Pineland Telephone Cooperative, Inc	17-3481
		<ul> <li>17.3.1 Surcharge for Special Access Service.</li> <li>17.3.2 Reserved For Future Use</li> <li>17.3.3 Reserved For Future Use</li> <li>17.3.4 Voice Grade Service</li></ul>	17-3482 17-3483 17-3484 17-3488 17-3490 17-3491 17-3493 17-3496
	17.4	Other Services - Pineland Telephone Cooperative, Inc.	17-3499
		<ul> <li>17.4.1 Access Ordering</li></ul>	17-3500 17-3501 17-3503 17-3509 17-3510 17-3511

(C)

(N)

### ACCESS SERVICE

# TABLE OF CONTENTS (Cont'd)

17.	RATES	<u>S AND CHARGES</u> – Twin Lakes Telephone Cooperative Corp	17-3530
	17.1	Common Line Access Service – Twin Lakes Telephone Cooperative Corp	17-3530
		<ul><li>17.1.1 End User Access Service</li><li>17.1.2 Federal Universal Service Charge (FUSC)</li></ul>	17-3530 17-3530
	17.2	Switched Access Service - Twin Lakes Telephone Cooperative Corp	17-3531
		<ul> <li>17.2.1 Nonrecurring Charges</li></ul>	17-3532 17-3536 17-3537
	17.3	Special Access Service - Twin Lakes Telephone Cooperative Corp	17-3539
		<ul> <li>17.3.1 Surcharge for Special Access Service</li></ul>	17-3540 17-3541 17-3542 17-3546 17-3548 17-3549 17-3551 17-3554
	17.4	Other Services - Twin Lakes Telephone Cooperative Corp.	17-3557
		<ul> <li>17.4.1 Access Ordering</li> <li>17.4.2 Additional Engineering</li> <li>17.4.3 Additional Labor</li> <li>17.4.4 Miscellaneous Services</li> <li>17.4.5 Special Federal Government Access Services</li> <li>17.4.6 Special Facilities Routing of Access Services</li></ul>	17-3558 17-3559 17-3561 17-3567 17-3568 17-3569

(N)

17.

Page No.

### ACCESS SERVICE

# TABLE OF CONTENTS (Cont'd)

RATE	ES AND C	CHARGES – Wilkes Telephone & Electric Company, Inc 17-3588
17.1	Commo	on Line Access Service – Wilkes Telephone & Electric Company, Inc. 17-3588
	17.1.1	End User Access Service
	17.1.2	Federal Universal Service Charge (FUSC) 17-3588
17.2	Switche	ed Access Service - Wilkes Telephone & Electric Company, Inc 17-3589
		Nonrecurring Charges
		Local Transport
		End Office
		Reserved for Future Use
	17.2.5	Assumed Minutes of Use
17.3	<u>Special</u>	Access Service - Wilkes Telephone & Electric Company, Inc 17-3597
	17.3.1	Surcharge for Special Access Service
	17.3.2	Reserved For Future Use
	17.3.3	Reserved For Future Use
	17.3.4	Voice Grade Service
		Reserved For Future Use 17-3604
		Reserved For Future Use
	17.3.7	Reserved For Future Use 17-3607
	17.3.8	High Capacity Service
	17.3.9	Individual Case Filings
	17.3.10	Reserved For Future Use
17.4	Other S	Services - Wilkes Telephone & Electric Company, Inc 17-3615
	17.4.1	Access Ordering
	17.4.2	Additional Engineering
	17.4.3	
	17.4.4	
	17.4.5	Special Federal Government Access Services
	17.4.6	Special Facilities Routing of Access Services
	17.4.7	Specialized Service or Arrangements 17-3627
	17.4.8	Public Packet Data Network

(C)

### ACCESS SERVICE

## TABLE OF CONTENTS (Cont'd)

17.	RATES	S AND CHARGES – Bruce Telephone Company, Inc 17	7-3646
	17.1	Common Line Access Service – Bruce Telephone Company, Inc 17	7-3646
		17.1.1End User Access Service1717.1.2Federal Universal Service Charge (FUSC)17	7-3646 7-3646
	17.2	Switched Access Service - Bruce Telephone Company, Inc 17	7-3647
		17.2.1       Nonrecurring Charges       17         17.2.2       Local Transport       17         17.2.3       End Office       17         17.2.4       Reserved for Future Use       17         17.2.5       Assumed Minutes of Use       17	7-3648 7-3652 7-3653
	17.3	Special Access Service - Bruce Telephone Company, Inc 17	7-3655
		17.3.1Surcharge for Special Access Service.1717.3.2Metallic Service1717.3.3Telegraph Service1717.3.4Voice Grade Service1717.3.5Program Audio Service.1717.3.6Video Service.1717.3.7Digital Data Service1717.3.8High Capacity Service1717.3.9Individual Case Filings17	7-3656 7-3657 7-3658 7-3662 7-3664 7-3665 7-3667
	17.4	Other Services - Bruce Telephone Company, Inc	7-3673
		17.4.1Access Ordering.1717.4.2Additional Engineering.1717.4.3Additional Labor.1717.4.4Miscellaneous Services.1717.4.5Special Federal Government Access Services .1717.4.6Special Facilities Routing of Access Services .1717.4.7Specialized Service or Arrangements .17	7-3674 7-3675 7-3677 7-3683 7-3684

(D)

(D)

### ACCESS SERVICE

## TABLE OF CONTENTS (Cont'd)

17.	RATES	AND CH	ARGES – Chickamauga Telephone Corporation	17-3704
	17.1	Common	Line Access Service – Chickamauga Telephone Corporation	17-3704
		17.1.1 En 17.1.2 Fe	nd User Access Service ederal Universal Service Charge (FUSC)	17-3704 17-3704
	17.2	Switched	Access Service - Chickamauga Telephone Corporation	17-3705
		17.2.2 Lo 17.2.3 En 17.2.4 Ro	onrecurring Charges ocal Transport nd Office eserved for Future Use ssumed Minutes of Use	17-3706 17-3710 17-3711
	17.3	Special A	ccess Service - Chickamauga Telephone Corporation	17-3713
		17.3.2 M 17.3.3 To 17.3.4 V 17.3.5 Pr 17.3.6 V 17.3.7 D 17.3.8 H	urcharge for Special Access Service Ietallic Service elegraph Service oice Grade Service rogram Audio Service ideo Service igital Data Service igh Capacity Service idividual Case Filings	17-3714 17-3715 17-3716 17-3720 17-3722 17-3723 17-3725
	17.4	Other Ser	vices - Chickamauga Telephone Corporation	17-3731
		17.4.2 A 17.4.3 A 17.4.4 M 17.4.5 S <sub>I</sub> 17.4.6 S <sub>I</sub>	ccess Ordering dditional Engineering dditional Labor liscellaneous Services pecial Federal Government Access Services pecial Facilities Routing of Access Services pecialized Service or Arrangements	17-3732 17-3733 17-3735 17-3741 17-3742

(D)

(D)

## TABLE OF CONTENTS (Cont'd)

			<u>Page No.</u>
17.	RATE	<u>S AND CHARGES</u> – Fulton Telephone Company, Inc	17-3762
	17.1	Common Line Access Service – Fulton Telephone Company, Inc.	17-3762
		<ul><li>17.1.1 End User Access Service</li><li>17.1.2 Federal Universal Service Charge (FUSC)</li></ul>	17-3762 17-3762
	17.2	Switched Access Service - Fulton Telephone Company, Inc.	17-3763
		<ul> <li>17.2.1 Nonrecurring Charges</li> <li>17.2.2 Local Transport</li> <li>17.2.3 End Office</li> <li>17.2.4 Reserved for Future Use</li></ul>	17-3764 17-3768 17-3769
	17.3	Special Access Service - Fulton Telephone Company, Inc.	17-3771
		<ul> <li>17.3.1 Surcharge for Special Access Service</li></ul>	17-3772 17-3773 17-3774 17-3778 17-3780 17-3781 17-3783
	17.4	Other Services - Fulton Telephone Company, Inc	17-3798
		<ul> <li>17.4.1 Access Ordering</li></ul>	17-3790 17-3791 17-3793 17-3799 17-3800

(D)

(D)

### ACCESS SERVICE

## TABLE OF CONTENTS (Cont'd)

17.	RATES	S AND CHARGES – Mound Bayou Telephone & Communications, Inc 17-3820
	17.1	<u>Common Line Access Service</u> – Mound Bayou Telephone & Communications, Inc
		17.1.1End User Access Service17-382017.1.2Federal Universal Service Charge (FUSC)17-3820
	17.2	<u>Switched Access Service</u> – Mound Bayou Telephone & Communications, Inc
		17.2.1       Nonrecurring Charges       17-3821         17.2.2       Local Transport       17-3822         17.2.3       End Office       17-3826         17.2.4       Reserved for Future Use       17-3827         17.2.5       Assumed Minutes of Use       17-3828
	17.3	<u>Special Access Service</u> – Mound Bayou Telephone & Communications, Inc
		17.3.1       Surcharge for Special Access Service.       17-3829         17.3.2       Metallic Service       17-3830         17.3.3       Telegraph Service       17-3831         17.3.4       Voice Grade Service       17-3832         17.3.5       Program Audio Service       17-3836         17.3.6       Video Service       17-3838         17.3.7       Digital Data Service       17-3839         17.3.8       High Capacity Service       17-3841         17.3.9       Individual Case Filings       17-3844
	17.4	Other ServicesMound Bayou Telephone & Communications, Inc.17-384717.4.1Access Ordering.17-384717.4.2Additional Engineering.17-384817.4.3Additional Labor.17-384917.4.4Miscellaneous Services.17-385117.4.5Special Federal Government Access Services17-385717.4.6Special Facilities Routing of Access Services17-385817.4.7Specialized Service or Arrangements17-3859

(D)

(D)

(N)

### ACCESS SERVICE

# TABLE OF CONTENTS (Cont'd)

7.	RATE	S AND CHARGES – Knology Total Communications, Inc	17-3878
	17.1	Common Line Access Service - Knology Total Communications, Inc.	17-3878
		17.1.1 End User Access Service	
		17.1.2 Federal Universal Service Charge (FUSC)	17-3878
	17.2	Switched Access Service - Knology Total Communications, Inc	17-3879
		17.2.1 Nonrecurring Charges	
		17.2.2 Local Transport	
		17.2.3 End Office.	
		17.2.4 Reserved for Future Use	
		17.2.5 Assumed Minutes of Use	
	17.3	Special Access Service - Knology Total Communications, Inc.	17-3885
		17.3.1 Surcharge for Special Access Service	17-3885
		17.3.2 Metallic Service	
		17.3.3 Telegraph Service	17-3887
		17.3.4 Voice Grade Service	17-3888
		17.3.5 Program Audio Service	17-3892
		17.3.6 Video Service	
		17.3.7 Digital Data Service	
		17.3.8 High Capacity Service	17-3896
		17.3.9 Individual Case Filings	17-3899
	17.4	Other Services - Knology Total Communications, Inc	17-3900
		17.4.1 Access Ordering	17-3900
		17.4.2 Additional Engineering	17-3901
		17.4.3 Additional Labor	17-3902
		17.4.4 Miscellaneous Services	17-3904
		17.4.5 Special Federal Government Access Services	
		17.4.6 Special Facilities Routing of Access Services	
		17.4.7 Specialized Service or Arrangements	17-3912

(N)

(N)

### ACCESS SERVICE

### TABLE OF CONTENTS (Cont'd)

17.	RATES	S AND CHARGES – Valley Telephone Co., LLC.	. 17-3913
	17.1	Common Line Access Service – Valley Telephone Co., LLC.	. 17-3913
		<ul><li>17.1.1 End User Access Service</li><li>17.1.2 Federal Universal Service Charge (FUSC)</li></ul>	
	17.2	Switched Access Service - Valley Telephone Co., LLC.	. 17-3914
		<ul> <li>17.2.1 Nonrecurring Charges</li></ul>	. 17-3915 . 17-3917 . 17-3918
	17.3	Special Access Service - Valley Telephone Co., LLC.	. 17-3920
		<ul> <li>17.3.1 Surcharge for Special Access Service</li></ul>	. 17-3921 . 17-3922 . 17-3923 . 17-3927 . 17-3928 . 17-3929 . 17-3931
	17.4	Other Services- Valley Telephone Co., LLC.17.4.1Access Ordering.17.4.2Additional Engineering.17.4.3Additional Labor.17.4.4Miscellaneous Services.17.4.5Special Federal Government Access Services .17.4.6Special Facilities Routing of Access Services .17.4.7Specialized Service or Arrangements .	. 17-3935 . 17-3936 . 17-3937 . 17-3939 . 17-3945 . 17-3946

(N)

### ACCESS SERVICE

## TABLE OF CONTENTS (Cont'd)

17.	RATES	S AND CHARGES – Blountsville Telephone LLC 17	7-3948
	17.1	Common Line Access Service – Blountsville Telephone LLC	7-3948
		17.1.1 End User Access Service	7-3948
		17.1.2 Federal Universal Service Charge (FUSC)	7-3948
	17.2	Switched Access Service - Blountsville Telephone LLC	7-3949
		17.2.1 Nonrecurring Charges	7-3949
		17.2.2 Local Transport	7-3950
		17.2.3 End Office	7-3954
		17.2.4 Reserved for Future Use	
		17.2.5 Assumed Minutes of Use	7-3956
	17.3	Special Access Service - Blountsville Telephone LLC	7-3957
		17.3.1 Surcharge for Special Access Service	7-3957
		17.3.2 Metallic Service	
		17.3.3 Telegraph Service	
		17.3.4 Voice Grade Service	
		17.3.5 Program Audio Service	
		17.3.6 Video Service	
		17.3.7 Digital Data Service	
		17.3.8 High Capacity Service	7-3969
		17.3.9 Individual Case Filings	7-3972
	17.4	Other Services - Blountsville Telephone LLC	7-3975
		17.4.1 Access Ordering	7-3975
		17.4.2 Additional Engineering	
		17.4.3 Additional Labor	

17.4.3	Additional Labor	
17.4.4	Miscellaneous Services	
17.4.5	Special Federal Government Access Services	
	Special Facilities Routing of Access Services	
	Specialized Service or Arrangements	

(D)

(D)

## TABLE OF CONTENTS (Cont'd)

			<u>Page No.</u>
17.	RATES	S AND CHARGES – Granby Telephone LLC	17-4003
	17.1	Common Line Access Service – Granby Telephone LLC	17-4003
		<ul><li>17.1.1 End User Access Service</li><li>17.1.2 Federal Universal Service Charge (FUSC)</li></ul>	
	17.2	Switched Access Service - Granby Telephone LLC	17-4004
		<ul> <li>17.2.1 Nonrecurring Charges</li></ul>	17-4005 17-4009 17-4010
	17.3	Special Access Service - Granby Telephone LLC	17-4012
		<ul> <li>17.3.1 Surcharge for Special Access Service.</li> <li>17.3.2 Metallic Service</li></ul>	17-4013 17-4014 17-4015 17-4019 17-4021 17-4022 17-4024
	17.4	Other Services - Granby Telephone LLC 17.4.1 Access Ordering 17.4.2 Additional Engineering 17.4.3 Additional Labor	17-4030 17-4031
		<ul> <li>17.4.5 Additional Easterna Easterna Easterna Easterna Easterna Easterna Easterna Easterna Easterna Easterna Easterna Easterna Easterna Easterna Easterna Easterna Easterna Easterna Easterna Easterna Easterna Easterna Easterna Easterna Easterna Easterna Easterna Easterna Easterna Easterna Easterna Easterna Easterna Easterna Easterna Easterna Easterna Easterna Easterna Easterna Easterna Easterna Easterna Easterna Easterna Easterna Easterna Easterna Easterna Easterna Easterna Easterna Easterna Easterna Easterna Easterna Easterna Easterna Easterna Easterna Easterna Easterna Easterna Easterna Easterna Easterna Easterna Easterna Easterna Easterna Easterna Easterna Easterna Easterna Easterna Easterna Easterna Easterna Easterna Easterna Easterna Easterna Easterna Easterna Easterna Easterna Easterna Easterna Easterna Easterna Easterna Easterna Easterna Easterna Easterna Easterna Easterna Easterna Easterna Easterna Easterna Easterna Easterna Easterna Easterna Easterna Easterna Easterna Easterna Easterna Easterna Easterna Easterna Easterna Easterna Easterna Easterna Easterna Easterna Easterna Easterna Easterna Easterna Easterna Easterna Easterna Easterna Easterna Easterna Easterna Easterna Easterna Easterna Easterna Easterna Easterna Easterna Easterna Easterna Easterna Easterna Easterna Easterna Easterna Easterna Easterna Easterna Easterna Easterna Easterna Easterna Easterna Easterna Easterna Easterna Easterna Easterna Easterna Easterna Easterna Easterna Easterna Easterna Easterna Easterna Easterna Easterna Easterna Easterna Easterna Easterna Easterna Easterna Easterna Easterna Easterna Easterna Easterna Easterna Easterna Easterna Easterna Easterna Easterna Easterna Easterna Easterna Easterna Easterna Easterna Easterna Easterna Easterna Easterna Easterna Easterna Easterna Easterna Easterna Easterna Easterna Easterna Easterna Easterna Easterna Easterna Easterna Easterna Easterna Easterna Easterna Easterna Easterna Easterna Easterna Easterna Easterna Easterna Easterna Easterna Easterna Easterna Easterna Easterna Eas</li></ul>	17-4034 17-4040 17-4041

(D)

(D)

# TABLE OF CONTENTS (Cont'd)

			<u>Page No.</u>
17.	RATE	<u>S AND CHARGES</u> – Hopper Telecommunications LLC	17-4059
	17.1	Common Line Access Service – Hopper Telecommunications LLC	17-4059
		<ul><li>17.1.1 End User Access Service</li><li>17.1.2 Federal Universal Service Charge (FUSC)</li></ul>	17-4059 17-4059
	17.2	Switched Access Service - Hopper Telecommunications LLC	17-4060
		<ul> <li>17.2.1 Nonrecurring Charges</li></ul>	17-4061 17-4065 17-4066
	17.3	Special Access Service - Hopper Telecommunications LLC	17-4068
		<ul> <li>17.3.1 Surcharge for Special Access Service</li></ul>	17-4069 17-4070 17-4071 17-4075 17-4077 17-4078 17-4080
	17.4	Other Services - Hopper Telecommunications LLC	17-4086
		<ul> <li>17.4.1 Access Ordering</li> <li>17.4.2 Additional Engineering</li> <li>17.4.3 Additional Labor</li> <li>17.4.4 Miscellaneous Services</li> <li>17.4.5 Special Federal Government Access Services</li> <li>17.4.6 Special Facilities Routing of Access Services</li> <li>17.4.7 Specialized Service or Arrangements</li></ul>	17-4087 17-4088 17-4090 17-4096 17-4097

(D)

## TABLE OF CONTENTS (Cont'd)

		<u>Pa</u>	age No.
17.	RATES	<u>S AND CHARGES</u> – Mid-Maine Telecom LLC 1	7-4114
	17.1	Common Line Access Service – Mid-Maine Telecom LLC 1	7-4114
		17.1.1End User Access Service117.1.2Federal Universal Service Charge (FUSC)1	
	17.2	Switched Access Service - Mid-Maine Telecom LLC 1	7-4115
		17.2.1Nonrecurring Charges117.2.2Local Transport117.2.3End Office117.2.4Reserved for Future Use117.2.5Assumed Minutes of Use1	7-4116 7-4120 7-4121
	17.3	Special Access Service - Mid-Maine Telecom LLC 1	7-4123
		17.3.1Surcharge for Special Access Service	7-4124 7-4125 7-4126 7-4130 7-4132 7-4133 7-4135
	17.4	Other Services - Mid-Maine Telecom LLC 1	7-4141
		17.4.1Access Ordering.117.4.2Additional Engineering.117.4.3Additional Labor.117.4.4Miscellaneous Services.117.4.5Special Federal Government Access Services117.4.6Special Facilities Routing of Access Services117.4.7Specialized Service or Arrangements1	7-4142 7-4143 7-4145 7-4151 7-4151

(D)

(D)

### ACCESS SERVICE

## TABLE OF CONTENTS (Cont'd)

17.	RATES	S AND CHARGES – Otelco Mid-Missouri LLC 17	7-4169
	17.1	Common Line Access Service – Otelco Mid-Missouri LLC 17	7-4169
		17.1.1End User Access Service1717.1.2Federal Universal Service Charge (FUSC)17	7-4169 7-4169
	17.2	Switched Access Service - Otelco Mid-Missouri LLC	7-4170
		17.2.1Nonrecurring Charges1717.2.2Local Transport1717.2.3End Office1717.2.4Reserved for Future Use1717.2.5Assumed Minutes of Use17	7-4171 7-4175 7-4176
	17.3	Special Access Service - Otelco Mid-Missouri LLC 17	7-4178
		17.3.1Surcharge for Special Access Service.1717.3.2Metallic Service1717.3.3Telegraph Service1717.3.4Voice Grade Service1717.3.5Program Audio Service.1717.3.6Video Service.1717.3.7Digital Data Service.1717.3.8High Capacity Service1717.3.9Individual Case Filings17	7-4179 7-4180 7-4181 7-4185 7-4185 7-4187 7-4188 7-4190
	17.4	Other Services - Otelco Mid-Missouri LLC	7-4196
		17.4.1Access Ordering.1717.4.2Additional Engineering.1717.4.3Additional Labor.1717.4.4Miscellaneous Services.1717.4.5Special Federal Government Access Services.1717.4.6Special Facilities Routing of Access Services.1717.4.7Specialized Service or Arrangements17	7-4197 7-4198 7-4200 7-4206 7-4207

(D)

(D)

### ACCESS SERVICE

## TABLE OF CONTENTS (Cont'd)

17.	RATES	S AND CHARGES – Pine Tree Telephone LLC
	17.1	Common Line Access Service – Pine Tree Telephone LLC 17-4224
		17.1.1 End User Access Service
		17.1.2 Federal Universal Service Charge (FUSC) 17-4224
	17.2	<u>Switched Access Service</u> - Pine Tree Telephone LLC
		17.2.1 Nonrecurring Charges
		17.2.2 Local Transport
		17.2.3 End Office
		17.2.4 Reserved for Future Use
		17.2.5 Assumed Minutes of Use
	17.3	Special Access Service - Pine Tree Telephone LLC 17-4233
		17.3.1 Surcharge for Special Access Service
		17.3.2 Metallic Service
		17.3.3 Telegraph Service
		17.3.4 Voice Grade Service
		17.3.5 Program Audio Service
		17.3.6 Video Service
		17.3.7 Digital Data Service
		17.3.8 High Capacity Service
		17.3.9 Individual Case Filings 17-4248
	17.4	Other Services - Pine Tree Telephone LLC
		17.4.1 Access Ordering
		17.4.2 Additional Engineering
		17.4.2 Additional Labor 17-4252

Additional Labor	. 17-4255
Miscellaneous Services	. 17-4255
Special Federal Government Access Services	. 17-4261
Specialized Service or Arrangements	
	Miscellaneous Services Special Federal Government Access Services Special Facilities Routing of Access Services

(D)

# TABLE OF CONTENTS (Cont'd)

ATES AND	CHARGES – Shoreham Telephone LLC	
	<u>CHAROLS</u> – Shorenanii Telephone LLC	17-4280
7.1 <u>Comm</u>	on Line Access Service – Shoreham Telephone LLC	17-4280
7.2 <u>Switch</u>	ed Access Service - Shoreham Telephone LLC	17-4281
17.2.2 17.2.3 17.2.4	Local Transport End Office Reserved for Future Use	17-4282 17-4286 17-4287
7.3 <u>Specia</u>	<u>l Access Service</u> - Shoreham Telephone LLC	17-4289
17.3.3 17.3.4 17.3.5 17.3.6 17.3.7 17.3.8	Metallic Service Telegraph Service Voice Grade Service Program Audio Service Video Service Digital Data Service High Capacity Service	17-4290 17-4291 17-4292 17-4296 17-4298 17-4299 17-4301
17.4.1 17.4.2 17.4.3 17.4.4 17.4.5	Access Ordering Additional Engineering Additional Labor Miscellaneous Services Special Federal Government Access Services Special Facilities Routing of Access Services	17-4307 17-4308 17-4309 17-4311 17-4317 17-4318
	17.1.1         17.1.2         7.2       Switch         17.2.1         17.2.2         17.2.3         17.2.4         17.2.5         7.3       Specia         17.3.1         17.3.2         17.3.3         17.3.4         17.3.5         17.3.6         17.3.7         17.3.8         17.3.9         7.4       Other         17.4.1         17.4.2         17.4.3         17.4.4         17.4.5         17.4.6	17.1.1       End User Access Service         17.1.2       Federal Universal Service Charge (FUSC)         7.2       Switched Access Service         17.2.1       Nonrecurring Charges         17.2.2       Local Transport         17.2.3       End Office         17.2.4       Reserved for Future Use         17.2.5       Assumed Minutes of Use         17.3       Special Access Service         17.3       Surcharge for Special Access Service         17.3.3       Telegraph Service         17.3.4       Voice Grade Service         17.3.5       Program Audio Service         17.3.6       Video Service         17.3.7       Digital Data Service         17.3.8       High Capacity Service         17.3.9       Individual Case Filings

(D)

(D)

## TABLE OF CONTENTS (Cont'd)

			<u>Page No.</u>
17.	RATE	S AND CHARGES – War Telephone LLC	17-4336
	17.1	Common Line Access Service – War Telephone LLC	17-4336
		<ul><li>17.1.1 End User Access Service</li><li>17.1.2 Federal Universal Service Charge (FUSC)</li></ul>	
	17.2	Switched Access Service - War Telephone LLC	17-4337
		<ul> <li>17.2.1 Nonrecurring Charges</li> <li>17.2.2 Local Transport</li> <li>17.2.3 End Office</li></ul>	17-4339 17-4342 17-4343
	17.3	Special Access Service - War Telephone LLC	17-4345
		<ul> <li>17.3.2 Metallic Service</li></ul>	17-4346 17-4347 17-4348 17-4352 17-4354 17-4355 17-4357
	17.4	Other Services - War Telephone LLC	17-4363
		<ul> <li>17.4.1 Access Ordering</li> <li>17.4.2 Additional Engineering</li> <li>17.4.3 Additional Labor</li> <li>17.4.4 Miscellaneous Services</li> <li>17.4.5 Special Federal Government Access Services</li> <li>17.4.6 Special Facilities Routing of Access Services</li> <li>17.4.7 Specialized Service or Arrangements</li></ul>	17-4364 17-4365 17-4367 17-4373 17-4374

(D)

(D)

### ACCESS SERVICE

# TABLE OF CONTENTS (Cont'd)

		———————————————————————————————————————	
17.	RATES	S AND CHARGES – Mutual Telephone Company 17	/-4391
	17.1	Common Line Access Service – Mutual Telephone Company 17	-4391
		17.1.1End User Access Service1717.1.2Federal Universal Service Charge (FUSC)17	'-4391 '-4391
	17.2	Switched Access Service - Mutual Telephone Company 17	-4392
		17.2.1Nonrecurring Charges1717.2.2Local Transport1717.2.3End Office1717.2.4Reserved for Future Use1717.2.5Assumed Minutes of Use17	7-4393 7-4397 7-4398
	17.3	Special Access Service - Mutual Telephone Company 17	/-4400
		17.3.1Surcharge for Special Access Service.1717.3.2Reserved For Future Use1717.3.3Reserved For Future Use1717.3.4Voice Grade Service1717.3.5Reserved For Future Use1717.3.6Reserved For Future Use1717.3.7Reserved For Future Use1717.3.8High Capacity Service1717.3.9Individual Case Filings17	7-4401 7-4402 7-4403 7-4407 7-4409 7-4410 7-4412
	17.4	Other Services - Mutual Telephone Company	/-4418
		17.4.1Access Ordering.1717.4.2Additional Engineering.1717.4.3Additional Labor.1717.4.4Miscellaneous Services.1717.4.5Special Federal Government Access Services.1717.4.6Special Facilities Routing of Access Services.1717.4.7Specialized Service or Arrangements.17	7-4419 7-4420 7-4422 7-4428 7-4429

(D)

(D)

### ACCESS SERVICE

# TABLE OF CONTENTS (Cont'd)

17.	RATES	S AND CHARGES – Northern Iowa Telephone Company 17-4	4449
	17.1	Common Line Access Service – Northern Iowa Telephone Company 17-4	4449
		17.1.1End User Access Service17-417.1.2Federal Universal Service Charge (FUSC)17-4	4449 4449
	17.2	Switched Access Service - Northern Iowa Telephone Company 17-4	4450
		17.2.1       Nonrecurring Charges       17-4         17.2.2       Local Transport       17-4         17.2.3       End Office       17-4         17.2.4       Reserved for Future Use       17-4         17.2.5       Assumed Minutes of Use       17-4	4451 4455 4456
	17.3	Special Access Service - Northern Iowa Telephone Company 17-4	4458
		17.3.1Surcharge for Special Access Service.17-417.3.2Reserved For Future Use17-417.3.3Reserved For Future Use17-417.3.4Voice Grade Service17-417.3.5Reserved For Future Use17-417.3.6Reserved For Future Use17-417.3.7Reserved For Future Use17-417.3.8High Capacity Service17-417.3.9Individual Case Filings17-4	4459 4460 4461 4465 4467 4468 4470
	17.4	Other Services - Northern Iowa Telephone Company	4476
		17.4.1Access Ordering	4477 4478 4480 4486 4487

(D)

(D)

# TABLE OF CONTENTS (Cont'd)

		<u> </u>	age No.
17.	RATE	<u>S AND CHARGES</u> – Webb-Dickens Telephone Corporation 1	7-4507
	17.1	Common Line Access Service – Webb-Dickens Telephone Corporation 1	7-4507
		17.1.1End User Access Service117.1.2Federal Universal Service Charge (FUSC)1	7-4507 7-4507
	17.2	Switched Access Service - Webb-Dickens Telephone Corporation 1	7-4508
		17.2.1Nonrecurring Charges117.2.2Local Transport117.2.3End Office117.2.4Reserved for Future Use117.2.5Assumed Minutes of Use1	7-4509 7-4513 7-4514
	17.3	Special Access Service - Webb-Dickens Telephone Corporation 1	
		17.3.1Surcharge for Special Access Service	7-4517 7-4518 7-4519 7-4523 7-4525 7-4526 7-4528
	17.4	Other Services - Webb-Dickens Telephone Corporation 1	7-4534
		17.4.1Access Ordering.117.4.2Additional Engineering.117.4.3Additional Labor.117.4.4Miscellaneous Services.117.4.5Special Federal Government Access Services.117.4.6Special Facilities Routing of Access Services.117.4.7Specialized Service or Arrangements.1	7-4535 7-4536 7-4538 7-4544 7-4545

(D)

(D)

#### ACCESS SERVICE

# TABLE OF CONTENTS (Cont'd)

17.	RATES	S AND CHARGES – Smithville Telephone Company 1	7-4565
	17.1	Common Line Access Service – Smithville Telephone Company 1	7-4565
		17.1.1End User Access Service117.1.2Federal Universal Service Charge (FUSC)1	7-4565 7-4565
	17.2	Switched Access Service - Smithville Telephone Company 1	7-4566
		17.2.1Nonrecurring Charges117.2.2Local Transport117.2.3End Office117.2.4Reserved for Future Use117.2.5Assumed Minutes of Use1	7-4567 7-4571 7-4572
	17.3	Special Access Service - Smithville Telephone Company 1	7-4574
		17.3.1Surcharge for Special Access Service.117.3.2Reserved For Future Use117.3.3Reserved For Future Use117.3.4Reserved For Future Use117.3.5Reserved For Future Use117.3.6Reserved For Future Use117.3.7Reserved For Future Use117.3.8High Capacity Service117.3.9Individual Case Filings117.3.10Reserved For Future Use1	7-4575 7-4576 7-4577 7-4581 7-4583 7-4584 17-4586 17-4589
	17.4	Other Services - Smithville Telephone Company 1	7-4592
		17.4.1Access Ordering.117.4.2Additional Engineering.117.4.3Additional Labor.117.4.4Miscellaneous Services.117.4.5Special Federal Government Access Services.117.4.6Special Facilities Routing of Access Services.117.4.7Specialized Service or Arrangements.1	7-4593 7-4594 7-4596 7-4602 7-4603

17.

Page No.

### ACCESS SERVICE

# TABLE OF CONTENTS (Cont'd)

RATE	S AND C	<u>CHARGES</u> – Tri-County Telephone Company, Inc. (AR) 17-4623
17.1	Commo	on Line Access Service - Tri-County Telephone Company, Inc. (AR) 17-4623
		End User Access Service
	17.1.2	rederar Oniversar Service Charge (105C) 17-4025
7.2	Switche	ed Access Service - Tri-County Telephone Company, Inc. (AR) 17-4624
	17.2.1	Nonrecurring Charges
		Local Transport
	17.2.3	End Office
	17.2.4	Reserved for Future Use 17-4630
		Assumed Minutes of Use 17-4631
7.3	<u>Special</u>	Access Service - Tri-County Telephone Company, Inc. (AR) 17-4632
	17.3.1	Surcharge for Special Access Service
	17.3.2	Reserved For Future Use
	17.3.3	Reserved For Future Use
	17.3.4	Voice Grade Service
		Reserved For Future Use 17-4639
	17.3.7	Reserved For Future Use 17-4642
		High Capacity Service 17-4644
	17.3.9	Individual Case Filings 17-4647
	17.3.10	Reserved For Future Use
7.4	Other S	ervices - Tri-County Telephone Company, Inc. (AR) 17-4650
	17.4.1	Access Ordering
	17.4.2	Additional Engineering
		Additional Labor
	17.4.5	Special Federal Government Access Services
		Special Facilities Routing of Access Services 17-4661
	17.4.7	Specialized Service or Arrangements 17-4662
	1748	Public Packet Data Network 17-4663

(C) (C) (C) (C) (C)

(C)

# TABLE OF CONTENTS (Cont'd)

Page No.

17.	Commu Telepho Compa Telepho Compa Telepho	<u>AND CHARGES</u> – TDS Telecom Companies-Group E	
	17.1	Common Line Access Service – TDS Telecom Companies-Group E 17-4681	
		17.1.1End User Access Service17-468117.1.2Federal Universal Service Charge (FUSC)17-4681	
	17.2	Switched Access Service - TDS Telecom Companies-Group E 17-4682	
		17.2.1       Nonrecurring Charges       17-4682         17.2.2       Local Transport       17-4683         17.2.3       End Office       17-4728         17.2.4       Reserved for Future Use       17-4743         17.2.5       Assumed Minutes of Use       17-4744	
	17.3	Special Access Service - TDS Telecom Companies-Group E 17-4745	
		17.3.1       Surcharge for Special Access Service.       17-4745         17.3.2       Reserved For Future Use       17-4746         17.3.3       Reesrved For Future Use       17-4747         17.3.4       Voice Grade Service       17-4748         17.3.5       Reserved For Future Use       17-4752         17.3.6       Reserved For Future Use       17-4752         17.3.6       Reserved For Future Use       17-4754         17.3.7       Digital Data Service       17-4755         17.3.8       High Capacity Service       17-4757         17.3.9       Individual Case Filings       17-4760         17.3.10       Synchronous Optical Channel Service       17-4761	
	17.4	Other Services- TDS Telecom Companies-Group E17-476317.4.1Access Ordering17-476317.4.2Additional Engineering17-476317.4.3Additional Labor17-476417.4.4Miscellaneous Services17-476517.4.5Special Federal Government Access Services17-476717.4.6Special Facilities Routing of Access Services17-478717.4.7Specialized Service or Arrangements17-478917.4.8Public Packet Data Network17-4790	

## TABLE OF CONTENTS (Cont'd)

Page No.

Comp Telepl Tenne Telepl	ha, Dickeyville Telephone, LLC, EastCoast Telecom of Wisconsin, LL bany, Inc., Humphreys County Telephone Company, Mid-America Tel hone Company, Inc., Potlatch Telephone Company, Shiawassee Telep ey Telephone Company, LLC, The Farmers Telephone Company, LLC hone Company, Southeast Telephone Co. of Wisconsin, LLC, The We hone and Telegraph Company	ephone, Inc., Myrtle hone Company, , Wolverine
17.1	<u>Common Line Access Service</u> – TDS Telecom Companies-Group F	
	17.1.1 End User Access Service	
	17.1.2 Federal Universal Service Charge (FUSC)	
17.2	Switched Access Service - TDS Telecom Companies-Group F	
	17.2.1 Nonrecurring Charges	
	17.2.2 Local Transport	
	17.2.3 End Office	
	17.2.4 Reserved for Future Use	
	17.2.5 Assumed Minutes of Use	17-4875
17.3	Special Access Service - TDS Telecom Companies-Group F	
	17.3.1 Surcharge for Special Access Service	17-4876
	17.3.2 Reserved For Future Use	
	17.3.3 Reserved For Future Use	
	17.3.4 Voice Grade Service	
	17.3.5 Reserved For Future Use	
	17.3.6 Reserved For Future Use	
	17.3.7 Digital Data Service	
	17.3.8 High Capacity Service	17-4888
	17.3.9 Individual Case Filings 17.3.10 Synchronous Optical Channel Service	17-4891
	17.5.10 Synchronous Optical Channel Service	17-4092
17.4	Other Services - TDS Telecom Companies-Group F	
	17.4.1 Access Ordering	
	17.4.2 Additional Engineering	
	17.4.3 Additional Labor	
	17.4.4 Miscellaneous Services	
	17.4.5 Special Federal Government Access Services	
	17.4.6 Special Facilities Routing of Access Services	
	17.4.7 Specialized Service or Arrangements	
	17.4.8 Public Packet Data Network	

#### TABLE OF CONTENTS (Cont'd)

Page No.

(M)

(M)

17. RATES AND CHARGES - TDS Telecom Companies-Group G..... 17-4937 Arcadia Telephone Company, Black Earth Telephone Company, LLC, Bonduel Telephone Company, LLC, Burlington, Brighton and Wheatland Telephone Company, LLC, Camden Telephone Company, Inc., Cobbosseecontee Telephone Company, Grantland Telecom, LLC, Happy Valley Telephone Company, Island Telephone Company (MI), Lewis River Telephone Company, Inc., Lewisport Telephone Company, Little Miami Communications Corporation, Mahanoy and Mahantango Telephone Company, McDaniel Telephone Company, Mosinee Telephone Company, LLC, Northfield Telephone Company, Oakwood Telephone Company, Perkinsville Telephone Company, Inc., Salem Telephone Company, Scandinavia Telephone Company, LLC, The Merchants and Farmers Telephone Company, The State Long Distance Telephone Company, LLC, Township Telephone Company, Inc., Winsted Telephone Company 17.1 Common Line Access Service - TDS Telecom Companies-Group G ..... 17-4937 17.1.2 Federal Universal Service Charge (FUSC)...... 17-4937 17.2 Switched Access Service - TDS Telecom Companies-Group G ..... 17-4938 Special Access Service - TDS Telecom Companies-Group G ..... 17-5061 17.3 17.3.4 17.3.7 17.3.8 Other Services - TDS Telecom Companies-Group G..... 17-5079 17.4 17.4.2 17.4.3 Additional Labor...... 17-5081 17.4.4 Miscellaneous Services...... 17-5083 17.4.5 17.4.6 17.4.7 17.4.8 Public Packet Data Network ...... 17-5121

# TABLE OF CONTENTS (Cont'd)

Page No.

17.1	Common Line Access Service – American Broadband Nebraska	17-5135
		17 510
	<ul><li>17.1.1 End User Access Service</li><li>17.1.2 Federal Universal Service Charge (FUSC)</li></ul>	1/-5133 17 5134
	17.1.2 Tederal Universal Service Charge (FOSC)	17-515.
17.2	Switched Access Service - American Broadband Nebraska	17-5136
	17.2.1 Nonrecurring Charges	17-5136
	17.2.2 Local Transport-Arlington Telephone Company	17-5138
	17.2.2 Local Transport-The Blair Telephone Company	17-5142
	17.2.2 Local Transport-Eastern Nebraska Telephone Company	17-5146
	17.2.2 Local Transport-Rock County Telephone Company	
	17.2.3 End Office-Arlington Telephone Company	
	17.2.3 End Office-The Blair Telephone Company	
	17.2.3 End Office-Eastern Nebraska Telephone Company	17-5156
	17.2.3 End Office-Rock County Telephone Company	
	17.2.4 Reserved for Future Use	17-5158
	17.2.5 Assumed Minutes of Use	17-5159
17.3	Special Access Service - American Broadband Nebraska	17-5160
	17.3.1 Surcharge for Special Access Service	17-516(
	17.3.2 Metallic Service	
	17.3.3 Telegraph Service	17-5162
	17.3.4 Voice Grade Service	
	17.3.5 Program Audio Service	
	17.3.6 Video Service	17-5169
	17.3.7 Digital Data Service	
	17.3.8 High Capacity Service	17-5170
	17.3.9 Individual Case Filings	
	17.3.10 Synchronous Optical Channel Service	17-5176
17.4	Other Services - American Broadband Nebraska	17-5178
1,		
	17.4.1 Access Ordering	17-5178
	17.4.2 Additional Engineering	17-5179
	17.4.3 Additional Labor	17-5180
	17.4.4 Miscellaneous Services	
	17.4.5 Special Federal Government Access Services	17-5191
	17.4.6 Special Facilities Routing of Access Services	17-5192
	17.4.7 Specialized Service or Arrangements	17-5193
	17.4.8 Public Packet Data Network	

Transmittal No. 215

(N)

### ACCESS SERVICE

# TABLE OF CONTENTS (Cont'd)

17.	RATES	S AND CHARGES – Taylor Telephone Cooperative, Inc 17-5212
	17.1	Common Line Access Service – Taylor Telephone Cooperative, Inc 17-5212
		17.1.1End User Access Service17-521217.1.2Federal Universal Service Charge (FUSC)17-5212
	17.2	<u>Switched Access Service</u> - Taylor Telephone Cooperative, Inc 17-5213
		17.2.1       Nonrecurring Charges       17-5213         17.2.2       Local Transport       17-5214         17.2.3       End Office       17-5218         17.2.4       Reserved for Future Use       17-5219         17.2.5       Assumed Minutes of Use       17-5220
	17.3	Special Access Service - Taylor Telephone Cooperative, Inc 17-5221
		17.3.1       Surcharge for Special Access Service.       17-5221         17.3.2       Metallic Service       17-5222         17.3.3       Telegraph Service       17-5223         17.3.4       Voice Grade Service       17-5224         17.3.5       Program Audio Service       17-5228         17.3.6       Video Service       17-5230         17.3.7       Digital Data Service       17-5231         17.3.8       High Capacity Service       17-5233         17.3.9       Individual Case Filings       17-5236
	17.4	Other Services - Taylor Telephone Cooperative, Inc
		17.4.1Access Ordering.17-523917.4.2Additional Engineering.17-524017.4.3Additional Labor.17-524117.4.4Miscellaneous Services.17-524317.4.5Special Federal Government Access Services17-524917.4.6Special Facilities Routing of Access Services17-525017.4.7Specialized Service or Arrangements17-5251

(D)

(N)

#### ACCESS SERVICE

### TABLE OF CONTENTS (Cont'd)

17.	RATES	AND CHARGES – TeleGuam Holdings, LLC 17-5270
	17.1	Common Line Access Service – TeleGuam Holdings, LLC 17-5270
		17.1.1End User Access Service17-527017.1.2Federal Universal Service Charge (FUSC)17-5270
	17.2	Switched Access Service - TeleGuam Holdings, LLC 17-5271
		17.2.1       Nonrecurring Charges       17-5271         17.2.2       Local Transport       17-5272         17.2.3       End Office       17-5276         17.2.4       Reserved for Future Use       17-5277         17.2.5       Assumed Minutes of Use       17-5278
	17.3	Special Access Service - TeleGuam Holdings, LLC 17-5279
		17.3.1       Surcharge for Special Access Service.       17-5279         17.3.2       Metallic Service.       17-5280         17.3.3       Telegraph Service.       17-5281         17.3.4       Voice Grade Service.       17-5282         17.3.5       Program Audio Service.       17-5286         17.3.6       Video Service.       17-5288         17.3.7       Digital Data Service.       17-5289         17.3.8       High Capacity Service       17-5291         17.3.9       Individual Case Filings       17-5294         17.3.10       Synchronous Optical Channel Service.       17-5295
	17.4	Other Services - TeleGuam Holdings, LLC 17-5297
		17.4.1Access Ordering.17-529717.4.2Additional Engineering.17-529817.4.3Additional Labor.17-529917.4.4Miscellaneous Services.17-530117.4.5Special Federal Government Access Services17-530717.4.6Special Facilities Routing of Access Services17-530817.4.7Specialized Service or Arrangements17-530917.4.8Public Packet Data Network17-5310

(N)

#### ACCESS SERVICE

### TABLE OF CONTENTS (Cont'd)

17.	RATES	S AND CHARGES – Valley Telephone Cooperative, Inc 17-5329
	17.1	Common Line Access Service – Valley Telephone Cooperative, Inc 17-5329
		17.1.1End User Access Service
	17.2	Switched Access Service - Valley Telephone Cooperative, Inc 17-5330
		17.2.1       Nonrecurring Charges       17-5330         17.2.2       Local Transport       17-5332         17.2.3       End Office       17-5335         17.2.4       Reserved for Future Use       17-5336         17.2.5       Assumed Minutes of Use       17-5337
	17.3	Special Access Service - Valley Telephone Cooperative, Inc 17-5338
		17.3.1       Surcharge for Special Access Service.       17-5338         17.3.2       Metallic Service       17-5339         17.3.3       Telegraph Service       17-5340         17.3.4       Voice Grade Service       17-5341         17.3.5       Program Audio Service.       17-5345         17.3.6       Video Service.       17-5347         17.3.7       Digital Data Service.       17-5348         17.3.8       High Capacity Service       17-5350         17.3.9       Individual Case Filings       17-5353         17.3.10       Synchronous Optical Channel Service.       17-5354
	17.4	Other Services- Valley Telephone Cooperative, Inc.17-535617.4.1Access Ordering.17-535617.4.2Additional Engineering.17-535717.4.3Additional Labor.17-535817.4.4Miscellaneous Services.17-536017.4.5Special Federal Government Access Services17-536617.4.6Special Facilities Routing of Access Services17-536717.4.7Specialized Service or Arrangements17-536817.4.8Public Packet Data Network17-5369
		17.4.0Special Factures Routing of Access Services17-536717.4.7Specialized Service or Arrangements17-536817.4.8Public Packet Data Network17-5369

ľ

### ACCESS SERVICE

# TABLE OF CONTENTS (Cont'd)

17.	RATES	S AND CHARGES – Matanuska Telecom Association, Inc 17-5388	(T)
	17.1	Common Line Access Service, Federal Universal Service Charge, ISDN Line Ports and DS1 Line Port – Matanuska Telecom Association, Inc	(T)
		DST Line Fort – Watanuska Telecom Association, inc	(1)
		17.1.1 End User Access Service 17-5388	
		17.1.2 Federal Universal Service Charge (FUSC)	
		17.1.3 End User Port Charges 17-5388	
	17.2	Switched Access Service - Matanuska Telecom Association, Inc 17-5389	(T)
		17.2.1 Nonrecurring Charges	
		17.2.2 Local Transport 17-5391	
		17.2.3 End Office	
		17.2.4 Reserved for Future Use 17-5397	
		17.2.5 Reserved for Future Use 17-5397	
		17.2.6 Assumed Minutes of Use	
		17.2.7 Operator Transfer Service	
	17.3	Special Access Service - Matanuska Telecom Association, Inc 17-5399	(T)
		17.3.1 Surcharge for Special Access Service	
		17.3.2 Metallic Service	
		17.3.3 Telegraph Service	
		17.3.4 Voice Grade Service	
		17.3.5 Program Audio Service	
		17.3.6 Video Service 17-5408	
		17.3.7 Digital Data Service	
		17.3.8 High Capacity Service	
		17.3.9 Individual Case Filings 17-5414	
		17.3.10 Synchronous Optical Channel Service	
	17.4	Other Services - Matanuska Telecom Association, Inc 17-5417	(T)
		17.4.1 Access Ordering 17-5417	
		17.4.2 Additional Engineering	
		17.4.3 Additional Labor	
		17.4.4 Miscellaneous Services	
		17.4.5 Special Federal Government Access Services	
		17.4.6 Special Facilities Routing of Access Services	
		17.4.7 Specialized Service or Arrangements 17-5429	
		17.4.8 Public Packet Data Network	

### ACCESS SERVICE

## TABLE OF CONTENTS (Cont'd)

17.	RATES	<u>S AND CHARGES</u> – Clarity Telecom, LLC 1	7-5451
	17.1	Common Line Access Service, Federal Universal Service Charge, ISDN Line DS1 Line Port – Clarity Telecom, LLC	<u>e Ports and</u> 7-5451
		17.1.1End User Access Service117.1.2Federal Universal Service Charge (FUSC)117.1.3ISDN Line and DS1 Port Charges1	7-5451
	17.2	Switched Access Service - Clarity Telecom, LLC 1	7-5452
	17.3	Special Access Service - Clarity Telecom, LLC 1	7-5453
		17.3.1Surcharge for Special Access Service.117.3.2Metallic Service117.3.3Telegraph Service117.3.4Voice Grade Service117.3.5Program Audio Service.117.3.6Video Service.117.3.7Digital Data Service117.3.8High Capacity Service117.3.9Individual Case Filings1	7-5454 7-5455 7-5456 7-5460 7-5462 7-5463 7-5463 7-5465
	17.4	Other Services - Clarity Telecom, LLC 1	7-5471
		17.4.1Access Ordering.117.4.2Additional Engineering.117.4.3Additional Labor.117.4.4Miscellaneous Services.117.4.5Reserved for Future Use117.4.6Reserved for Future Use117.4.7Reserved for Future Use1	7-5472 7-5473 7-5475 7-5477 7-5477

(D)

17.

### ACCESS SERVICE

## TABLE OF CONTENTS (Cont'd)

			<u>Page No.</u>
<u>R</u> .	ATES AND (	CHARGES – Inter-Community Telephone Company, L.L.C	17-5497
17	7.1 <u>Comm</u> DS1 Li	on Line Access Service, Federal Universal Service Charge, ISI ine Port – Inter-Community Telephone Company, L.L.C	<u>DN Line Ports and</u> 17-5497
	17.1.2	End User Access Service Federal Universal Service Charge (FUSC) ISDN Line and DS1 Port Charges	17-5497
17	2.2 <u>Switch</u>	ed Access Service - Inter-Community Telephone Company, L.L.	.C 17-5499
17	.3 <u>Special</u>	Access Service - Inter-Community Telephone Company, L.L.C	17-5499
	17.3.5 17.3.6	Surcharge for Special Access Service Metallic Service Telegraph Service Voice Grade Service Program Audio Service Video Service Digital Data Service High Capacity Service Individual Case Filings	17-5500 17-5501 17-5502 17-5506 17-5508 17-5509 17-5511
17	.4 <u>Other S</u>	Services - Inter-Community Telephone Company, L.L.C	17-5517
	17.4.2 17.4.3 17.4.4	Access Ordering Additional Engineering Additional Labor Miscellaneous Services Reserved for Future Use Reserved for Future Use Reserved for Future Use	17-5518 17-5519 17-5521 17-5523 17-5523

(D)

(D)

#### **ACCESS SERVICE**

### TABLE OF CONTENTS (Cont'd)

17.	RATE	<u>S AND CHARGES</u> – PBT Telecom, Inc	17-5544	(N)
	17.1	Common Line Access Service, Federal Universal Service Charge, ISDN	Line Ports and	
		DS1 Line Port – PBT Telecom, Inc.	17-5544	
		17.1.1 End User Access Service	17-5544	
		17.1.2 Federal Universal Service Charge (FUSC)	17-5544	
		17.1.3 ISDN Line and DS1 Port Charges	17-5544	
	17.2	Switched Access Service - PBT Telecom, Inc	17-5545	
		17.2.1 Nonrecurring Charges	17-5545	
		17.2.2 Local Transport	17-5546	
		17.2.3 End Office.		
		17.2.4 Reserved for Future Use		
		17.2.5 Assumed Minutes of Use		
	17.3	Special Access Service - PBT Telecom, Inc	17-5553	
		17.3.1 Surcharge for Special Access Service	17-5553	
		17.3.2 Metallic Service		
		17.3.3 Telegraph Service		
		17.3.4 Voice Grade Service		
		17.3.5 Program Audio Service	17-5560	
		17.3.6 Video Service		
		17.3.7 Digital Data Service		
		17.3.8 High Capacity Service		
		17.3.9 Individual Case Filings		
		17.3.10 Synchronous Optical Channel Service	17-5569	
		1718110 Synemonous Opticul Chamier Service		
	17.4	Other Services - PBT Telecom, Inc.	17-5571	
		17.4.1 Access Ordering	17-5571	
		17.4.2 Additional Engineering	17-5572	
		17.4.3 Additional Labor	17-5573	
		17.4.4 Miscellaneous Services		
		17.4.5 Special Federal Government Access Services		
		17.4.6 Special Facilities Routing of Access Services		
		17.4.0 Special radiates Routing of Access Services	17-5583	
		17.4.7 Specialized Service of Arrangements 17.4.8 Public Packet Data Network	17 558/	(N)
		17.4.0 I UUIIC F ACKEL DALA INCLIMULK	17-3304	(11)

#### **ACCESS SERVICE**

### TABLE OF CONTENTS (Cont'd)

RATE	ES AND CHARGES – Southwest Texas Telephone Company.	17-5603
17.1	Common Line Access Service, Federal Universal Service Charge, ISDN	Line Ports and
1,11	DS1 Line Port – Southwest Texas Telephone Company	17-5603
	17.1.1 End User Access Service	17-5603
	17.1.2 Federal Universal Service Charge (FUSC)	
	17.1.3 ISDN Line and DS1 Line Port Charges	
17.2	Switched Access Service - Southwest Texas Telephone Company	17-5604
	17.2.1 Nonrecurring Charges	17-5604
	17.2.2 Local Transport	
	17.2.3 End Office.	
	17.2.4 Reserved for Future Use	
	17.2.5 Assumed Minutes of Use	
17.3	Special Access Service - Southwest Texas Telephone Company	17-5612
	17.3.1 Surcharge for Special Access Service	17-5612
	17.3.2 Metallic Service	17-5613
	17.3.3 Telegraph Service	
	17.3.4 Voice Grade Service	
	17.3.5 Program Audio Service	
	17.3.6 Video Service	17-5621
	17.3.7 Digital Data Service	
	17.3.8 High Capacity Service	17-5624
	17.3.9 Individual Case Filings	
	17.3.10 Synchronous Optical Channel Service	17-5628
17.4	Other Services - Southwest Texas Telephone Company	17-5630
	17.4.1 Access Ordering	17-5630
	17.4.2 Additional Engineering	17-5631
	17.4.3 Additional Labor	17-5632
	17.4.4 Miscellaneous Services	
	17.4.5 Special Federal Government Access Services	17-5640
	17.4.6 Special Facilities Routing of Access Services	17-5641
	17.4.7 Specialized Service or Arrangements	17-5642
	17.4.8 Public Packet Data Network	17-5643

#### **ACCESS SERVICE**

# TABLE OF CONTENTS (Cont'd)

RATE	<u>S AND CHARGES</u> – TEC Companies - Alabama	
17.1	Common Line Access Service, Federal Universal Service Charge,	ISDN Line Ports and
	DS1 Line Port – TEC Companies - Alabama	17-5663
	17.1.1 End User Access Service	17-5663
	17.1.2 Federal Universal Service Charge (FUSC)	17-5663
17.2	Switched Access Service - TEC Companies - Alabama	
	17.2.1 Nonrecurring Charges	17-5664
	17.2.2 Local Transport	
	17.2.3 End Office.	
	17.2.4 Reserved for Future Use	
	17.2.5 Assumed Minutes of Use	
17.3	Special Access Service - TEC Companies - Alabama	17-5677
	17.3.1 Surcharge for Special Access Service	17-5677
	17.3.2 Metallic Service	
	17.3.3 Telegraph Service	
	17.3.4 Voice Grade Service	
	17.3.5 Program Audio Service	
	17.3.6 Video Service	
	17.3.7 Digital Data Service	
	17.3.8 High Capacity Service	
	17.3.9 Individual Case Filings	
	17.3.10 Synchronous Optical Channel Service	
17.4	Other Services - TEC Companies - Alabama	17-5695
	17.4.1 Access Ordering	17-5695
	17.4.2 Additional Engineering	
	17.4.3 Additional Labor	
	17.4.4 Miscellaneous Services	
	17.4.5 Special Federal Government Access Services	
	17.4.6 Special Facilities Routing of Access Services	
	17.4.7 Specialized Service or Arrangements	
	17.4.8 Public Packet Data Network	

#### **ACCESS SERVICE**

# TABLE OF CONTENTS (Cont'd)

RATE	<u> ES AND CHARGES</u> – TEC Companies - Mississippi	17-5729
17.1	Common Line Access Service, Federal Universal Service Charge,	ISDN Line Ports and
	DS1 Line Port – TEC Companies - Mississippi	17-5729
	17.1.1 End User Access Service	17-5729
	17.1.2 Federal Universal Service Charge (FUSC)	17-5729
17.2	Switched Access Service - TEC Companies - Mississippi	17-5730
	17.2.1 Nonrecurring Charges	17-5730
	17.2.2 Local Transport	
	17.2.3 End Office.	17-5735
	17.2.4 Reserved for Future Use	
	17.2.5 Assumed Minutes of Use	
17.3	Special Access Service - TEC Companies - Mississippi	17-5738
	17.3.1 Surcharge for Special Access Service	17-5738
	17.3.2 Metallic Service	
	17.3.3 Telegraph Service	
	17.3.4 Voice Grade Service	
	17.3.5 Program Audio Service	17-5745
	17.3.6 Video Service	
	17.3.7 Digital Data Service	
	17.3.8 High Capacity Service	
	17.3.9 Individual Case Filings	17-5753
	17.3.10 Synchronous Optical Channel Service	17-5754
17.4	Other Services - TEC Companies - Mississippi	17-5756
	17.4.1 Access Ordering	17-5756
	17.4.2 Additional Engineering	
	17.4.3 Additional Labor	
	17.4.4 Miscellaneous Services	
	17.4.5 Special Federal Government Access Services	
	17.4.6 Special Facilities Routing of Access Services	
	17.4.7 Specialized Service or Arrangements	
	17.4.8 Public Packet Data Network	

Transmittal No. 223

#### ACCESS SERVICE

# TABLE OF CONTENTS (Cont'd)

RATE	S AND CHARGES – TEC Companies - Tennessee	. 17-5790
17.1	Common Line Access Service, Federal Universal Service Charge, ISDN L DS1 Line Port – TEC Companies - Tennessee	ine Ports and
	DS1 Line Port – TEC Companies - Tennessee	. 17-5790
	17.1.1 End User Access Service	17-5790
	17.1.2 Federal Universal Service Charge (FUSC)	. 17-5790
17.2	Switched Access Service - TEC Companies - Tennessee	. 17-5791
	17.2.1 Nonrecurring Charges	17-5791
	17.2.2 Local Transport	
	17.2.3 End Office.	17-5804
	17.2.4 Reserved for Future Use	
	17.2.5 Assumed Minutes of Use	
17.3	Special Access Service - TEC Companies - Tennessee	. 17-5809
	17.3.1 Surcharge for Special Access Service	. 17-5809
	17.3.2 Metallic Service	
	17.3.3 Telegraph Service	17-5811
	17.3.4 Voice Grade Service	17-5812
	17.3.5 Program Audio Service	17-5816
	17.3.6 Video Service	17-5818
	17.3.7 Digital Data Service	
	17.3.8 High Capacity Service	17-5821
	17.3.9 Individual Case Filings	17-5824
	17.3.10 Synchronous Optical Channel Service	. 17-5825
17.4	Other Services - TEC Companies - Tennessee	. 17-5827
	17.4.1 Access Ordering	. 17-5827
	17.4.2 Additional Engineering	. 17-5828
	17.4.3 Additional Labor	
	17.4.4 Miscellaneous Services	
	17.4.5 Special Federal Government Access Services	. 17-5839
	17.4.6 Special Facilities Routing of Access Services	. 17-5840
	17.4.7 Specialized Service or Arrangements	. 17-5841
	17.4.8 Public Packet Data Network	

Transmittal No. 223

(IN)

17.

### ACCESS SERVICE

# TABLE OF CONTENTS (Cont'd)

		Page No.
RATE	<u>S AND CHARGES</u> – West Carolina Rural Telephone Cooperative, Inc	17-5862
17.1	Common Line Access Service, Federal Universal Service Charge, ISDN DS1 Line Port – West Carolina Rural Telephone Cooperative, Inc.	<u>Line Ports and</u> 17-5862
	<ul><li>17.1.1 End User Access Service</li><li>17.1.2 Federal Universal Service Charge (FUSC)</li></ul>	17-5862 17-5862
17.2	Switched Access Service - West Carolina Rural Telephone Cooperative, I	Inc. 17-5863
	<ul> <li>17.2.1 Nonrecurring Charges</li></ul>	17-5864 17-5868 17-5869
17.3	Special Access Service - West Carolina Rural Telephone Cooperative, Ind	c 17-5871
	<ul> <li>17.3.1 Surcharge for Special Access Service</li></ul>	17-5872 17-5873 17-5874 17-5878 17-5880 17-5881 17-5883
17.4	Other Services - West Carolina Rural Telephone Cooperative, Inc.	
	<ul> <li>17.4.1 Access Ordering</li> <li>17.4.2 Additional Engineering</li> <li>17.4.3 Additional Labor</li> <li>17.4.4 Miscellaneous Services</li></ul>	17-5890 17-5891 17-5893 17-5899 17-5900

(D)

(D)

#### **ACCESS SERVICE**

# TABLE OF CONTENTS (Cont'd)

RATE	S AND CHARGES – Seneca Telephone Company	17-5922
17.1	Common Line Access Service, Federal Universal Service Charge, IS	DN Line Ports and
	<u>DS1 Line Port</u> – Seneca Telephone Company	
	17.1.1 End User Access Service	17 5022
	17.1.1 End User Access Service	
	17.1.3 ISDN and DS1 Line Port Charges	17-3922
17.2	Switched Access Service - Seneca Telephone Company	17-5923
	17.2.1 Nonrecurring Charges	
	17.2.2 Local Transport	
	17.2.3 End Office.	
	17.2.4 Reserved for Future Use	
	17.2.5 Assumed Minutes of Use	
	17.2.6 Operator Transfer Service	
17.3	Special Access Service - Seneca Telephone Company	17-5932
	17.3.1 Surcharge for Special Access Service	
	17.3.2 Metallic Service	
	17.3.3 Telegraph Service	
	17.3.4 Voice Grade Service	
	17.3.5 Program Audio Service	
	17.3.6 Video Service	
	17.3.7 Digital Data Service	
	17.3.8 High Capacity Service	
	17.3.9 Individual Case Filings	
	17.3.10 Synchronous Optical Channel Service	17-5948
17.4	Other Services - Seneca Telephone Company	17-5950
	17.4.1 Access Ordering	17-5950
	17.4.2 Additional Engineering	17-5951
	17.4.3 Additional Labor	17-5952
	17.4.4 Miscellaneous Services	
	17.4.5 Special Federal Government Access Services	
	17.4.6 Special Facilities Routing of Access Services	
	17.4.7 Specialized Service or Arrangements	
	17.4.8 Public Packet Data Network	

(N)

#### ACCESS SERVICE

# TABLE OF CONTENTS (Cont'd)

17.	RATES	ES AND CHARGES – Goodman Telephone Company 17-	5984
	17.1	Common Line Access Service, Federal Universal Service Charge, ISDN Line DS1 Line Port – Goodman Telephone Company	Ports and
		DST Line Port – Goodinan Telephone Company 1/-	-3984
		17.1.1 End User Access Service 17-	5984
		17.1.2 Federal Universal Service Charge (FUSC)	
		17.1.3 ISDN Line and DS1 Line Port Charges	
	17.2	Switched Access Service - Goodman Telephone Company	5985
		17.2.1 Nonrecurring Charges	.5985
		17.2.1 Tronnecurring Charges	-5986
		17.2.3 End Office	
		17.2.4 Reserved for Future Use	
		17.2.5 Assumed Minutes of Use	5993
		17.2.6 Operator Transfer Service	5993
	17.3	Special Access Service - Goodman Telephone Company 17-	5994
		17.3.1 Surcharge for Special Access Service	5994
		17.3.2 Metallic Service	5995
		17.3.3 Telegraph Service	
		17.3.4 Voice Grade Service	
		17.3.5 Program Audio Service	
		17.3.6 Video Service	
		17.3.7 Digital Data Service	
		17.3.8 High Capacity Service 17-	
		17.3.9 Individual Case Filings 17-	
		17.3.10 Synchronous Optical Channel Service	6010
	17.4	Other Services - Goodman Telephone Company 17-	6012
		17.4.1 Access Ordering	-6012
		17.4.2 Additional Engineering 17-	6013
		17.4.3 Additional Labor	-6014
		17.4.4 Miscellaneous Services	-6016
		17.4.5 Special Federal Government Access Services 17-	-6022
		17.4.6 Special Facilities Routing of Access Services 17-	-6023
		17.4.7 Specialized Service or Arrangements 17-	
		17.4.8 Public Packet Data Network	.6025

(N)

(N)

#### ACCESS SERVICE

### TABLE OF CONTENTS (Cont'd)

17.	RATE	S AND CHARGES – Ozark Telephone Company 17-6050	
	17.1	Common Line Access Service, Federal Universal Service Charge, ISDN Line Ports and DS1 Line Port – Ozark Telephone Company	<u>t</u>
		17.1.1 End User Assess Service 17.6050	
		<ul><li>17.1.1 End User Access Service</li></ul>	
		17.1.2 Federal Universal Service Charge (FOSC)	
		17.1.5 ISDN Line and DST Line Folt Charges 17-0050	
	17.2	Switched Access Service - Ozark Telephone Company	
		17.2.1 Nonrecurring Charges	
		17.2.2 Local Transport	
		17.2.3 End Office	
		17.2.4 Reserved for Future Use	
		17.2.5 Assumed Minutes of Use 17-6059	
		17.2.6 Operator Transfer Service 17-6059	
	17.3	Special Access Service - Ozark Telephone Company 17-6060	
		17.3.1 Surcharge for Special Access Service	
		17.3.2 Metallic Service	
		17.3.3 Telegraph Service	
		17.3.4 Voice Grade Service	
		17.3.5 Program Audio Service	
		17.3.6 Video Service	
		17.3.7 Digital Data Service	
		17.3.8 High Capacity Service 17-6072	
		17.3.9 Individual Case Filings 17-6075	
		17.3.10 Synchronous Optical Channel Service 17-6076	
	17.4	Other Services - Ozark Telephone Company 17-6078	
		17.4.1 Access Ordering	
		17.4.2 Additional Engineering	
		17.4.3 Additional Labor	
		17.4.4 Miscellaneous Services	
		17.4.5 Special Federal Government Access Services	
		17.4.6 Special Facilities Routing of Access Services	
		17.4.7 Specialized Service or Arrangements	
		17.4.8 Public Packet Data Network	

# TABLE OF CONTENTS (Cont'd)

Page No.

(D)

(D)

#### ACCESS SERVICE

# TABLE OF CONTENTS (Cont'd)

17.	<u>RATE</u> Camer	<u>S AND CHARGES</u> – American Broadband Louisiana on Telephone Company-LA, Elizabeth Telephone Company	17-6173
	17.1	Common Line Access Service, Federal Universal Service Charge, ISDN DS1 Line Port – American Broadband Louisiana	Line Ports and 17-6173
		<ul> <li>17.1.1 End User Access Service</li> <li>17.1.2 Federal Universal Service Charge (FUSC)</li> <li>17.1.3 ISDN Line and DS1 Line Port Charges</li> </ul>	17-6173
	17.2	Switched Access Service - American Broadband Louisiana	17-6174
		<ul> <li>17.2.1 Nonrecurring Charges</li></ul>	17-6176 17-6184 17-6186
	17.3	Special Access Service - American Broadband Louisiana	17-6188
		<ul> <li>17.3.1 Surcharge for Special Access Service</li></ul>	17-6189 17-6190 17-6191 17-6195 17-6196 17-6197 17-6199 17-6202
	17.4	Other Services - American Broadband Louisiana	17-6205
		<ul> <li>17.4.1 Access Ordering</li> <li>17.4.2 Additional Engineering</li> <li>17.4.3 Additional Labor</li> <li>17.4.4 Miscellaneous Services</li></ul>	17-6206 17-6207 17-6209 17-6216 17-6217 17-6218

(N)

(N)

(N)

#### ACCESS SERVICE

# TABLE OF CONTENTS (Cont'd)

17.	RATE KLM	<u>S AND CHARGES</u> – American Broadband Missouri Telephone Company, Holway Telephone Company
	17.1	Common Line Access Service, Federal Universal Service Charge, ISDN Line Ports and DS1 Line Port – American Broadband Missouri
		17.1.1       End User Access Service       17-6231         17.1.2       Federal Universal Service Charge (FUSC)       17-6231         17.1.3       ISDN Line and DS1 Line Port Charges       17-6231
	17.2	Switched Access Service - American Broadband Missouri 17-6232
		17.2.1       Nonrecurring Charges.       17-6232         17.2.2       Local Transport.       17-6234         17.2.3       End Office.       17-6242         17.2.4       Reserved for Future Use.       17-6244         17.2.5       Assumed Minutes of Use.       17-6245
	17.3	Special Access Service - American Broadband Missouri 17-6246
		17.3.1       Surcharge for Special Access Service.       17-6246         17.3.2       Metallic Service
	17.4	Other Services - American Broadband Missouri
		17.4.1Access Ordering.17-626317.4.2Additional Engineering.17-626417.4.3Additional Labor.17-626517.4.4Miscellaneous Services.17-626717.4.5Special Federal Government Access Services17-627417.4.6Special Facilities Routing of Access Services17-627517.4.7Specialized Service or Arrangements17-627617.4.8Public Packet Data Network17-6276

(Ń)

## TABLE OF CONTENTS (Cont'd)

	Page	<u>No.</u>
RATE	ES AND CHARGES – ITS Telecommunications Systems, LLC 17-6	289
17.1	Common Line Access Service, Federal Universal Service Charge, ISDN Line P	orts and
	Common Line Access Service, Federal Universal Service Charge, ISDN Line P DS1 Line Port – ITS Telecommunications Systems, LLC	289
	17.1.1 End User Access Service	289
	17.1.2 Federal Universal Service Charge (FUSC) 17-6	
	17.1.3 ISDN Line and DS1 Line Port Charges	289
17.2	Switched Access Service - ITS Telecommunications Systems, LLC 17-6	290
	17.2.1 Nonrecurring Charges	290
	17.2.2 Local Transport	291
	17.2.3 End Office	295
	17.2.4 Reserved for Future Use	296
	17.2.5 Assumed Minutes of Use	
17.3	Special Access Service - ITS Telecommunications Systems, LLC 17-6	298
	17.3.1 Surcharge for Special Access Service	298
	17.3.2 Metallic Service	299
	17.3.3 Telegraph Service	300
	17.3.4 Voice Grade Service	301
	17.3.5 Program Audio Service	305
	17.3.6 Video Service	
	17.3.7 Digital Data Service	307
	17.3.8 High Capacity Service	309
	17.3.9 Individual Case Filings 17-6	
	17.3.10 Synchronous Optical Channel Service	313
17.4	Other Services - ITS Telecommunications Systems, LLC 17-6	315
	17.4.1 Access Ordering	
	17.4.2 Additional Engineering	316
	17.4.3 Additional Labor	317
	17.4.4 Miscellaneous Services	319
	17.4.5 Special Federal Government Access Services	325
	17.4.6 Special Facilities Routing of Access Services	326
	17.4.7 Specialized Service or Arrangements	327
	17.4.8 Public Packet Data Network	

#### ACCESS SERVICE

# TABLE OF CONTENTS (Cont'd)

17.	RATE	S AND CHARGES – Franklin Telephone Company 17-6348	(N)
	17.1	Common Line Access Service, Federal Universal Service Charge, ISDN Line Ports and DS1 Line Port – Franklin Telephone Company	
		17.1.1 End User Access Service	
		<ul><li>17.1.2 Federal Universal Service Charge (FUSC)</li></ul>	
	17.2	Switched Access Service - Franklin Telephone Company 17-6349	
	17.3	Special Access Service - Franklin Telephone Company 17-6350	
		17.3.1 Surcharge for Special Access Service	
		17.3.2 Metallic Service	
		17.3.3 Telegraph Service 17-6352	
		17.3.4 Voice Ĝrade Service 17-6353	
		17.3.5 Program Audio Service 17-6357	
		17.3.6 Video Service	
		17.3.7 Digital Data Service	
		17.3.8 High Capacity Service 17-6361	
		17.3.9 Individual Case Filings 17-6364	
		17.3.10 Synchronous Optical Channel Service 17-6365	
	17.4	Other Services - Franklin Telephone Company 17-6367	
		17.4.1 Access Ordering 17-6367	
		17.4.2 Additional Engineering 17-6368	
		17.4.3 Additional Labor 17-6369	
		17.4.4 Miscellaneous Services 17-6371	
		17.4.5 Reserved for Future Use 17-6373	
		17.4.6 Reserved for Future Use	
		17.4.7 Reserved for Future Use 17-6373	
		17.4.8 Public Packet Data Network 17-6374	(N)

#### ACCESS SERVICE

#### TABLE OF CONTENTS (Cont'd)

17. RATES AND CHARGES – BEK Communications Cooperative ...... 17-6393 Common Line Access Service, Federal Universal Service Charge, ISDN Line Ports and 17.1 DS1 Line Port – BEK Communications Cooperative...... 17-6393 17.1.2 Federal Universal Service Charge (FUSC)...... 17-6393 17.1.3 ISDN Line and DS1 Line Port Charges...... 17-6393 17.2 Switched Access Service - BEK Communications Cooperative ...... 17-6394 17.3 Special Access Service - BEK Communications Cooperative ...... 17-6395 17.3.1 17.3.2 17.3.3 17.3.4 17.3.6 17.3.7 17.3.8 17.3.9 Other Services - BEK Communications Cooperative...... 17-6413 17.417.4.2 Additional Engineering...... 17-6414 17.4.5 17.4.6 Reserved for Future Use ...... 17-6419 17.4.7 Reserved for Future Use ...... 17-6419

(D)

(D)

# TABLE OF CONTENTS (Cont'd)

Page No.

(D)

(D)

#### ACCESS SERVICE

### TABLE OF CONTENTS (Cont'd)

17.	RATE	S AND CHARGES – Hiawatha Telephone Company 17-6487	(N)
	17.1	Common Line Access Service, Federal Universal Service Charge, ISDN Line Ports and DS1 Line Port – Hiawatha Telephone Company	
		<ul> <li>17.1.1 End User Access Service</li></ul>	
	17.2	Switched Access Service - Hiawatha Telephone Company 17-6488	
	17.3	Special Access Service - Hiawatha Telephone Company 17-6489	
	17.4	17.3.1       Surcharge for Special Access Service.       17-6489         17.3.2       Metallic Service       17-6490         17.3.3       Telegraph Service       17-6491         17.3.4       Voice Grade Service       17-6492         17.3.5       Program Audio Service       17-6496         17.3.6       Video Service.       17-6497         17.3.7       Digital Data Service       17-6498         17.3.8       High Capacity Service       17-6500         17.3.9       Individual Case Filings       17-6503         17.3.10       Synchronous Optical Channel Service.       17-6504	
	17.4	Other Services - Hiawatha Telephone Company       17-6506         17.4.1 Access Ordering       17-6506         17.4.2 Additional Engineering       17-6507         17.4.3 Additional Labor       17-6508         17.4.4 Miscellaneous Services       17-6510         17.4.5 Reserved for Future Use       17-6512         17.4.6 Reserved for Future Use       17-6512         17.4.7 Reserved for Future Use       17-6512         17.4.8 Public Packet Data Network       17-6513	

(Ŋ)

#### **ACCESS SERVICE**

### TABLE OF CONTENTS (Cont'd)

17.	RATE	ES AND CHARGES – Ontonagon Telephone Company	17-6532	(N)
	17.1	Common Line Access Service, Federal Universal Service Charge, ISDN L	ine Ports and	
		DS1 Line Port – Ontonagon Telephone Company	17-6532	
		17.1.1 End User Access Service	17-6532	
		17.1.2 Federal Universal Service Charge (FUSC)	17-6532	
		17.1.3 ISDN Line and DS1 Line Port Charges	17-6532	
	17.2	Switched Access Service - Ontonagon Telephone Company	17-6533	
	17.3	Special Access Service - Ontonagon Telephone Company	17-6534	
		17.3.1 Surcharge for Special Access Service	17 6534	
		17.3.2 Metallic Service		
		<ul><li>17.3.3 Telegraph Service</li><li>17.3.4 Voice Grade Service</li></ul>	17 6527	
		17.3.4 Voice Grade Service 17.3.5 Program Audio Service		
		17.3.6 Video Service		
			17 6545	
		17.3.8 High Capacity Service		
		17.3.9 Individual Case Filings	17 6540	
		17.3.10 Synchronous Optical Channel Service	17-0349	
	17.4	Other Services - Ontonagon Telephone Company	17-6551	
		17.4.1 Access Ordering	. 17-6551	
		17.4.2 Additional Engineering	. 17-6552	
		17.4.3 Additional Labor.	17-6553	
		17.4.4 Miscellaneous Services		
		17.4.5 Reserved for Future Use		
		17.4.6 Reserved for Future Use		
		17.4.7 Reserved for Future Use		
		17.4.8 Public Packet Data Network		
		17116 I wone I work Dum I tetwork		

(Ń)

## **ACCESS SERVICE**

# TABLE OF CONTENTS (Cont'd)

17.	RATE	<u>S AND CHARGES</u> – Midway Telephone Company 17-6577	(N)
	17.1	Common Line Access Service, Federal Universal Service Charge, ISDN Line Ports and DS1 Line Port – Midway Telephone Company	
		<ul> <li>17.1.1 End User Access Service</li></ul>	
	17.2	Switched Access Service - Midway Telephone Company 17-6578	
	17.3	Special Access Service - Midway Telephone Company 17-6579	
		17.3.1       Surcharge for Special Access Service.       17-6579         17.3.2       Metallic Service       17-6580         17.3.3       Telegraph Service       17-6581         17.3.4       Voice Grade Service       17-6582         17.3.5       Program Audio Service.       17-6586         17.3.6       Video Service.       17-6587         17.3.7       Digital Data Service.       17-6588         17.3.8       High Capacity Service       17-6590         17.3.9       Individual Case Filings       17-6593         17.3.10       Synchronous Optical Channel Service.       17-6594	
	17.4	Other Services - Midway Telephone Company       17-6596         17.4.1 Access Ordering.       17-6596         17.4.2 Additional Engineering.       17-6597         17.4.3 Additional Labor.       17-6598         17.4.4 Miscellaneous Services.       17-6600         17.4.5 Reserved for Future Use       17-6602         17.4.6 Reserved for Future Use       17-6602         17.4.7 Reserved for Future Use       17-6602         17.4.8 Public Packet Data Network       17-6603	

(Ń)

## ACCESS SERVICE

# TABLE OF CONTENTS (Cont'd)

171	Common Line Access Commiss Federal Hail 10	Change ISDN Line D
17.1	<u>Common Line Access Service, Federal Universal Service</u> <u>DS1 Line Port</u> – Hospers Telephone Exchange, Inc	Charge, ISDN Line Ports a
	<u>DST Line Fort</u> – Hospers Telephone Exchange, Inc	
	17.1.1 End User Access Service	
	17.1.2 Federal Universal Service Charge (FUSC)	
	17.1.3 ISDN Line and DS1 Line Port Charges	
17.2	Switched Access Service - Hospers Telephone Exchange, Ir	nc 17-6623
	17.2.1 Nonrecurring Charges	17-6623
	17.2.2 Local Transport	17-6625
	17.2.3 End Office	17-6628
	17.2.4 Reserved for Future Use	
	17.2.5 Assumed Minutes of Use	
17.3	Special Access Service - Hospers Telephone Exchange, Inc.	17-6631
	17.3.1 Surcharge for Special Access Service	
	17.3.2 Metallic Service	
	17.3.3 Telegraph Service	
	17.3.4 Voice Grade Service	
	17.3.5 Program Audio Service	
	17.3.6 Video Service	
	17.3.7 Digital Data Service	
	17.3.8 High Capacity Service	
	17.3.9 Individual Case Filings	
17.4	Other Services - Hospers Telephone Exchange, Inc	
	17.4.1 Access Ordering	
	17.4.2 Additional Engineering	
	17.4.3 Additional Labor 17.4.4 Miscellaneous Services	
	<ul><li>17.4.5 Special Federal Government Access Services</li><li>17.4.6 Special Facilities Routing of Access Services</li></ul>	
	17.4.0 Special Factures Routing of Access Services 17.4.7 Specialized Service or Arrangements	

(D)

(D)

# ACCESS SERVICE

# TABLE OF CONTENTS (Cont'd)

17.	RATES	S AND CHARGES – Poka Lambro Rural Telephone Cooperative, Inc 17-6675
	17.1	Common Line Access Service, Federal Universal Service Charge, ISDN Line Ports and DS1 Line Port – Poka Lambro Rural Telephone Cooperative, Inc 17-6675
		17.1.1End User Access Service17-667517.1.2Federal Universal Service Charge (FUSC)17-667517.1.3ISDN Line and DS1 Line Port Charges17-6675
	17.2	Switched Access Service - Poka Lambro Rural Telephone Cooperative, Inc. 17-6676
	17.3	Special Access Service - Poka Lambro Rural Telephone Cooperative, Inc 17-6677
		17.3.1       Surcharge for Special Access Service.       17-6677         17.3.2       Metallic Service       17-6678         17.3.3       Telegraph Service       17-6679         17.3.4       Voice Grade Service       17-6680         17.3.5       Program Audio Service       17-6684         17.3.6       Video Service       17-6685         17.3.7       Digital Data Service       17-6686         17.3.8       High Capacity Service       17-6688         17.3.9       Individual Case Filings       17-6691
	17.4	Other Services - Poka Lambro Rural Telephone Cooperative, Inc 17-6692
		17.4.1       Access Ordering

(N)

(N)

## ACCESS SERVICE

# TABLE OF CONTENTS (Cont'd)

17.	RATE:	S AND CHARGES – Le-Ru Telephone Company	17-6699	(N)
	17.1	Common Line Access Service, Federal Universal Service Charge, ISDN L DS1 Line Port – Le-Ru Telephone Company	<u>ine Ports and</u> 17-6699	
		<ul><li>17.1.1 End User Access Service</li><li>17.1.2 Federal Universal Service Charge (FUSC)</li></ul>		
		17.1.2 Federal Oniversal Service Charge (FOSC)	17-6699	
	17.2	Switched Access Service - Le-Ru Telephone Company	17-6700	
	17.3	Special Access Service - Le-Ru Telephone Company	17-6701	
		17.3.1 Surcharge for Special Access Service	17-6701	
		17.3.2 Metallic Service	17-6702	
		17.3.3 Telegraph Service	. 17-6703	
		17.3.4 Voice Grade Service	17-6704	
		17.3.5 Program Audio Service	. 17-6708	
		17.3.6 Video Service		
		17.3.7 Digital Data Service	. 17-6710	
		17.3.8 High Capacity Service	. 17-6712	
		17.3.9 Individual Case Filings		
		17.3.10 Synchronous Optical Channel Service	17-6716	
	17.4	Other Services - Le-Ru Telephone Company	17-6718	
		17.4.1 Access Ordering	17-6718	
		17.4.2 Additional Engineering	17-6719	
		17.4.3 Additional Labor		
		17.4.4 Miscellaneous Services	. 17-6722	
		17.4.5 Reserved for Future Use		
		17.4.6 Reserved for Future Use		
		17.4.7 Reserved for Future Use		
		17.4.8 Public Packet Data Network		

(N)

#### ACCESS SERVICE

# TABLE OF CONTENTS (Cont'd)

RATE	<u>S AND CHARGES</u> – Union Telephone Company	17-6745	(N)
17.1	Common Line Access Service and Federal Universal Service Charge Company	– Union Telephone 17-6745	
	17.1.1 End User Access Service	17-6745	
	17.1.2 Federal Universal Service Charge (FUSC)		
17.2	Switched Access Service - Union Telephone Company		
	17.2.1 Nonrecurring Charges		
	17.2.2 Local Transport	17-6747	
	17.2.3 End Office		
	17.2.4 Reserved For Future Use		
	17.2.5 Assumed Minutes of Use		
	17.2.6 Operator Transfer Service		
17.3	Special Access Service - Union Telephone Company	17-6752	
	17.3.1 Surcharge for Special Access Service		
	17.3.2 Metallic Service		
	17.3.3 Telegraph Service		
	17.3.4 Voice Grade Service		
	17.3.5 Program Audio Service		
	17.3.6 Video Service		
	17.3.7 Digital Data Service		
	17.3.8 High Capacity Service		
	17.3.9 Individual Case Filings		
17.4	Other Services - Union Telephone Company	17-6761	
	17.4.1 Access Ordering		
	17.4.2 Additional Engineering		
	17.4.3 Additional Labor		
	17.4.4 Miscellaneous Services		
	17.4.5 Special Federal Government Access Services		
	17.4.6 Specialized Service or Arrangements		
	1 U		

(N)

## ACCESS SERVICE

# TABLE OF CONTENTS (Cont'd)

<u>RATE</u>	<u>S AND CHARGES</u> – Wes-Tex Telephone Cooperative, Inc	17-6774	
17.1	Common Line Access Service and Federal Universal Service Charge Wes-Tex Telephone Cooperative, Inc.	17-6774	
	17.1.1 End User Access Service	17-6774	
	17.1.2 Federal Universal Service Charge (FUSC)	17-6774	
	17.1.3 ISDN Line and DS1 Line Port Charges	17-6774	
17.2	Switched Access Service - Wes-Tex Telephone Cooperative, Inc.	17-6775	
	17.2.1 Nonrecurring Charges	17-6775	
	17.2.2 Local Transport		
	17.2.3 End Office		
	17.2.4 Reserved For Future Use		
	17.2.5 Assumed Minutes of Use	17-6782	
17.3	Special Access Service - Wes-Tex Telephone Cooperative, Inc.	17-6783	
	17.3.1 Surcharge for Special Access Service	17-6783	
	17.3.2 Metallic Service		
	17.3.3 Telegraph Service	17-6785	
	17.3.4 Voice Grade Service	17-6786	
	17.3.5 Program Audio Service	17-6787	
	17.3.6 Video Service	17-6788	
	17.3.7 Digital Data Service	17-6789	
	17.3.8 High Capacity Service	17-6791	
	17.3.9 Individual Case Filings	17-6794	
	17.3.10 Synchronous Optical Channel Service	17-6795	
17.4	Other Services - Wes-Tex Telephone Cooperative, Inc.	17-6797	
	17.4.1 Access Ordering	17-6797	
	17.4.2 Additional Engineering	17-6798	
	17.4.3 Additional Labor	17-6799	
	17.4.4 Miscellaneous Services	17-6801	
	17.4.5 Special Federal Government Access Services	17-6807	
	17.4.6 Specialized Facilities Routing of Access Services	17-6808	
	17.4.7 Specialitzed Service or Arrangements	17-6809	
	17.4.8 Public Packet Data Network	17-6810	

(Ň)

# TABLE OF CONTENTS (Cont'd)

		<u>Page No.</u>	
17. <u>RAT</u>	ES AND CHARGES – Foothills Rural Telephone Cooperative Corp., Inc.	17-6829	(N)
17.1	Common Line Access Service and Federal Universal Service Charge Foothills Rural Telephone Cooperative Corp., Inc	17-6829	
	<ul> <li>17.1.1 End User Access Service</li> <li>17.1.2 Federal Universal Service Charge (FUSC)</li></ul>	17-6829	
17.2	Switched Access Service - Foothills Rural Telephone Cooperative Corp	o., Inc.17-6830	
	<ul> <li>17.2.1 Nonrecurring Charges</li> <li>17.2.2 Local Transport</li> <li>17.2.3 End Office</li></ul>	17-6831 17-6835 17-6836	
17.3	Special Access Service- Foothills Rural Telephone Cooperative Corp.,17.3.1Surcharge for Special Access Service	17-6838 17-6839 17-6840 17-6841 17-6845 17-6846 17-6847 17-6849 17-6852	
17.4	Other Services- Foothills Rural Telephone Cooperative Corp., Inc.17.4.1Access Ordering.17.4.2Additional Engineering.17.4.3Additional Labor.17.4.4Miscellaneous Services.17.4.5Special Federal Government Access Services .17.4.6Specialized Facilities Routing of Access Services .17.4.7Specialized Service or Arrangements .17.4.8Public Packet Data Network .	17-6855 17-6856 17-6857 17-6859 17-6865 17-6866 17-6867	

(Ń)

# TABLE OF CONTENTS (Cont'd)

			<u>Page No.</u>
17.	RATES	S AND CHARGES – Union Springs Telephone Company	. 17-6888
	17.1	Common Line Access Service and Federal Universal Service Charge Union Springs Telephone Company	. 17-6888
		<ul> <li>17.1.1 End User Access Service</li> <li>17.1.2 Federal Universal Service Charge (FUSC)</li> <li>17.1.3 ISDN Line and DS1 Line Port Charges</li> </ul>	. 17-6888
	17.2	Switched Access Service - Union Springs Telephone Company	. 17-6889
		<ul> <li>17.2.1 Nonrecurring Charges</li></ul>	. 17-6891 . 17-6894 . 17-6895
	17.3	Special Access Service - Union Springs Telephone Company	. 17-6897
		<ul> <li>17.3.1 Surcharge for Special Access Service</li></ul>	. 17-6898 . 17-6899 . 17-6900 . 17-6901 . 17-6902 . 17-6903 . 17-6904 . 17-6908
	17.4	Other Services - Union Springs Telephone Company	. 17-6911
		<ul> <li>17.4.1 Access Ordering</li> <li>17.4.2 Additional Engineering</li> <li>17.4.3 Additional Labor</li> <li>17.4.4 Miscellaneous Services</li> <li>17.4.5 Special Federal Government Access Services</li> <li>17.4.6 Specialized Facilities Routing of Access Services</li></ul>	. 17-6912 . 17-6913 . 17-6915 . 17-6921 . 17-6922 . 17-6923

(N)

(N)

(N)

## ACCESS SERVICE

# TABLE OF CONTENTS (Cont'd)

	<u>S AND CHARGES</u> – Community Telephone Company	17-07+2
17.1	Common Line Access Service and Federal Universal Service Charge Community Telephone Company	17 6042
	Community Telephone Company	17-0942
	17.1.1 End User Access Service	17-6943
	17.1.2 Federal Universal Service Charge (FUSC)	
	17.1.3 ISDN Line and DS1 Line Port Charges	
17.2	Switched Access Service - Community Telephone Company	17-6944
	17.2.1 Nonrecurring Charges	17-6944
	17.2.2 Local Transport	
	17.2.3 End Office.	17-6949
	17.2.4 Reserved For Future Use	17-6950
	17.2.5 Assumed Minutes of Use	17-6951
17.3	Special Access Service - Community Telephone Company	17-6952
	17.3.1 Surcharge for Special Access Service	17-6952
	17.3.2 Metallic Service	17-6953
	17.3.3 Telegraph Service	
	17.3.4 Voice Grade Service	17-6955
	17.3.5 Program Audio Service	17-6959
	17.3.6 Video Service	17-6960
	17.3.7 Digital Data Service	17-6961
	17.3.8 High Capacity Service	17-6963
	17.3.9 Individual Case Filings	17-6966
	17.3.10 Synchronous Optical Channel Service	17-6967
17.4	Other Services - Community Telephone Company	17-6969
	17.4.1 Access Ordering	17-6969
	17.4.2 Additional Engineering	17-6970
	17.4.3 Additional Labor	17-697
	17.4.4 Miscellaneous Services	
	17.4.5 Special Federal Government Access Services	17-6979
	17.4.6 Specialized Facilities Routing of Access Services	17-6980
	17.4.7 Specialitzed Service or Arrangements	17-6981
	17.4.8 Public Packet Data Network	17-6982

(Ň)

#### ACCESS SERVICE

# TABLE OF CONTENTS (Cont'd)

RATE	S AND CHARGES – Wilkes Telephone Membership Corp	17-7002	(N)
17.1	Common Line Access Service and Federal Universal Service Charge Wilkes Telephone Membership Corp.	17-7002	
	17.1.1 End User Access Service	17-7002	
	17.1.2 Federal Universal Service Charge (FUSC)		
	17.1.3 ISDN Line and DS1 Line Port Charges		
17.2	Switched Access Service - Wilkes Telephone Membership Corp	17-7003	
	17.2.1 Nonrecurring Charges	17-7003	
	17.2.2 Local Transport	17-7005	
	17.2.3 End Office	17-7008	
	17.2.4 Reserved For Future Use		
	17.2.5 Assumed Minutes of Use	17-7010	
17.3	Special Access Service - Wilkes Telephone Membership Corp	17-7011	
	17.3.1 Surcharge for Special Access Service	17-7011	
	17.3.2 Metallic Service	17-7012	
	17.3.3 Telegraph Service	17-7013	
	17.3.4 Voice Grade Service	17-7014	
	17.3.5 Program Audio Service	17-7018	
	17.3.6 Video Service		
	17.3.7 Digital Data Service	17-7020	
	17.3.8 High Capacity Service	17-7022	
	17.3.9 Individual Case Filings	17-7025	
	17.3.10 Synchronous Optical Channel Service	17-7026	
17.4	Other Services - Wilkes Telephone Membership Corp	17-7028	
	17.4.1 Access Ordering	17-7028	
	17.4.2 Additional Engineering	17-7029	
	17.4.3 Additional Labor	17-7030	
	17.4.4 Miscellaneous Services	17-7032	
	17.4.5 Special Federal Government Access Services	17-7038	
	17.4.6 Specialized Facilities Routing of Access Services	17-7039	
	17.4.7 Specialitzed Service or Arrangements	17-7040	
	17.4.8 Public Packet Data Network	17-7041	

(N)

JOHN STAURULAKIS, INC.

# ACCESS SERVICE

# CONCURRING CARRIERS

NONE

# CONNECTING CARRIERS

# NO CONNECTING CARRIERS

# OTHER PARTICIPATING CARRIERS NO OTHER PARTICIPATING CARRIERS

REGISTERED SERVICE MARKS

REGISTERED TRADEMARKS

NONE

NONE

Effective: September 1, 1993

С

Ι Μ

Ν

R

S Т

Ζ

# **ACCESS SERVICE**

#### **EXPLANATION OF SYMBOLS**

- to signify changed regulation.to signify discontinued rate or regulation. D
  - to signify increase to a rate or charge.
  - to signify matter relocated without change.
  - to signify new rate or regulation.
    - to signify reduction to a rate or charge.
    - to signify matter reissued without change.
    - to signify a change in text but no change in rate or regulation.
    - to signify a correction.

# **EXPLANATION OF ABBREVIATIONS**

ADA	- Abbreviated Dialing Arrangement
ADM	- Add/Drop Multiplexing
ADSL	- Asymmetric Digital Subscriber Line
AML	- Actual Measured Loss
ANI	- Automatic Number Identification
AP	- Program Audio
AT&T	- American Telephone and Telegraph Company
ATM	- Asynchronous Transfer Mode
ATM-CRS	
BHMC	- Busy Hour Minutes of Capacity
BIAS	- Broadband Internet Access Service
CBOL	- Consumer Broadband-Only Loop
CBR	- Constant Bit Rate
CDP	- Customer Designated Premises
CCS	- Common Channel Signaling
CI	- Channel Interface
CIR	- Committed Information Rate
CN	- Charge Number
CO	- Central Office
Cont'd	- Continued
CPE	- Customer Provided Equipment
CPN	- Calling Party Number
CSP	- Carrier Selection Parameter
DA	- Directory Assistance
dB	- decibel
dBrnC	- Decibel Reference Noise C-Message Weighting
dBrnCO	- Decibel Reference Noise C-Message Weighted O
dc	- direct current
DDD	- Direct Distance Dialing
DSL	- Digital Subscriber Line
EAS	- Extended Area Service
EDD	- Envelope Delay Distortion
EML	- Expected Measured Loss
EPL	- Echo Path Loss
ERL	- Echo Return Loss
ESALT	- Ethernet Switched Access Local Transport
ESS	- Electronic Switching System
ESSX	- Electronic Switching System Exchange
f	- frequency
F.C.C.	- Federal Communications Commission

Transmittal No. 215

(N)

# **EXPLANATION OF ABBREVIATIONS** (Cont'd)

FRAS	- Frame Relay Access Service
HC	- High Capacity
Hz	- Hertz
C	- Interexchange Carrier
ĬСВ	- Individual Case Basis
ICL	- Inserted Connection Loss
IP	- Internet Protocol
ÎPG	- Internet Protocol Gateway Access Service
ISDN BRI	- Integrated Services Digital Network Basic Rate Interface
ISDN PRI	- Integrated Services Digital Network Primary Rate Interface
kbps	- kilobits per second
kHz	- kilohertz
LAN	- Local Area Network
LATA	- Local Access and Transport Area
LNP	- Local Number Portability
LRN	- Location Routing Number
ma	- milliamperes
Mbps	- Megabits per second
mcs	- Microsecond
	- Megahertz
MM-VCC	- MultiMedia Virtual Circuit Channel
MRC	- Monthly Recurring Charge
MT	- Metallic
MTS	- Message Telecommunications Service(s)
NNI	- Network to Network Interface
MTSO	- Mobile Telephone Switching Office
NPA	- Numbering Plan Area
NRC	- Nonrecurring Charge
NXX	- Three-Digit Central Office Prefix
OC	- Optical Carrier
OLT	- Optical Line Termination
PBX	- Private Branch Exchange
PIC	- Presubscribed Interexchange Carrier
POT	- Point of Termination
PSTN	- Public Switched Telephone Network
PVC	- Permanent Virtual Connection
SAC	- Service Access Code
SDH	- Synchronous Digital Hierarchy
SDSL	- Symmetric Digital Subscriber Line
SNAL	- Signaling Network Access Line
SONET	- Synchronous Optical Network
SP	- Signaling Point
SPOI	- Signaling Point of Interface
SRL	- Singing Return Loss
SSP	- Service Switching Point
SS7 STP	- Signaling System 7 Signal Transfer point
STP	- Signal Transfer point Synchronous Transfer Module
STM	- Synchronous Transfer Module
STS SWC	- Synchronous Transport Signal
SWC TDM	- Serving Wire Center Time Division Multiplexing
TG	- Time Division Multiplexing - Telegraph Grade
10	Teregruph Orade

Transmittal No. 225

(N)

(N)

# EXPLANATION OF ABBREVIATIONS (Cont'd)

TLP	- Transmission Level Point	(M)
TV	- Television	(M)
UBR	- Unspecified Bit Rate	(N)
UNI	- User Network Interface	(N)
V & H	- Vertical & Horizontal	(M)
VBR-nrt	- Variable Bit Rate – Non-real time	(N)
VBR-rt	- Variable Bit Rate – Real Time	(N)
VCC	- Virtual Circuit Channel	(N)
VG	- Voice Grade	(M)
VP	- Virtual Path	(N)
WATS	- Wide Area Telecommunications Service(s)	(M)
WSO	- WATS Serving Office	(M)

Material currently found on this page formerly appeared on Original Page 0-27.

Issued: December 1, 2003

Effective: December 16, 2003

#### **REFERENCE TO OTHER TARIFFS**

Whenever reference is made in this tariff to other tariffs of the Telephone Company, the reference is to the tariffs in force as of the effective date of this tariff, and to amendments thereto and successive issues thereof.

The following tariffs are referenced in this tariff and may be obtained from the Federal Communications Commission's commercial contractor:

National Exchange Carrier Association, Inc. Special Construction Tariff F.C.C. No. 3 National Exchange Carrier Association, Inc. Wire Center Information Tariff F.C.C. No. 4 National Exchange Carrier Association, Inc. Tariff F.C.C. No. 5

#### **REFERENCE TO TECHNICAL PUBLICATIONS**

The following technical publications are referenced in this tariff and may be obtained from Telcordia Technologies Inc. d/b/a iconectiv (formerly Bell Communications Research, Inc. (Bellcore), 100 Somerset Corporate Blvd., Bridgewater, N.J. 08807 ( <u>http://telecom-info.telcordia.com</u> ).	(T) (T)
Technical Reference:	
GR-253-CORE Issue 5 Synchronous Optical Network (SONET) Transport Systems: Common Generic Criteria Issued: October 2009	(T) (T)
GR-1374-CORE Issue 1 SONET Inter-Carrier Interface Physical Layer Generic Criteria for Carriers Issued: December 1994	
PUB 41004 (MDP-326-584) Data Communications Using Voiceband Private Line Channels Issued: October 1973	
PUB 62310 (MDP-326-726) Digital Data System Channel Interface Specification Issued: September 1983	
<ul> <li>TR-NPL-000258 Compatibility Information for Feature Group D Switched Access Service</li> <li>Issued: October 1985</li> <li>GR-334-CORE Issue 1 Switched Access Service - Transmission Parameter Limits and Interface Combinations</li> <li>Issued: June 1994</li> </ul>	

#### **<u>REFERENCE TO TECHNICAL PUBLICATIONS</u>** (Cont'd)

TR-NWT-000335, Issue 3 Voice Grade Special Access Service - Transmission Parameter Limits and Interface Combinations Issued: May 1993

TR-NPL-000336 Metallic and Telegraph Grade Special Access Service - Transmission Parameter Limits and Interface Combinations Issued: October 1987

GR-337-CORE, Issue 1 Program Audio Special Access Service and Local Channel Services Issued: December 1995

GR-338-CORE, Issue 1 Television Special Access and Local Channel Services -Transmission Parameter Limits and Interface Combinations Issued: December 1995

TR-NWT-000341 Digital Data Special Access Service - Transmission Parameter and Interface Combinations Issued: Issue 2, February 1993

GR-342-CORE, Issue 1 High Capacity Digital Special Access Service - Transmission Parameter Limits and Interface Combinations Issued: December 1995

SR-307 Common Language NC/NCI Dictionary Issued: Issue 7, September 2008

GR-506-CORE, Issue 3 Signaling for Analog Interfaces Issued: December 2011

GR-54-CORE, Issue 1 DS1 High Capacity Digital Service End User Metallic Interface Specifications Issued: December 1995

GR-905-CORE, Issue 21 Common Channel Signaling Network Interface Specification (CCSNIS) (T)Supporting Network Interconnection, Message Transfer Part (MTP), and IntegratedServices Digital Network User Part (ISDNUP)Available: December 2018

TR-TSV-001370 Generic Requirements for Exchange Access Frame Relay PVC Service Issued: Issue 1, May 1993

GR-394-CORE Issue 8 Switching System Generic Requirements for Interexchange (T) Carrier Interconnection Using the Integrated Services Digital Network User Part (ISDNUP) Issued: December 2007 (T)

GR-2936-CORE Issue 3 Local Number Portability (LNP) Capability Specification Service Provider Portability Issued: November 1997

Transmittal No. 228

(T)

(T) (T)

#### REFERENCE TO TECHNICAL PUBLICATIONS (Cont'd)

Telecommunications Transmission Engineering Volume 3 - Networks and Services (Chapters 6 and 7) Third Edition, 1980 Issued: August 1989

The following technical publication is referenced in this tariff and may be obtained from the National Exchange Carrier Association, Inc., Director - Tariff and Regulatory Matters, 80 So. Jefferson Road, Whippany, NJ 07981 and the Federal Communications Commission's commercial contractor.

PUB AS No. 1, Issue II Access Service Issued: May, 1984 Addendum: March 1987

The following publications are referenced in this tariff and may be obtained from the Department of Homeland Security Office of Emergency Communications Priority Telecommunications Service Center at 866-627-2255 or https://www.dhs.gov/publication/tsp-documents. (T)

(D)

(D)

Office of Emergency Communications (N) Telecommunications Service Priority Operations Guide Issued: December 2016 (N)

(D)

# ACCESS SERVICE

# **<u>REFERENCE TO TECHNICAL PUBLICATIONS</u>** (Cont'd)

	(D)
The following technical publications are referenced in this tariff and may be obtained from the Alliance for Telecommunications Industry Solutions (ATIS), 1200 G Street, N.W., Suite 500, Washington, D.C. 20005.	(C) (C)
ATIS-0900102.1993 (R2010), Digital Hierarchy - Electrical Interfaces.	(T)
ATIS-0900105.2015, Synchronous Optical Network (SONET) – Basic Description including Multiplex Structure, Rates and Formats.	(T)
ATIS-1000602.1996 (R2009), Integrated Services Digital Network (ISDN) – Data-Link Layer Signaling Specification for Application at the User-Network Interface.	(T) (T)
	(D)
	(D)
ATIS-1000618.1991 (R2008), Integrated Services Digital Network (ISDN) - Core Aspects of Frame Protocol for Use with Frame Relay Bearer Service.	(T)
ATIS-0600413.2009, Network to Customer Installation Interfaces - Asymmetric Digital Subscriber Line (ADSL) Metallic Interface.	(T)
ATIS-0600410.2001 (R2001), Network to Customer Installation Interfaces - Digital Data at 64 kbits/s and Subrates.	(N) (N)

(N)

(N)

(N)

 $(\mathbf{N})$ 

#### ACCESS SERVICE

#### **REFERENCE TO TECHNICAL PUBLICATIONS** (Cont'd)

The following technical publication is referenced in this tariff and may be obtained from the Institute of Electrical and Electronics Engineers, Inc. (IEEE), 445 Hoes Lane, Piscataway, NJ 08854-4141 (www.ieee.org).

IEEE Std. 802-2014 – IEEE Standard for Local and Metropolitan Area Networks: Overview and Architecture.

IEEE Std. 802.1D - 2004, Local and Metropolitan Area Networks Media Access Control (MAC) Bridges, Section 7, 9, 17 and Annex G.

IEEE Std. 802.1Q - 2018, Local and Metropolitan Area Networks Virtual Bridged Local Area Networks, Section 5 through 12 and Annexes E and G.

IEEE Std. 802.3 - 2015, Information Technology – Telecommunications and Information (C) Exchange Between Systems – Local and Metropolitan Area Networks – Specific Requirements, Part 3: Carrier Sense Multiple Access with Collision Detection (CSMA/CD) Access Method and Physical Layer Specifications, Sections 1 through 5.

IEEE Std 802.11-2016 – Part 11: Wireless LAN Medium Access Control (MAC) and Physical Layer (PHY) Specifications.

IEEE Std 802.16-2017 – IEEE Standard for Air Interface for Broadband Wireless Access Systems.

IEEE Std 802.22-2011 – Part 22: Cognitive Wireless RAN Medium Access Control (MAC) and Physical Layer (PHY) Specifications: Policies and Procedures for Operation in the TV Bands.

The following technical publications are referenced in this tariff and may be obtained from the Alliance for Telecommunications Industry Solutions (ATIS), 1200 G Street N.W., Suite 500, Washington, DC 20005 (www.atis.org).

Multiple Exchange Carrier Access Billing (MECAB) Guidelines Issued: September 2010

Multiple Exchange Carrier Ordering and Design (MECOD) Guidelines Issued: March 2018

The following technical publications are referenced in this tariff and may be obtained from the Broadband Forum, 48377 Fremont Blvd. Suite 117, Fremont, CA 94538 (www.broadband-forum.org).

The ATM Forum Technical Committee, ATM User-Network Interface (UNI) Signaling Specification, Version 4.1, af-sig-0061.002, April, 2002.

The ATM Forum Technical Committee, BISDN Inter Carrier Interface (B-ICI) Specification, Version 2.0 (Integrated), af-bici-0013.003, December, 1995.

The ATM Forum Technical Committee, Private Network – Network Interface Specification, Version 1.0 (PNNI 1.1) af-pnni-0055.002, April, 2002.

Certain material on this page now appears on 1st Revised Page 0-32.1.

(M)

(M)

# ACCESS SERVICE

#### **REFERENCE TO TECHNICAL PUBLICATIONS** (Cont'd)

The following technical publications are referenced in this tariff and may be viewed online without charge on the Internet Engineering Task Force web site (www.ietf.org) using the "RFC Pages" link.

Request For Comments (RFC) 791, Internet Protocol, DARPA Internet Program Protocol Specification, September 1981.

Request For Comments (RFC) 1483, Multiprotocol Encapsulation over ATM Adaptation Layer 5, July 1993.

Request for Comments (RFC) 3261, SIP: Session Initiation Protocol, June 2002.

Request for Comments (RFC) 3262, Reliability of Provisional Responses in the Session Initiation Protocol (SIP), June 2002.

Request for Comments (RFC) 3263, Session Initiation Protocol (SIP): Location SIP Servers, June 2002.

Request for Comments (RFC) 3264, An Offer/Answer Model with the Session Description Protocol (SDP), June 2002.

Request for Comments (RFC) 3265, Session Initiation Protocol (SIP) – Specific Event Notification, June 2002.

Request for Comments (RFC) 3550, RTP: A Transport Protocol for Real-Time Applications, July 2003.

Certain material on this page formerly appeared on 4th Revised Page 0-32.

Transmittal No. 235

Effective: January 1, 2021

(T)

# ACCESS SERVICE

#### **REFERENCE TO TECHNICAL PUBLICATIONS** (Cont'd)

The following technical publications are referenced in this tariff and may be obtained from the International Telecommunication Union Telecommunication Standardization Sector (ITU-T) Place des Nations, 1211 Geneva 20, Switzerland (<u>www.itu.int/rec/T-REC-G/e</u>).

ITU-T G.711-November 1988, Pulse Code Modulation (PCM) of Voice Frequencies.

ITU-T G.723.1-May 2006, Dual Rate Speech Coder for Multimedia Communications Transmitting at 5.3 and 6.3 kbit/s.

ITU-T G.729-June 2012, Coding of Speech at 8 kbit/s Using Conjugate-Structure Algebraic- (T) Code-Excited Linear Prediction (CS-ACELP).

ITU-T G.7041/Y.1303-August 2016, Generic Framing Procedure (GFP).

ITU–T G.983.1-January 2005, Broadband Optical Access Systems Based on Passive Optical Networks (PON).

ITU-T G.983.2-July 2005, ONT Management and Control Interface Specification for B-PON.

ITU–T G.983.3-March 2001, A Broadband Optical Access System with Increased Service Capability by Wavelength Allocation.

ITU–T G.983.4-November 2001, A Broadband Optical Access System with Increased Service Capability Using Dynamic Bandwidth Assignment.

ITU–T G.984.1-March 2008, Gigabit-Capable Passive Optical Networks (GPON): General Characteristics.

ITU–T G.984.2-March 2003, Gigabit-Capable Passive Optical Networks (GPON): Physical Media Dependent (PMD) Layer Specification.

ITU–T G.984.3-January 2014, Gigabit-Capable Passive Optical Networks (GPON): Transmission (T) Convergence Layer Specification.

ITU–T G.984.4-February 2008, Gigabit-Capable Passive Optical Networks (GPON): ONT Management and Control Interface Specification.

ITU–T G.992.5-January 2009, Asymmetric Digital Subscriber Line (ADSL) Transceivers– (T) Extended Bandwidth ADSL2 (ADSL2+).

ITU-T G.8040/Y.1340-September 2005, GFP Frame Mapping into Plesiochronous Digital(N)Hierarchy (PDH).(N)

## **<u>REFERENCE TO TECHNICAL PUBLICATIONS</u>** (Cont'd)

The following technical publications are referenced in this tariff and may be obtained from the International Telecommunications Union Telecommunication Standardization Sector (ITU-T) Place des Nations, 1211 Geneva 20, Switzerland (www.itu.int/rec/T-REC-H/e).

ITU-T H.225.0-December 2009 Call Signalling Protocols and Media Stream Packetization for Packet-Based Multimedia Communication Systems.	(T)
ITU-T H.245-May 2011, Control Protocol for Multimedia Communication.	(T)
ITU-T H.323-December 2009, Packet-Based Multimedia Communications Systems.	(T)
The following technical publication is referenced in this tariff and may be obtained from the the Metro Ethernet Forum (MEF) 6033 W. Century Boulevard, Suite 1107, Los Angeles, CA 90045 ( <u>www.metroethernetforum.org</u> ).	(N)
Implementation Agreement MEF 23.1, Carrier Ethernet Class of Service – Phase 2, January 2012.	(N)

# 1. <u>Application of Tariff</u>

1.1 This tariff contains regulations, rates and charges applicable to the provision of Carrier Common Line, End User Access, Switched Access, Special Access, Lifeline Assistance, Universal Service Fund and other miscellaneous services, hereinafter referred to collectively as service(s). These services are provided to customers by the Issuing Carriers of this tariff, hereinafter the Telephone Company. This tariff also contains Access Ordering regulations and charges that are applicable when these services are ordered or modified by the customer.

(D) | (D)

1.2 The provision of such services by the Telephone Company as set forth in this tariff does not constitute a joint undertaking with the customer for the furnishing of any service.



## 2. <u>General Regulations</u>

- 2.1 <u>Undertaking of the Telephone Company</u>
  - 2.1.1 <u>Scope</u>
    - (A) The Telephone Company does not undertake to transmit messages under this tariff.
    - (B) The Telephone Company shall be responsible only for the installation, operation and maintenance of the services it provides.
    - (C) The Telephone Company will, for maintenance purposes, test its service only to the extent necessary to detect and/or clear troubles.
    - (D) Services are provided 24 hours daily, seven days per week, except as set forth in other applicable sections of this tariff.
    - (E) The Telephone Company does not warrant that its facilities and services meet standards other than those set forth in this tariff.
    - (F) The Telephone Company provides only those services that are contained in this tariff that the Telephone Company is technically capable of providing.
  - 2.1.2 Limitations
    - (A) <u>Assignment or Transfer of Services</u>

The customer may assign or transfer the use of services provided under this tariff only where there is no interruption of use or relocation of the services. Such assignment or transfer may be made to:

(1) another customer, whether an individual, partnership, association or corporation, provided the assignee or transferee assumes all outstanding indebtedness for such services, and the unexpired portion of the minimum period and the termination liability applicable to such services, if any; or

(x)

# ACCESS SERVICE

- 2. <u>General Regulations</u> (Cont'd)
  - 2.1 <u>Undertaking of the Telephone Company</u> (Cont'd)
    - 2.1.2 Limitations (Cont'd)
      - (A) <u>Assignment or Transfer of Services</u> (Cont'd)
        - (2) a court-appointed receiver, trustee or other person acting pursuant to law in bankruptcy, receivership, reorganization, insolvency, liquidation or other similar proceedings, provided the assignee or transferee assumes the unexpired portion of the minimum period and the termination liability applicable to such services, if any.

In all cases of assignment or transfer, the written acknowledgement of the Telephone Company is required prior to such assignment or transfer. This acknowledgement shall be made within 15 days from the receipt of notification. All regulations and conditions contained in this tariff shall apply to such assignee or transferee.

The assignment or transfer of services does not relieve or discharge the assignor or transferor from remaining jointly or severally liable with the assignee or transferee for any obligations existing at the time of the assignment or transfer.

(B) <u>Use and Restoration of Services</u>

The use and restoration of services shall be in accordance with Part 64, Subpart D, Appendix A, of the Federal Communications Commission's Rules and Regulations, which specifies the priority system for such activities.

(x) Filed under authority of Special Permission No. 93-598 of the Federal Communications Commission.

- 2. <u>General Regulations</u> (Cont'd)
  - 2.1 <u>Undertaking of the Telephone Company</u> (Cont'd)
    - 2.1.2 Limitations (Cont'd)
      - (C) <u>Sequence of Provisioning</u>

Subject to compliance with the rules mentioned in (B) preceding, the services offered herein will be provided to customers on a first-come, first-served basis.

The first-come, first-served sequence shall be based upon the received time and date recorded, by stamp or other notation, by the Telephone Company on customer access orders. These orders must contain all the information as required for each respective service as delineated in other sections of this tariff. Customer orders shall not be deemed to have been received until such information is provided. Should questions arise which preclude order issuance due to missing information or the need for clarification, the Telephone Company will attempt to seek such missing information or clarification on a verbal basis.

- 2.1.3 Liability
  - (A) Limits of Liability

The Telephone Company's liability, if any, for its willful misconduct is not limited by this tariff. With respect to any other claim or suit, by a customer or by any others, for damages associated with the installation, provision, termination, maintenance, repair or restoration of service, and subject to the provisions of (B) through (G) following, the Telephone Company's liability if any, shall not exceed an amount equal to the proportionate charge for the service for the period during which the service was affected. This liability for damages shall be in addition to any amounts that may otherwise be due the customer under this tariff as a Credit Allowance for a Service Interruption.

- 2. <u>General Regulations</u> (Cont'd)
  - 2.1 <u>Undertaking of the Telephone Company</u> (Cont'd)
    - 2.1.3 Liability (Cont'd)
      - (B) <u>Acts or Omissions</u>

The Telephone Company shall not be liable for any act or omission of any other carrier or customer providing a portion of a service, nor shall the Telephone Company for its own act or omission hold liable any other carrier or customer providing a portion of a service.

(C) <u>Damages to Customer Premises</u>

The Telephone Company is not liable for damages to the customer premises resulting from the furnishing of a service, including the installation and removal of equipment and associated wiring, unless the damage is caused by the Telephone Company's negligence.

- (D) Indemnification of Telephone Company
  - (1) <u>By the End User</u>

The Telephone Company shall be indemnified, defended and held harmless by the end user against any claim, loss or damage arising from the end user's use of services offered under this tariff, involving:

(A) Claims for libel, slander, invasion of privacy, or infringement of copyright arising from the end user's own communications;

- 2. <u>General Regulations</u> (Cont'd)
  - 2.1 <u>Undertaking of the Telephone Company</u> (Cont'd)
    - 2.1.3 Liability (Cont'd)
      - (D) <u>Indemnification of Telephone Company</u> (Cont'd)
        - (1) <u>By the End User</u> (Cont'd)
          - (B) Claims for patent infringement arising from the end user's acts combining or using the service furnished by the Telephone Company in connection with facilities or equipment furnished by the end users or customer; or
          - (C) All other claims arising out of any act or omission of the end user in the course of using services provided pursuant to this tariff.
        - (2) <u>By the Customer</u>

The Telephone Company shall be indemnified, defended and held harmless by the customer against any claim, loss or damage arising from the customer's use of services offered under this tariff, involving:

- (A) Claims for libel, slander, invasion of privacy, or infringement of copyright arising from the customer's own communications;
- (B) Claims for patent infringement arising from the customer's acts combining or using the service furnished by the Telephone Company in connection with facilities or equipment furnished by the end user or customer; or
- (C) All other claims arising out of any act or omission of the customer in the course of using services provided pursuant to this tariff.

- 2. <u>General Regulations</u> (Cont'd)
  - 2.1 <u>Undertaking of the Telephone Company</u> (Cont'd)
    - 2.1.3 Liability (Cont'd)
      - (E) <u>Explosive Atmospheres</u>

The Telephone Company does not guarantee or make any warranty with respect to its services when used in an explosive atmosphere. The Telephone Company shall be indemnified, defended and held harmless by the customer from any and all claims by any person relating to such customer's use of services so provided.

(F) <u>No License Granted</u>

No license under patents (other than the limited license to use) is granted by the Telephone Company or shall be implied or arise by estoppel, with respect to any service offered under this tariff. The Telephone Company will defend the customer against claims of patent infringement arising solely from the use by the customer of services offered under this tariff and will indemnify such customer for any damages awarded based solely on such claims.

(G) <u>Circumstances Beyond the Telephone Company's Control</u>

The Telephone Company's failure to provide or maintain services under this tariff shall be excused by labor difficulties, governmental orders, civil commotions, criminal actions taken against the Telephone Company, acts of God and other circumstances beyond the Telephone Company's reasonable control, subject to the Credit Allowance for a Service Interruption as set forth in 2.4.4 following.

#### 2. <u>General Regulations</u> (Cont'd)

#### 2.1 <u>Undertaking of the Telephone Company</u> (Cont'd)

2.1.4 Provision of Services

The Telephone Company will provide to the customer, upon reasonable notice, services offered in other applicable sections of this tariff at rates and charges specified therein. Services will be made available to the extent that such services are or can be made available with reasonable effort, and after provision has been made for the Telephone Company's telephone exchange services.

#### 2.1.5 <u>Facility Terminations</u>

The services provided under this tariff will include any entrance cable or drop wiring and wire or intrabuilding cable to that point where provision is made for termination of the Telephone Company's outside distribution network facilities at a suitable location inside a customer-designated premises. Such wiring or cable will be installed by the Telephone Company to the Point of Termination. Moves of the Point of Termination at the customer designated premises will be as set forth in 6.4.4 and 7.2.3 following.

#### 2.1.6 Service Maintenance

The services provided under this tariff shall be maintained by the Telephone Company. The customer or others may not rearrange, move, disconnect, remove or attempt to repair any facilities provided by the Telephone Company, other than by connection or disconnection to any interface means used, except with the written consent of the Telephone Company.

(D)

(D)

# ACCESS SERVICE

#### 2. <u>General Regulations</u> (Cont'd)

#### 2.1 <u>Undertaking of the Telephone Company</u> (Cont'd)

#### 2.1.7 Changes and Substitutions

Except as provided for equipment and systems subject toFCC Part 68 Regulations at 47 C.F.R. Section 68.110(b), the Telephone Company may, where such action is reasonably required in the operation of its business, substitute, change or rearrange any facilities used in providing service under this tariff. Such actions may include, without limitation:

- substitution of different metallic facilities,
- substitution of carrier or derived facilities for metallic facilities used to provide other than metallic facilities,
- change of minimum protection criteria,
- change of operating or maintenance characteristics of facilities, or
- change of operations or procedures of the Telephone Company.

In case of any such substitution, change or rearrangement, the transmission parameters will be within the range as set forth in Section 15. following. The Telephone Company shall not be responsible if any such substitution, change or rearrangement renders any customer furnished services obsolete or requires modification or alteration thereof or otherwise affects their use or performance. If such substitution, change or rearrangement materially affects the operating characteristics of the facility, the Telephone Company will provide reasonable notification to the customer in writing. Reasonable time will be allowed for any redesign and implementation required by the change in operating characteristics. The Telephone Company will work cooperatively with the customer to determine reasonable notification procedures.

(C)

(T)

(C)

(C)

(Ċ)

(C) (T)

# ACCESS SERVICE

## 2. <u>General Regulations</u> (Cont'd)

## 2.1 <u>Undertaking of the Telephone Company</u> (Cont'd)

## 2.1.8 <u>Refusal and Discontinuance of Service</u>

- (A) If a customer fails to comply with 2.1.6 preceding (Service Maintenance) or Sections 2.3.1, 2.3.4, 2.3.6, 2.3.11, 2.4.1 or 2.5, following (respectively, Damages, Availability for Testing, Balance, Jurisdictional Report and Certification Requirements, Payment of Rates, Charges or Deposits; or Connections), including any customer's failure to make payments on the date and times therein specified, the Telephone Company may, on thirty (30) calendar days written notice by Certified U.S. Mail, or overnight delivery to the person designated by that customer to receive such notices of noncompliance, take the following actions:
  - refuse additional applications for service and/or refuse to complete any pending orders for service, and/or
  - discontinue the provision of service to the customer.

In the case of discontinuance all applicable charges, including termination charges, shall become due.

Certain material formerly found on this page can now be found on Original Page 2-9.2

#### 2. <u>General Regulations</u> (Cont'd)

#### 2.1 <u>Undertaking of the Telephone Company</u> (Cont'd)

#### 2.1.8 <u>Refusal and Discontinuance of Service</u> (Cont'd)

- (B) In addition to and not in limitation of the provisions in (A), above, if a customer fails to comply with Section 2.4.1, following (Payment of Rates, Charges and Deposits), including any payments to be made by it on the dates and times therein specified, the Telephone Company may take the actions specified in (A), above, with regard to services provided hereunder to that customer on fifteen (15) calendar days written notice to the person designated by that customer to receive such notices of noncompliance, such notice period to start the day after the notice is sent by overnight delivery, if the customer has not complied with respect to amounts due in a subject bill or subject deposit request and either:
  - (1) the Telephone Company has sent the subject bill to the customer within seven (7) business days of the bill date; or
  - (2) the Telephone Company has sent the subject bill to the customer more than thirty (30) calendar days before notice under this section is given; or
  - (3) the Telephone Company has sent the subject deposit request to the customer more than fifteen (15) business days before notice under this section is given.

In all other cases, the Telephone Company will give thirty (30) calendar days written notice pursuant to (A), above. The Telephone Company will maintain records sufficient to validate the date upon which a bill or deposit request was sent to the customer. Action specified in (A), above, will not be taken with regard to the subject bill or subject deposit request if the customer cures the noncompliance prior to the expiration of the fifteen (15) or thirty (30) days notice period, as applicable.

(C) If notice is given by overnight delivery under (A) or (B), above, it shall be performed by a reputable overnight delivery service such as, or comparable to, the U.S. Postal Service Express Mail, United Parcel Service, or Federal Express. (T)

(N)

(T)(M)

(M)

# ACCESS SERVICE

- 2. <u>General Regulations</u> (Cont'd)
  - 2.1 <u>Undertaking of the Telephone Company</u> (Cont'd)
    - 2.1.8 <u>Refusal and Discontinuance of Service</u> (Cont'd)
      - (D) The provisions in (A) and (B), above, shall not apply to charges that a customer does not pay based on the submission of a good faith dispute pursuant to Section 2.4.1(D), following (Billing Disputes).
      - (E) If a customer fails to comply with 2.2.2, following (Unlawful and Abusive Use), the Telephone Company may, upon written request from a customer, or another exchange carrier, terminate service to any subscriber or customer identified as having utilized service provided under this tariff in the completion of abusive or unlawful telephone calls. Service shall be terminated by the Telephone Company as provided for in its general and/or local exchange service tariffs.

In such instances when termination occurs the Telephone Company shall be indemnified, defended and held harmless by any customer or Exchange Carrier requesting termination of service against any claim, loss or damage arising from the Telephone Company's actions in terminating such service, unless caused by the Telephone Company's negligence.

Certain material currently found on this page formerly appeared on Original Page 2-9.

Effective: December 6, 2003

- 2. <u>General Regulations</u> (Cont'd)
  - 2.1 <u>Undertaking of the Telephone Company</u> (Cont'd)
    - 2.1.8 <u>Refusal and Discontinuance of Service</u> (Cont'd)
      - (F) Except as provided for equipment or systems subject to the FCC Part 68 (T) Rules in 47 C.F.R. Section 68.108, if the customer fails to comply with (T) 2.2.1 following (Interference or Impairment), the Telephone Company will, where practicable, notify the customer that temporary discontinuance of the use of a service may be required; however, where prior notice is not practicable, the Telephone Company may temporarily discontinue service forthwith if such action is reasonable in the circumstances. In case of such temporary discontinuance, the customer will be notified promptly and afforded the opportunity to correct the condition which gave rise to the temporary discontinuance. During such period of temporary discontinuance, credit allowance for service interruptions as set forth in 2.4.4, following, is not applicable. (T)
      - When access service is provided by more than one Telephone Company, (G) (T) the companies involved in providing the joint service may individually or collectively deny service to a customer for nonpayment. Where the Telephone Company(s) affected by the nonpayment is incapable of effecting discontinuance of service without cooperation from the other joint providers of Switched Access Service, such other Telephone Company(s) will, if technically feasible, assist in denying the joint service to the customer. Service denial for such joint service will only include calls originating or terminating within, or transiting, the operating territory of the Telephone Companies initiating the service denial for nonpayment. When more than one of the joint providers must deny service to effectuate termination for nonpayment, in cases where a conflict exists in the applicable tariff provisions, the tariff regulations of the end office Telephone Company shall apply for joint service discontinuance.

Issued: November 21, 2003

Effective: December 6, 2003

# 2. <u>General Regulations</u> (Cont'd)

- 2.1 <u>Undertaking of the Telephone Company</u> (Cont'd)
  - 2.1.8 <u>Refusal and Discontinuance of Service</u> (Cont'd)
    - (H) If the Telephone Company does not refuse additional applications for (T) service and/or does not discontinue the provision of the services as specified for herein, and the customer's noncompliance continues, nothing contained herein shall preclude the Telephone Company's right to refuse additional applications for service and/or to discontinue the provision of the services to the non-complying customer without further notice.
    - (I) If the National Exchange Carrier Association, Inc., notifies the Telephone Company that the Customer has failed to comply with Section 3.9 herein (Federal Universal Service Charge), including any Customer's failure to make payments on the date and times specified therein, the Telephone Company may, on thirty calendar days' written notice to the Customer by Certified U.S. Mail, or overnight delivery to the person (C) designated by that customer to receive such notices of noncompliance, take any of the following actions: (C)
      - refuse additional applications for service
      - refuse to complete any pending orders for service
      - discontinue the provision of service to the Customer.

In the case of discontinuance, all applicable charges including termination charges shall become due.

#### 2. <u>General Regulations</u> (Cont'd)

- 2.1 <u>Undertaking of the Telephone Company</u> (Cont'd)
  - 2.1.9 <u>Notification of Service-Affecting Activities</u>

The Telephone Company will provide the customer reasonable notification of service-affecting activities that may occur in the normal operation of its business. Such activities may include, but are not limited to the following:

- equipment or facilities additions;
- removals or rearrangements;
- routine preventative maintenance; and
- major switching machine change-out.

Generally, such activities are not individual customer service specific, but may affect many customer services. No specific advance notification period is applicable to all service activities. The Telephone Company will work cooperatively with the customer to determine reasonable notification requirements.

#### 2.1.10 Coordination with Respect to Network Contingencies

The Telephone Company intends to work cooperatively with the customer to develop network contingency plans in order to maintain maximum network capability following natural or man-made disasters which affect telecommunications services.

#### 2.1.11 Provision and Ownership of Telephone Numbers

The Telephone Company reserves the reasonable right to assign, designate or change telephone numbers, any other call number designations associated with Access Services, or the Telephone Company serving central office prefixes associated with such numbers, when necessary in the conduct of its business. Should it become necessary to make a change in such number(s), the Telephone Company will furnish to the customer six (6) months' notice, by Certified U.S. Mail, of the effective date and an explanation of the reason(s) for such change(s).

#### 2. <u>General Regulations</u> (Cont'd)

- 2.2 <u>Use</u>
  - 2.2.1 Interference or Impairment

The characteristics and methods of operation of any circuits, facilities or equipment provided by other than the Telephone Company and associated with the facilities utilized to provide services under this tariff shall not:

- interfere with or impair service over any facilities of the Telephone Company, its affiliated companies, or its connecting and concurring carriers involved in its services;
- cause damage to their plant;
- impair the privacy of any communications carried over their facilities; or
- create hazards to the employees of any of them or the public.
- 2.2.2 Unlawful and Abusive Use
  - (A) The service provided under this tariff shall not be used for an unlawful purpose or used in an abusive manner.

Abusive use includes:

- (1) The use of the service of the Telephone Company for a call or calls, anonymous or otherwise, in a manner reasonably expected to frighten, abuse, torment, or harass another;
- (2) The use of the service in such a manner as to interfere unreasonably with the use of the service by one or more other customers.

#### 2. <u>General Regulations</u> (Cont'd)

#### 2.3 <u>Obligations of the Customer</u>

2.3.1 Damages

The customer shall reimburse the Telephone Company for damages to Telephone Company facilities utilized to provide services under this tariff caused by the negligence or willful act of the customer or resulting from the customer's improper use of the Telephone Company facilities, or due to malfunction of any facilities or equipment provided by other than the Telephone Company. Nothing in the foregoing provision shall be interpreted to hold one customer liable for another customer's actions. The Telephone Company will, upon reimbursement for damages, cooperate with the customer in prosecuting a claim against the person causing such damage and the customer shall be subrogated to the right of recovery by the Telephone Company for the damages to the extent of such payment.

#### 2.3.2 Ownership of Facilities and Theft

Facilities utilized by the Telephone Company to provide service under the provisions of this tariff shall remain the property of the Telephone Company. Such facilities shall be returned to the Telephone Company by the customer, whenever requested, within a reasonable period. The equipment shall be returned in as good condition as reasonable wear will permit.

- 2. <u>General Regulations</u> (Cont'd)
  - 2.3 <u>Obligations of the Customer</u> (Cont'd)
    - 2.3.3 Equipment Space and Power

The customer shall furnish or arrange to have furnished to the Telephone Company, at no charge, equipment space and electrical power required by the Telephone Company to provide services under this tariff at the points of termination of such services. The selection of ac or dc power shall be mutually agreed to by the customer and the Telephone Company. The customer shall also make necessary arrangements in order that the Telephone Company will have access to such spaces at reasonable times for installing, testing, repairing or removing Telephone Company facilities used to provide services.

2.3.4 Availability for Testing

Access to facilities used to provide services under this tariff shall be available to the Telephone Company at times mutually agreed upon in order to permit the Telephone Company to make tests and adjustments appropriate for maintaining the services in satisfactory operating condition. Such tests and adjustments shall be completed within a reasonable time. As set forth in 2.4.4(C)(4) following, no credit will be allowed for any interruptions involved during such tests and adjustments.

2.3.5 Limitation of Use of Metallic Facilities

Signals applied to a metallic facility shall conform to the limitations set forth in Technical Reference Publication AS No. 1. In the case of application of dc telegraph signaling systems, the customer shall be responsible, at its expense, for the provision of current limiting devices to protect the Telephone Company facilities from excessive current due to abnormal conditions and for the provision of noise mitigation networks when required to reduce excessive noise.

(x) Filed under authority of Special Permission No. 93-598 of the Federal Communications Commission.

(x) (x)

#### 2. <u>General Regulations</u> (Cont'd)

- 2.3 <u>Obligations of the Customer</u> (Cont'd)
  - 2.3.6 Balance

All signals for transmission over the facilities used to provide services under this tariff shall be delivered by the customer balanced to ground except for ground start, duplex (DX) and McCulloch-Loop (Alarm System) type signaling and dc telegraph transmission at speeds of 75 baud or less.

2.3.7 Design of Customer Services

Subject to the provisions of 2.1.7 preceding (Changes and Substitutions), the customer shall be solely responsible, at its own expense, for the overall design of its services and for any redesigning or rearrangement of its services which may be required because of changes in facilities, operations or procedures of the Telephone Company, minimum protection criteria or operating or maintenance characteristics of the facilities.

#### 2.3.8 <u>References to the Telephone Company</u>

The customer may advise end users that certain services are provided by the Telephone Company in connection with the service the customer furnishes to end users; however, the customer shall not represent that the Telephone Company jointly participates in the customer's services.

- 2. <u>General Regulations</u> (Cont'd)
  - 2.3 <u>Obligations of the Customer</u> (Cont'd)
    - 2.3.9 Claims and Demands for Damages
      - (A) With respect to claims of patent infringement made by third persons, the customer shall defend, indemnify, protect and save harmless the Telephone Company from and against all claims arising out of the combining with, or use in connection with, the services provided under this tariff, any circuit, apparatus, system or method provided by the customer.
      - **(B)** The customer shall defend, indemnify and save harmless the Telephone Company from and against any suits, claims, losses and damages, including punitive damages, attorney fees and court costs by third persons arising out of the construction, installation, operation, maintenance, or removal of the customer's circuits, facilities, or equipment connected to the Telephone Company's services provided under this tariff including, without limitation, Worker's Compensation claims, actions for infringement of copyright and/or unauthorized use of program material, libel and slander actions based on the content of communications transmitted over the customer's circuits, facilities or equipment, and proceedings to recover taxes, fines, or penalties for failure of the customer to obtain or maintain in effect any necessary certificates, permits, licenses, or other authority to acquire or operate the services provided under this tariff; provided, however, the foregoing indemnification shall not apply to suits, claims, and demands to recover damages for damage to property, death, or personal injury unless such suits, claims or demands are based on the tortious conduct of the customer, its officers, agents or employees.
      - (C) The customer shall defend, indemnify and save harmless the Telephone Company from and against any suits, claims, losses or damages, including punitive damages, attorney fees and court costs by the customer or third parties arising out of any act of omission of the customer in the course of using services provided under this tariff.

- 2. <u>General Regulations</u> (Cont'd)
  - 2.3 <u>Obligations of the Customer</u> (Cont'd)

#### 2.3.10 Coordination with Respect to Network Contingencies

The customer shall, in cooperation with the Telephone Company, coordinate in planning the actions to be taken to maintain maximum network capability following natural or man-made disasters which affect telecommunications services.

### 2.3.11 Jurisdictional Report and Certification Requirements

(A) <u>Certification Requirements - Special Access, Digital Subscriber Line</u> <u>Access and Public Packet Data Network Services</u>

When the customer orders Special Access Service, Digital Subscriber Line Access Service\* or Public Packet Data Network Service and the customer certifies to the Telephone Company in writing that more than ten percent of the traffic is interstate, the service is considered to be interstate and is provided under this Tariff.

(D)

(C)

(C)

(D)

(C)

(C)

Following initial certification, should the jurisdictional nature of the customer's Special Access, Digital Subscriber Line Access or Public Packet Data Network Services change, the customer should inform the Telephone Company in writing of the change. The effective date of the change will be the date the Telephone Company receives the customer's notice of change. No charge applies for the jurisdictional change.

\*Digital Subscriber Line Access Service used for connections to the Internet is classified as interstate service provided under this tariff in compliance with the Federal Communications Commission's Memorandum Opinion and Order released October 30, 1998 (FCC 98-292).

Transmittal No. 150

## 2. <u>General Regulations</u> (Cont'd)

2.3 <u>Obligations of the Customer</u> (Cont'd)

### 2.3.11 Jurisdictional Report and Certification Requirements (Cont'd)

(B) <u>Disputes Involving Jurisdictional Certification - Special Access and</u> <u>Public Packet Data Network</u>

If a dispute arises concerning the certification of projected interstate traffic as described in (A) above, the Telephone Company will ask the customer to provide the data the customer used to determine that more than 10% of the traffic is interstate. The customer shall supply the data within thirty (30) days of the Telephone Company request. If the reply results in a jurisdictional change of a Special Access Service or Public Packet Data Network Service, the effective date of the change will be the date the Telephone Company receives the customer's reply. There is no charge when the customer's reply results in a jurisdictional change in the Special Access Service.

(C) Jurisdictional Reports - Switched Access

For Switched Access Service, the Telephone Company cannot in all cases determine the jurisdictional nature of customer traffic and its related access minutes. In such cases the customer may be called upon to provide a projected estimate of its traffic, split between the interstate and intrastate jurisdictions. For purposes of determining the jurisdiction of Switched Access Services, the regulations set forth in (1) through (4), below, apply.

(Ċ)

(C)

(T)

(T)

(T)

(T)

- 2. <u>General Regulations</u> (Cont'd)
  - 2.3 <u>Obligations of the Customer</u> (Cont'd)
    - 2.3.11 Jurisdictional Report and Certification Requirements (Cont'd)

(a)

- (C) <u>Jurisdictional Reports Switched Access</u> (Cont'd)
  - (1) <u>Percentage of Interstate Use (PIU)</u>

For purposes of developing the projected interstate percentage for Feature Group C or Feature Group D, the customer shall consider every call that originates from a calling party in one state and terminates to a called party in a different state to be interstate communications. The customer shall consider every call that terminates to a called party within the same state as the state where the calling party is located to be intrastate communications. The manner in which a call is routed through the telecommunications network does not affect the jurisdiction of a call, i.e., a call between two points within the same state is an intrastate call even if it is routed through another state.

For purposes of developing the projected interstate percentage for Feature Group A or Feature Group B, pursuant to Federal Communications Commission Order FCC 85-145 released April 16, 1985, interstate usage is to be developed as though every call that enters a customer network at a point within the same state as that in which the called station (as designated by the called station telephone number) is situated is an intrastate communication and every call for which the point of entry is a state other than that where the called station (as designated by the called station telephone number) is situated, is an interstate communication.

Certain material currently found on this page formerly appeared on 3rd Revised Page 2-21.

President 6315 Seabrook Road, Seabrook, Maryland 20706 (C) (C) (T) (M)

(M)

(N)

(N)

2.

# ACCESS SERVICE

Gener	ral Regula	ations (	Cont'd)		(N
2.3	<u>Obliga</u>	tions of	f the Cu	stomer (Cont'd)	
	2.3.11	Jurisc	lictional	Report and Certification Requirements (Cont'd)	
		(C)	Jurisc	lictional Reports - Switched Access (Cont'd)	(N
			(1)	Percentage of Interstate Use (PIU)	(-
				(b) When the Telephone Company receives sufficient call detail to permit it to determine the jurisdiction of some or all originating and terminating access minutes of use, the Telephone Company will use that call detail to render bills for those minutes of use and will not use PIU factors(s) described in (2), below, to determine the jurisdiction of those minutes of use.	(0
				When the Telephone Company receives insufficient call detail to determine the jurisdiction of some or all originating and terminating access minutes of use, the Telephone Company will apply the PIU factor(s) provided by the customer or developed by the Telephone Company as set forth in (2), below, only to those minutes of use for which the Telephone Company does not have sufficient call detail. Such PIU factor(s) will be used until the customer provides an update to its PIU factor(s) as set forth in (2) (g) or (h), below.	
				For all flat rated Switched Access Services, the Telephone Company will apply the PIU factor(s) as provided by the customer or developed by the Telephone Company as set forth in (2), below, each month until the customer provides an update to its PIU factor(s) as described in (2) (g) or (h), below.	(0

- 2. <u>General Regulations</u> (Cont'd)
  - 2.3 <u>Obligations of the Customer</u> (Cont'd)
    - 2.3.11 Jurisdictional Report and Certification Requirements (Cont'd)
      - (C) Jurisdictional Reports Switched Access (Cont'd)
        - (2) <u>Use of PIU Factors</u>
          - (a) As specified in Section 5.2.1, following, the customer will provide a projected PIU for each Switched Access Service for each end office when placing its order. Such PIU factors are applied to all usage rated elements (including but not limited to Information Surcharge, Local Switching, and Tandem Switched Transport), where the Telephone Company does not receive sufficient call detail to determine the jurisdiction of the usage.

If the customer fails to provide a PIU factor on its order for service, the following provisions apply:

- (i) For originating access minutes, when the call detail is adequate to determine the appropriate jurisdiction and when the Feature Group C or Feature Group D access minutes of use are measured, the Telephone Company will develop PIU factor(s) on a monthly basis by end office by dividing the customer's measured interstate originating access minutes (the access minutes where the calling party is in one state and the called party is in another state) by the customer's total originating access minutes.
- (ii) For terminating access minutes, other than as specified in (iii), below, the same data used by the Telephone Company to develop the PIU factor for originating access minutes will be used to develop the PIU factor for such terminating access minutes.

Transmittal No. 184

(T)

(C)

(C)

## 2. <u>General Regulations</u> (Cont'd)

- 2.3 <u>Obligations of the Customer</u> (Cont'd)
  - 2.3.11 Jurisdictional Report and Certification Requirements (Cont'd)
    - (C) Jurisdictional Reports Switched Access (Cont'd)
      - (2) <u>Use of PIU Factors</u> (Cont'd)
        - (iii) For terminating Feature Group D access minutes used in conjunction with Ethernet Switched Access Local Transport as described in Section 6.1.1(A) following, or Internet Protocol Gateway Access Service (IPG) as described in Section 16.9, following, the Telephone Company will apply a default PIU of 50% to the customer's terminating access minutes. (C)

The Telephone Company developed PIU factor(s) described in this section will only be used for minutes of use for which the Telephone Company does not have sufficient call detail to determine the jurisdiction until such time as the customer provides updated PIU factor(s) for these services.

(b) Separate PIUs are required for flat rated Entrance Facilities, Direct Trunked Transport Facilities, and Switched Access Services Optional Features and Functions. The PIU factor(s) for use with such flat rated elements will reflect the combination of originating and terminating traffic of all services using such facilities.

> If the customer fails to provide a PIU factor on its order for service, the Telephone Company will apply the PIU factor it developed pursuant to (2)(a), above, against the customer's flat rated Switched Access Services to apportion those charges between the jurisdictions.

Transmittal No. 197

- 2. <u>General Regulations</u> (Cont'd)
  - 2.3 <u>Obligations of the Customer</u> (Cont'd)

2.3.11	Jurisdictional Report and Certification Requirements (Cont'd)									
	(C)	Jurisdi	risdictional Reports - Switched Access (Cont'd)							
		(2)	Use of	Use of PIU Factors (Cont'd)						
			(c)	When a customer orders Feature Group A or Feature Group B Switched Access Service, the customer shall, in its order, state the projected percentage for interstate usage for each Feature Group A or Feature Group B Switched Access Service group ordered. The term group shall be construed to mean single lines or trunks as well. For all groups the number of access minutes (either measured or assumed) for a group will be multiplied by the projected interstate percentage to develop the interstate access minutes. The number of access minutes for the group minus the developed interstate access minutes.						
			(d)	When a customer orders Directory Assistance Service, the customer shall, in its order, provide the projected interstate percentage for terminating use.	(T) (M) (C)					
			(e)	When the customer has both interstate and intrastate Operator Services traffic, the percentage interstate usage determined for the customer's FGC or FGD service will be applied to the customer's Operator Services charges.	(T) (M) (M)					

Certain material currently found on this page formerly appeared on 1st Revised Page 2-22, 1st Revised Page 2-24, and 2nd Revised Page 2-25.

Certain material formerly found on this page now appears on Original Page 2-19.1, 2nd Revised Page 2-20, Original Page 2-20.1, and Original Page 22.1

- 2. <u>General Regulations</u> (Cont'd)
  - 2.3 <u>Obligations of the Customer</u> (Cont'd)

2.3.11	<u>Jurisdi</u>	ctional Report and Certification Requirements (Cont'd)					
	(C)	<u>Jurisdi</u>	ctional R	Reports - Switched Access (Cont'd)			
		(2)	Use of	PIU Factors (Cont'd)	(T)		
			(f)	For each service, the customer may only provide a PIU factor that is in a whole number format, i.e., a number from 0 to 100. When the customer provides the PIU factor, the Telephone Company will subtract the provided PIU from 100 and the difference is the percent intrastate usage. The sum of the interstate and intrastate percentages will equal 100 percent. The customer provided factors will be used by the Telephone Company as described in (1)(b), above, until the customer provides updated PIU factors as required in (2)(g) or (h), below.	(N)       (N)		
			(g)	When the customer adds or discontinues Busy Hour Minutes of Capacity (BHMC) lines or trunks to an existing Switched Access Service group, the customer shall furnish a revised projected interstate percentage for the remaining BHMC, lines or trunks in the end office group. The revised report will serve as the basis for future billing, where applicable, and will be effective on the next bill date. No prorating or back billing will be done based on such revised report.	(C) (C) (M) (M) (C) (M) (C)		

Certain material currently found on this page formerly appeared on 1st Revised Page 2-20 and 3rd Revised Page 2-21.

Certain material formerly found on this page now appears on 4th Revised Page 2-21.

2.

## ACCESS SERVICE

(N) General Regulations (Cont'd) 2.3 Obligations of the Customer (Cont'd) 2.3.11 Jurisdictional Report and Certification Requirements (Cont'd) (C) Jurisdictional Reports - Switched Access (Cont'd) (2)Use of PIU Factors (Cont'd) (N) (T) (h) Effective on the first of January, April, July and October of each year, the customer shall update its interstate and (M)(C)intrastate jurisdictional report. The customer shall forward to the Telephone Company, to be received no later than fifteen (15) days after the first of each such month, a revised report showing the interstate and intrastate percentage of use for the past three months ending the last day of December, March, June and September, respectively, for each service arranged for interstate use. Such revised report will serve as the basis (M)(C)for the next three month's billing for determining the (C) jurisdiction for Switched Access Services in cases where the Telephone Company does not have sufficient call detail to do so and will be effective on the bill date for (C) that service. No prorating or back billing will be done (M) based on the revised report.  $(\mathbf{M})$ If the customer does not supply the revised reports, the (M)(C)Telephone Company will assume the percentages to be the same as those provided in the last quarterly report. For those cases in which a quarterly report has never been received from the customer, the Telephone Company will assume the percentages to be the same as those provided in the customer's order for service or as  $(\mathbf{M})$ developed by the Telephone Company as specified in (C) (C) (2)(a), above.

Certain material currently found on this page formerly appeared on 1st Revised Page 2-20 and 3rd Revised Page 2-21.

- 2. <u>General Regulations</u> (Cont'd)
  - 2.3 <u>Obligations of the Customer</u> (Cont'd)

2.3.11	<u>Jurisdi</u>	ctional Report and Certification Requirements (Cont'd)								
	(C)	<u>Jurisdi</u>	Jurisdictional Reports - Switched Access (Cont'd)							
		(3)	<u>Mainte</u>	enance o	f Customer Records	(T)				
			(a)	monthe percen in (2),	stomer shall retain for a minimum of six (6) s call detail records that substantiate the interstate t provided to the Telephone Company as set forth above, for Switched Access Services. Such s shall consist of (i) and (ii), below, if applicable. All call detail records such as work papers and/or backup documentation including paper,	(N)				
					magnetic tapes or any other form of records for billed customer traffic, call information including call terminating address (i.e., called number), the call duration, all originating and terminating trunk groups or access lines over which the call is routed, and the point at which the call enters the customer's network and;					
				(ii)	If the customer has a mechanized system in place that calculated the PIU, then a description of that system and the methodology used to calculate the PIU must be furnished and any other pertinent information (such as but not limited to flowcharts, source code, etc.) relating to such system must also be made available.	(N)				

Certain material formerly found on this page now appears on 2nd Revised Page 2-20

- 2. <u>General Regulations</u> (Cont'd)
  - 2.3 <u>Obligations of the Customer</u> (Cont'd)
    - 2.3.11 Jurisdictional Report and Certification Requirements (Cont'd)
      - (C) Jurisdictional Reports Switched Access (Cont'd)

Certain material formerly found on this page now appears on 2nd Revised Page 2-20 and 4th Revised Page 2-21.

Issued: November 21, 2003

- 2. <u>General Regulations</u> (Cont'd)
  - 2.3 <u>Obligations of the Customer</u> (Cont'd)

2.3.11	Jurisdi	ctional F	port and Certification Requirements (Cont'd)		(T)				
	(C)	<u>Jurisdi</u>	Jurisdictional Reports - Switched Access (Cont'd)						
		(4)	Disputes Involving Jurisdictional Reports – Sv	vitched Access	(T)				
			(a) If a billing dispute arises or if a regular questions the projected PIU factor(s) provide customer, the Telephone Company marequest, require the customer to provide customer used to determine the project This written request will be considered the audit. The customer shall supply to independent auditor or the Telephone thirty (30) days of the Telephone Com- customer shall keep records of call det percentage of interstate and intrastate ascertained as set forth in (3), above, a the Telephone Company make the rec- inspection at an agreed upon location business hours as reasonably necessar verification of the percentages. The T Company will audit data from one qua- longer period is requested by the custo- by the Telephone Company.	provided by the ay, by written de the data the ted PIU factor(s). d the initiation of the data to an Company within mpany request. The tail from which the use can be and upon request of ords available for during normal y for purposes of 'elephone arter unless a	(C)				

Certain material formerly found on this page now appears on 4th Revised Page 2-21 and Original Page 2-25.1

Issued: November 21, 2003

- 2. <u>General Regulations</u> (Cont'd)
  - 2.3 <u>Obligations of the Customer</u> (Cont'd)
    - 2.3.11 Jurisdictional Report and Certification Requirements (Cont'd)
      - (C) <u>Jurisdictional Reports Switched Access</u> (Cont'd)
        - (4) <u>Disputes Involving Jurisdictional Reports Switched Access</u> (Cont'd)
          - (b) If the customer does not provide the requested data to the Telephone Company or independent auditor within thirty (30) days of the notice of audit, the customer will be in violation of the Tariff and subject to the provisions specified in Section 2.1.8(A), preceding.
          - (c) Audits may be conducted by: (1) the Telephone Company when the customer agrees; (2) an independent auditor under contract to the Telephone Company; (3) a mutually agreed upon independent auditor paid for equally by the customer and the Telephone Company; or (4) an independent auditor selected and paid for by the customer. If the customer selects option (4), where it pays for its own independent audit, the selected auditor must certify that the audit was performed following Commission procedures for measuring interstate traffic as established by Commission Order, and provide the Telephone Company a report with supporting documentation to verify such procedures.
          - (d) Verification audits may be conducted no more frequently than once per year except in extreme circumstances. The Telephone Company and customer will attempt to limit the audit to a reasonable time to effectively complete the audit. The Telephone Company and customer shall respond promptly to requests generated during the audit to ensure timely completion of the audit.

(N)

 $(\mathbf{C})$ 

(C)

(N)

(N)

(N)

Certain material currently found on this page formerly appeared on 2nd Revised Page 2-25.

- 2. <u>General Regulations</u> (Cont'd)
  - 2.3 <u>Obligations of the Customer</u> (Cont'd)
    - 2.3.11 Jurisdictional Report and Certification Requirements (Cont'd)
      - (C) <u>Jurisdictional Reports Switched Access</u> (Cont'd)
        - (4) <u>Disputes Involving Jurisdictional Reports Switched Access</u> (Cont'd)
          - (e) When a PIU audit is conducted by the Telephone Company or an independent auditor under contract to the Telephone Company, the audit results will be furnished to the customer by Certified U.S. Mail. When a PIU audit is conducted by an independent auditor selected by the customer, the audit results will be furnished to the Telephone Company by Certified U.S. Mail. The Telephone Company will adjust the customer's PIU based upon the audit results. The PIU resulting from the audit shall be applied to the customer's usage for the quarter the audit is completed, the usage for the quarter prior to the completion of the audit, and the usage for the two (2) quarters following the completion of the audit. After that time, the customer may report revised PIU pursuant to (2)(g) or (h), above. If the revised PIU submitted by the customer represents a deviation of 5 percentages points or more from the audited PIU, and that deviation is not due to identifiable reasons, the provisions in (4)(a), above, may be applied.
          - (f) Both credit and debit adjustments will be made to the customer's interstate access charges based on the audit results for the specified periods to accurately reflect the interstate usage for the customer's account consistent with Section 2.4.1, following.

(N)

(N)

- 2. <u>General Regulations</u> (Cont'd)
  - 2.3 <u>Obligations of the Customer</u> (Cont'd)
    - 2.3.11 Jurisdictional Report and Certification Requirements (Cont'd)
      - (C) <u>Jurisdictional Reports Switched Access</u> (Cont'd)
        - (4) <u>Disputes Involving Jurisdictional Reports Switched Access</u> (Cont'd)
          - (g) If, as a result of an audit conducted by an independent auditor, a customer is found to have over-stated its PIU(s) by 20 percentage points or more, the Telephone Company shall require reimbursement from the customer for the cost of the audit. Such bill(s) shall be due and paid in immediately available funds within 30 days from receipt and shall carry a late payment penalty as set forth in Section 2.4.1, following, if not paid within the 30 days.

(N)

#### 2. <u>General Regulations</u> (Cont'd)

- 2.3 <u>Obligations of the Customer</u> (Cont'd)
  - 2.3.12 Determination of Interstate Charges for Mixed Interstate and Intrastate Switched Access Service

When mixed interstate and intrastate Switched Access Service is provided, all charges (i.e., nonrecurring, monthly and/or usage) including optional features charges, will be prorated between interstate and intrastate. The PIU factor(s) provided by the customer or developed by the Telephone Company as set forth in Section 2.3.11(C)(2), preceding, will serve as the basis for prorating the charges unless the Telephone Company is billing according to sufficient call details as set forth in Section 2.3.11(C)(1)(b), preceding. The percentage of an Access Service to be charged as interstate is applied in the following manner:

(A) <u>Monthly and Nonrecurring Charges</u>

For monthly and nonrecurring chargeable rate elements, multiply the percent interstate use times the quantity of chargeable elements times the stated tariff rate per element.

(B) <u>Usage Sensitive Charges</u>

For usage sensitive (i.e., access minutes and calls) chargeable rate elements, multiply the percent interstate use times actual use (i.e., measured or Telephone Company assumed average use) times the stated tariff rate. (C)

 $(\mathbf{C})$ 

(C)

(C)

(C)

### ACCESS SERVICE

#### 2. <u>General Regulations</u> (Cont'd)

#### 2.4 Payment Arrangements and Credit Allowances

#### 2.4.1 Payment of Rates, Charges and Deposits

(A) <u>Deposits</u>

The Telephone Company will only require a customer that has a proven history of late payments to the Telephone Company or that does not have established credit, to make a deposit as a guarantee of the payment of rates and charges. Such deposit may be required prior to establishing a service or at any time after the provision of a service to the customer. For purposes of this section, a proven history of late payments is defined as two (2) or more occasions within the preceding twelve (12) months in which payment for undisputed charges was not received within three (3) business days following the payment due date, provided the outstanding undisputed amount of each such individual unpaid bill represented at least ten (10) percent of the total charges on that individual bill. The Telephone Company will provide notice via overnight delivery to the person designated by the customer to receive such notice of the requirement to pay a deposit. The customer will be required to make payment of such deposit prior to the provision of service in those cases where the customer has not established credit with the Telephone Company, or otherwise within fifteen (15) business days of such notice. Such notice period will start the day after the notice is sent by overnight delivery.

No such deposit will be required of a customer which is a successor of a company which has established credit and has no history of late payments to the Telephone Company. For new service(s) being established, such deposit will not exceed the estimated rates and charges for a two-month period. For existing services, such deposit will not exceed the actual rates and charges for a two (2) month period associated with each individual bill that met the criteria for late payments specified above. The fact that a deposit has been made in no way relieves the customer from complying with the Telephone Company's regulations as to the prompt payment of bills. At such time as the provision of the service to the customer is terminated, the amount of the deposit will be credited to the customer's account and any credit balance which may remain will be refunded.

Certain material formerly found on this page can now be found on Original Page 2-27.1.

(M)

(M)

## ACCESS SERVICE

#### 2. <u>General Regulations</u> (Cont'd)

2.4 Payment Arrangements and Credit Allowances (Cont'd)

#### 2.4.1 <u>Payment of Rates, Charges and Deposits</u> (Cont'd)

(A) <u>Deposits</u> (Cont'd)

Such a deposit will be refunded or credited to the account when the customer has established credit or, in any event, after the customer has established a one-year prompt payment record at any time prior to the termination of the provision of the service to the customer. In case of a cash deposit, for the period the deposit is held by the Telephone Company, the customer will receive interest at the same percentage rate as that set forth in (C)(2)(a) or in (C)(2)(b) following, whichever is lower.

The rate will be compounded daily for the number of days from the date the customer deposit is received by the Telephone Company to and including the date such deposit is credited to the customer's account or the date the deposit is refunded by the Telephone Company. Should a deposit be credited to the customer's account, as indicated above, no interest will accrue on the deposit from the date such deposit is credited to the customer's account.

Certain material currently found on this page formerly appeared on Original Page 2-27.

(T)

(T)

(C)

(C)

(C)

(C)

 $(\mathbf{C})$ 

(C)

# ACCESS SERVICE

### 2. <u>General Regulations</u> (Cont'd)

- 2.4 <u>Payment Arrangements and Credit Allowances</u> (Cont'd)
  - 2.4.1 Payment of Rates, Charges and Deposits (Cont'd)
    - (B) <u>Bill Dates</u>

The Telephone Company shall bill on a current basis all charges incurred by and credits due to the customer under this tariff attributable to services established or discontinued during the preceding billing period. In addition, the Telephone Company shall bill in advance charges for all services to be provided during the ensuing billing period except for charges associated with service usage and for the Federal Government which will be billed in arrears. The bill day (i.e., the billing date of a bill for a customer for Access Service under this tariff), the period of service each bill covers and the payment date will be as follows:

(1) End User Access Service, Federal Universal Service Charge, ISDN Line Ports, DS1 Line Port, Consumer Broadband-Only Loop Charge, Digital Subscriber Line Access Service and Presubscription

> For End User Access Service, Federal Universal Service Charge, ISDN Line Ports, DS1 Line Port, Consumer Broadband-Only Loop Charge, Digital Subscriber Line Access Service and Presubscription Service, the Telephone Company will establish a bill day each month for each end user account or advise the customer in writing of an alternate billing schedule. Alternate billing schedules shall not be established on less than 60 days notice or initiated by the Telephone Company more than twice in any consecutive 12 month period. The bill will cover End User Access Service, Federal Universal Service Charge, ISDN Line Ports, DS1 Line Port, Consumer Broadband-Only Loop Charge, Digital Subscriber Line Access Service charges for the ensuing billing period except for End User Access Service, Federal Universal Service Charge, ISDN Line Ports, Consumer Broadband-Only Loop Charge, DS1 Line Port, Digital Subscriber Line Access Service for the Federal Government which will be billed in arrears. Any applicable PIC Change Charges, any known unbilled charges for prior periods and any known unbilled adjustments for prior periods for End User Access Service, Federal Universal Service Charge, ISDN Line Ports, DS1 Line Port, Consumer Broadband-Only Loop Charge, Digital Subscriber Line Access Service and Presubscription Service will be applied to this bill. Such bills are due when rendered.

Transmittal No. 204

### 2. <u>General Regulations</u> (Cont'd)

- 2.4 Payment Arrangements and Credit Allowances (Cont'd)
  - 2.4.1 <u>Payment of Rates, Charges and Deposits</u> (Cont'd)
    - (B) <u>Bill Dates</u> (Cont'd)
      - (2) <u>Access Services Other Than End User, Federal Universal</u> <u>Service Charge, ISDN Line Ports, DS1 Line Port, Consumer</u> ( <u>Broadband-Only Loop Charge, Digital Subscriber Line Access</u> ( <u>Service and Presubscription</u>

For Service other than End User Access Service, Federal Universal Service Charge, ISDN Line Ports, Consumer Broadband-Only Loop Charge, DS1 Line Port, Digital Subscriber Line Access Service and Presubscription Service, the Telephone Company will establish a bill day each month for each customer account or advise the customer in writing of an alternate billing schedule. Alternate billing schedules shall not be established on less than 60 days' notice or initiated by the Telephone Company more than twice in any consecutive 12 month period.

The bill will cover nonusage sensitive service charges for the ensuing billing period for which the bill is rendered, any known unbilled nonusage sensitive charges for prior periods and unbilled usage charges for the period after the last bill day through the current bill day. Any known unbilled usage charges for prior periods and any known unbilled adjustments will be applied to this bill. Payment for such bills is due in immediately available funds by the payment date, as set forth in (C) following. If payment is not received by the payment date, a late payment penalty will apply as set forth in (C) following. (T) (T)

(C) (C)

Transmittal No. 204

Effective: January 3, 2017

- 2. <u>General Regulations</u> (Cont'd)
  - 2.4 Payment Arrangements and Credit Allowances (Cont'd)
    - 2.4.1 <u>Payment of Rates, Charges and Deposits</u> (Cont'd)
      - (C) <u>Payment Dates and Late Payment Penalties</u>
        - (1) All bills dated as set forth in (B) (2) preceding for service, other than End User Service, Federal Universal Service Charge, ISDN Line Ports, DS1 Line Port, Consumer Broadband-Only Loop Charge, Digital Subscriber Line Access Service and Presubscription Service, provided to the customer by the Telephone Company are due 31 days (payment date) after the bill day or by the next bill date (i.e., same date in the following month as the bill date), whichever is the shortest interval, except as provided herein, and are payable in immediately available funds. If the customer does not receive a bill at least 20 days prior to the 31 day payment due date, then the bill shall be considered delayed. When the bill has been delayed, upon request of the customer the due date will be extended by the number of days the bill was delayed. Such request of the customer must be accompanied with proof of late bill receipt.

(C) (C)

Transmittal No. 204

- 2. <u>General Regulations</u> (Cont'd)
  - 2.4 Payment Arrangements and Credit Allowances (Cont'd)
    - 2.4.1 Payment of Rates, Charges and Deposits (Cont'd)
      - (C) <u>Payment Dates and Late Payment Penalties</u> (Cont'd)
        - (1) (Cont'd)

If such payment date would cause payment to be due on a Saturday, Sunday or Legal Holiday, payment for such bills will be due from the customer as follows:

- If the payment date falls on a Sunday or on a Legal Holiday which is observed on a Monday, the payment date shall be the first non-Holiday day following such Sunday or Legal Holiday.
- If the payment date falls on a Saturday or on a Legal Holiday which is observed on Tuesday, Wednesday, Thursday or Friday, the payment date shall be the last non-Holiday day preceding such Saturday or Legal Holiday.

- 2. <u>General Regulations</u> (Cont'd)
  - 2.4 Payment Arrangements and Credit Allowances (Cont'd)
    - 2.4.1 Payment of Rates, Charges and Deposits (Cont'd)
      - (C) Payment Dates and Late Payment Penalties (Cont'd)
        - (2) Further, if no payment is received by the payment date or if a payment or any portion of a payment is received by the Telephone Company after the payment date as set forth in (1) preceding, or if a payment or any portion of a payment is received by the Telephone Company in funds which are not immediately available to the Telephone Company, then a late payment penalty shall be due to the Telephone Company. The late payment penalty shall be the payment or the portion of the payment not received by the payment date times a late factor. The late factor shall be the lesser of:
          - (a) the highest interest rate (in decimal value) which may be levied by law for commercial transactions, compounded daily for the number of days from the payment date to and including the date that the customer actually makes the payment to the Telephone Company, or
          - (b) 0.000292 per day, compounded daily for the number of days from the payment date to and including the date that the customer actually makes the payment to the Telephone Company.
        - (3) The Telephone Company will waive any late payment penalties (x) (N) that customers incur because of their economic circumstances due to the President's declaration of a national emergency related to the COVID-19 pandemic. (x) (N)

(x) Filed under authority of Special Permission No. 20-002 of the Federal Communications Commission

Transmittal No. 230

2.

# ACCESS SERVICE

Gener	al Regulations (Cont'd)								
2.4	Payme	Payment Arrangements and Credit Allowances (Cont'd)							
	2.4.1 Payment of Rates, Charges and Deposits (Cont'd)								
		(D)	Billin	g Disputes	(T) (M)				
			(1)	A good faith dispute requires the customer to provide a written claim to the Telephone Company. Instructions for submitting a dispute can be obtained by calling the billing inquiry number shown on the customer's bill, or, when available, by accessing such information on the Telephone Company's website also shown on the customer's bill. Such claim must identify in detail the basis for the dispute, and if the customer withholds the disputed amounts, it must identify the account number under which the bill has been rendered, the date of the bill, and the specific items on the bill being disputed to permit the Telephone Company to investigate the merits of the dispute.	(N)				
			(2)	The date of the dispute shall be the date on which the customer furnishes the Telephone Company the account information required in $(D)(1)$ , above.					
			(3)	The date of resolution is the date the Telephone Company completes its investigation, provides written notice to the customer regarding the disposition of the claim, i.e., resolved in favor of the customer or resolved in favor of the Telephone Company, and credits the customer's account, if applicable.	(N)				

Certain material currently found on this page formerly appeared on Original Page 2-32.

2.

## ACCESS SERVICE

Gener	ral Regul	ations (	Cont'd)				(N)	
2.4	Payme	nent Arrangements and Credit Allowances (Cont'd)						
	2.4.1	Payme	ment of Rates, Charges and Deposits (Cont'd)					
		(D)	Billing	g Dispute	<u>es</u> (Cont	'd)	(N)	
			(4)	to the of the 'settlem	custome Telepho nent of t	at a billing dispute concerning any charges billed or by the Telephone Company is resolved in favor one Company, any payments withheld pending he dispute shall be subject to the late payment th in (C)(2), above.	(C) (M)	
			(5)	later in	itiates a	r pays the bill in full by the payment due date, and billing dispute within ninety (90) days of the late, penalty interest may be applicable.		
				(a)	the cu Comp disput penalt the cu custor	billing dispute is resolved in favor of the customer, stomer shall receive a credit from the Telephone any. This credit will be an amount equal to the ed amount resolved in the customer's favor times a y factor. This amount will apply from the date of stomer's payment through the date on which the ner receives the disputed amount credit from the none Company. The penalty factor shall be the of:	(C) (M)	
					(i)	the highest interest rate (in decimal value) which may be levied by law for commercial transactions, compounded daily for the number of days from the first date to and including the last date of the period involved, or	(T) (M)	
					(ii)	0.000292 per day, compounded daily for the number of days from the first date to and including the last date of the period involved.	(T) (M)	

Certain material currently found on this page formerly appeared on Original Page 2-32 and Original Page 2-33.

Issued: November 21, 2003

- 2. <u>General Regulations</u> (Cont'd)
  - 2.4 Payment Arrangements and Credit Allowances (Cont'd)
    - 2.4.1 Payment of Rates, Charges and Deposits (Cont'd)

(D)	Billing Disputes (Cont'd)

(b)	If the dispute is resolved in favor of the Telephone	(C)
	Company, neither a late payment charge nor a penalty	
	interest charge is applicable.	

- (6) If the customer pays the bill in full by the payment due date, and later initiates a billing dispute after (90) days of the payment due date, penalty interest may be applicable.
  - (a) If the billing dispute is resolved in favor of the customer, the customer shall receive a credit from the Telephone Company. This credit will be an amount equal to the disputed amount resolved in the customer's favor times a penalty factor. This amount will apply from the date of the dispute through the date on which the customer receives the disputed amount credit from the Telephone Company. The penalty factor shall be the lesser of:
    - (i) the highest interest rate (in decimal value) which may be levied by law for commercial transactions, compounded daily for the number of days from the first date to and including the last date of the period involved, or
    - (ii) 0.000292 per day, compounded daily for the number of days from the first date to and including the last date of the period involved. (T)
  - (b) If the dispute is resolved in favor of the Telephone Company, neither a late payment charge nor a penalty interest charge is applicable. (C)

(C)

(C)

(T)

Certain material formerly found on this page can now be found on Original Page 2-32.2 and Original Page 2-33.1.

2.	General Regulations (Cont'd)								
	2.4	Payment Arrangements and Credit Allowances (Cont'd)							
		2.4.1	Payme	nt of Rates, Charges and Deposits (Cont'd)	(N)				
		(E) <u>Proration of Charges</u>							
				Adjustments for the quantities of services established or discontinued in any billing period beyond the minimum period set forth for services in other sections of this tariff will be prorated to the number of days based on a 30 day month. The Telephone Company will, upon request, furnish within 30 days of a request and at no charge to the customer such detailed information as may reasonably be required for verification of any bill.	(M)				

Certain material currently found on this page formerly appeared on Original Page 2-33.

Issued: November 21, 2003

Effective: December 6, 2003

#### 2. <u>General Regulations</u> (Cont'd)

#### 2.4 <u>Payment Arrangements and Credit Allowances</u> (Cont'd)

#### 2.4.1 <u>Payment of Rates, Charges and Deposits</u> (Cont'd)

#### (F) <u>Rounding of Charges</u>

When a rate as set forth in this tariff is shown to more than two decimal places, the charges will be determined using the rate shown. The resulting amount will then be rounded to the nearest penny (i.e., rounded to two decimal places).

#### 2.4.2 Minimum Periods

The minimum period for which services are provided and for which rates and charges are applicable is one month except for those services set forth in Section 6 (Switched Access usage rated services, Switched Access High Capacity DS3 Entrance Facility and Direct Trunked Transport, Switched Access Synchronous Optical Channel OC3 and OC12 Entrance Facility and Direct Trunked Transport), Section 7 (Special Access Part-time Video and Program Audio, Special Access High Capacity Service, Special Access Synchronous Optical Channel Service, Frame Relay Access Service), and Section 16 (Asynchronous Transfer Mode Cell Relay Access Service Ports, Ethernet Transport Service), Internet Protocol Gateway Access Service or as otherwise specified.

The minimum period for which service is provided and for which rates and charges are applicable for a Specialized Service or Arrangement provided on an individual case basis as set forth in Section 12 following, is one month unless a different minimum period is established with the individual case filing.

When a service is discontinued prior to the expiration of the minimum period, charges are applicable, whether the service is used or not, as follows:

- (A) When a service with a one month minimum period is discontinued prior to the expiration of the minimum period, a one month charge will apply at the rate level in effect at the time service is discontinued.
- (B) When a service with a minimum period greater than one month is discontinued prior to the expiration of the minimum period, except for Special Access High Capacity Service, Special Access Synchronous Optical Channel Service, and Frame Relay Access Service Optional Rate Plans as set forth in Sections 5.5.1, 7.2.8, 7.2.9 and 16.1.3 following, the applicable charge will be the lesser of (1) the Telephone Company's total nonrecoverable costs less the net salvage value for the discontinued service or (2) the total monthly charges, at the rate level in effect at the time service is discontinued, for the remainder of the minimum period.

Transmittal No. 184

#### 2. <u>General Regulations</u> (Cont'd)

#### 2.4 <u>Payment Arrangements and Credit Allowances</u> (Cont'd)

#### 2.4.3 <u>Cancellation of an Order for Service</u>

Provisions for the cancellation of an order for service are set forth in other applicable sections of this tariff.

#### 2.4.4 Credit Allowance for Service Interruptions

(A) <u>General</u>

A service is interrupted when it becomes unusable to the customer because of a failure of a facility component used to furnish service under this tariff or in the event that the protective controls applied by the Telephone Company result in the complete loss of service by the customer as set forth in 6.2.1 following. An interruption period starts when an inoperative service is reported to the Telephone Company, and ends when the service is operative.

#### (B) <u>When a Credit Allowance Applies</u>

In case of an interruption to any service, allowance for the period of interruption, if not due to the negligence of the customer, shall be provided.

For Digital Data Access, SD Codes (DA1 through DA6), High Capacity (DS1), and Synchronous Optical Channel Service (OB, OD), any period during which the error performance is below that specified for the service will be considered as an interruption.

Service interruptions for Specialized Service or Arrangements provided under Section 12 following, shall be administered in the same manner as those set forth in this section (2.4.4) unless other regulations are specified with the individual case filing. (C) (C)

Transmittal No. 150

 $(\mathbf{C})$ 

(C)

# ACCESS SERVICE

### 2. <u>General Regulations</u> (Cont'd)

- 2.4 Payment Arrangements and Credit Allowances (Cont'd)
  - 2.4.4 <u>Credit Allowance for Service Interruptions</u> (Cont'd)
    - (B) <u>When a Credit Allowance Applies</u> (Cont'd)

Credit allowances are computed as follows:

(1) <u>Special Access Service other than Program Audio and Video.</u> <u>flat rated Switched Access Service and Digital Subscriber Line</u> <u>Access Service rate elements</u>

> Except as provided for in Section 6.9.3(E), following, for Ethernet Switched Access Local Transport Real Time Class of Service/Quality of Service and Section 16.4.4(A)(3), following, for Ethernet Transport Service Real Time Class of Service/Quality of Service, for Special Access Services other than Program Audio and Video Services, and for flat rated Switched Access Service rate elements (i.e., Entrance Facility, Direct Trunked Transport and Multiplexing, Add/Drop Multiplexing, Customer Node, and Customer Premises Port) and for Digital Subscriber Line Access Service, no credit shall be allowed for an interruption of less than 30 minutes. The customer shall be credited for an interruption of 30 minutes or more at the rate of 1/1440 of the monthly charges for the facility or service for each period of 30 minutes or Major Fraction Thereof that the interruption continues.

The monthly charges used to determine the credit shall be as follows:

(a) <u>Two-point Services</u>

For two-point services, the monthly charge shall be the total of all the monthly rate element charges associated with the service (i.e., two channel terminations, channel mileage and optional features and functions).

(b) <u>Multipoint Services</u>

For multipoint services, the monthly charge shall be only the total of all the monthly rate element charges associated with that portion of the service that is inoperative (i.e., a channel termination per customer designated premises, channel mileage and optional features and functions).

Transmittal No. 197

Issued: June 16, 2016

## 2. <u>General Regulations</u> (Cont'd)

- 2.4 <u>Payment Arrangements and Credit Allowances</u> (Cont'd)
  - 2.4.4 Credit Allowance for Service Interruptions (Cont'd)
    - (B) <u>When a Credit Allowance Applies</u> (Cont'd)
      - (1) <u>Special Access Service other than Program Audio and Video and</u> <u>flat rated Switched Access Service and Digital Subscriber Line</u> <u>rate elements (Cont'd)</u>
        - (c) <u>Multiplexed Services</u>

For multiplexed services, the monthly charge shall be the total of all the monthly rate element charges associated with that portion of the service that is inoperative. When the facility which is multiplexed or the multiplexer itself is inoperative, the monthly charge shall be the total of all the monthly rate element charges associated with the service to the hub and any individual services from the hub. For Special Access, those charges include Channel Termination, Channel Mileage, and optional features and functions. For Switched Access, those charges include Entrance Facility, Direct Trunked Transport, Multiplexing and optional features and functions such as Add/Drop Multiplexing, Customer Node and Customer Premises Port.

When the service which rides a channel of the multiplexed facility is inoperative, the monthly charge shall be the total of all the monthly rate element charges associated with that portion of the service from the hub or wire center equipped for Add/Drop Multiplexing to a customer premises, Telephone Company central office, WATS office, or Public Packet Data Network Service.

(C)

(C)

(C)

Certain material formerly on this page currently appears on Original Page 2-37.1

Transmittal No. 150

Effective: April 1, 2010

# 2. <u>General Regulations</u> (Cont'd)

- 2.4 <u>Payment Arrangements and Credit Allowances</u> (Cont'd)
  - 2.4.4 <u>Credit Allowance for Service Interruptions</u> (Cont'd)
    - (B) <u>When a Credit Allowance Applies</u> (Cont'd)
      - (1) <u>Special Access Service other than Program Audio and Video and</u> <u>flat rated Switched Access Service and Digital Subscriber Line</u> <u>rate elements (Cont'd)</u>
        - (d) <u>Flat Rated Switched Access Service and Digital</u> <u>Subscriber Line Access Service rate elements</u>

Except as provided for in Section 6.9.3(E), following, for Ethernet Switched Access Local Transport Real Time Class of Service/Quality of Service, for flat rated Switched Access Service rate elements, the monthly charge shall be the total of all the monthly rate element charges associated with the service (i.e., Entrance Facility, Direct Trunked Transport and Multiplexing). For flat rated Digital Subscriber Line Access Service, the monthly charge shall be the total of the monthly rate element charge for the Digital Subscriber Line Access Service.

(e) <u>Public Packet Data Network Services</u>

Except as provided for in Section 16.4.4(A)(3), following, for Ethernet Transport Service Real Time Class of Service/Quality of Service, for Public Packet Data Network Services rate elements, the monthly charge shall be the total of all monthly rate element charges associated with the services.

(C) (C)

(C)

(Č)

Certain material currently on this page formerly appeared on 2nd Revised Page 2-37

- 2. <u>General Regulations</u> (Cont'd)
  - 2.4 Payment Arrangements and Credit Allowances (Cont'd)
    - 2.4.4 <u>Credit Allowance for Service Interruptions</u> (Cont'd)
      - (B) <u>When a Credit Allowance Applies</u> (Cont'd)
        - (2) <u>Program Audio and Video Special Access Services</u>

For Program Audio and Video Special Access Services, no credit shall be allowed for an interruption of less than 30 seconds. The customer shall be credited for an interruption of 30 seconds or more as follows:

- (a) For two-point services, when monthly rates are applicable, the credit shall be at the rate of 1/8640 of the monthly charges for the service for each period of 5 minutes or fraction thereof that the interruption continues.
- (b) For two-point services, when daily rates are applicable, the credit shall be at the rate of 1/288 of the daily charges for the service for each period of 5 minutes or fraction thereof that the interruption continues.
- (c) For multipoint services, when monthly rates are applicable, the credit shall be at the rate of 1/8640 of the monthly charges for each channel termination, channel mileage and optional features and functions that are inoperative for each period of 5 minutes or fraction thereof that the interruption continues.

- 2. <u>General Regulations</u> (Cont'd)
  - 2.4 Payment Arrangements and Credit Allowances (Cont'd)
    - 2.4.4 <u>Credit Allowance for Service Interruptions</u> (Cont'd)
      - (B) <u>When a Credit Allowance Applies</u> (Cont'd)
        - (2) <u>Program Audio and Video Special Access Services</u> (Cont'd)
          - (d) For multipoint services, when daily rates are applicable, the credit shall be at the daily rate of 1/288 of the daily charges for channel termination, channel mileage and optional features and functions that are inoperative for each period of 5 minutes or fraction thereof that the interruption continues.
          - (e) For multipoint services, the credit for the monthly or daily charges includes the charges for the distribution amplifier only when the distribution amplifier is inoperative.
          - (f) When two or more interruptions occur during a period of 5 consecutive minutes, such multiple interruptions shall be considered as one interruption.
        - (3) <u>Switched Access</u>

For Switched Access Service, no credit shall be allowed for an interruption of less than 24 hours. The customer shall be credited for an interruption of 24 hours or more at the rate of 1/30 of any applicable monthly rate or assumed minutes of use charge for each period of 24 hours or Major Fraction Thereof that the interruption continues.

- 2. <u>General Regulations</u> (Cont'd)
  - 2.4 Payment Arrangements and Credit Allowances (Cont'd)
    - 2.4.4 <u>Credit Allowance for Service Interruptions</u> (Cont'd)
      - (B) <u>When a Credit Allowance Applies</u> (Cont'd)
        - (4) <u>Credit Allowances Cannot Exceed Monthly Rate</u>

The credit allowance(s) for an interruption or for a series of interruptions shall not exceed any monthly rate for the service interrupted in any 1 monthly billing period.

(C) <u>When a Credit Allowance Does Not Apply</u>

No credit allowance will be made for:

- (1) Interruptions caused by the negligence of the customer;
- (2) Interruptions of a service due to the failure of equipment or systems provided by the customer or others;
- (3) Interruptions of a service during any period in which the Telephone Company is not afforded access to the premises where the service is terminated;
- (4) Interruptions of a service when the customer has released that service to the Telephone Company for maintenance purposes, to make rearrangements, or for the implementation of an order for a change in the service during the time that was negotiated with the customer prior to the release of that service. Thereafter, a credit allowance as set forth in (B) preceding applies;

- 2. <u>General Regulations</u> (Cont'd)
  - 2.4 Payment Arrangements and Credit Allowances (Cont'd)
    - 2.4.4 <u>Credit Allowance for Service Interruptions</u> (Cont'd)
      - (C) <u>When a Credit Allowance Does Not Apply</u> (Cont'd)
        - (5) Interruptions of a service which continue because of the failure of the customer to authorize replacement of any element of special construction, as set forth in NATIONAL EXCHANGE CARRIER ASSOCIATION, INC. TARIFF F.C.C. NO. 3 for SPECIAL CONSTRUCTION. The period for which no credit allowance is made begins on the seventh day after the customer receives the Telephone Company's written notification of the need for such replacement and ends on the day after receipt by the Telephone Company of the customer's written authorization for such replacement;
        - (6) Periods when the customer elects not to release the service for testing and/or repair and continues to use it on an impaired basis; or
        - (7) An interruption or a group of interruptions, resulting from a common cause, that would result in credit in an amount less than one dollar.
      - (D) Use of an Alternative Service Provided by the Telephone Company

Should the customer elect to use an alternative service provided by the Telephone Company during the period that a service is interrupted, the customer must pay the tariffed rates and charges for the alternative service used.

(x) Filed under authority of Special Permission No. 93-598 of the Federal Communications Commission.

- 2. <u>General Regulations</u> (Cont'd)
  - 2.4 Payment Arrangements and Credit Allowances (Cont'd)
    - 2.4.4 <u>Credit Allowance for Service Interruptions</u> (Cont'd)
      - (E) <u>Temporary Surrender of a Service</u> (Cont'd)

In certain instances, the customer may be requested by the Telephone Company to surrender a service for purposes other than maintenance, testing or activity relating to a service order. If the customer consents, a credit allowance will be granted. The credit allowance will be 1/1440 of the monthly rate for each period of 30 minutes or fraction thereof that the service is surrendered. In no case will the credit allowance exceed the monthly rate for the service surrendered in any one monthly billing period.

## 2.4.5 Re-establishment of Service Following Fire, Flood or Other Occurrence

(A) <u>Nonrecurring Charges Do Not Apply</u>

Charges do not apply for the re-establishment of service following a fire, flood or other occurrence attributed to an Act of God provided that:

- (1) The service is of the same type as was provided prior to the fire, flood or other occurrence.
- (2) The service is for the same customer.
- (3) The service is at the same location on the same premises.
- (4) The re-establishment of service begins within 60 days after Telephone Company service is available. (The 60 day period may be extended a reasonable period if the renovation of the original location on the premises affected is not practical within the allotted time period).

### 2. <u>General Regulations</u> (Cont'd)

### 2.4 <u>Payment Arrangements and Credit Allowances</u> (Cont'd)

### 2.4.5 Re-establishment of Service Following Fire, Flood or Other Occurrence (Cont'd)

(B) <u>Nonrecurring Charges Apply</u>

Nonrecurring Charges apply for establishing service at a different location on the same premises or at a different premises pending re-establishment of service at the original location.

### 2.4.6 <u>Title or Ownership Rights</u>

The payment of rates and charges by customers for the services offered under the provisions of this tariff does not assign, confer or transfer title or ownership rights to proposals or facilities developed or utilized, respectively, by the Telephone Company in the provision of such services.

### 2.4.7 Access Services Provided By More Than One Telephone Company

When an Access Service is provided by more than one Telephone Company, the Telephone Companies involved will mutually agree upon one of the billing methods as set forth in (B) (1) and (2) following based on the service being provided. The Telephone Companies will notify the customer in writing of the billing method being used. The customer will place the order for the service as set forth in 5.3 following dependent upon the billing method.

## (A) <u>Non Meet Point Billing/Feature Group A</u>

Non Meet Point Billing under a Revenue Sharing Agreement is the generally accepted billing method for Feature Group A Switched Access Service. At the agreement of the participating Telephone Companies, Meet Point Billing may apply to jointly provided Feature Group A services as set forth in (B) following.

- 2. <u>General Regulations</u> (Cont'd)
  - 2.4 Payment Arrangements and Credit Allowances (Cont'd)
    - 2.4.7 Access Services Provided by More Than One Telephone Company
      - (A) <u>Non Meet Point Billing/Feature Group A</u> (Cont'd)
        - (1) <u>Single Company Billing/Revenue Sharing</u>

All Telephone Companies jointly providing Feature Group A service will receive an order or a copy of the order, from the customer, as specified in 5.3.1(A) following. The telephone company that provides the dial tone will arrange to provide the service, determine the applicable charges and bill the customer for the entire service in accordance with its Access Services tariff as provided for under a Feature Group A Revenue Sharing Agreement.

## (B) <u>Meet Point Billing</u>

Meet Point Billing is required when an access service is provided by multiple Telephone Companies for Feature Groups B, C, and D Switched Access Services and Special Access. It is optional for Feature Group A Switched Access Service.

Each Telephone Company jointly providing the access service will receive an order or a copy of the order from the customer as specified in 5.3.2 following and arrange to provide the service.

For usage rated access services the access minutes of use will generally be determined by the recording company. Where the recording company is not the Bill Rendering Company, the recording company will provide detailed usage records to the Bill Rendering Company to develop the access minutes.

- 2. <u>General Regulations</u> (Cont'd)
  - 2.4 Payment Arrangements and Credit Allowances (Cont'd)
    - 2.4.7 Access Services Provided by More Than One Telephone Company
      - (B) <u>Meet Point Billing</u> (Cont'd)

The Bill Rendering Company in a single bill arrangement for Feature Groups B, C, and D Switched Access Services, is normally the end user's end office, for WATS usage the Bill Rendering Company is normally the WATS Serving Office. The name of the Bill Rendering Company will be included in the meet point billing notification provided to the customer by all the telephone companies on all meet point billed services.

The non Bill Rendering Company(s) is any Telephone Company(s) in whose territory a segment of the Local Transport or Channel Mileage is provided and/or where the customer's Point of Termination is located.

There are two Meet Point Billing Options, Single Bill and Multiple Bill. These billing options are explained in (1) and (2) following. The Single Bill option is the preferred method. However, when a single bill option can not be agreed to by all telephone companies providing service, the multiple bill option is the default.

Each telephone company must provide meet point billing notification to the customer, in writing, when new service is ordered or 30 days prior to changing an existing meet point arrangement. The notification should include the following:

- 2. <u>General Regulations</u> (Cont'd)
  - 2.4 <u>Payment Arrangements and Credit Allowances</u> (Cont'd)
    - 2.4.7 Access Services Provided by More Than One Telephone Company
      - (B) <u>Meet Point Billing</u> (Cont'd)

\_

- The Meet Point Billing Option that will be used;
  - The Telephone Company(s) that will render the bill(s);
- The Telephone Company(s) to whom payment(s) should be remitted; and
- The Telephone Company(s) that will provide the bill inquiry function.

A Telephone Company that renders a meet point bill, the Bill Rendering Company, will render the bill in accordance with the industry standards as described in the Multiple Exchange Carrier Access Billing (MECAB) Guidelines and the Multiple Exchange Carrier Ordering and Design (MECOD) Guidelines. The bill will include cross reference(s) to the other telephone Company(s) providing service and common circuit identifiers. Should a billing dispute arise, the terms and conditions of the Bill Rendering company will apply.

(1) <u>Single Bill Option</u>

The single bill option allows the customer to receive one bill for access services that are provided by more than one company. The single bill option provides the following two billing (C) alternatives:

- Single Bill/Multiple Tariff; and (C)
- (D) Single Bill/Single Tariff.

These options are described following in (a) and (b) respectively. (C)

- 2. <u>General Regulations</u> (Cont'd)
  - 2.4 Payment Arrangements and Credit Allowances (Cont'd)
    - 2.4.7 Access Services Provided by More Than One Telephone Company
      - (B) <u>Meet Point Billing</u> (Cont'd)
        - (1) <u>Single Bill Option</u> (Cont'd)
          - (a) <u>Single Bill/Multiple Tariff</u>

The single bill/multiple tariff bill is prepared by the Bill Rendering Company but reflects all rates and charges for each connecting company's part of the service based on each company's access tariff.

The Bill Rendering Company will:

- determine and include all recurring and nonrecurring rates and charges for each involved Telephone Company;
- identify each involved Telephone Company's rates and charges separately on the bill;
- forward the bill to the customer and provide a copy of the bill or other substantiation of the charges to the connecting Telephone Companies; and
  - advise the customer how to remit the payment, either directly to each Telephone Company involved in the provision of this meet point billed service, or, as a single payment made to the Bill Rendering Company. If payments are to be sent directly to the Bill Rendering Company, the non Bill Rendering Company(s) will provide the customer with written authorization for the payment arrangement.

# 2. <u>General Regulations</u> (Cont'd)

- 2.4 <u>Payment Arrangements and Credit Allowances</u> (Cont'd)
  - 2.4.7 Access Services Provided by More Than One Telephone Company
    - (B) <u>Meet Point Billing</u> (Cont'd)
      - (1) <u>Single Bill Option</u> (Cont'd)

(D)

# 2. <u>General Regulations</u> (Cont'd)

- 2.4 <u>Payment Arrangements and Credit Allowances</u> (Cont'd)
  - 2.4.7 Access Services Provided by More Than One Telephone Company
    - (B) <u>Meet Point Billing</u> (Cont'd)
      - (1) <u>Single Bill Option</u> (Cont'd)

(D)

## 2. <u>General Regulations</u> (Cont'd)

- 2.4 <u>Payment Arrangements and Credit Allowances</u> (Cont'd)
  - 2.4.7 Access Services Provided by More Than One Telephone Company
    - (B) <u>Meet Point Billing</u> (Cont'd)
      - (1) <u>Single Bill Option</u> (Cont'd)
        - (b) <u>Single Bill/Single Tariff</u>

(T)

The single bill/single tariff bill provides a meet point bill that is billed completely at the Billing Rendering Company's tariff rates and regulations.

The Bill Rendering Company will:

- determine and include on the access bill all usage data and all other recurring and nonrecurring rates and charges per its access tariff; and
- forward the bill to the customer.

The customer will remit the payment to the Bill Rendering Company.

## (2) <u>Multiple Bill Option</u>

Under the Multiple Bill Option each company providing the access service will render an access bill to the customer for its portion of the service based on its access tariff rates and regulations. For switched access Multiple bills the end office company is generally the Initial Billing Company (IBC). The IBC is the company that calculates the access minutes to be billed to the customer and provides this data to each connecting company providing service, i.e., the Subsequent Billing Company(s). Each company, IBC and SBC, will:

- 2. <u>General Regulations</u> (Cont'd)
  - 2.4 <u>Payment Arrangements and Credit Allowances</u> (Cont'd)
    - 2.4.7 Access Services Provided by More Than One Telephone Company
      - (B) <u>Meet Point Billing</u> (Cont'd)
        - (2) <u>Multiple Bill Option</u> (Cont'd)
          - prepare its own bill;
            - determine its charge(s) for Local Transport, Directory Transport, and/or Channel Mileage as set forth in (3) following;
          - determine and include all recurring and nonrecurring rates and charges of its access tariff;
          - reflect its Billing Account Reference (BAR) and all connecting company Billing Account Cross Reference (BACR) code(s);
            - forward its bill to the customer.

The customer will remit payment directly to each Bill Rendering Company.

(3) <u>Determination of Meet Point Billed Local Transport and Channel</u> <u>Mileage Charges</u>

> Except as specified in (j) below for Ethernet Switched Access Local Transport, each Telephone Company's portion of the Local Transport and Channel mileage will be developed as follows:

(a) Determine the appropriate Local Transport or Channel Mileage by computing the number of airline miles between the Telephone Company premises (end office, access tandem or serving wire centers for

Transmittal No. 197

(C)

(Ć)

- 2. <u>General Regulations</u> (Cont'd)
  - 2.4 Payment Arrangements and Credit Allowances (Cont'd)
    - 2.4.7 Access Services Provided by More Than One Telephone Company
      - (B) <u>Meet Point Billing</u> (Cont'd)
        - (3) <u>Determination of Meet Point Billed Local Transport and Channel</u> <u>Mileage Charges</u> (Cont'd)
          - (a) (Cont'd) Switched Access or serving wire centers for Special Access) using the V&H method set forth respectively in 6.4.6 and 7.2.5 following.
          - (b) Determine the billing percentage (BP), as set forth in NATIONAL EXCHANGE CARRIER ASSOCIATION, INC. TARIFF F.C.C. NO. 4, which represents the portion of the service provided by each Telephone Company.
          - (c) For Feature Groups A, B, C and D Tandem Switched Transport\*:
            - multiply the number of originating and terminating access minutes of use routed over the facility times the number of airline miles, as set forth in (a) preceding, times the BP for each Telephone Company, as set forth in (b) preceding, times the Tandem Switched Facility rate\*;
          - multiply the Tandem Switched Termination rate\* times (C) the number of originating and terminating access minutes routed over the facility.
            - When a tandem office is located within the operating territory of a Telephone Company, participating in this Tariff, multiply the Tandem Switching rate\* times the number of originating and terminating access minutes that are switched at the tandem. (C)

\* As of July 1, 2021, the Joint Tandem Switched Transport rate element is applied per tandem to originating toll free (N) minutes only, as set forth in Section 6.1.3(A)(3), following, in lieu of the Tandem Switched Facility, Tandem Switched Termination and Tandem Switching rate elements. (N)

Transmittal No. 238

(C)

(C)

- General Regulations (Cont'd) 2.
  - 2.4 Payment Arrangements and Credit Allowances (Cont'd)
    - Access Services Provided by More Than One Telephone Company 2.4.7
      - Meet Point Billing (Cont'd) **(B)** 
        - Determination of Meet Point Billed Local Transport and Channel (3)Mileage Charges (Cont'd)
          - (c) (Cont'd)

The Tandem Switched Termination rate is applied as set forth in 6.1.3(A) following. The Switched Access Nonrecurring Charges are applied as set forth in 6.4.1(B) following. (Note: The BP is not applied to the Switched Access Tandem Switched Termination rate or any Nonrecurring Charge.)

- (d) For Feature Groups A, B, C, and D Direct Trunked Transport:
  - multiply the number of airline miles, as set forth in (a) preceding, times the BP for each Telephone Company, as set forth in (b) preceding, times the Direct Trunked Facility rate.
    - The Direct Trunked Termination rate is applied as set forth in 6.1.3(A) following. The Switched Access Nonrecurring Charges are applied as set forth in 6.4.1(B) following. (Note: The BP is not applied to either the Switched Access Direct Trunked Termination rate or any Nonrecurring Charge.)
- For Feature Groups A, B, C, and D. (e)

(D)

(D)

(C)

(C)

- When the Entrance Facility and/or Multiplexing equipment is located within the operating territory of a Telephone Company participating in this Tariff, the Entrance Facility and/or Multiplexing charge will apply.
- The Billing Percentage (BP) is not applicable to the Entrance Facility and Multiplexer charges.

- 2. <u>General Regulations</u> (Cont'd)
  - 2.4 <u>Payment Arrangements and Credit Allowances</u> (Cont'd)
    - 2.4.7 Access Services Provided by More Than One Telephone Company
      - (B) <u>Meet Point Billing</u> (Cont'd)
        - (3) <u>Determination of Meet Point Billed Local Transport and Channel</u> <u>Mileage Charges</u> (Cont'd)
          - (f) For Special Access, multiply the number of airline miles, as set forth in (a) preceding, times the BP for each Telephone Company, as set forth in (b) preceding, times the Channel Mileage Facility rate and add the Channel Mileage Termination rate.

The Special Access Channel Mileage Termination rate and nonrecurring charges are applied as set forth in 7.2.1(B)(2) and 7.2.2(C) following. (Note: The BP is not applied to either the Channel Mileage Termination Recurring Rate or any Nonrecurring Charge.)

 (g) When three or more Telephone Companies are involved in providing an Access Service, the intermediate Telephone Company(s) will determine the appropriate charges as set forth in (c) through (f) preceding. Additionally, when a segment of the Tandem Switched Facility\*, Direct Trunked Facility or Channel Mileage Facility is measured to the intermediate office(s), the Tandem Switched Termination\*, Direct Trunked Termination or Channel Mileage Termination rates are also applied at the intermediate Telephone Company(s) office(s).

\* As of July 1, 2021, the Joint Tandem Switched Transport rate element is applied per tandem to originating toll free minutes only, as set forth in Section 6.1.3(A)(3), following, in lieu of the Tandem Switched Facility, Tandem Switched Termination and Tandem Switching rate elements.

(N) $(\mathbf{N})$ 

(C)

(C)

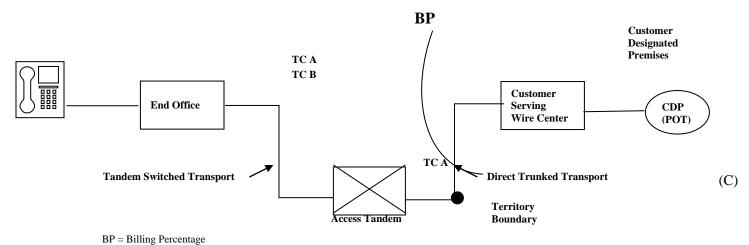
## 2. <u>General Regulations</u> (Cont'd)

- 2.4 Payment Arrangements and Credit Allowances (Cont'd)
  - 2.4.7 Access Services Provided by More Than One Telephone Company
    - (B) <u>Meet Point Billing</u> (Cont'd)
      - (3) <u>Determination of Meet Point Billed Local Transport and Channel</u> <u>Mileage Charges</u> (Cont'd)
        - (h) <u>Example 1 Switched Access</u>

#### Layout

- Feature Group D Switched Access is ordered to End Office. (C)
- End Office and Access Tandem are in the operating territory of Telephone Company A (TC A). (C)
- Customer designated premises is in the operating territory of Telephone Company B (TC B).

Telephone Company A (TC A) <u>Operating Territory</u> Telephone Company B (TC B) Operating Territory



Transmittal No. 150

(C)

(T)

## 2. <u>General Regulations</u> (Cont'd)

- 2.4 Payment Arrangements and Credit Allowances (Cont'd)
  - 2.4.7 Access Services Provided by More Than One Telephone Company
    - (B) <u>Meet Point Billing</u> (Cont'd)
      - (3) <u>Determination of Meet Point Billed Local Transport and Channel</u> <u>Mileage Charges</u> (Cont'd)
        - (h) <u>Example 1 Switched Access</u> (Cont'd)

The following example reflects the rate calculations for TC A. Rates for a company not participating in this tariff would appear in that company's access tariff.

- Assume:

End Office to Access Tandem:

Airline miles from TC A End Office to TC A Access Tandem = 22.1, Rounded = 23.

Access Tandem to Serving Wire Center:

Airline miles from TC A Access Tandem to TC B Serving Wire Center = 25.6, Rounded = 26.

Billing Percentage (BP) TC A = 40%TC B = 60%

Access Minutes (AM) = 9000

Tandem Switched Facility Rate = TSF

Tandem Switched Termination Rate = TST

Tandem Switching Rate = TS

Joint Tandem Switched Transport Rate=JTST (N)

End Office Charges = EO

Direct Trunked Facility Rate = DTF

Direct Trunked Termination Rate = DTT

## 2. <u>General Regulations</u> (Cont'd)

- 2.4 <u>Payment Arrangements and Credit Allowances</u> (Cont'd)
  - 2.4.7 Access Services Provided by More Than One Telephone Company
    - (B) <u>Meet Point Billing</u> (Cont'd)
      - (3) <u>Determination of Meet Point Billed Local Transport and Channel</u> <u>Mileage Charges</u> (Cont'd)
        - (h) <u>Example 1 Switched Access</u> (Cont'd)
          - Telephone Company A charges are:

Tandem Switched Facility charge* = 9,000 min. x 23 mi. x TSF rate	(C)
Tandem Switched Termination charge* = 2 terminations x 9,000 min. x TST rate	(C)

Tandem Switching charge\* (C) =  $9,000 \times TS$  rate

End Office Charges*	$(\mathbf{C})$
= 9,000 min. x EO rates	(C)

Direct Trunked Facility charge = 26 miles x DTF rate x 40%

Direct Trunked Termination charge = 1 termination x DTT rate

\* As of July 1, 2021, for originating toll free minutes only, end office rate elements (i.e., Local Switching and Information Surcharge) are listed in Section 17.2.3(A) and (B), following, and the Joint Tandem Switched Transport rate element in Section 17.2.2, following, is applied per tandem as set forth in Section 6.1.3(A), following, in lieu of the Tandem Switched Facility, Tandem Switched Termination and Tandem Switching rate elements. (N)

(N)

# ACCESS SERVICE

### 2. <u>General Regulations</u> (Cont'd)

- 2.4 Payment Arrangements and Credit Allowances (Cont'd)
  - 2.4.7 Access Services Provided by More than One Telephone Company
    - (B) <u>Meet Point Billing</u> (Cont'd)
      - (3) <u>Determination of Meet Point Billed Local Transport and Channel</u> <u>Mileage Charges</u> (Cont'd)
        - (i) <u>Example 2 Switched Access</u>

#### Layout

- Feature Group D Switched Access is ordered to End Office.
- End office is in the operating territory of Telephone Company (TC-A).
- Access Tandem and Customer Designated Premises are in the Operating territory of Telephone Company (TC-B).

Telephone Company B

(TCA) (TC B) **Operating Territory Operating Territory** Customer Designated BP Premises TC A TC B CDP (POT) Customer **End Office** Serving Wire Center **Direct Trunked Transport Tandem Switched Transport** TC B Access Tandem Territory **Boundary**  $(\mathbb{N})$ 

BP = Billing Percentage

Telephone Company A

Transmittal No. 150

President 7852 Walker Drive, Greenbelt, Maryland 20770

Effective: April 1, 2010

- 2. <u>General Regulations</u> (Cont'd)
  - 2.4 Payment Arrangements and Credit Allowances (Cont'd)
    - 2.4.7 Access Services Provided by More than One Telephone Company
      - (B) <u>Meet Point Billing</u> (Cont'd)
        - (3) <u>Determination of Meet Point Billed Local Transport and Channel</u> <u>Mileage Charges</u> (Cont'd)
          - (i) <u>Example 2 Switched Access</u> (Cont'd)

The following example reflects the Rate calculations for TC-A. Rates for a company not participating in this tariff would appear in that company's access tariff.

- Assume:

End Office to Access Tandem: Airline miles from TC A End Office To TC B Access Tandem = 22.1, Rounded = 23 Billing Percentage (BP) TC A = 80% TC B = 20% Access Tandem to Serving Wire Center: Airline miles from TC B Access Tandem to TC B Serving Wire Center = 25.6, rounded = 26

Access Minutes = 9000

End Office Charges $* = EO$	(C)
Tandem Switched Facility Rate* = TSF	(C)
Tandem Switched Termination Rate* = TST	(C)
Tandem Switching Rate* = TS	(C)
Direct Trunked Facility Rate = DTF	
Direct Trunked Termination Rate = DTT	
eparate end office rates would apply and a different rate	(N)

\* For TC B company originating toll free minutes only, separate end office rates would apply and a different rate element would apply per tandem in lieu of Tandem Switched Facility, Tandem Switched Termination and Tandem Switching rate elements as of July 1, 2021.

Transmittal No. 238

(Ŋ)

- 2. <u>General Regulations</u> (Cont'd)
  - 2.4 Payment Arrangements and Credit Allowances (Cont'd)
    - 2.4.7 Access Services Provided by More than One Telephone Company
      - (B) <u>Meet Point Billing</u> (Cont'd)
        - (3) <u>Determination of Meet Point Billed Local Transport and Channel</u> <u>Mileage Charges</u> (Cont'd)
          - (i) <u>Example 2 Switched Access</u> (Cont'd)
            - Telephone Company A charges are:

End Office charges* = 9,000 min. x EO rate	(C)
Tandem Switched Facility charge*	(C)

- Tandem Switched Termination charge\* (C) = 1 termination x 9,000 min. x TST rate
- (j) For Ethernet Switched Access Local Transport (ESALT):

= 9,000 min. x 23 mi. x TSF rate x 80%

- When ESALT is jointly provided with a Telephone Company in an adjacent operating territory, each of the two Telephone Companies involved (i.e., the company with the ESALT SWC and the company with the SWC serving the customer designated premises) will bill one ESALT Direct Trunked Termination (ESALT DTT) monthly rate element, one ESALT Direct Trunked Facility (ESALT DTF)-E2 monthly rate element, one ESALT DTT nonrecurring charge and one Access Order Charge. The company with the SWC serving the customer designated premises will also bill the customer the applicable monthly and nonrecurring charges for the ESALT Entrance Facility (EF) rate element.
- When ESALT is jointly provided with a Telephone Company in a non-adjacent operating territory and the airline distance between the ESALT SWC and the SWC serving the customer designated premises is 50 airline miles or less as measured using the V&H coordinates method, each of the two

\*As of July 1, 2021, for originating toll free minutes only, end office rate elements (i.e., Local Switching and Information Surcharge) are listed in Section 17.2.3(A) and (B), following, and the Joint Tandem Switched Transport rate element in Section 17.2.2, following, is applied as set forth in Section 6.1.3(A), following, in lieu of the Tandem Switched Facility, Tandem Switched Termination and Tandem Switching rate elements.

- 2. <u>General Regulations</u> (Cont'd)
  - 2.4 Payment Arrangements and Credit Allowances (Cont'd)
    - 2.4.7 Access Services Provided by More than One Telephone Company
      - (B) <u>Meet Point Billing</u> (Cont'd)
        - (3) <u>Determination of Meet Point Billed Local Transport and Channel</u> <u>Mileage Charges</u> (Cont'd)
          - (j) For Ethernet Switched Access Local Transport (ESALT): (Cont'd)

Telephone Companies involved (i.e., the company with the ESALT SWC and the company with the SWC serving the customer designated premises) will bill one ESALT DTT monthly rate element, one ESALT DTF-E3 monthly rate element, one ESALT DTT nonrecurring charge and one Access Order Charge. The company with the SWC serving the customer designated premises will also bill the customer the applicable monthly and nonrecurring charges for the ESALT Entrance Facility (EF) rate element.

When ESALT is jointly provided with a Telephone Company in a non-adjacent operating territory and the airline distance between the ESALT SWC and the SWC serving the customer designated premises is between 51 and 75 airline miles as measured using the V&H coordinates method, each of the two Telephone Companies involved (i.e., the company with the ESALT SWC and the company with the SWC serving the customer designated premises) will bill one ESALT DTT monthly rate element, one ESALT DTF-E4 monthly rate element, one ESALT DTT nonrecurring charge and one Access Order Charge. The company with the SWC serving the customer designated premises will also bill the customer the applicable monthly and nonrecurring charges for the ESALT Entrance Facility (EF) rate element.

The applicable monthly and nonrecurring charges will be based on the ESALT bandwidth capacity ordered by the customer.

When required, charges for Tandem Switched Transport mileage between the ESALT SWC and end office(s) will be determined based on the provisions in (a) through (c) above.

Transmittal No. 197

(Ņ)

(C) (C)

# ACCESS SERVICE

## 2. <u>General Regulations</u> (Cont'd)

2.5 <u>Connections</u>

Issued: March 17, 2010

Equipment and Systems (i.e., terminal equipment, multiline terminating systems and communications systems) may be connected with Switched, Digital Subscriber Line, Special and Public Packet Data Network Access Services furnished by the Telephone Company where such connection is made in accordance with the provisions specified in Technical Reference Publication AS No. 1 and in 2.1 preceding.

## 2. <u>General Regulations</u> (Cont'd)

### 2.6 <u>Definitions</u>

Certain terms used herein are defined as follows:

#### 800 Series Service

800 Series Service is a generic term for access services associated with toll free numbers, which include 800, 888, 877, 866, 855, 844, 833 and 822.

 $(\mathbf{M})$ (M)

## Access Code

The term "Access Code", with the exception of Feature Group B (FGB) with an Abbreviated Dial Arrangement (ADA), denotes a uniform access code assigned by the Telephone Company to an individual customer in the form of 10XXX or 101XXX X and 950-XXXX.

#### Access Minutes

For the purpose of calculating chargeable usage, the term "Access Minutes" denotes customer usage of exchange facilities in the provision of interstate or foreign service. On the originating end of an interstate or foreign call, usage is measured from the time the originating end user's call is delivered by the Telephone Company to and acknowledged as received by the customer's facilities connected with the originating exchange. On the terminating end of an interstate or foreign call, usage is measured from the time the call is received by the end user in the terminating exchange. Timing of usage at both originating and terminating ends of an interstate or foreign call shall terminate when the calling or called party disconnects, whichever event is recognized first in the originating and terminating exchanges, as applicable.

#### Access Order

For Local Number Portability Query Service, N-1 telecommunications carriers who arrange in advance for the Telephone Company to perform queries on their behalf must identify where calls will terminate, i.e., which end office or tandem switch, and provide rolling three months estimates of the volume of traffic including estimated total monthly traffic and maximum busy hour volumes and the Telephone Company switch to which this traffic volume is routed.

Certain material formerly found on this page now appears on 3rd Revised Page 2-77.1.

## 2. <u>General Regulations</u> (Cont'd)

2.6 <u>Definitions</u> (Cont'd)

#### Access Tandem

The term "Access Tandem" denotes a Telephone Company or centralized equal access provider switching system that provides a concentration and distribution function for originating or terminating traffic between end offices and a customer designated premises.

### Add/Drop Multiplexing

The term "Add/Drop Multiplexing" denotes a multiplexing function offered in connection with SONET that allows lower level signals to be added or dropped from a high speed optical carrier channel in a wire center. The connection to the add/drop multiplexer is via a channel to a Central Office Port at a specific digital speed (i.e., DS3, DS1, etc.)

#### Advanced Intelligent Network (AIN)

The term "Advanced Intelligent Network (AIN)" denotes a telecommunications network architecture that uses databases to facilitate call processing, call routing, and network management, allowing carriers to change the routing of both inbound and outbound calls from moment to moment.

### Aggregator

The term "Aggregator" denotes any entity that, in the ordinary course of its operations, makes telephones available to the public or to transient users of its premises, for interstate telephone calls using a provider of operator services.

#### Answer/Disconnect Supervision

The term "Answer/Disconnect Supervision" denotes the transmission of the switch trunk equipment supervisory signal (off-hook or on-hook) to the customer's point of termination as an indication that the called party has answered or disconnected.

## Asymmetrical Digital Subscriber Line (ADSL)

The term "Asymmetrical Digital Subscriber Line (ADSL)" denotes an access technology that allows voice and high speed data to be sent simultaneously over local exchange service facilities. ADSL supports the transmission of data signals at a different speed when receiving data (downstream rate) than when sending data (upstream rate).

## Asynchronous Transfer Mode (ATM)

The term "Asynchronous Transfer Mode (ATM)" denotes a high speed networking technology that utilizes fixed-length cells. ATM is connection-oriented and provides traffic routing prioritization parameters which enable different types of traffic such as voice, data and video to be carried over the same network.

Transmittal No. 143

(C)

(C)

# 2. <u>General Regulations</u> (Cont'd)

## 2.6 <u>Definitions</u> (Cont'd)

## Attenuation Distortion

The term "Attenuation Distortion" denotes the difference in loss at specified frequencies relative to the loss at 1004 Hz, unless otherwise specified.

## Automatic Number Identification (ANI)

The term "Automatic Number Identification" denotes the Multi-Frequency (MF) signaling parameter that identifies the billing number of the calling party.

### Balance (100 Type) Test Line

The term "Balance (100 Type) Test Line" denotes an arrangement in an end office which provides for balance and noise testing.

### Bearer Channel

The term "Bearer Channel" denotes a basic communications channel with no enhanced or value-added service included other than the bandwidth transmission capability provided with the channel.

### **Billing Name and Address**

The term "Billing Name and Address" (BNA) means the name and address provided to a local exchange company by each of its local exchange customers to which the local exchange company directs bills for its services.

## Bit

The term "Bit" denotes the smallest unit of information in the binary system of notation.

## **Broadband**

The term "broadband", in the context of telecommunications services provided under this tariff, refers to services providing data or information transmission speeds over 200 kbps in at least one direction. Full broadband transmission services provide transmission at speeds over 200 kbps for both upstream and downstream transmissions.

## Broadband Internet Access Service

The term "Broadband Internet Access Service" denotes a mass-market retail service by wire or radio that provides the capability to transmit data to and receive data from all or substantially all Internet endpoints, including any capabilities that are incidental to and enable the operation of the communications service, but excluding dial-up service.

Transmittal No. 215

(N)

(N)

## 2. <u>General Regulations</u> (Cont'd)

2.6 <u>Definitions</u> (Cont'd)

### Business Day

(M)

The term "Business Day" denotes the times of day that a company is open for business. Generally, in the business community, these are 8:00 or 9:00 a.m. to 5:00 or 6:00 p.m., respectively, with an hour for lunch, Monday through Friday, resulting in a standard fort (40) hour work week. However, Business Day hours for the Telephone Company may vary based on company policy, union contract and location. (M)

Material found on this page previously appeared on 4th Revised Page 2-60.1.

## 2. <u>General Regulations</u> (Cont'd)

## 2.6 <u>Definitions</u> (Cont'd)

## Busy Hour Minutes of Capacity (BHMC)

The term "Busy Hour Minutes of Capacity (BHMC)" denotes the customer specified maximum amount of Switched Access Service and/or Directory Assistance Service access minutes the customer expects to be handled in an end office switch during any hour in an 8:00 a.m. to 11:00 p.m. period for the Feature Group and/or Directory Assistance Service ordered. This customer specified BHMC quantity is the input data the Telephone Company uses to determine the number of transmission paths for the Feature Group and/or Directory Assistance Service ordered.

### Call

The term "Call" denotes a customer attempt for which complete address information (e.g., 0-, 911, or 10 digits) is provided to the serving dial tone office.

## Calling Party Number (CPN)

The term "Calling Party Number" denotes the SS7 signaling parameter that identifies the subscriber line number or directory number of the calling party.

### Carrier or Common Carrier

See Interexchange Carrier.

## Carrier Identification Code (CIC)

The term "Carrier Identification Code (CIC)" denotes a numeric code assigned by the North American Numbering Plan (NANP) Administrator for the provisioning of Feature Group B or Feature Group D Switched Access Services. The numeric code is unique to each carrier and is used by the Telephone Company to route switched access traffic to the Customer Designated Premises.

## CCS

The term "CCS" denotes a hundred call seconds, which is a standard unit of traffic load that is equal to 100 seconds of usage or capacity of a group of servers (e.g., trunks).

## Cell

The term "Cell" denotes the fixed-length packet used to carry data across an Asynchronous Transfer Mode (ATM) network. A "Cell" consists of 53 bytes, five of which carry header information.

## Central Office

See End Office.

Transmittal No. 160

Effective: December 29, 2011

## 2. <u>General Regulations</u> (Cont'd)

## 2.6 <u>Definitions</u> (Cont'd)

## Central Office Maintenance Technician

The term "Central Office Maintenance Technician" denotes a Telephone Company employee who performs installation and/or repair work, including testing and trouble isolation, within the Telephone Company Central Office.

## Central Office Prefix

The term "Central Office Prefix" denotes the first three digits (NXX) of the seven digit telephone number assigned to a customer's Telephone Exchange Service when dialed on a local basis.

## Channel(s)

The term "Channel(s)" denotes an electrical or photonic, in the case of fiber optic-based transmission systems, communications path between two or more points of termination.

## Channel Service Unit

The term "Channel Service Unit" denotes equipment which performs one or more of the following functions: termination of a digital facility, regeneration of digital signals, detection and/or correction of signal format error, and remote loop back.

## **Channelize**

The term "Channelize" denotes the process of multiplexing- demultiplexing wider bandwidth or higher speed channels into narrower band-width or lower speed channels.

## Charge Number (CN)

The term "Charge Number" denotes the SS7 signaling parameter that identifies the billing telephone number of the calling party.

## Clear Channel Capability

The term "Clear Channel Capability" denotes the ability to transport twenty-four 64 Kbps over a DS1 Mbps High Capacity service via a B8ZS line code format.

## C-Message Noise

The term "C-Message Noise" denotes the frequency weighted average noise within an idle voice channel. The frequency weighting, called C-message, is used to simulate the frequency characteristic of the 500-type telephone set and the hearing of the average subscriber.

### 2. <u>General Regulations</u> (Cont'd)

#### 2.6 <u>Definitions</u> (Cont'd)

#### C-Notched Noise

The term "C-Notched Noise" denotes the C-message frequency weighted noise on a voice channel with a holding tone, which is removed at the measuring end through a notch (very narrow band) filter.

#### Coin Station

See Pay Telephone.

#### Committed Information Rate

The term "Committed Information Rate" denotes the transmission speed specified by the customer at which the Frame Relay Access Service network commits to transfer data between two ports.

#### Common Line

The term "Common Line" denotes a line, trunk, pay telephone line or other facility provided under the general and/or local exchange service tariffs of the Telephone Company, terminated on a central office switch. A common line-residence is a line or trunk provided under the residence regulations of the general and/or local exchange service tariffs. A common line-business is a line provided under the business regulations of the general and/or local exchange service tariffs.

#### Common Channel Signaling

The term "Common Channel Signaling" (CCS) denotes a high speed packet switched communications network which is separate (out of band) from the public packet switched and message networks. Its purpose is to carry addressed signaling messages for individual trunk circuits and/or database related services between Signaling Points in the CCS network.

#### Communications System

The term "Communications System" denotes channels and other facilities which are capable of communications between terminal equipment provided by other than the Telephone Company.

## Consumer Broadband-Only Loop Service

The term "Consumer Broadband-Only Loop Service" denotes the telecommunications input to a retail wireline broadband Internet access service.

#### Customer(s)

The term "Customer(s)" denotes any individual, partnership, association, joint-stock company, trust, corporation, or governmental entity or other entity which subscribes to the services offered under this tariff, including but not limited to End Users, Interexchange Carriers (ICs) and other telecommunications carriers or providers originating or terminating Toll VoIP-PSTN Traffic.

Transmittal No. 204

(N)

(N)

### 2. <u>General Regulations</u> (Cont'd)

### 2.6 <u>Definitions (Cont'd)</u>

### Customer Designated Premises

The term "Customer Designated Premises" denotes the premises specified by the customer for the provision of Access Service.

#### Customer Node

The term "Customer Node" denotes Telephone Company provided equipment located at a customer designated premises that terminates a high speed optical channel.

#### Data-Only DSL Access Service

The term "Data-Only" when used in the context of Asymmetrical Digital Subscriber Line (ADSL) Access Service, Symmetrical Digital Subscriber Line (SDSL) Access Service, or High Speed Internet (HSI) Access Service refers to provision of the service over a line that does not also carry local exchange switched voice telephone service to the customer premises. Data-Only DSL may also be referred to in the industry as "Naked DSL."

#### Data Transmission (107 Type) Test Line

The term "Data Transmission (107 Type) Test Line" denotes an arrangement which provides for a connection to a signal source which provides test signals for one-way testing of data and voice transmission parameters.

#### **Decibel**

The term "Decibel" denotes a unit used to express relative difference in power, usually between acoustic or electric signals, equal to ten (10) times the common logarithm of the ratio of two signal powers.

#### Decibel Reference Noise C-Message Weighting

The term "Decibel Reference Noise C-Message Weighting" denotes noise power measurements with C-Message Weighting in decibels relative to a reference 1000 Hz tone of 90 dB below 1 milliwatt.

(C)

(Č)

# ACCESS SERVICE

### 2. <u>General Regulations</u> (Cont'd)

### 2.6 <u>Definitions (Cont'd)</u>

#### Decibel Reference Noise C-Message Referenced to O

The term "Decibel Reference Noise C-Message Referenced to O" denotes noise power in "Decibel Reference Noise C-Message Weighting" referred to or measured at a zero transmission level point.

### Detail Billing

The term "Detail Billing" denotes the listing of each message and/or rate element for which charges to a customer are due on a bill prepared by the Telephone Company.

### Digital Subscriber Line (DSL)

"Digital Subscriber Line (DSL)" is defined as the provision of broadband access service over local exchange facilities including, but not limited to, copper loops, hybrid copperfiber loops, fiber-to-the-curb, fiber-to-the-premises, or any other type of wireline facilities, including those using DSL, as well as fixed wireless technologies.

## Digital Subscriber Line (DSL) Access Service Connection Point

The term "Digital Subscriber Line (DSL) Access Service Connection Point" is a location designated by the Telephone Company that serves as an aggregation point for the collection of Telephone Company DSL traffic from multiple Digital Subscriber Line Access Multiplexers (DSLAMs) or comparable packet-mode data modem equipment.

#### Digital Switched 56 Service

A switched access optional feature available with Feature Group D Access, which provides for data transmission at up to 56 Kilobits per second.

#### Direct-Trunked Transport

The term "Direct-Trunked Transport" denotes transport from the serving wire center to the end office or from the serving wire center to the access tandem on circuits dedicated to the use of a single customer.

Transmittal No. 235

Issued: December 17, 2020

Effective: January 1, 2021

## 2. <u>General Regulations</u> (Cont'd)

2.6 <u>Definitions</u> (Cont'd)

### Directory Assistance (Interstate)

The term "Directory Assistance" denotes the provision of telephone numbers by a Telephone Company operator when the operator location is accessed by a customer by dialing NPA + 555-1212 or 555-1212.

### Directory Assistance Location (Interstate)

The term "Directory Assistance Location" denotes a Telephone Company office where telephone company equipment first receives the Directory Assistance call from the customer's end user and selects the first operator position to respond to the Directory Assistance call.

### Directory Number (DN)

Denotes a unique NPA-NXX-XXXX assigned to a subscriber of a Local Service Provider.

### <u>Downstream</u>

The term "Downstream" as used in the context of DSL is the transmission path from the Telephone Company's DSL Access Service Connection Point to the point of demarcation at the customer designated end user customer premises.

### Dual Tone Multifrequency Address Signaling

The term "Dual Tone Multifrequency Address Signaling" denotes a type of signaling that is an optional feature of Switched Access Feature Group A. It may be utilized when Feature Group A is being used in the terminating direction (from the point of termination with the customer to the local exchange end office). An office arranged for Dual Tone Multifrequency Signaling would expect to receive address signals from the customer in the form of Dual Tone Multifrequency signals.

#### Donor Switch

Denotes the original switch source of an NXX that has been designated as portable and from which a subscriber has moved their service, while retaining their Directory Number, to a different service provider's switch.

### Echo Control

The term "Echo Control" denotes the control of reflected signals in a telephone transmission path.

Transmittal No. 148

(C)

(M)

(M)

# ACCESS SERVICE

### 2. <u>General Regulations</u> (Cont'd)

### 2.6 <u>Definitions (Cont'd)</u>

#### Echo Path Loss

The term "Echo Path Loss" denotes the measure of reflected signal at a 4-wire point of interface without regard to the send and receive Transmission Level Point.

#### Echo Return Loss

The term "Echo Return Loss" denotes a frequency weighted measure of return loss over the middle of the voiceband (approximately 500 to 2500 Hz), where talker echo is most annoying.

#### Effective 2-Wire

The term "Effective 2-Wire" denotes a condition which permits the simultaneous transmission in both directions over a channel, but it is not possible to insure independent information transmission in both directions. Effective 2-wire channels may be terminated with 2-wire or 4-wire interfaces.

#### Effective 4-Wire

The term "Effective 4-Wire" denotes a condition which permits the simultaneous independent transmission of information in both directions over a channel. The method of implementing effective 4- wire transmission is at the discretion of the Telephone Company (physical, time domain, frequency-domain separation or echo cancellation techniques). Effective 4-wire channels may be terminated with a 2-wire interface at the customer's premises. However, when terminated 2-wire, simultaneous independent transmission cannot be supported because the two wire interface combines the transmission paths into a single path.

#### End Office

The term "End Office" denotes a local Telephone Company switching system where Telephone Exchange Service customer station loops are terminated for purposes of interconnection to each other and to trunks. This term includes Remote Switching Modules/Systems served by a Host Central Office in a different wire center.

#### End User

The term "End User" means any customer of an interstate or foreign telecommunications service that is not a carrier, except that a carrier other than a telephone company shall be deemed to be an "end user" when such carrier uses a telecommunications service for administrative purposes, and a person or entity that offers telecommunications service exclusively as a reseller shall be deemed to be an "end user" if all resale transmissions offered by such reseller originate on the premises of such reseller.

Certain material currently found on this page formerly appeared on 1st Revised Page 2-65.

Issued: March 8, 1999

### 2. <u>General Regulations</u> (Cont'd)

### 2.6 <u>Definitions</u> (Cont'd)

### Enhanced Service

The term "Enhanced Service", as defined in Part 64 of the F.C.C.'s Rules and Regulations, are services "...offered over common carrier transmission facilities used in interstate communications, which employ computer processing applications that act on the format, content, code, protocol or similar aspects of the subscriber's transmitted information; provide the subscriber additional, different, or restructured information; or involve subscriber interaction with stored information."

### Entrance Facility

The term "Entrance Facility" denotes a Switched Access Service dedicated Local Transport facility between the customer's serving wire center and the customer designated premises.

### Entry Switch

See First Point of Switching.

### Envelope Delay Distortion

The term "Envelope Delay Distortion" denotes a measure of the linearity of the phase versus frequency of a channel.

### Equal Level Echo Path Loss

The term "Equal Level Echo Path Loss" (ELEPL) denotes the measure of Echo Path Loss (EPL) at a 4-wire interface which is corrected by the difference between the send and receive Transmission Level Point (TLP). [ELEPL = EPL - TLP (send) + TLP (receive)].

### **Ethernet**

The term "Ethernet" denotes a high speed networking technology utilizing a packet-based Ethernet protocol. Ethernet enables broadband multimedia traffic (i.e., voice, data and video) to be carried over the same network.

(C)

### 2. <u>General Regulations</u> (Cont'd)

#### 2.6 <u>Definitions</u> (Cont'd)

#### Exchange

The term "Exchange" denotes a unit generally smaller than a local access and transport area, established by the Telephone Company for the administration of communications service in a specified area which usually embraces a city, town or village and its environs. It consists of one or more central offices together with the associated facilities used in furnishing communications service within that area. The exchange includes any Extended Area Service area that is an enlargement of a Telephone Company's exchange area to include nearby exchanges. One or more designated exchanges comprise a given local access and transport area.

#### Exit Message

The term "Exit Message" denotes an SS7 message sent to an end office by the Telephone Company's tandem switch to mark the Carrier Connect Time when the Telephone Company's tandem switch sends an Initial Address Message to an interexchange customer.

(M)

(M)

Material currently found on this page previously appeared on 1st Revised Page 2-67.

### 2. General Regulations (Cont'd)

### 2.6 Definitions (Cont'd)

### Expected Measured Loss

The term "Expected Measured Loss" denotes a calculated loss which specifies the end-to-end 1004-Hz loss on a terminated test connection between two readily accessible manual or remote test points. It is the sum of the inserted connection loss and test access loss including any test pads.

#### Extended Area Service

See Exchange.

#### Extended PVC

The term "Extended PVC" denotes the interconnection of a port on a telephone company's frame relay switch with a port on another interconnected telephone company's frame relay switch.

#### First Point of Switching

The term "First Point of Switching" denotes the first Telephone Company or centralized equal access provider location at which switching occurs on the terminating path of a call proceeding from the customer designated premises to the terminating end office and, at the same time, the last Telephone Company or centralized equal access provider location at which switching occurs on the originating path of a call proceeding from the originating path of a call proceeding from the originating end office to the customer designated premises.

#### Frame

The term "Frame" denotes a group of data bits in a specific format, which enables network equipment to recognize the meaning and purpose of the specific bits.

#### Frame Relay Access Connection (FRAC)

The Term "Frame Relay Access Connection (FRAC)" denotes the physical facility, including the associated port, between the end user's data terminal equipment and the Telephone Company's frame relay switch.

#### Frame Relay Access Customer Port

The term "Frame Relay Access Customer Port" denotes the physical location in the telephone company switching offices where the access customer's special access facility connects to the telephone company's Frame Relay Access Service network. It specifies how a frame relay switch sends and receives data from a frame relay access customer's network.



- 2. General Regulations (Cont'd)
  - 2.6 Definitions (Cont'd)

#### Frame Relay Access Service

The term "Frame Relay Access Service" denotes a medium-speed, connection-oriented packet-switched data service that allows for the interconnection of Local Area Networks or other compatible end user customer premises equipment for the purpose of connecting to an access customer's interstate network.

### Frame Relay End User Port

The term "Frame Relay End User Port" denotes the physical location in the telephone company switching office where the special access facility of the customer connects to the Frame Relay Access Service Network. It receives the data frame from the end user customer's Local Area Network or other compatible CPE devices and verifies that the end user connection and the corresponding access customer connection are valid before relaying the frame to the destination end point.

### Frame Relay Inter-network Connection (FRIC)

The term "Frame Relay Inter-network Connection (FRIC)" denotes the physical facility, including the associated port, between the access customer's frame relay network and the Telephone Company's frame relay switch.

### Frame Relay Inter-network Customer Port

The term "Frame Relay Inter-network Customer Port" denotes the physical location in the Telephone Company switching office where the access customer's Special Access facility connects to the Telephone Company's Frame Relay Access Service network. It specifies how a frame relay switch sends and receives data from a frame relay access customer's network.

#### Frequency Shift

The term "Frequency Shift" denotes the change in the frequency of a tone as it is transmitted over a channel.

#### Grandfathered

The term "Grandfathered" denotes Terminal Equipment, Multiline Terminating Systems and Protective Circuitry directly connected to the facilities utilized to provide services under the provisions of this tariff, and which are considered grandfathered under Part 68 of the F.C.C.'s Rules and Regulations.)

#### Host Central Office

The term "Host Central Office" denotes an electronic local Telephone Company End Office where Telephone Exchange Service customer station loops are terminated for purposes of interconnection to each other and to trunks. Additionally, this type of End Office contains the central call processing functions which service itself and its Remote Switching Modules/Systems.

Certain material formerly found on this page now appears on 1st Revised Page 2-69

6315 Seabrook Road, Seabrook, Maryland 20706

(Ņ)

 $(\mathbf{M})$ 

 $(\mathbf{M})$ 

# ACCESS SERVICE

### 2. <u>General Regulations</u> (Cont'd)

### 2.6 <u>Definitions (Cont'd)</u>

<u>Hub</u>

A wire center at which bridging or multiplexing functions are performed for customers served out of any wire center.

### Immediately Available Funds

The term "Immediately Available Funds" denotes a corporate or personal check drawn on a bank account and funds which are available for use by the receiving party on the same day on which they are received and include U.S. Federal Reserve bank wire transfers, U.S. Federal Reserve notes (paper cash), U.S. coins, U.S. Postal Money Orders and New York Certificates of Deposit.

#### Impedance Balance

The term "Impedance Balance" denotes the method of expressing Echo Return Loss and Singing Return Loss at a 4-wire interface whereby the gains and/or loss of the 4-wire portion of the transmission path, including the hybrid, are not included in the specification.

#### Impulse Noise

The term "Impulse Noise" denotes any momentary occurrence of the noise on a channel over a specified level threshold. It is evaluated by counting the number of occurrences which exceed the threshold.

### Individual Case Basis

The term "Individual Case Basis" denotes a condition in which the regulations, if applicable, rates and charges for an offering under the provisions of this tariff are developed based on the circumstances in each case.

#### Initial Address Message

The term "Initial Address Message" denotes an SS7 message sent in the forward direction to initiate trunk set up, reserve an outgoing trunk and process the information about that trunk along with other data relating to the routing and handling of the call to the next switch.

#### Inserted Connection Loss

The term "Inserted Connection Loss" denotes the 1004 Hz power difference (in dB) between the maximum power available at the originating end and the actual power reaching the terminating end through the inserted connection.

Certain material currently found on this page formerly appeared on Original Page 2-68.1.

Issued: December 1, 2003

### 2. <u>General Regulations</u> (Cont'd)

### 2.6 <u>Definitions (Cont'd)</u>

#### Installation and Repair Technician

The term "Installation and Repair Technician" denotes a Telephone Company employee who performs installation and/or repair work, including testing and trouble isolation, outside of the Telephone Company Central Office and generally at the customer designated premises.

#### Interexchange Carrier (IC) or Interexchange Common Carrier

The terms "Interexchange Carrier" (IC) or "Interexchange Common Carrier" denotes any individual, partnership, association, joint- stock company, trust, governmental entity or corporation engaged for hire in interstate or foreign communication by wire or radio, between two or more exchanges.

#### Intermediate Hub

A wire center at which bridging or multiplexing functions are performed only for customers served by that wire center and wire centers that subtend the hub, as specified in NATIONAL EXCHANGE CARRIER ASSOCIATION, INC. TARIFF F.C.C. NO. 4.

#### Intermodulation Distortion

The term "Intermodulation Distortion" denotes a measure of the nonlinearity of a channel. It is measured using four tones, and evaluating the ratios (in dB) of the transmitted composite four-tone signal power to the second-order products of the tones (R2), and the third-order products of the tones (R3).

#### Internet Protocol

Internet Protocol (IP) is designed for use in interconnected systems of packet-switched computer communication networks. The internet protocol provides for transmitting blocks of data called datagrams from sources to destinations, where sources and destinations are hosts identified by fixed length addresses. The internet protocol also provides for fragmentation and reassembly of long datagrams, if necessary, for transmission through "small packet" networks. Use of IP for transmission by services provided under this tariff must comport with technical standards recognized in Request for Comments (RFC) 791, Internet Protocol, Defense Advanced Research Projects Agency (DARPA) Internet Program Protocol Specification, September 1981 or successor technical references indicated in this tariff.

(M)

(N)

(Ņ)

Material previously found on this page currently appears on Original Page 2-70.1.

- 2. <u>General Regulations</u> (Cont'd)
  - 2.6 <u>Definitions (Cont'd)</u>

#### Internet Protocol (IP) Signaling

The term "Internet Protocol (IP) Signaling" denotes a packet data-oriented protocol used for communicating call signaling information.

### Interstate Communications

The term "Interstate Communications" denotes both interstate and foreign communications.

#### Intrastate Communications

The term "Intrastate Communications" denotes any communications within a state subject to oversight by a state regulatory commission as provided by the laws of the state involved.

### Inverse Multiplexing – ATM (IMA)

Inverse Multiplexing – ATM (IMA) is a specification defined by the ATM Forum that provides a way to combine an ATM cell stream over two or more circuits (i.e., DS1 lines), thus allowing an organization to lease just the bandwidth it needs. When more than DS1 capacity and less than DS3 capacity is required, IMA allows ordering bandwidth at higher than a DS1 1.544 Mbps level but lower than a DS3 44.736 Mbps level where Asynchronous Transfer Mode (ATM) service is available.

### Joint Tandem Switched Transport

The term "Joint Tandem Switched Transport" denotes the rate element assessible for the transmission of originating toll free minutes. The rate element includes both the transport between the end office and the tandem switch and the tandem switching. It does not include transport of traffic over dedicated transport facilities between the serving wire center and the tandem switching office.

### 2. <u>General Regulations</u> (Cont'd)

### 2.6 <u>Definitions</u> (Cont'd)

### Legal Holiday

The term "Legal Holiday" denotes days other than Saturday or Sunday for which the Telephone Company is normally closed. These include New Year's Day, Independence Day, Thanksgiving Day, Christmas Day and a day when Washington's Birthday, Memorial Day or Columbus Day is legally observed and other locally observed holidays when the Telephone Company is closed.

### Line Side Connection

The term "Line Side Connection" denotes a connection of a transmission path to the line side of a local exchange switching system.

### Local Access and Transport Area (LATA)

The term "Local Access and Transport Area" denotes a geographic area established for the provision and administration of communications service. It encompasses one or more designated exchanges, which are grouped to serve common social, economic and other purposes.

### Local Area Network

The term "Local Area Network" denotes a network permitting the interconnection and intercommunication of a group of computers.

### Local Number Portability (LNP)

The term "Local Number Portability (LNP)" denotes the ability of an end user of local exchange telecommunications service to retain an existing telephone number without impairment of quality, reliability, or convenience when switching from one local exchange telecommunications carrier to another.

### Location Routing Number (LRN)

The term "Location Routing Number (LRN)" denotes a unique NPA-NXX-XXXX that serves as a routing number associated with a central office switch that has subscribers that have transferred their telephone numbers from one local exchange telecommunications carrier to another.

Certain material formerly found on this page now appears on Original Page 2-71.1

(N)

(N)

(T)

(Ç)

(C)

## 2. <u>General Regulations</u> (Cont'd)

### 2.6 <u>Definitions</u> (Cont'd)

### Loss Deviation

The term "Loss Deviation" denotes the variation of the actual loss from the designed value.

### Major Fraction Thereof

The term "Major Fraction Thereof" denotes any period of time in excess of 1/2 of the stated amount of time. As an example, in considering a period of 24 hours, a major fraction thereof would be any period of time in excess of 12 hours exactly. Therefore, if a given service is interrupted for a period of thirty-six hours and fifteen minutes, the customer would be given a credit allowance for two twenty-four hour periods for a total of forty eight hours.

#### <u>Message</u>

The term "Message" denotes a "call" as defined preceding.

### Multi-Frequency (MF) Signaling

The term "Multi-Frequency (MF) Signaling" denotes an in-band signaling method in which call signaling information is transmitted between network switches using the same voiceband channel used for voice.

### <u>MultiMedia</u>

MulitMedia refers to data transport services that include data, text, audio, and visual content.

#### MultiMedia Virtual Circuit Channel (MM-VCC)

A "MultiMedia Virtual Circuit Channel (MM-VCC) is a pre-defined logical circuit used to route ATM cells carrying MultiMedia between two customer designated premises.

Transmittal No. 160

(N)

### 2. <u>General Regulations</u> (Cont'd)

### 2.6 <u>Definitions (Cont'd)</u>

### N-1 Carrier

The term "N-1 Carrier" denotes the telecommunications carrier, prior to the terminating carrier, responsible for querying an LNP database to determine the routing of a call for a number portable NXX code.

### Network Control Signaling

The term "Network Control Signaling" denotes the transmission of signals used in the telecommunications system which perform functions such as supervision (control, status, and charge signals), address signaling (e.g., dialing), calling and called number identifications, rate of flow, service selection error control and audible tone signals (call progress signals indicating re-order or busy conditions, alerting, coin denominations, coin collect and coin return tones) to control the operation of the telecommunications system.

## Nonpublished Number

A nonpublished number is a number omitted from both the published telephone directory and directory assistance records at the request of the customer. A nonpublished number is not available through directory assistance.

### Nonsynchronous Test Line

The term "Nonsynchronous Test Line" denotes an arrangement in step- by-step end offices which provides operational tests which are not as complete as those provided by the synchronous test lines, but can be made more rapidly.

### North American Numbering Plan

The term "North American Numbering Plan" denotes a three-digit area code (Numbering Plan Area - NPA) and a seven-digit telephone number made up of a three-digit Central Office prefix plus a four-digit station number.

### Off-hook

The term "Off-hook" denotes the active condition of Switched Access or a Telephone Exchange Service line.

### On-hook

The term "On-hook" denotes the idle condition of Switched Access or a Telephone Exchange Service line.

Certain material formerly found on this page now appears on 1st Revised Page 2-71.1.

(N) (Ŋ)

### 2. <u>General Regulations</u> (Cont'd)

### 2.6 <u>Definitions</u> (Cont'd)

### Open Circuit Test Line

The term "Open Circuit Test Line" denotes an arrangement in an end office which provides an ac open circuit termination of a trunk or line by means of an inductor of several Henries.

### Optical Carrier Channel

The term "Optical Carrier Channel" denotes the high speed optical communications path for transporting information utilizing a Synchronous Optical Channel platform. The channel is provided at transmission rates of 155.52 Mbps (OC3/STM-1), 622.08 Mbps (OC12/STM-4), 2.488 Gbps (OC48/STM-16) and 9.62 Gbps (OC192/STM-64).

#### Optical Carrier Rate (OC-N)

The term "Optical Carrier Rate" denotes the line rate being transmitted on an optical carrier channel. A SONET transmission rate is equivalent to "N" times the OC1 line rate of 51.84 Mbps.

#### **Optical Carrier Rate Concatenated**

The term "Optical Carrier Rate Concatenated" denotes the transmission of a combined signal formed by linking together multiple individual signals.

#### **Optical Line Termination**

The term "Optical Line Termination" denotes the network interface on the customer designated premises equipment that provides for an optical handoff.

#### **Originating Direction**

The term "Originating Direction" denotes the use of Access Service for the origination of calls from an End User Premises to a Customer's Premises.

#### Pay Telephone

The term "Pay Telephone" denotes a coin or coinless instrument provided in a public or semipublic place where Payphone Service Provider customers can originate telephonic communications and pay the applicable charges by (1) inserting coins into the equipment, or (2) using a credit card, or (3) third party billing the call or (4) calling collect.

### 2. <u>General Regulations</u> (Cont'd)

2.6 <u>Definitions</u> (Cont'd)

#### Payphone Service Provider

The term "Payphone Service Provider" denotes any entity that provides pay telephone service, which is the provision of public, semi-public or inmate pay telephone service.

#### Permanent Virtual Connection (PVC)

The term "PVC" denotes a software defined communications path between two port connections within the Frame Relay Access Service network.

#### Phase Jitter

The term "Phase Jitter" denotes the unwanted phase variations of a signal.

### Point of Termination

The term "Point of Termination" denotes the point of demarcation within a customer-designated premises at which the Telephone Company's responsibility for the provision of Access Service ends.

(M)

(M)

Material currently found on this page formerly appeared on 2nd Revised Page 2-73.

## 2. <u>General Regulations</u> (Cont'd)

2.6 <u>Definitions</u> (Cont'd)

### Prearranged Query

A Company will order LNP query service to perform queries that company will be responsible for performing prior to delivering any traffic to the incumbent local Telephone Company.

### **Premises**

The term "Premises" denotes a building or buildings on continuous property (except Railroad Right-of-Way, etc.) not separated by a public highway.

### Query Default

In LNP Query Service, a signaling message requesting the Local Routing Number (LRN) contained in the LNP Data Base for which a query has not yet been performed by the N-1 Carrier and where the N-1 carrier has not prearranged with the Telephone Company to have the queries performed on the N-1 carrier's behalf.

### Recipient Switch

Denotes any end office switch that serves Directory Numbers (DN) within a number portable NXX that is not originally assigned to the switch. Customers assigned a DN within indicated NXX that were working out of a switch other than the one originally designated are said to have ported their number to this recipient switch.

<u>Regional Service Management System/Number Portability Administration Center</u> Denotes the third party administered database which maintains the information on all ported numbers in the Telephone Company's region.

### Release Message

The term "Release Message" denotes an SS7 message sent in either direction to indicate that a specific circuit is being released.

### Remote Switching Modules/Systems

The term "Remote Switching Modules/Systems" denotes small, remotely controlled electronic end office switches which obtain their call processing capability from an electronic Host Central Office. The Remote Switching Modules/Systems cannot accommodate direct trunks.

(C)

### 2. <u>General Regulations</u> (Cont'd)

#### 2.6 <u>Definitions</u> (Cont'd)

#### Return Loss

The term "Return Loss" denotes a measure of the similarity between the two impedances at the junction of two transmission paths. The higher the return loss, the higher the similarity.

#### Registered Equipment

The term "Registered Equipment" denotes the customer's premises equipment which complies with and has been approved within the Registration Provisions of Part 68 of the F.C.C.'s Rules and Regulations.

#### Service Access Code

The term "Service Access Code" denotes a 3 digit code in the NPA format which is used as the first three digits of a 10 digit address and which is assigned for special network uses. Whereas NPA codes are normally used for identifying specific geographical areas, certain Service Access Codes have been allocated in the North American Numbering Plan to identify generic services or to provide access capability. Examples of Service Access Codes include the 800 and 900 codes.

#### Service Switching Point (SSP)

A Service Switching Point denotes an end office or tandem which, in addition to having SS7 and SP capabilities, is also equipped to query centralized data bases.

#### Serving Wire Center

The term "Serving Wire Center" denotes the wire center from which the customer designated premises would normally obtain dial tone from the Telephone Company.

#### Seven Digit Manual Test Line

The term "Seven Digit Manual Test Line" denotes an arrangement which allows the Customer to select balance, milliwatt and synchronous test lines by manually dialing a seven digit number over the associated access connection.

#### Shortage of Facilities or Equipment

The term "Shortage of Facilities or Equipment" denotes a condition which occurs when the Telephone Company does not have appropriate cable, switching capacity, bridging or, multiplexing equipment, etc., necessary to provide the Access Service requested by the customer.

#### Short Circuit Test Line

The term "Short Circuit Test Line" denotes an arrangement in an end office which provides for an ac short circuit termination of a trunk or line by means of a capacitor of at least four microfarads.

Certain material currently found on this page formerly appeared on 1st Revised Page 2-74.

6315 Seabrook Road, Seabrook, Maryland 20706

(M)

(M)

# 2. <u>General Regulations</u> (Cont'd)

### 2.6 <u>Definitions (Cont'd)</u>

### Signal-to-C-Notched Noise Ratio

The term "Signal-to-C-Notched Noise Ratio" denotes the ratio in dB of a test signal to the corresponding C-Notched Noise.

### Signaling Point (SP)

The term "Signaling Point (SP)" denotes an SS7 network interface element capable of originating and terminating SS7 trunk signaling messages.

Signaling Point of Interface (SPOI)

The term "Signaling Point of Interface (SPOI)" denotes the customer designated location where the SS7 signaling information is exchanged between the Telephone Company and the customer.

### Signaling System 7 (SS7)

The term "Signaling System 7 (SS7)" denotes the layered protocol used for standardized ommon channel signaling in the United States and Puerto Rico.

### Signal Transfer Point (STP)

The term "Signal Transfer Point (STP)" denotes a packet switch which provides access to the Telephone Company's SS7 network and performs SS7 message signal routing and screening.

### Signal Transfer Point (STP) Port

The term "Signal Transfer Point (STP) Port" denotes the point of termination and interconnection to the STP.

### Signaling Return Loss

The term "Signaling Return Loss" denotes the frequency weighted measure of return loss at the edges of the voiceband (200 to 500 Hz and 2500 to 3200 Hz), where singing (instability) problems are most likely to occur.

### Special Order

The term "Special Order" denotes an order for a Directory Assistance Service.

### Standard PVC

The term "Standard PVC" denotes the interconnection of ports on the same frame relay switch.

Certain material currently found on this page formerly appeared on 2nd Revised Page 2-75

(M)

(M)

### 2. <u>General Regulations</u> (Cont'd)

2.6 <u>Definitions (Cont'd)</u>

#### Study Area

The term "Study Area" denotes a geographic area within a state in which a Telephone Company operates. This geographic area normally does not cross state lines.

### Subtending End Office of an Access Tandem

The term "Subtending End Office of an Access Tandem" denotes an end office that has final trunk group routing through that tandem.

### Super Intermediate Hub

A wire center at which bridging or multiplexing functions are performed for Customers served by all wire centers in the LATA. A Super Intermediate Hub can be restricted to one or more designated NPAs within a LATA and/or to wire centers that are owned by the same telephone company as the hub.

### Symmetrical Digital Subscriber Line (SDSL)

The term "Symmetrical Digital Subscriber Line (SDSL)" denotes an access technology that allows high speed data to be sent over local exchange service facilities. SDSL supports the transmission of data signals at the same speed when receiving data (downstream rate) and transmitting data (upstream rate).

### Synchronous Digital Hierarchy (SDH)

Synchronous Digital Hierarchy (SDH) is a hierarchical set of digital transport structures standardized for synchronous data transmission over optical channel service.

#### Synchronous Optical Network (SONET)

The term "SONET" denotes a North American Standard for high speed synchronous optical channels having minimum transmission rates of 51.84 Mbps. The standard SONET optical carrier rate of 51.84 Mbps. is called OC1; the equivalent electrical signal rate is called STS-1. SONET standardizes higher transmission bit rates, "OCN", as exact multiples of OC1 (N X 51.84 Mbps.). For example, OC3 equals 3 X 51.84 Mbps.

#### Synchronous Test Line

The term "Synchronous Test Line" denotes an arrangement in an end office which performs marginal operational tests of supervisory and ring-tripping functions.

Synchronous Transfer Module (STM)

The term "Synchronous Transfer Module" refers to a synchronous digital hierarchy standard for fiber optic transmission. STM is the international standard equivalent of SONET.

Certain material previously found on this page now appears on 2nd Revised Page 2-77.1

Transmittal No. 225

(N)

(N)

(N)

(N)

### 2. <u>General Regulations</u> (Cont'd)

#### 2.6 <u>Definitions (Cont'd)</u>

#### Synchronous Transport Signal (STS)

The term "Synchronous Transport Signal" denotes a 51.84 Mbps. electrical signal used within the SONET optical carrier network. The signal consists of the information content and the overhead used by SONET. The overhead is used for controlling, framing and maintaining the STS signal so it can be directly connected to other SONET carrier channels. STS signals are in exact multiples of 51.84 Mbps. (STS-1 is 51.84 Mbps., STS-3 is 155.52 Mbps., etc.).

### Tandem Switched Transport

The term "Tandem Switched Transport" denotes transport from the serving wire center to the end office, or from the tandem to the end office, that is switched at a tandem.

### Terminating Direction

The term "Terminating Direction" denotes the use of Access Service for the completion of calls from a Customer's premises to an End User Premises.

### Terminus Hub

A wire center at which bridging or multiplexing functions are performed only for Customers served directly by the same wire center.

#### Throughput

The term "Throughput" denotes the number of data bits successfully transferred in one direction per unit of time.

#### Toll Free Database Access Service

Toll Free Database Access Service is a generic term for database access services associated with toll free numbers, which include 800, 888, 877, 866, 855, 844, 833 and 822.

### Toll VoIP PSTN Traffic

The term "Toll VoIP-PSTN Traffic" denotes a customer's interexchange voice traffic exchanged with the Telephone Company in Time Division Multiplexing format over PSTN facilities, which originates and/or terminates in Internet Protocol (IP) format. "Toll VoIP-PSTN Traffic" originates and/or terminates in IP format when it originates from and/or terminates to an end user customer of a service that requires IP-compatible customer premises equipment.

Certain material found on this page previously appeared on 4th Revised Page 2-59.

(T)(M) (T) (M)

(M)

(M)

## ACCESS SERVICE

### 2. <u>General Regulations</u> (Cont'd)

#### 2.6 <u>Definitions</u> (Cont'd)

Transmission Measuring (105 Type) Test Line/Responder

The term "Transmission Measuring (105 Type) Test Line/Responder" denotes an arrangement in an end office which provides far-end access to a responder and permits two-way loss and noise measurements to be made on trunks from a near end office.

#### Transmission Path

The term "Transmission Path" denotes an electrical path capable of transmitting signals within the range of the service offering, e.g., a voice grade transmission path is capable of transmitting voice frequencies within the approximate range of 300 to 3000 Hz. A transmission path is comprised of physical or derived facilities consisting of any form or configuration of plant typically used in the telecommunications industry.

#### <u>Trunk</u>

The term "Trunk" denotes a communications path connecting two switching systems in a network, used in the establishment of an end-to-end connection.

#### Trunk Group

The term "Trunk Group" denotes a set of trunks which are traffic engineered as a unit for the establishment of connections between switching systems in which all of the communications paths are interchangeable.

#### Trunk Side Connection

The term "Trunk Side Connection" denotes the connection of a transmission path to the trunk side of a local exchange switching system.

#### Two-Wire to Four-Wire Conversion

The term "Two-Wire to Four-Wire Conversion" denotes an arrangement which converts a four-wire transmission path to a two-wire transmission path to allow a four-wire facility to terminate in a two-wire entity (e.g., a central office switch).

#### Unlisted Number

An unlisted number is a listing omitted from the published telephone directory at the request of the customer. A number that is unlisted rather than nonpublished remains available for directory assistance.

#### **Upstream**

The term "Upstream" as used in the context of DSL Access Service is the transmission path from the point of demarcation at the customer designated end user premises to the DSL Access Service Connection Point.

Certain material found on this page previously appeared on 2nd Revised Page 2-77.1.

(D)

## ACCESS SERVICE

### 2. <u>General Regulations</u> (Cont'd)

2.6 <u>Definitions</u> (Cont'd)

#### V and H Coordinates Method

The term "V and H Coordinates Method" denotes a method of computing airline miles between two points by utilizing an established formula which is based on the vertical and horizontal coordinates of the two points.

#### Voice-Data DSL Access Service

The term "Voice-Data" when used in the context of Asymmetrical Digital Subscriber Line (ADSL) Access Service, Symmetrical Digital Subscriber Line (SDSL) Access Service or High Speed Internet (HSI) Access Service refers to provision of the service over a line that also carries local exchange switched voice service to the customer premises.

#### WATS Serving Office

The term "WATS Serving Office" denotes a Telephone Company designated serving wire center where switching, screening and/or recording functions are performed in connection with the closed-end of WATS or WATS-type services.

#### Wireless Switching Center

The term "Wireless Switching Center" (WSC) denotes a Wireless Service Provider (WSP) switching system that is used to terminate wireless stations for purposes of interconnection to each other and to trunks interfacing with the public switched network.

#### Wire Center

The term "Wire Center" denotes a building in which one or more central offices, used for the provision of Telephone Exchange Services, are located.

# 3. <u>Federal Universal Service Charge, ISDN Line Ports, DS1 Line Port and Consumer Broadband-Only Loop Charge</u> (Cont'd)

Carriers providing services under this tariff section.

Carrier	Federal Universal Service Charge Billed Pursuant to this Tariff Section 3.9	ISDN Line Ports Billed Pursuant to this Tariff Section 3.10	DS1 Line Ports Billed Pursuant to this Tariff. Section 3.11	Consumer Broadband- Only Loop Charge
Knology of the Valley, Inc. (Georgia)	х	Х		
Heartland Telecommunications of Iowa d/b/a Premier Communications	Х	Х	х	
Winnebago Cooperative Telecom Association-LB	Х	Х	х	
Alternative Connect America Model Carriers (See Section 17., Page 17- 2462)	Х	Х	х	Х
Knology Total Communications, Inc.	Х	Х	х	
Valley Telephone Co., Inc. (Georgia)	Х	Х	Х	
Matanuska Telecom Association, Inc.	Х	х	х	
Union Telephone Company (WY)	Х			

(T)

Issuing carriers for this tariff not listed above bill the Federal Universal Service Charge and provide ISDN Line Ports and DS1 Line Ports pursuant to Sections 3.9, 3.10 and 3.11, respectively, of National Exchange Carrier Association (NECA) Tariff F.C.C. No. 5.

3. <u>Federal Universal Service Charge, ISDN Line Ports, DS1 Line Port and Consumer Broadband-</u>(T) <u>Only Loop Charge</u> (Cont'd) (T)

3. <u>Federal Universal Service Charge, ISDN Line Ports, DS1 Line Port and Consumer Broadband-</u>(T) <u>Only Loop Charge</u> (Cont'd) (T)

(T) (T)

# ACCESS SERVICE

3. <u>Federal Universal Service Charge, ISDN Line Ports, DS1 Line Port and Consumer Broadband-</u> <u>Only Loop Charge</u> (Cont'd)

(T) (T)

# ACCESS SERVICE

3. <u>Federal Universal Service Charge, ISDN Line Ports, DS1 Line Port and Consumer Broadband-</u> <u>Only Loop Charge</u> (Cont'd)

3. <u>Federal Universal Service Charge, ISDN Line Ports, DS1 Line Port and Consumer Broadband-</u>(T) <u>Only Loop Charge</u> (Cont'd) (T)

Transmittal No. 204

President 7852 Walker Drive, Greenbelt, Maryland 20770

3. <u>Federal Universal Service Charge, ISDN Line Ports, DS1 Line Port and Consumer Broadband-</u>(T) <u>Only Loop Charge</u> (Cont'd) (T)

(T) (T)

# ACCESS SERVICE

3. <u>Federal Universal Service Charge, ISDN Line Ports, DS1 Line Port and Consumer Broadband-</u> <u>Only Loop Charge</u> (Cont'd)

Transmittal No. 204

President 7852 Walker Drive, Greenbelt, Maryland 20770

3. <u>Federal Universal Service Charge, ISDN Line Ports, DS1 Line Port and Consumer Broadband-</u>(T) <u>Only Loop Charge</u> (Cont'd) (T)

Transmittal No. 204

President 7852 Walker Drive, Greenbelt, Maryland 20770

3. <u>Federal Universal Service Charge, ISDN Line Ports, DS1 Line Port and Consumer Broadband-</u>(T) <u>Only Loop Charge</u> (Cont'd) (T)

3. <u>Federal Universal Service Charge, ISDN Line Ports, DS1 Line Port and Consumer Broadband-</u>(T) <u>Only Loop Charge</u> (Cont'd) (T)

3. <u>Federal Universal Service Charge, ISDN Line Ports, DS1 Line Port and Consumer Broadband-</u>(T) <u>Only Loop Charge</u> (Cont'd) (T)

3. <u>Federal Universal Service Charge, ISDN Line Ports, DS1 Line Port and Consumer Broadband-</u>(T) <u>Only Loop Charge</u> (Cont'd) (T)

Transmittal No. 204

President 7852 Walker Drive, Greenbelt, Maryland 20770

3. <u>Federal Universal Service Charge, ISDN Line Ports, DS1 Line Port and Consumer Broadband-</u>(T) <u>Only Loop Charge</u> (Cont'd)
(T)

3. <u>Federal Universal Service Charge, ISDN Line Ports, DS1 Line Port and Consumer Broadband-</u>(T) <u>Only Loop Charge</u> (Cont'd) (T)

Transmittal No. 204

President 7852 Walker Drive, Greenbelt, Maryland 20770

3. <u>Federal Universal Service Charge, ISDN Line Ports, DS1 Line Port and Consumer Broadband-</u>(T) <u>Only Loop Charge</u> (Cont'd) (T)

3. <u>Federal Universal Service Charge, ISDN Line Ports, DS1 Line Port and Consumer Broadband-</u>(T) <u>Only Loop Charge</u> (Cont'd) (T)

3. <u>Federal Universal Service Charge, ISDN Line Ports, DS1 Line Port and Consumer Broadband-</u>(T) <u>Only Loop Charge</u> (Cont'd) (T)

3. <u>Federal Universal Service Charge, ISDN Line Ports, DS1 Line Port and Consumer Broadband-</u>(T) <u>Only Loop Charge</u> (Cont'd) (T)

Transmittal No. 204

President 7852 Walker Drive, Greenbelt, Maryland 20770

(T) (T)

# ACCESS SERVICE

3. <u>Federal Universal Service Charge, ISDN Line Ports, DS1 Line Port and Consumer Broadband-</u> <u>Only Loop Charge</u> (Cont'd)

3. <u>Federal Universal Service Charge, ISDN Line Ports, DS1 Line Port and Consumer Broadband-</u>(T) <u>Only Loop Charge</u> (Cont'd) (T)

3. <u>Federal Universal Service Charge, ISDN Line Ports, DS1 Line Port and Consumer Broadband-</u>(T) <u>Only Loop Charge</u> (Cont'd) (T)

3. <u>Federal Universal Service Charge, ISDN Line Ports, DS1 Line Port and Consumer Broadband-</u>(T) <u>Only Loop Charge</u> (Cont'd) (T)

3. <u>Federal Universal Service Charge, ISDN Line Ports, DS1 Line Port and Consumer Broadband-</u>(T) <u>Only Loop Charge</u> (Cont'd) (T)

#### Federal Universal Service Charge, ISDN Line Ports, DS1 Line Port and Consumer Broadband-3. Only Loop Charge (Cont'd)

#### 3.9 Federal Universal Service Charge

The Federal Universal Service Charge (FUSC) recovers the Telephone Company's contribution to various federal universal service funds. Except as specified below, the Telephone Company will apply a surcharge factor each month to the billed charges for interstate access services provided to end users from this Tariff.

#### 3.9.1 Applicability of FUSC Charges under this Tariff

The FUSC as set forth in Section 17.1, following, will be billed by only those Issuing Carriers contributing to the universal service funds and who bill common line charges based on rates, terms and conditions in this Tariff. For purposes of application of FUSC charges under this Tariff, end users shall include wholesale purchasers of Public Packet Data Network Services under Section 16 of this Tariff. FUSC charges will not apply to any billed charges for an end user when the interstate access service provided to the end user qualifies under the federal universal service guidelines for Lifeline Support. FUSC will not apply to billed charges for ADSL Access Service Lines, SDSL Access Service Lines, Consumer Broadband-Only Loops, ATM-CRS DSL Virtual Circuit Channels, ATM-CRS Multimedia Virtual Circuit Channels, ETS MultiMedia Virtual Circuit Channels and ETS Low Bit Rate Virtual Circuit Channels used as inputs to a wireline Broadband Internet Access Service pursuant to the Federal Communications Commission's Order in WC Docket No. 17-206, adopted June 7, 2018 and released June 8, 2018 (FCC 18-75). FUSC charges will not apply to any (C) Interstate Common Line, Interstate Special Access or Public Packet Data Network Services purchased by customers who resell these services to end users as part of an interstate telecommunications service and are thereby required to contribute to the various federal universal service funds. In case of a dispute regarding whether the customer is reselling services and contributing to the various federal universal service funds, the Telephone Company may request a signed certification to that effect from the customer.

#### 3.9.2 **Rate Application**

The Telephone Company will bill FUSC as described below. The FUSC Surcharge Factor and the Multiline Business End User Common Line (MLB EUCL) FUSC Surcharge Factor are set forth in Section 17.1, following.

(A) FUSC Surcharge Factor

> Except as specified in Section 3.9.1, above, and in (B) below and unless (C) otherwise indicated in the respective issuing carrier's rate section in this Tariff, all recurring and nonrecurring interstate charges billed by the Telephone Company to end users under this Tariff will be subject to FUSC charges based on application of the FUSC Surcharge Percentage Factor as set forth in Section 17.1, following. (D)

#### Transmittal No. 219

Effective: November 1, 2018

(D)

(C)

- 3. <u>Federal Universal Service Charge, ISDN Line Ports, DS1 Line Port and Consumer Broadband-Only Loop Charge</u> (Cont'd)
  - 3.9 <u>Federal Universal Service Charge</u> (Cont'd)
    - 3.9.2 Rate Application (Cont'd)
      - (B) <u>MLB EUCL FUSC Surcharge Factor</u>

In lieu of applying the FUSC Surcharge Factor specified in (A), above, against MLB EUCL charges, where indicated in the respective issuing carrier's rate section in Section 17.1, following, the MLB EUCL FUSC Surcharge Factor will apply as described below:

- (1) For non-Centrex MLB EUCL customers, including Payphone Service Providers (PSPs) who purchase local exchange service lines for their own administrative purposes, the Telephone Company will multiply the MLB EUCL FUSC Surcharge Factor against the end user's billed MLB EUCL charges, except as provided in (a) below.
  - (a) For local exchange service lines purchased by a PSP that are used in the provisioning of payphone service to the PSP's customers, the Telephone Company will multiply the FUSC Surcharge Factor, described in (A) above, against the PSP's billed MLB EUCL charges.
- (2) For Centrex MLB EUCL customers, the Telephone Company will multiply the MLB EUCL FUSC Surcharge Factor against one ninth of the end user's billed MLB EUCL charges.

The Telephone Company will also apply the FUSC Surcharge Factor as described in (A) above to all other interstate access services provided to MLB EUCL customers.

(3) The MLB EUCL Surcharge Factor as set forth in Section 17.1, following, for the TDS Telecom Companies will be calculated as described below (see Section 17.1 Common Line Rates and Charges – Alternative Connect America Model Carriers).

The MLB EUCL Surcharge Factor is a ratio to be applied to the FUSC Surcharge Percentage Factor at 17.1.2(A). That is, the MLB EUCL Surcharge Factor equals the MLB EUCL ratio percentage multiplied by the FUSC Surcharge Percentage Factor.

Transmittal No. 219

(N)

(N)

### 3. <u>Federal Universal Service Charge, ISDN Line Ports, DS1 Line Port and Consumer Broadband-</u>(T) <u>Only Loop Charge</u> (Cont'd) (T)

### 3.10 <u>ISDN Line Ports</u> (1)

When an end user is provided Integrated Services Digital Network (ISDN) Basic Rate Interface (BRI) and/or ISDN Primary Rate Interface (PRI) local exchange service by the Telephone Company under the general or local exchange tariff, ISDN Line Port rates apply. ISDN Line Port rates recover the costs of ISDN line ports to the extent these costs exceed the cost of a line port used for basic, analog service.

When an end user temporarily suspends its local exchange service that is associated with ISDN BRI and/or ISDN PRI, one-half of the ISDN Line Port rate per month will be temporarily suspended for the time period the local exchange service is suspended.

3.10.1 <u>Rate Application</u>

Rates for ISDN Line Ports are set forth in Section 17.1.4, following.

The monthly rate applies to each ISDN service arrangement ordered from the Telephone Company's general or local exchange tariff, as described below.

- The ISDN BRI Line Port rate applies to each ISDN BRI arrangement.
- The ISDN PRI Line Port rate applies to each ISDN PRI arrangement.

### 3.11 DS1 Line Port

When an end user is provided a DS1 (1.544 Mbps)local exchange service by the Telephone Company under the general and/or local exchange tariff(s), and where the end user provides the terminating channelization equipment, a DS1 Line Port rate will apply. The DS1 Line Port rate recovers the line port costs of the DS1 channel service to the extent these costs exceed the cost of a line port used for basic, analog service.

When an end user temporarily suspends its local exchange service that is associated with DS1 channel service, one-half of the DS1 Line Port rate per month will be temporarily suspended for the time period the local exchange service is suspended.

### 3.11.1 Rate Application

The DS1 Line Port rate is set forth in Section 17.1.5, following. This monthly rate applies to each DS1 (1.544 Mbps) channel service ordered from the Telephone Company's general and/or local exchange tariff, where the end user provides the terminating channelization equipment.

(x) The regulations, terms and conditions for BRI and PRI End User Port Charges formerly appeared on Page 4-7 at Section 4.6.8.

3.		al Universal Service Charge, ISDN Line Ports, DS1 Line Port and Consumer Broadband- Loop Charge (Cont'd)	
	3.12	Consumer Broadband-Only Loop Charge	
		The Consumer Broadband-Only Loop (CBOL) Charge recovers the Telephone Company's loop-related costs when a Consumer Broadband-Only Loop Service is provided by the Telephone Company without voice telephone service.	
		3.12.1 <u>Rate Application</u>	
		The monthly CBOL Charge rate applies to each data-only broadband access transmission service line ordered by the customer.	
		Rates for CBOL Charges are set forth in Section 17.1, following.	 (N)

(C)

 $(\mathbf{C})$ 

# ACCESS SERVICE

### 4. End User Access Service

The Telephone Company will provide End User Access Service (End User Access) to end users who obtain local exchange service from the Telephone Company under its general and/or local exchange tariffs.

#### 4.1 <u>General Description</u>

End User Access provides for the use of an End User Common Line (EUCL).

### 4.2 <u>Limitations</u>

(A) <u>Exclusions</u>

Telephone number detail billing, directory listings and intercept arrangements are not included with End User Access.

### (B) Lifeline Support

Pursuant to Part 54, Subpart E – Universal Service Support for Low-Income Consumers of the FCC's rules, the federal Lifeline program is designed to provide a discount on monthly end user access charges when a qualified low income residential subscriber obtains a Lifeline-supported service from the Telephone Company. When the Telephone Company seeks Lifeline reimbursement for an eligible voice telephony service provided to a qualified low-income residential subscriber as either: 1) a standalone local exchange service line or 2) a local exchange service line bundled with a broadband Internet access service, the Telephone Company will waive the End User Common Line Residence rate set forth in Section 17, following.

### 4.3 <u>Undertaking of the Telephone Company</u>

The Telephone Company will provide End User Access at rates and charges as set forth in 17.1.2 as follows:

- Use of an EUCL for interstate Access Services provided under this tariff. Such use will be provided when the end user obtains local exchange service.
- The Telephone Company will be responsible for contacts and arrangements with customers for the billing of End User Access charges.

Transmittal No. 215

Issued: June 18, 2018

### 4. <u>End User Access Service</u> (Cont'd)

#### 4.4 <u>Obligations of Radio Common Carriers</u>

When the end user is a Radio Common Carrier (RCC) or provider of paging service, such end users shall designate whether the local exchange service they are provided by the Telephone Company is used as an access line for RCC or paging services, or used as an administrative line.

### 4.5 Payment Arrangements and Credit Allowances

#### 4.5.1 <u>Minimum Period</u>

The minimum period for which EUCL End User Access is provided to an end user and for which charges are applicable is the same as that in the general and/or local exchange tariffs for the associated local exchange service.

### 4.5.2 <u>Cancellation of Orders</u>

End User Access is cancelled when the order for the associated local telephone exchange service is cancelled. No cancellation charges apply.

### 4.5.3 Changes to Orders

When changes are made to orders for the local exchange service associated with End User Access, any necessary changes will be made for End User Access. No charges will apply.

### 4.5.4 <u>Allowance for Interruptions</u>

When there is an interruption to an EUCL, requested End User Access credit allowances for interruptions will be provided as set forth for credit allowance for interruptions in 2.4.4 preceding.

### 4.5.5 <u>Temporary Suspension of Service</u>

When an end user temporarily suspends its local exchange service which is associated with EUCL, one-half of the EUCL per month charge will be temporarily suspended for the time period the local exchange service is suspended.

### 4.5.6 Proration of Charges

When an end user discontinues the local exchange service which is associated with EUCL, terms and conditions for proration of charges are the same as set forth in the general and/or local exchange tariffs for the associated local exchange service.

(N)

 $(\mathbf{C})$ 

(Ċ)

# ACCESS SERVICE

#### 4. <u>End User Access Service</u> (Cont'd)

#### 4.6 <u>Rate Regulations</u>

4.6.1 Who Is Billed

EUCL per month charges will be billed to the end user of the associated Local Exchange Service.

#### 4.6.2 Multiparty Service

The EUCL charge for each multiparty subscriber shall be assessed as if the subscriber had subscribed to single-party service.

4.6.3 <u>Pay Telephone Service</u>

The EUCL-Multiline Business rate will be assessed when a Payphone Service Provider obtains an exchange service line for the purposes of offering pay telephone service.

#### 4.6.4 <u>Business Services</u>

#### (A) <u>Single Line Service</u>

When an end user is provided a single local business exchange service in a state, multiparty and centrex services included, and when the local (C) business exchange service is provided under the general and/or local exchange or centrex service tariffs, the EUCL Single Line Business -Individual line or trunk rate as set forth in 17.1.2(B) following, applies to each such business individual line or trunk. In the case of multiparty service, each party is deemed to be a user of an EUCL. (T)

- 4. <u>End User Access Service</u> (Cont'd)
  - 4.6 <u>Rate Regulations</u> (Cont'd)
    - 4.6.4 <u>Business Services</u> (Cont'd)
      - (B) <u>Multiline Service</u>

When an end user is provided more than one local business exchange service in a state by the same Telephone Company, pay telephone, multiparty and centrex services included, and when the local exchange service is provided under the general and/or local exchange or centrex service tariffs, the EUCL-Multiline Business - Individual line or trunk rate as set forth in 17.1.2(C) following, applies to each such Multiline Business individual line or trunk. In the case of multiparty service, each party is deemed to be a user of an EUCL. (T)

Issued: January 15, 1997

Effective: April 15, 1997

- 4. <u>End User Access Service</u> (Cont'd)
  - 4.6 <u>Rate Regulations</u> (Cont'd)
    - 4.6.4 <u>Business Services</u> (Cont'd)
      - (C) <u>Centrex CO and Centrex CO-like Services</u>

Business or residence single line or multiline usage for Centrex CO and Centrex CO-like services is determined as set forth in 4.6.4 (A) and (B) preceding. Centrex CO or CO-like service provided to a college, university or school may serve both the college, university or school offices and the student or faculty dormitory (residential) quarters. When provided to residential quarters, the residential portion of the service is commonly known as dormitory service. Residential charges will apply to lines to the student or faculty dormitory (residential) quarters as set forth in 17.1.2(A) following. Business charges for lines to the university, college or school offices will apply as set forth in 17.1.2(C) following. Charges shall be based on the number of residence and business lines reported to the Telephone Company by the end user.

#### 4. <u>End User Access Service</u> (Cont'd)

- 4.6 <u>Rate Regulations</u> (Cont'd)
  - 4.6.5 Radio Common Carriers

For each local exchange service used only as a path for the transmission of Radio Common Carrier (RCC) traffic between the Telephone Company serving wire center and the RCC's radio equipment, End User Access Charges do not apply. (T) End User Access Charges will apply to the Radio Common Carrier's local exchange service used for administrative purposes. This shall also include those Radio Common Carriers providing maritime service under Part 80 of the FCC (x) Rules and Regulations. (x)

A Radio Common Carrier is described as a common carrier engaged in the provision of Public Mobile Service, as defined in Part 22 of the FCC Rules and (x) Regulations which is not also in the business of providing landline local exchange telephone service.

4.6.6 <u>Remote Call Forwarding</u>

For each local exchange service provided as Remote Call Forwarding (RCF) residential or business service, under the general and/or local exchange service tariffs, End User Access Charges do not apply.

(T)

(x) Filed under authority of Special Permission No. 93-598 of the Federal Communications Commission.

- 4. <u>End User Access Service</u> (Cont'd)
  - 4.6 <u>Rate Regulations</u> (Cont'd)
    - 4.6.7 <u>Residence Services</u>
      - (A) <u>Single Line and Multiline Service</u>

When an end user is provided local residence exchange service(s) in a state, multiparty and Centrex services included, and when the local residence exchange or centrex service is provided under the general and/or local exchange or Centrex service tariffs, the EUCL Residence - Individual line or trunk rate as set forth in 17.1.2(A) following, applies to each such local residence exchange trunk. In the case of multiparty service each party is deemed to be a user of an EUCL.

4.6.8 Integrated Services Digital Network (ISDN) Services

(A) ISDN Basic Rate Interface (BRI)

When an end user is provided residence or business local exchange service under any general and/or local exchange service tariff(s) using an Integrated Services Digital Network (ISDN) Basic Rate Interface (BRI) arrangement, one (1) EUCL Residence -Individual line or trunk charge as set forth in Section 17.1.2(A), following, or, one (1) EUCL Single Line Business – Individual line or trunk charge as set forth in Section 17.1.2(B), following, applies to each ISDN BRI arrangement.

(M) The regulations, terms and conditions for BRI and PRI End User Port Charges formerly on this page now appear on Page 3-26 at Section 3.10.1.

Transmittal No. 109

Effective: September 23, 2005

(M) (N)

(N)

 $(\mathbf{M})$ 

(N)

(x)

(N) (x)

# ACCESS SERVICE

- 4. <u>End User Access Service</u> (Cont'd)
  - 4.6 <u>Rate Regulations</u> (Cont'd)

### 4.6.8 <u>Integrated Services Digital Network (ISDN) Services</u> (Cont'd)

(A) ISDN Basic Rate Interface (PRI)

When an end user is provided residence or business local exchange service under any general and/or local exchange service tariff(s) using an Integrated Services Digital Network (ISDN) Primary Rate Interface (PRI) arrangement, five (5) EUCL - Multiline Business Individual line or trunk charges as set forth in Section 17.1.2(C), following, apply to each ISDN PRI arrangement.

### 4.6.9 DS1 Channel Service

When an end user is provided local exchange service under any general and/or local exchange tariff(s) using a DS1 (1.544 Mbps) channel service where the customer provides the terminating channelization equipment, five(5) EUCL - Multiline Business Individual line or trunk charges as set forth in Section 17.1.2 (C), following, apply to each DS1 channel service.

(x) Filed pursuant to the Federal Communications Commission's Order Granting Petition for Rulemaking, Notice of Proposed Rulemaking, and Order Granting Interim Partial Waiver, WC Docket No. 04-259, RM-10603, released July 19, 2004. National Exchange Carrier Association Petition to Amend Section 69.104 of the Commission's Rules. Granted on an interim basis, the above mentioned waiver expires at such time as the Commission resolves the issues raised in the Notice of Proposed Rulemaking

Transmittal No. 109

Issued: September 8, 2005

Effective: September 23, 2005

(C)

 $\begin{pmatrix} x \\ x \end{pmatrix}$ 

# ACCESS SERVICE

#### 5. <u>Access Ordering</u>

#### 5.1 <u>General</u>

This section sets forth the regulations and order related charges for services set forth in other sections of this tariff. Order related charges are in addition to other applicable charges for the services provided.

An Access Order is an order to provide the customer with Switched and Special Access and Public Packet Data Network or Access Related Service or to provide changes to existing services.

The regulations, rates and charges for special construction are set forth in NATIONAL EXCHANGE CARRIER ASSOCIATION, INC. TARIFF F.C.C. NO. 3 and are in addition to the regulations, rates and charges specified in this section.

A customer may order any number of services of the same type and between the same premises on a single Access Order. All details for services for a particular order must be identical except for those for multipoint service.

The customer shall provide to the Telephone Company the order information required in 5.2 following, and in addition the customer must also provide:

- Customer name and premises address(es).
- Billing name and address (when different from customer name and address).
- Customer contact name(s) and telephone number(s) for the following provisioning activities: order negotiation, order confirmation, interactive design, installation and billing.

(x) Filed under authority of Special Permission No. 93-598 of the Federal Communications Commission.

Effective: March 1, 1997

### 5. <u>Access Ordering</u> (Cont'd)

- 5.1 <u>General</u> (Cont'd)
  - 5.1.1 Service Installation

The Telephone Company will provide the Access Service in accordance with the customer's requested service date, subject to the constraints established by the Telephone Company schedule of applicable service dates.

The Telephone Company shall make available to all customers, upon request, a schedule of applicable service intervals for Switched Access, Special Access and Public Packet Data Network Services. The schedule shall specify the applicable service interval for services and the quantities of services that can be provided by a requested service date. Any associated material will be provided upon request and within a reasonable period of time.

The Telephone Company will not accept orders for service dates which exceed the applicable service date by more than six months.

Access Services will be installed during Telephone Company business days. If a customer requests that installation be done outside of scheduled work hours, and the Telephone Company agrees to this request, the customer will be subject to applicable Additional Labor Charges as set forth in 17.4.3(A) following.

#### 5. <u>Access Ordering</u> (Cont'd)

#### 5.1 <u>General</u> (Cont'd)

#### 5.1.2 Expedited Orders

When placing an Access Order, a customer may request a service date that is prior to the applicable service date. Additionally, a customer may also request an earlier service date on a pending Access Order. In this case, an Access Order modification as set forth in 5.4 following would be required. If the Telephone Company determines that the service can be provided on the requested date and that additional labor cost or extraordinary costs are required to meet the requested service date, the customer will be notified and will be provided with an estimate of the additional charges involved. Charges will be billed at actual cost, not to exceed 10 percent over estimated charges. Such additional charges will be determined and billed to the customer as explained following.

To calculate the additional labor charges, the Telephone Company will, upon authorization from the customer to incur the additional labor charges, keep track of the additional labor hours used to meet the request of the customer and will bill the customer at the applicable Additional Labor charges as set forth in 17.4.3(A) following.

To develop, determine and bill the customer the extraordinary costs which may be involved, the Special Construction terms and conditions as set forth in NATIONAL EXCHANGE CARRIER ASSOCIATION, INC. TARIFF F.C.C. NO. 3 will be used by the Telephone Company. Authorization to incur the costs and to bill the customer will be in accordance with the terms and conditions of NATIONAL EXCHANGE CARRIER ASSOCIATION, INC. TARIFF F.C.C. NO. 3.

When the request for expediting occurs subsequent to the issuance of the Access Order, a Service Date Change Charge as set forth in 17.4.1(B) following also applies.

(x) Filed under authority of Special Permission No. 93-598 of the Federal Communications Commission.

(T)

(x) (x)

 $(\mathbf{x})$  $(\mathbf{x})$ 

- 5. <u>Access Ordering</u> (Cont'd)
  - 5.1 <u>General (Cont'd)</u>
  - 5.1.3 Selection of Facilities for Access Orders

The option to request a specific transmission path or channel is only provided for High Capacity Facilities Special Access, or as provided for under Special Facilities Routing as set forth in Section 11. following .

When there are High Capacity facilities to a hub on order or in service for the customer's use, the customer may request a specific channel or transmission path be used to provide the Switched or Special Access Service requested in an Access Order. The Telephone Company will make a reasonable effort to accommodate the customer request.

(C) (C)

#### 5. <u>Access Ordering</u> (Cont'd)

#### 5.2 Ordering Requirements

#### 5.2.1 Switched Access Service

Except as provided for in Section 5.2.1(E), following, when ordering Switched Access service, the customer must specify whether the service is to be provided as (1) Direct Trunked Transport to the end office, (2) Direct Trunked Transport to a tandem which connects with Tandem Switched Transport from the tandem to the end office or (3) Tandem Switched Transport to the end office. When all or a portion of service is ordered as Direct Trunked Transport, the customer must specify the type and quantity of Direct Trunked Transport facility (e.g., Voice Grade or High Capacity DS1 or DS3).

Except as provided for in Section 5.2.1(E), following, the Customer must also specify the type of Entrance Facility to be used for Switched Access (e.g., Voice Grade or High Capacity). For High Capacity Entrance Facilities, the customer must specify the facility assignment and the channel assignment for each trunk.

With the exception of Ethernet Switched Access Local Transport (ESALT) Direct Trunked Transport, Direct Trunked Transport is available at all tandems and at all end offices except those end offices identified in NATIONAL EXCHANGE CARRIER ASSOCIATION, INC. TARIFF F.C.C. NO. 4 as not having the capability to provide Direct Trunked Transport. ESALT Direct Trunked Transport is only available at those suitably equipped tandems and end offices identified by the Telephone Company in NATIONAL EXCHANGE CARRIER ASSOCIATION, INC. TARIFF F.C.C. NO. 4. Direct Trunked Transport is not available: (1) from end offices that provide equal access through a Centralized Equal Access arrangement, or (2) from end offices that lack recording or measurement capability.

Normally, Direct Trunked Transport of originating 800 calls from an end office is available only from Service Switching Point (SSP) equipped end offices. However, certain non-SSP equipped end offices can accommodate direct trunking of originating 800 calls. These end offices are also identified in NATIONAL EXCHANGE CARRIER ASSOCIATION, INC., TARIFF F.C.C. No. 4.

When the customer has both Tandem Switched Transport and Direct Trunked Transport at the same end office, the customer will be provided Alternate Traffic Routing as set forth in 6.4.6 following.

At the customer's request, its Local Transport may be connected to the Entrance Facility of another customer, providing the other customer submits a Letter of Authorization for this connection and assumes full responsibility for the cost of the Entrance Facility. (C) (C) (C) (C)

(C)

- 5. <u>Access Ordering</u> (Cont'd)
  - 5.2 Ordering Requirements
    - 5.2.1 <u>Switched Access Service</u> (Cont'd)
      - (A) Feature Group A

Orders for Feature Group A Switched Access Service shall be in lines.

When placing an order for Feature Group A Switched Access Service, the customer shall provide the following information in addition to that set forth in 5.1 preceding:

- The number of lines and the first point of switching (i.e., Dial Tone Office);
- Optional Features;
- Whether the Off-hook Supervisory Signaling is provided by the customer's equipment before the called party answers, or is forwarded by the customer's equipment when the called party answers;
- Lines to be provided as single lines;
- Lines to be arranged in multiline hunt group arrangements;
- Directionality (1-way, 2-way, etc.);
- A projected Percentage of Interstate Use (PIU) as set forth in 2.3.11 preceding; and
- The Interexchange Carrier to which the service is connected or, in the alternative, specify the means by which the FGA access communications are transported to another state .

(T)

#### 5. Access Ordering (Cont'd)

#### 5.2 Ordering Requirements (Cont'd)

#### 5.2.1 Switched Access Service (Cont'd)

#### (B) Feature Group B

Orders for Feature Group B Switched Access Service shall be in trunks.

When placing an order for Feature Group B Service, the customer shall provide, the following information in addition to that set forth in 5.1 preceding:

- The number of trunks:
- The end office, except when FGB is provided through a centralized equal access arrangement, when direct routing is desired;
  - The access tandem office when tandem routing is desired;
- **Optional Features;**
- Trunks to be provided as single trunks;
- Trunks to be arranged in trunk group arrangements;
- Directionality (1-way, 2-way, etc.);
- A projected Percentage of Interstate Use (PIU) as set forth in (T) 2.3.11 preceding;
- The Interexchange Carrier to which the service is connected or, in the alternative, specify the means by which the FGB access communications are transported to another state;
- The access code dialing arrangement (i.e., a uniform access code of 950-XXXX); and
- For Feature Group B switched access service to a Wireless Switching Center directly interconnected to a Telephone Company access tandem office, the customer shall provide information to the Telephone Company indicating the NXX code(s) to be accessed.

- 5. <u>Access Ordering</u> (Cont'd)
  - 5.2 <u>Order Requirements</u> (Cont'd)
    - 5.2.1 <u>Switched Access Service</u> (Cont'd)
      - (C) <u>Feature Group C, Feature Group D, Interim NXX Translation, Operator</u> <u>Transfer Service and SS7 Signaling</u>

The ordering requirements for Feature Group D Switched Access Service used in conjunction with Internet Protocol Gateway Access Service are specified in Section 5.2.1(E), following. The ordering requirements for Feature Group D Switched Access Service used in conjunction with ESALT are specified in section 5.2.1(F), following.

When placing an order for Feature Group C and D Switched Access Service, the customer shall provide:

- The number of BHMC from the customer designated premises to the end office or Operator Transfer Service location by Feature Group and by type of BHMC or
- The number of trunks desired between customer designated premises and an entry switch or Operator Transfer Service location;
- The number of BHMC or trunks required for or to be converted to an SS7 Signaling capability;
- Optional Features;
- Interim NXX Translation options;
- Operator Transfer Service option;
- A projected Percentage of Interstate Use (PIU) as set forth in 2.3.11 preceding; and
- For Feature Group D switched access service to a Wireless Switching Center (WSC) directly interconnected to a Telephone Company access tandem office, the customer shall provide information to the Telephone Company indicating the NXX code(s) to be accessed.

When BHMC information is provided it is used to determine the number of transmission paths as set forth in 6.2.5 following.

The BHMC may be determined by the customer in the following manner. For each day (8 am to 11 pm, Monday through Friday, excluding national holidays), the customer shall determine the highest number of minutes of use for a single hour (e.g., 55 minutes in the 10-11 a.m. hour). The customer shall, for the same hour period (i.e., busy hour) for each of twenty consecutive business days, pick the 20 consecutive business days in a calendar year which add up to the largest number of minutes of use. Both originating and terminating minutes shall be included. The customer shall then determine the average busy hour minutes of capacity (i.e., BHMC) by dividing the largest number of minutes of use figure for the same hour period for the consecutive 20 business day period by 20. This computation shall be performed for each end office the customer wishes to serve. These determinations thus establish the forecasted BHMC for each end office.

Transmittal No. 197

(C)

# 5. <u>Access Ordering</u> (Cont'd)

- 5.2 <u>Ordering Requirements</u> (Cont'd)
  - 5.2.1 Switched Access Service (Cont'd)
    - (C) <u>Feature Group C, Feature Group D, Interim NXX Translation, Operator</u> <u>Transfer Service and SS7 Signaling</u> (Cont'd)

Customers may, at their option, order FGD by specifying the number of trunks desired between customer designated premises and an end office, access tandem or operator services location. When ordering by trunk quantities rather than BHMC quantities to an access tandem, the customer must also provide the Telephone Company an estimate of the amount of traffic it will generate to and/or from each end office subtending the access tandem to assist the Telephone Company in its own efforts to project further facility requirements.

When Feature Group C or D is ordered with the Interim NXX Translation optional feature, the customer shall specify the Service Access Code(s) (e.g., 900) and their associated NXX code(s) to be translated within the entire LATA or Market Area. The initial and subsequent orders to add, change, or delete Interim NXX Translation codes shall be placed separately or in combination with orders to change Feature Group C or D Switched Access BHMC or trunks. Customer assigned NXX codes which have not been ordered will be blocked.

Orders for the Interim NXX Translation optional feature shall not be required until such time as a customer other than an MTS/WATS provider requests Interim NXX Translation of Service Access Codes. Upon receipt of such order, the Telephone Company shall notify the MTS/WATS provider of the activation of the Interim NXX Translation Service for the Service Access Code. Following such initial activation, all customers are required to place orders for Interim NXX Translation of the Service Access Code and the Interim NXX Translation charge for the Service Access Code shall apply as set forth in 17.2.1(C) following.

## 5. <u>Access Ordering</u> (Cont'd)

## 5.2 <u>Ordering Requirements</u> (Cont'd)

## 5.2.1 <u>Switched Access Service</u> (Cont'd)

(C) <u>Feature Group C, Feature Group D, Interim NXX Translation Operator</u> <u>Transfer Service And SS7 Signaling</u> (Cont'd)

> For the Operator Transfer Service Option ordered in conjunction with Feature Group C or Feature Group D Switched Access Service as set forth in 6.7.1 and 6.8.1 following, the customer must specify the number of trunks or BHMCs desired between its premises and the Telephone Company operator services location.

Operator Transfer Service is provided at operator services locations as set forth in NATIONAL EXCHANGE CARRIER ASSOCIATION, INC. TARIFF F.C.C. NO. 4.

### (D) <u>SS7 Optional Feature</u>

When Feature Group C or D is ordered with the SS7 optional feature, in addition to information listed in 5.2.1(C) preceding, the customer shall specify a reference to existing signaling connections or reference a related SS7 signaling connection order. When ordering SS7 signaling, the customer shall provide the Signaling Transfer Point codes, location identifier codes and circuit identifier codes. In addition, the customer shall work cooperatively with the Telephone Company to determine the number of SS7 signaling connections required to handle its signaling traffic.

For Toll Free Database Access Service, as described in 6.1.3(A) & (C) following, the customer must order FGC or FGD to those access tandems or end offices designated as Service Switching Points (SSP) for Toll Free Database Access Service or to those non-SSP equipped end offices that can accommodate direct trunking of originating 800 calls. SSP equipped end offices that can accommodate direct trunking of originating 800 calls are designated in NATIONAL EXCHANGE CARRIER ASSOCIATION, INC. TARIFF F.C.C. NO. 4, WIRE CENTER INFORMATION. All traffic originating from end offices not equipped to provide SS7 signalling and routing or not able to accommodate direct trunking of originating 800 calls require routing via an access tandem where SSP functionality is available.

(T)

- 5. <u>Access Ordering</u> (Cont'd)
  - 5.2 <u>Ordering Requirements</u> (Cont'd)
    - 5.2.1 Switched Access Service (Cont'd)
      - (E) Internet Protocol Gateway Access Service

When placing an order for Feature Group D Switched Access Service for use in conjunction with Internet Protocol Gateway Access Service (IPG) as described in Section 16.9, following, the customer shall provide:

> the number of BHMC between the IPG gateway SWC and each end office to which the IPG customer wants to terminate interexchange voice traffic originated on its IP based network and/or receive interexchange voice traffic originated on the Telephone Company's network and a projected Percentage of Interstate Use (PIU) as set forth in Section 2.3.11, preceding.

BHMC information is used to determine the number of transmission paths as set forth in Section 6.2.5, following.

(F) <u>Ethernet Switched Access Local Transport</u>

When placing an order for Ethernet Switched Access Local Transport (ESALT) and required Feature Group D Switched Access Service as described in Section 6.1, following, the customer must specify:

- The customer designated premises;
- The number and bandwidth capacity for each ESALT Entrance Facility and, where required, the number, type and bandwidth capacity for each ESALT Direct Trunked Facility, ESALT Direct Trunked Termination and ESALT Class of Service/Quality of Service;
- The type of signaling interface and bearer channel format requested that are compatible with the Technical Reference transmission standards listed in Section 6.1.1(A), following;
- The number of BMHC between the ESALT SWC and each end office to which the customer wants to terminate interexchange voice traffic originated on its IP based network and/or receive interexchange voice traffic originated on the Telephone Company's network; and
- A projected Percentage of Interstate Use (PIU) as set forth in Section 2.3.11, preceding.

BHMC information is used to determine the number of transmission paths as set forth in Section 6.2.5, following.

(N)

Certain material currently found on this page formerly appeared on 1st Revised Page 5-9.

Transmittal No. 197

(M)

(M)

#### 5. <u>Access Ordering</u> (Cont'd)

- 5.2 <u>Ordering Requirements</u> (Cont'd)
  - 5.2.2 Special Access Service

When placing an order for Special Access Service the customer must specify:

- the customer designated premises or hubs involved;
- type of service (e.g., Voice Grade, High Capacity, etc.);
- the channel interface(s);
- technical specification package;
- options desired;
- for multipoint services, the channel interface at each customer designated premises may, at the request of the customer, be different but all such interfaces shall be compatible; and
- that the traffic consists of more than ten percent interstate traffic.

All part-time Video and Program Audio services are subject to a service inquiry. A service inquiry is a request to the Telephone Company to determine if facilities exist to provide the service ordered and to determine the service date on which service can be provided to the customer.

Where the Special Access Service is exempt from the Special Access Surcharge, as set forth in 7.3 following the customer shall furnish written certification to that effect as set forth in 7.3.3 following.

When ordering bridging and/or multiplexing, the Customer must specify the telephone company hub(s) from which they desire service. The Customer must specify only those hubs that provide the type of service ordered and interconnect with the wire center(s) from which the customer requires service. The Wire Center section of NATIONAL EXCHANGE CARRIER ASSOCIATION, INC. TARIFF F.C.C. NO. 4 identifies hub types (e.g., Digital Data , High Capacity Multiplexing, etc.) and hub levels (i.e.,Hub, Terminus Hub, Intermediate Hub and Super-Intermediate Hub). Additionally, the Subtending section of TARIFF F.C.C. NO. 4 identifies wire centers and the Intermediate and/or Super-Intermediate Hubs with which they interconnect.

(x) Filed under authority of Special Permission No. 93-598 of the Federal Communications Commission.

(x)

(x)

(x)(x)

#### 5. <u>Access Ordering</u> (Cont'd)

- 5.2 <u>Ordering Requirements</u> (Cont'd)
  - 5.2.2 Special Access Service (Cont'd)

There are two Special Access Optional Rate Plans that offer term discounts: a (N) High Capacity Optional Rate Plan and Synchronous Optical Channel Service (SOCS) Optional Rate Plans, as described in Sections 7.2.8(A) and 7.2.9(A) and (B), following. (N)

When ordering the High Capacity Term Discount Optional Rate Plan, an upgrade(C)to the plan, or a High Capacity Service Optional Rate Plan Replacement,(C)discontinuance charges, as specified in 7.2.8 following, will not apply if the(C)conditions set forth in 7.2.8 following are met and the customer provides the(C)

(M) (M)

#### Term Discounts-Upgrades in Capacity (DS1 to DS3)

- The customer's order for the disconnect of the existing DS1 Service and the installation of the new DS3 Service are received at the same time and specifically reference the application of upgrade in capacity.
- The customer's disconnect order for the existing DS1 Service must reference the DS3 Service installation order.

Customer orders to install and disconnect DS1 or DS3 services provided under a Term Discount plan where the number of DS1s or DS3s remains constant and the customer wishes to maintain the existing Term Discount period and minimum service period must:

- Be received at the same time; and
- Reference continuation of the existing Term Discount period and the minimum service period on both the installation and disconnect orders.

#### DS3 Capacity Discounts - Upgrades

The customer's order for the disconnect of the current DS3 Capacity Interface and order for the installation of the upgraded DS3 Capacity Interface are received by the telephone company at the same time and specifically reference the application of upgrade in capacity.

The customer's disconnect order for the existing DS3 Service must reference the installation order.

Certain material previously found on this page currently appears on Original Page 5-12.1.

Transmittal No. 161

Issued: December 16, 2011

Effective: January 1, 2012

#### 5. <u>Access Ordering</u> (Cont'd)

- 5.2 <u>Ordering Requirements</u> (Cont'd)
  - 5.2.2 Special Access Service (Cont'd)

#### Term Discounts – Optional Rate Plan Replacements

Discontinuance charges as specified in Section 7.2.8(A)(4), following, will not apply when an existing High Capacity Optional Rate Plan customer:

- Orders the disconnect of its existing committed High Capacity channel(s) and installation of one or more newly committed SOCS channel(s) or ETS Port(s) as described in Section 7.2.8(A)(3), following, and complies with the following requirements:
  - The customer's orders for the disconnection of its existing committed High Capacity channel(s) and installation of its replacement newly committed SOCS channel(s) or ETS Port(s) are submitted to the Telephone Company at the same time.
  - All orders specifically reference the replacement of the existing committed High Capacity channel(s) with one or more newly committed SOCS channel(s) or ETS Port(s) in the customer's new SOCS Optional Rate Plan, or in the customer's new or existing ETS Term Discount Plan.

The High Capacity Term Discount Optional Rate Plan is only available from those Telephone Companies listed in Section 7.1.1(B), following.

(M)

(N)

(N)

(M) (T)

Certain material currently found on this page previously appeared on Original Page 5-12.

Transmittal No. 161

Issued: December 16, 2011

Effective: January 1, 2012

# 5. <u>Access Ordering</u> (Cont'd)

- 5.2 <u>Ordering Requirements</u> (Cont'd)
  - 5.2.2 Special Access Service (Cont'd)

The Synchronous Optical Channel Service Optional Rate Plan is a Term Discount plan. When ordering a Synchronous Optical Channel Service Term Discount Optional Rate Plan, upgrade to the plan, or a SOCS Optional Rate Plan Replacement, discontinuance charges, as specified in Section 7.2.9(A), following, will not apply if the conditions set forth in Section 7.2.9(A), following, are met and the customer provides the following ordering information:

## Term Discounts - Upgrades in Capacity

(C)

- The customer's order for the disconnect of the existing SOCS Service (C) and the installation of the new higher capacity SOCS Service are (C) received at the same time and specifically reference the application of upgrade in capacity.
- The customer's disconnect order for the existing SOCS Service must (C) reference the higher capacity SOCS Service installation order. (C)

Customer orders to install and disconnect SOCS services provided under a Term (C) Discount plan where the number of OC3s, OC3cs, OC12s, OC48s, or OC192s (C) remains constant and the customer wishes to maintain the existing Term Discount period and minimum service period must:

- Be received at the same time.
- Reference continuation of the existing Term Discount period and the minimum service period on both the installation and disconnect orders.

Transmittal No. 225

Issued: August 16, 2019

- 5. <u>Access Ordering</u> (Cont'd)
  - 5.2 Ordering Requirements (Cont'd)
    - 5.2.2 Special Access Service (Cont'd)

#### Term Discounts - Optional Rate Plan Replacements

Discontinuance charges as specified in Section 7.2.9(A)(4), following, will not apply when an existing SOCS Optional Rate Plan customer: - Orders the disconnect of its existing committed SOCS channel(s) and installation of one or more newly committed ETS Port(s) as described in Section 7.2.9(A)(3), following, and complies with the following requirements:

- The customer's orders for the disconnection of its existing committed SOCS channel(s) and installation of its replacement newly committed ETS Port(s) are submitted to the Telephone Company at the same time.
- All orders specifically reference the replacement of the existing committed SOCS channel(s) with one or more newly committed ETS Port(s) in the customer's new or existing ETS Term Discount Plan.

The Synchronous Optical Channel Service Term Discount Optional Rate Plan is only available from those Telephone Companies listed in Section 7.1.1(B) following.

(N)

### 5. <u>Access Ordering</u> (Cont'd)

- 5.2 <u>Ordering Requirements</u> (Cont'd)
  - 5.2.3 <u>WATS or WATS-Type Services</u>

Special Access Service may be ordered for connection with FGA, FGB, FGC or FGD Switched Access Service at Telephone Company designated WATS Serving Offices (WSOs) for the provision of WATS or WATS-type Services and may be ordered separately by a customer other than the customer which orders the FGA, FGB, FGC or FGD Switched Access Service. For the Special Access Service the customer shall specify:

- the customer designated premises at which the Special Access service terminates;
- the type of line (i.e., two-wire or four-wire);
- the type of calling (i.e., originating, terminating or two-way); and
- type of Supervisory Signaling.

When the optional screening, switching and/or recording functions are not provided at the customer serving wire center, Channel Mileage, as set forth in 7.2.1 following, must be ordered between that wire center and the nearest WSO where the screening, switching and/or recording functions can be provided.

#### 5.2.4 Mixed Use Facilities - Switched and Special Access

Mixed use is the provision of both Switched and Special Access Services over the same High Capacity facilities. Mixed use facilities to a hub will be ordered and provided as Special Access Service. Where mixed use is employed, individual services utilizing these facilities must be ordered either as Switched Access Service or Special Access Service as further elaborated and set forth in 6.4.7 and 7.2.7 following. When placing the order for the individual service(s), the customer must specify a channel assignment for each service ordered.

Mixed use is also the provision of both Ethernet Switched Access Local Transport (ESALT) and Ethernet Transport Service (ETS) over the same Ethernet Transport Service facilities. Mixed use facilities to an ETS SWC will be ordered and provided as Ethernet Transport Service. Where mixed use is employed, individual services utilizing these facilities must be ordered either as ESALT or ETS as set forth in Sections 6.4.7 and 16.4.4(D), following. (N)

(N)

### 5. <u>Access Ordering</u> (Cont'd)

- 5.2 <u>Ordering Requirements</u> (Cont'd)
  - 5.2.5 <u>Miscellaneous Services</u>

Testing Service, Additional Labor, Telecommunications Service Priority and Special Facilities Routing shall be ordered with an Access Order or may subsequently be added to a pending order at any time up to and including the service date for the access service. When miscellaneous services are added to a pending order a service date change may be required. When a service date change is required, the service date change charge as set forth in 17.4.1(B) following will apply. When miscellaneous services are added to a pending order, charges for a design change as set forth in 17.4.1(C) following will apply when an engineering review is required. If both a service date change and an engineering review are required, both the Service Date Change Charge and the Design Change Charge will apply as set forth in 5.4.3(A) and (B) following.

The rates and charges for these services, as set forth in Section 17 of this tariff, will apply in addition to the ordering charges set forth in Section 17, and the rates and charges for the Access Service with which they are associated.

Additional Engineering is not an ordering option, but will be applied to an Access Order when the Telephone Company determines that Additional Engineering is necessary to accommodate a customer request. Additional Engineering will only be required as set forth in 13.1 following. When it is required, the customer will be so notified and will be furnished with a written statement setting forth the justification for the Additional Engineering as well as an estimate of the charges. If the customer agrees to the Additional Engineering, a firm order will be established. If the customer does not want the service or facilities after being notified that Additional Engineering of Telephone Company facilities is required, the order will be withdrawn and no charges will apply. Once a firm order has been established, the total charge to the customer for the Additional Engineering may not exceed the estimated amount by more than 10%.

# 5. <u>Access Ordering</u> (Cont'd)

- 5.2 <u>Ordering Requirements</u> (Cont'd)
  - 5.2.6 Frame Relay Access Service

When ordering Frame Relay Access Service, a minimum of two port connections are required for data to be transported between customer designated premises.

When placing an order for Frame Relay access Service the customer must specify:

- the number of Permanent Virtual Connections (PVCs) required;
- the location of the ports for each PVC;
- the Committed Information Rates (CIRs) that will be associated with each PVC;
- that the traffic consists of more than ten percent interstate traffic.

The port connecting the special access facility to the telephone company frame relay switch must be ordered and provided at the same speed as the special access facility.

When connecting to the port of another customer, the ordering customer must obtain authorization from the other customer.

When an extended PVC is ordered, the customer is responsible for placing the order with all telephone companies involved.

5.2.7 Internet Protocol Gateway Access Service (IPG)

When placing an order for IPG, the customer must specify:

- the customer designated premises;
- the number of IPG Port interface(s);
- the speed for each IPG Port;
- the number and bandwidth capacity for each IPG Transport Termination (IPG TT) and, where required, the number and bandwidth capacity for each IPG Transport Mileage Facility (IPG TMF) and IPG Transport Mileage Termination (IPG TMT);
- the type of signaling interface and bearer channel format requested that are compatible with the Technical Reference transmission standards listed in Section 16.9.3(B), following;

(N)

(N)

## 5. <u>Access Ordering</u> (Cont'd)

5.2 <u>Ordering Requirements</u> (Cont'd)

\_

- 5.2.7 <u>Internet Protocol Gateway Access Service (IPG)</u> (Cont'd)
  - that an order for Feature Group D Switched Access Service has been placed pursuant to the requirements specified in Section 5.2.1(E), preceding; and
  - that the traffic consists of more than 10 percent interstate traffic.

### 5.2.8 Ethernet Transport Service (ETS)

When placing an order for ETS, the customer must specify:

- the customer designated premises;
  - the type(s) of ETS Port interface(s);
- the speed for each ETS Port;
- the bandwidth capacity for each ETS Channel Termination (ETS CT), and the number and bandwidth capacity for each ETS Ethernet Virtual Connection (ETS EVC), ETS Extended Ethernet Virtual Connection (ETS E-EVC) and ETS Interconnected Ethernet Virtual Connections (ETS I-EVCs) associated with an ETS Port;
- options desired, if applicable;
- that the traffic consists of more than 10 percent intersate traffic.

When connecting to the ETS Port of another customer, the ordering customer must obtain authorization from the other customer.

(N)

(N)

### 5. <u>Access Ordering</u> (Cont'd)

- 5.2 Ordering Requirements (Cont'd)
  - 5.2.8 Ethernet Transport Service (ETS) (Cont'd)
    - (A) The ETS Term Discount Plan (ETS TDP) and ETS Port Term Discount Plan (ETS PTDP) are available from those Telephone Companies with rates indicated for the discounts in Section 17, following.
    - (B) Discontinuance charges as specified in Section 16.4.5(D), following, will not apply when an existing ETS Term Discount Plan customer: 1) orders the disconnect of an existing committed ETS TDP Port and its replacement by one or more newly installed committed ETS TDP Port(s)as described in Section 16.4.5(B)(1), following, and complies with the following requirements:
    - The customer's orders for the disconnection of the existing committed ETS TDP Port and the installation of the replacement committed ETS TDP Port(s) are submitted to the Telephone Company at the same time.
    - Both orders specifically reference the replacement of the existing committed ETS TDP Port with the newly installed committed ETS TDP Port in the customer's existing ETS Term Discount Plan.

(N)

(N)

### 5. <u>Access Ordering</u> (Cont'd)

5.2 Ordering Requirements (Cont'd)

#### 5.2.8 <u>Ethernet Transport Service (ETS)</u> (Cont'd)

- (C) Discontinuance charges as specified in Section 16.4.5(D), following, will not apply when an existing ETS Term Discount Plan customer: 1) orders the disconnect of an existing committed ETS TDP Port and its replacement by one or more newly installed committed ETS Port Term Discount Plan (ETS PTDP) Port(s) under individual ETS Port Term Discount Plans as specified in Section 16.4.5(B)(2), following, and 2) complies with the following requirements:
  - The customer's orders for the disconnection of the existing committed ETS TDP Port and the installation of the newly committed replacement ETS PTDP Port(s) are submitted to the Telephone Company at the same time.
  - Both orders specifically reference the replacement of the existing committed ETS TDP Port with the newly installed committed ETS PTDP Port under an individual ETS PTDP.
- (D) Discontinuance charges as specified in Section 16.4.5(D), following, will not apply when an existing ETS Term Discount Plan customer: 1) discontinues its existing ETS TDP in its entirety and replaces it with one or more individual ETS PTDPs as specified in Section 16.4.5(C)(2) and 2) complies with the following requirements:
  - The customer's orders for the discontinuance of the ETS TDP and the installation of one or more replacement ETS PTDPs are submitted to the Telephone Company at the same time.
  - Both orders specifically reference the replacement of an existing ETS TDP with one or more ETS PTDPs.

(N)

(N)

#### 5. <u>Access Ordering</u> (Cont'd)

5.2 Ordering Requirements (Cont'd)

#### 5.2.8 Ethernet Transport Service (ETS) (Cont'd)

- (E) Discontinuance charges as specified in Section 16.4.6(C), following, will not apply when an ETS Port Term Discount Plan customer: 1) disconnects a committed ETS PTDP Port at any time during the term commitment period and replaces it with a newly installed committed ETS PTDP Port as described in Section 16.4.6(A), following and 2) complies with the following requirements:
  - The customer's orders for the disconnection of the existing committed ETS PTDP Port and the installation of the newly committed replacement ETS PTDP Port are submitted to the Telephone Company at the same time.
  - Both orders specifically reference the replacement of an existing committed ETS PTDP Port with a newly installed committed ETS PTDP Port.

(N)

(Ň)

#### 5. <u>Access Ordering</u> (Cont'd)

- 5.2 <u>Ordering Requirements</u> (Cont'd)
  - 5.2.9 Internet Protocol Gateway Access Service (IPG)

When placing an order for IPG, the customer must specify: - the customer designated premises;

- the number of IPG Port interface(s);

- the speed for each IPG Port;

- the number and bandwidth capacity for each IPG Transport Termination (IPG TT) and, where required, the number and bandwidth capacity for each IPG Transport Mileage Facility (IPG TMF) and IPG Transport Mileage Termination (IPG TMT);

- the type of signaling interface and bearer channel format requested that are compatible with the Technical Reference transmission standards listed in Section 16.9.3(B), following;

- that an order for Feature Group D Switched Access Service has been placed pursuant to the requirements specified in Section 5.2.1(E), preceding; and

- that the traffic consists of more than 10 percent interstate traffic.

Transmittal No. 215

(N)

 $(\mathbf{N})$ 

### 5. <u>Access Ordering</u> (Cont'd)

#### 5.3 <u>Access Orders For Services Provided By More Than One Telephone Company</u>

Access Services provided by more than one Telephone Company are services where one end of the Local Transport or Channel Mileage element is in the operating territory of one Telephone Company and the other end of the element is in the operating territory of a different Telephone Company or where the Interim NXX Translation service and the end office are not provided by the same Telephone Company.

The ordering procedure for this service is dependent upon the billing arrangement, as set forth in 2.4.7 preceding, to be used by the Telephone Companies involved in providing the Access Service. The Telephone Company will notify the customer which of the ordering procedures will apply.

#### 5.3.1 Non Meet Point Billing Ordering - FGA

#### (A) <u>Single Company Billing Ordering</u>

The Telephone Company receiving the order from the customer will arrange to provide the service and bill the customer as set forth in 2.4.7(A)(1). The customer will place the order with the Telephone Company as follows:

For FGA Switched Access Service the customer will place the order with the Telephone Company in whose territory the first point of switching is located. The first point of switching is the dial tone office.

When the first point of switching is not in the same Telephone Company's territory as the Interexchange Carrier premises, the customer must supply a copy of the order to the Telephone Company in whose territory the Interexchange Carrier premises is located and any other Telephone Company(s) involved in providing the service. When service is provided through a centralized equal access provider, the customer must supply a copy of the order to that provider.

### 5. <u>Access Ordering</u> (Cont'd)

### 5.3 Access Orders For Services Provided By More Than One Telephone Company (Cont'd)

### 5.3.2 <u>Meet Point Billing Ordering</u>

Each Telephone Company will provide its portion of the Access Service within its operating territory to an interconnection point(s) with the other Telephone Company(s). Billing Percentages will be determined by the Telephone Companies involved in providing the Access Service and listed in NATIONAL EXCHANGE CARRIER ASSOCIATION, INC. TARIFF F.C.C. NO. 4. Each Telephone Company will bill the customer for its portion of the service as set forth in 2.4.7. All other appropriate charges in each Telephone Company tariff are applicable.

For the service(s) ordered as set forth following, the customer must also supply a copy of the order to the Telephone Company in whose operating territory a customer designated premises is located and any other Telephone Company(s) involved in providing the service. Additionally, when service is provided through a centralized equal access provider, the customer must supply a copy of the order to that provider.

- (A) For Feature Group A and B Switched Access Services, the customer must place an order with the Telephone Company in whose territory the first point of switching is located, (i.e., FGA dial tone office, FGB - access tandem or end office). The Telephone Company will designate the first point(s) of switching for FGB Services where the Telephone Company elects to provide equal access through a centralized equal access arrangement. Those Telephone Company offices providing equal access through centralized arrangements are identified in NATIONAL EXCHANGE CARRIER ASSOCIATION, INC. TARIFF F.C.C. NO. 4.
- (B) For Feature Group C and D Switched Access Services, the customer must place an order with the Telephone Company in whose territory the end office is located. Customers may, at their option, order FGD to the access tandem. When ordered to the access tandem, and the access tandem and the end office are not in the same Telephone Company operating territory, the customer must also supply a copy of the order to each additional Telephone Company subtending the access tandem.

(C) (C)

### 5. <u>Access Ordering</u> (Cont'd)

- 5.3 <u>Access Orders For Services Provided By More Than One Telephone Company</u> (Cont'd)
  - 5.3.2 <u>Meet Point Billing Ordering</u> (Cont'd)
    - (C) Customers ordering Special Access Service to be interconnected with Switched Access Services at Telephone Company designated WATS Serving Offices for the provision of WATS or WATS-type Services must place an order with each Telephone Company in whose territory the end office and the WATS Serving Office are located, if they are not collocated.
    - (D) Except for Special Access Service as set forth in (C) above or as set forth in (E) below, the customer may place the order for a Special Access Service with either Exchange Telephone Company.
    - (E) For Special Access Service involving a hub(s) the customer must place the order with the Telephone Company(s) in whose territory the hub(s) is located.
    - (F) For initiation, additions, changes or deletions to the Interim NXX Translation code(s), the customer must place an order with the Telephone Company who provides the Interim NXX Translation. The customer must also provide a copy of the order to the Telephone Companies subtending the Interim NXX Translation office.

(C)

# ACCESS SERVICE

## 5. <u>Access Ordering</u> (Cont'd)

## 5.4 Charges Associated with Access Ordering

5.4.1 Access Order Charge

The Access Order Charge is applied to all customer requests for new Special Access, Public Packet Data Network, Switched Access, Directory Assistance, and Asymmetric Digital Subscriber Line Access Services. In addition, the Access Order Charge is applicable to customer requests for additions, changes or rearrangements to existing Special Access, Public Packet Data Network, Switched Access, Directory Assistance, and Asymmetric Digital Subscriber Line Access Services with the following exceptions:

The Access Order Charge does not apply:

- When a Service Date Change Charge is applicable;
- When a Design Change Charge is applicable;
- To administrative changes as set forth in 6.4.1(B)(3), 7.2.2(C)(3), 8.1.5(D), 16.1.2(B)(2)(b), 16.7.4(B)(2)(b), and 16.9.4(B)(2)(b) following;
- When a change to a pending order does not result in the cancellation of the pending order and the issuance of a new order;
- When the Interim NXX Translation charge is applicable;
- When a Miscellaneous Service Order Charge is applicable;
- When a PIC Change Charge is applicable;
- When Payphone Service Providers (PSPs) obtain Coin Supervision Additive Service in conjunction with local exchange service lines for the provision of pay telephone service.
- To Local Number Portability (LNP) Services as set forth in Section 13.14 following.

### 5. <u>Access Ordering</u> (Cont'd)

- 5.4 <u>Charges Associated with Access Ordering (Cont'd)</u>
  - 5.4.1 Access Order Charge (Cont'd)

The Access Order Charge does not apply (Cont'd)

(N)

- When a Telephone Company initiated network reconfiguration requires a customer's existing access service to be reconfigured;
- When a service with an ICB rate is converted to a similar service with a non-ICB tariff rate prior to the expiration of the ICB; or
- When a Billing Name and Address Order charge is applicable.
- When a 900 Blocking Service charge is applicable.
- When a customer with a Special Access DS3 Capacity Discount converts to Special Access Synchronous Optical Channel Service.
- To the ADSL Access Service Voice-Data option as set forth in Section 8.1, following.
- When an ADSLAccess Service Line customer provides 30 days notice to the Telephone Company to convert simultaneously from one ADSL Access Service Line option to the other ADSL Access Service Line option as set forth in Section 8.1.5 (E), following.
- When a DSL Network Reconfiguration Charge is applicable.
- To Government Emergency Telecommunications Service (GETS) as set forth in Section 10.5.1(C), following.
- When an ATM-CRS MM-VCC Design Change Charge is applicable.
- When an ETS Design Change Charge is applicable.
- When a High Capacity Optional Rate Plan customer makes changes to its existing High Capacity Optional Rate Plan as specified in Section 7.2.8(A), following, for High Capacity Service Optional Rate Plan Replacements.
- When a SOCS Optional Rate Plan customer makes changes to its existing High Capacity Optional Rate Plan as specified in Section 7.2.9(A), following, for SOCS Optional Rate Plan Replacements.
- When an ETS customer establishes a new ETS Term Discount Plan or makes changes to an existing ETS Term Discount Plan.
- When an ETS Term Discount Plan customer establishes a new or discontinues an existing ETS Volume Discount Plan.
- When an ETS Term Discount Plan customer establishes a new or discontinues an existing ETS Fixed Rate Option.

Transmittal No. 161

(N)

### 5. <u>Access Ordering</u> (Cont'd)

- 5.4 <u>Charges Associated with Access Ordering</u> (Cont'd)
  - 5.4.1 Access Order Charge (Cont'd)

The Access Order Charge does not apply (Cont'd)

When an ETS customer orders an ETS-MM-VCC.

- When an ETS Term Discount Plan customer transfers in-service ETS Term Discount Plan Committed Ports to individual ETS Port Term Discount Plan term commitments.
- When an ETS customer establishes a new ETS Port Term Discount Plan or makes any changes to an existing ETS Port Term Discount Plan.
- When an ETS Port Term Discount Plan customer establishes a new or discontinues an existing ETS Port Term Discount Plan Volume Discount Plan.
- When an ETS Port Term Discount Plan customer establishes a new or discontinues an existing ETS Fixed Rate Option.
  - When the ETS Port Protection optional feature is ordered in conjunction with the ordering of the Primary ETS Basic Port as set forth in Section 16.4.4(A)(6)(e), following.
- When a customer requests a change of trunks from tandem-switched transport to direct-trunked transport or from direct-trunked transport to tandem-switched transport or requests to rearrange switched access service between lower capacity and higher capacity facilities (e.g. voice grade to/from DS1 or DS1 to/from DS3), providing:
- the change is ordered no later than July 1, 1994, and
- the change is completed no later than October 1, 1994, and
- the orders to disconnect existing trunks and to connect the new trunks are placed at the same time, and
- the number of installed trunks does not exceed the number of trunks disconnected. If the number of installed trunks exceeds the number of trunks disconnected, the Access Order Charge will apply unless the customer provides justification based upon standard engineering methods to show that the additional capacity is required to maintain the same level of service .

#### 5. <u>Access Ordering</u> (Cont'd)

- 5.4 <u>Charges Associated with Access Ordering</u> (Cont'd)
  - 5.4.1 <u>Access Order Charge</u> (Cont'd)

The Access Order Charge does not apply (Cont'd)

- When a customer requests a change of trunks from tandem-switched (M) transport to direct-trunked transport or orders the disconnection of overprovisioned trunks, providing:
  - the change is ordered anytime between June 17, 1997 and December 31, 1998 and
  - the change is completed no later than March 31, 1999 and
  - the orders to disconnect existing trunks and to connect the new trunks are placed at the same time.

The Access Order Charge will be applied on a per order basis to each order received by the Telephone Company or copy of an order received by the Telephone Company pursuant to 5.3.1 preceding and 5.3.2 preceding, except by the Telephone Company applying the Interim NXX Translation charge, and is in addition to other applicable charges as set forth in this and other sections of this tariff.

The Access Order Charge will be applied on a per order basis for any change, rearrangement or addition to the delivery of signaling to an existing STP Port.

(M)

Certain material currently found on this page previously appeared on 1st Revised Page 5-18.1.1.

Transmittal No. 215

Issued: June 18, 2018

(C)

# ACCESS SERVICE

### 5. <u>Access Ordering</u> (Cont'd)

#### 5.4 <u>Charges Associated with Access Ordering</u> (Cont'd)

#### 5.4.2 <u>Miscellaneous Service Order Charge</u>

A Miscellaneous Service Order Charge, as set forth in 17.4.1 following, applies to any service, or combination of services, ordered simultaneously from Section 13. of the tariff for which a service order is not already pending (with the exception of Presubscription (13.4), Billing Name and Address Service (13.9), 900 Blocking Service (13.8), and Flex ANI (13.14), which does not have the charge applied). The Miscellaneous Service Order Charge is an administrative charge designed to compensate for the expenses associated with service order issuance.

The charge always applies to the following services since a pending service order would not exist:

- Overtime Repair (13.2.2);
- Standby Repair (13.2.3);
- Testing and Maintenance with Other Telephone Companies other than when in conjunction with Acceptance Testing (13.2.4);
- Other Labor (13.2.5); and
- Maintenance of Service (13.3.2).
- Originating Line Screening (OLS) Service (13.10).

The Miscellaneous Service Order Charge will also apply to the following services if they are ordered subsequent to the initial installation of the associated access service, thereby necessitating the issuance of another service order:

- Telecommunications Service Priority (13.3.3);
- Controller Arrangement (13.3.4(A)); and
- International Blocking Service (13.8).

### 5. <u>Access Ordering</u> (Cont'd)

- 5.4 <u>Charges Associated with Access Ordering</u> (Cont'd)
  - 5.4.2 <u>Miscellaneous Service Order Charge</u> (Cont'd)

The charge does not apply to the following services since there would exist a pending service order:

- Additional Engineering (13.1);
- Overtime Installation (13.2.1);
- Standby Acceptance Testing (13.2.3);
- Testing and Maintenance with Other Telephone Companies when in conjunction with Acceptance Testing (13.2.4);
- Additional Cooperative Acceptance Testing (13.3.1(A)(1) and 13.3.1(B)(1)); and
- Coin supervision Additive Service (13.12).

#### 5.4.3 Access Order Change Charges

Access Order changes involve service date changes and design changes. The customer may request a change of its Access Order prior to the service date. The Telephone Company will make every effort to accommodate a requested change when it is able to do so with the normal work force assigned to complete such an order within normal business hours. If the change cannot be made with the normal work force during normal business hours, the Telephone Company will notify the customer. If the customer still desires the Access Order change, the Telephone Company will schedule a new service date as set forth in 5.1.2 preceding. All charges for Access Order change as set forth in 17.4.1(B) and (C) will apply on a per occurrence basis.

Any increase in the number of ordered: (1) Special Access Service channels, (2) Switched Access Service lines, trunks, busy hour minutes of capacity, (3) Frame Relay Connections and/or PVCs, (4) CCS/SS7 Port Terminations, (5) ATM-CRS Ports, Virtual Paths or Virtual Circuit Channels, (6) ETS Ports, ETS Channel Terminations, ETS Ethernet Virtual Connections or ETS Extended Ethernet Virtual Connections, or (7) IPG Ports, IPG Transport Terminations, IPG Transport Mileage Facilities or IPG Transports Mileage Terminations will be treated as a new Access Order (for the increased amount only).

If order changes are necessary to satisfy the transmission performance for a Special Access Service ordered by a customer, these changes will be made without order change charges being incurred by the customer.

(C)

#### 5. <u>Access Ordering</u> (Cont'd)

#### 5.4 <u>Charges Associated with Access Ordering</u> (Cont'd)

#### 5.4.3 Access Order Change Charges (Cont'd)

(A) <u>Service Date Change</u>

The customer may request a change of service date on a pending Access Order prior to the service date. A change of service date is a change of the scheduled service date by the customer to either an earlier date or a later date which does not exceed 30 calendar days from the original service date.

If the Telephone Company determines that the customer's request can be accommodated without delaying the service dates for orders of other customers, the service date will be changed and the Service Date Change Charge, as set forth in 17.4.1(B) following, will be applied to the order.

If the service date is changed to an earlier date, and the Telephone Company determines additional labor or extraordinary costs are necessary to meet the earlier service date requested by the customer, the customer will be notified by the Telephone Company that Expedited Order Charges as set forth in 5.1.2 preceding apply. Such charges will apply in addition to the Service Date Charge Charge.

If the requested service date exceeds 30 calendar days following the original service date, and the Telephone Company determines that the customer's request can be accommodated, the Telephone Company will cancel the original order and apply the Cancellation Charges as set forth in 5.5.3 following. A new Access Order with a new service date will be issued. The Service Date Charge Charge will not apply, however, the Access Order Charge will apply to the new order.

If the service date is changed due to a design change as set forth in (B) following, the Service Date Change Charge will apply.

### 5. <u>Access Ordering</u> (Cont'd)

### 5.4 Charges Associated with Access Ordering (Cont'd)

- 5.4.3 <u>Access Order Change Charges</u> (Cont'd)
  - (B) <u>Design Change</u>

The customer may request a design change to the service ordered prior to the requested service date. A design change is any change to an Access Order which requires engineering review. An engineering review is a review by Telephone Company personnel, of the service ordered and the requested changes to determine what changes in the design, if any, are necessary to meet the changes requested by the customer. Design changes include such things as the addition or deletion of optional features or functions or a change in the type of Transport Termination (Switched Access only), type of channel interface, type of Interface Group or technical specification package, or a change in the destination of PVC, speed of PVC or speed of the end user port. Design changes do not include a change of customer designated premises, first point of switching, Feature Group type or Special Access Service channel type. Changes of this nature will require the issuance of a new order and the cancellation of the original order with appropriate cancellation charges applied.

The Telephone Company will review the requested change, notify the customer whether the change is a design change, if the change can be accommodated and if a new service date is required. If the customer authorizes the Telephone Company to proceed with the design change, a Design Change Charge as set forth in 17.4.1(C) following will apply in addition to the charge for Additional Engineering as set forth in 17.4.2 following. If a change of service date is required, the Service Date Change Charge as set forth in 17.4.1(B) following will also apply. The Access Order Charge as specified in 17.4.1 following does not apply.

(C)

(C)

# ACCESS SERVICE

### 5. <u>Access Ordering</u> (Cont'd)

#### 5.5 <u>Minimum Periods and Cancellations</u>

5.5.1 Minimum Periods

The minimum period for part-time Video and Program Audio Special Access Services is one day even though the service will be provided only for the duration of the event specified on the order (e.g., 1/2 hour, 2 hours, 5 hours, etc.). The minimum period for Switched Access High Capacity DS3 Entrance Facilities and Direct Trunked Transport is as set forth in 6.1.3 following. The minimum period for Ethernet Switched Access Local Transport is as set forth in Section 6.1.3(A)(2) following. The minimum period for High Capacity DS1 and DS3 Special Access Services and the Frame Relay Access Service 1.544 Mbps Port is as set forth in 7.2.8 following. The minimum period for Asynchronous Transfer Mode Cell Relay Access Service is as set forth in Section 16.7.4(C), following. The minimum period for Internet Protocol Gateway Access Service is as set forth in Section 16.9.4(C), following.

Switched Access usage rate services (i.e., End Office Common Line, Tandem Switched Transport, and Residual Interconnection Charge) have no minimum period. The minimum period for which all other Access Service is provided and for which charges are applicable, is one month.

#### 5.5.2 Development of Minimum Period Charges

When Access Service is disconnected after commencement of service but prior to the expiration of the minimum period, charges are applicable for the balance of the minimum period. A disconnect constitutes facilities being returned to available inventory.

The Minimum Period Charge for monthly billed services will be determined as follows:

- (A) For Switched Access Service, the charge for a month or fraction thereof is equal to the applicable recurring charges plus any nonrecurring and/or Special Construction charge(s) that may be due; and
- (B) For Special Access Service, flat rated Switched Access Service and Public Packet Data Network Service the charge for a month or fraction thereof is the applicable monthly rates for the appropriate channel type plus any optional features, nonrecurring and/or special construction charge(s) that may apply.

- 5. <u>Access Ordering</u> (Cont'd)
  - 5.5 <u>Minimum Period and Cancellations</u> (Cont'd)
    - 5.5.2 Development of Minimum Period Charges (Cont'd)

The Minimum Period Charge for part-time Video and Program Audio Services is the applicable daily rate for the appropriate channel type as set forth in 7.2.4 following.

#### 5.5.3 Cancellation of an Access Order

- (A) A customer may cancel an Access Order for the installation of service on any date prior to the service date. The cancellation date is the date the Telephone Company receives written or verbal notice from the customer that the order is to be cancelled. The verbal notice must be followed by written confirmation within 10 days. If a customer or a customer's end user is unable to accept Access Service within 30 calendar days after the original service date, the customer has the choice of the following options:
  - The Access Order shall be cancelled and charges set forth in (B) following will apply; or
  - Billing for the service will commence.

In such instances, the cancellation date or the billing date, depending on which option is selected by the customer, shall be the 31st day beyond the original service date of the Access Order.

### 5. <u>Access Ordering</u> (Cont'd)

- 5.5 <u>Minimum Period and Cancellations</u> (Cont'd)
  - 5.5.3 <u>Cancellation of an Access Order</u> (Cont'd)
    - (B) When a customer cancels an Access Order for the installation of service, a Cancellation Charge will apply as follows:
      - (1) Installation of Switched Access, Special Access Service, or Public Packet Data Network Service facilities is considered to have started when the Telephone Company incurs any cost in connection therewith or in preparation thereof which would not otherwise have been incurred.
      - (2) Where the customer cancels an Access Order prior to the start of installation of access facilities, no charges shall apply.
      - (3) Where installation of access facilities has been started prior to the cancellation, the charges specified in (a) or (b) following, whichever is lower, shall apply.
        - (a) A charge equal to the costs incurred in such installation, less estimated net salvage. Such costs include the nonrecoverable cost of equipment and material ordered, provided or used, plus the nonrecoverable cost of installation and removal including the costs of engineering, labor, supervision, transportation, rights-of-way and other associated costs; or
    - (C) When a customer cancels an order for the discontinuance of service, no charges apply for the cancellation.

(C) (C)

Issued: February 14, 1997

(Ç)

(C)

# ACCESS SERVICE

### 5. <u>Access Ordering</u> (Cont'd)

### 5.5 <u>Minimum Period and Cancellations</u> (Cont'd)

### 5.5.3 <u>Cancellation of an Access Order</u> (Cont'd)

(D) If the Telephone Company misses a service date by more than 30 days and such delay is not requested or caused by the customer (excluding those circumstances where the date is missed due to acts of God, governmental requirements, work stoppages and civil commotions), the customer may cancel the Access Order without incurring cancellation charges.

#### 5.5.4 Partial Cancellation Charge

Any decrease in the number of ordered Special Access Service channels or Switched Access Service lines, trunks, busy hour minutes of capacity or Frame Relay Ports and/or PVCs or CCS/SS7 Port Terminations; Asynchronous Transfer Mode Cell Relay Access Service Ports, Virtual Paths or Virtual Circuit Channels, ETS Ports, ETS Channel Terminations, ETS Ethernet Virtual Connections, ETS Extended Ethernet Virtual Connections, or IPG Ports, IPG Transport Terminations, IPG Transport Mileage Facilities or IPG Transport Mileage Terminations will be treated as a partial cancellation and charges will be determined as set forth in 5.5.3(B) preceding.

(Ç)

(C)

# ACCESS SERVICE

#### 6. <u>Switched Access Service</u>

#### 6.1 <u>General</u>

Switched Access Service, which is available to customers for their use in furnishing their services to end users, provides a two-point communications path between a customer designated premises and an end user's premises or when used in conjunction with Internet Protocol Gateway Access Service (IPG) as described in Section 16.9, following, between an IPG SWC and an end user's premises. It provides for the use of common terminating, switching, and trunking facilities and for the use of common subscriber plant of the Telephone Company. Except as specified in Section 6.8.1(M), following, for Feature Group D Switched Access Service used in conjunction with IPG, Switched Access Service provides for the ability to originate calls from an end user's premises to a customer designated premises, and to terminate calls from a customer designated premises to an end user's premises in the LATA where it is provided. Specific references to material describing the elements of Switched Access Service are provided in 6.1.3 and 6.5 through 6.9 following.

Rates and charges for Switched Access Service depend generally on the specific Feature Group ordered by the customer, e.g., for MTS or WATS services or MTS/WATS equivalent services, and whether it is provided in a Telephone Company end office that is equipped to provide equal or non-equal access. Rates and charges for Switched Access Service are set forth in 17.2 following. The application of rates for Switched Access Service is described in 6.4 following. Rates and charges for services other than Switched Access Service, e.g., a customer's interLATA toll message service, may also be applicable when Switched Access Service is used in conjunction with these other services. Descriptions of such applicability are provided in 6.4.5, 6.4.9, 6.5.1(H), 6.5.3, 6.6.1(G), 6.6.2(D), 6.7.1(F) and 6.8.1(E) following. Finally, a credit is applied against line side Switched Access Service charges as described in 6.4.8 following.

The following provision applies to the treatment of Toll VoIP-PSTN Traffic pursuant to the Federal Communications Commission's Part 51 Interconnection Rules and in compliance with the Federal Communications Commission's Report and Order and Further Notice of Proposed Rulemaking in CC Docket Nos. 96-45 and 01-92; GN Docket No. 09-51; WC Docket Nos. 03-109, 05-337, 07-135 and 10-90; and WT Docket No. 10-208, adopted October 27, 2011 and released November 18, 2011 (FCC 11-161). In the absence of an interconnection agreement between the Telephone Company and the customer specifying the treatment of Toll VoIP-PSTN Traffic, the Telephone Company will bill the customer the applicable switched access rates and charges specified in Section 17.2, following, on all jurisdictionally interstate voice traffic identified as Toll VoIP-PSTN Traffic.

Switched Access Service purchased from the provisions of this tariff may be commingled with unbundled network elements or unbundled network element combinations purchased pursuant to the Commission's Part 51 Interconnection Rules and in compliance with the Federal Communications Commission's Report and Order and Order on Remand and Further Notice of Proposed Rulemaking in CC Docket Nos. 01-338, 96-98 and 98-147, adopted February 20, 2003 and released August 21, 2003 (FCC 03-36).

## 6. <u>Switched Access Service</u> (Cont'd)

6.1 <u>General</u> (Cont'd)

## 6.1.1 Description and Provision of Switched Access Service Arrangements

# (A) <u>Description</u>

Switched Access Service is provided in four different Feature Group arrangements which are service categories of standard and optional features. These are differentiated by their technical characteristics, e.g., line side vs. trunk side connection at the Telephone Company first point of switching. They are also differentiated by optional feature availability and the manner in which the end user accesses them in originating calling, e.g., with or without access codes of various lengths and digits.

Except as provided in Section 6.8.1(M), following, the provision of each Feature Group requires Local Transport facilities including an Entrance Facility where required and the appropriate End Office functions. In addition, Special Access Service may, at the option of the customer, be connected with Feature Groups A, B, C, or D at Telephone Company designated WATS Serving Offices. In addition, IPG may, at the option of the customer, be connected with Feature Group D at Telephone Company designated IPG SWCs.

Where suitable facilities exist, the Ethernet Switched Access Local Transport (ESALT) option enables the customer to handoff IP formatted traffic to the Telephone Company at the designated end office, host office or tandem office location where the Telephone Company will convert the customer's traffic to TDM format for termination to local exchange service end users over the Telephone Company's local network. This option also enables the Telephone Company to convert traffic originated from its local exchange service end users from TDM format to IP format at the designated end office, host office or tandem office and handoff that IP formatted traffic to the customer designated premises.

There are three specific transmission specifications (i.e., Types A, B and C) that have been identified for the provision of Feature Groups. Except as specified below for ESALT, the technical specifications for the Entrance Facility and Direct Trunked Transport are the same as those set forth in Section 7 following for Voice Grade, High Capacity and Synchronous Optical Channel Services. The specifications provided are dependent on the Interface Group and the routing of the service, i.e., whether the service is routed directly to the end office or via an access tandem. The parameters for the transmission specifications are set forth in 15.1.2 following.

(C)

(N)

(N)

(C)

- 6. <u>Switched Access Service</u> (Cont'd)
  - 6.1 <u>General</u> (Cont'd)
    - 6.1.1 Description and Provision of Switched Access Service Arrangements
      - (A) <u>Description</u> (Cont'd)

The technical specifications for the ESALT Entrance Facility and Direct (N) Trunked Transport are as set forth in the Technical References listed below. The transmission quality of ESALT is not guaranteed and is offered to customers at a best effort level.

- IEEE Standard 802.3 2008;
- IETF RFC 3261 June 2002;
- IETF RFC 3262 June 2002;
- IETF RFC 3263 June 2002;
- IETF RFC 3264 June 2002;
- IETF RFC 3265 June 2002;
- IETF RFC 3550 July 2003;
- ITU-T G.711 November 1988;
- ITU-T G.723.1 May 2006;
- ITU-T G.729 January 2007;
- ITU-T G.7041/Y.1303 August 2005;
- ITU-T G.8040/Y.1340 September 2005;
- ITU-T H.225.0 May 2006;
- ITU-T H.245 June 2008; and/or
- ITU-T H.323 June 2006.

The specifications provided are dependent on the Interface Group and the routing of the service, i.e., whether the service is routed directly to the end office or via an access tandem. The parameters for the transmission specifications are set forth in Section 15.1.2, following.

Transmittal No. 197

(N)

(C)

 $(\mathbf{C})$ 

# ACCESS SERVICE

#### 6. <u>Switched Access Service</u> (Cont'd)

6.1 <u>General</u> (Cont'd)

### 6.1.1 Description and Provision of Switched Access Service Arrangements (Cont'd)

### (A) <u>Description</u> (Cont'd)

Feature Groups are arranged for either originating, terminating or two-way calling, based on the customer end office switching capacity ordered. Originating calling permits the delivery of calls from Telephone Exchange Service locations to the customer designated premises or when used in conjunction with IPG as described in Section 6.8.1(M), following, from Telephone Exchange Service locations to the IPG SWC. Terminating calling permits the delivery of calls from the customer designated premises to Telephone Exchange Service locations or when used in conjunction with IPG as described in Section 6.8.1(M), following, from the IPG Switch to Telephone Exchange Service. Two-way calling permits the delivery of calls in both directions, but not simultaneously. The Telephone Company will determine the type of calling to be provided unless the customer requests that a different type of directional calling is to be provided. In such cases, the Telephone Company will work cooperatively with the customer to determine the directionality.

There are various optional features associated with Local Transport, Common Switching and Transport Termination available with the Feature Groups. In addition, the Interim NXX Translation and Operator Transfer Service optional features are available with Feature Group C and Feature Group D.

Operator Transfer Services will be provided over FGC or FGD switched access service trunks from the operator service location to the customer's premises. Where required by technical limitations, a separate FGC or FGD trunk group will be established for Operator Transfer Service. The operator service location will provide trunk answer and disconnect supervisory signaling to the customer.

Detailed descriptions of each of the available Feature Groups are set forth in 6.5 through 6.9 following. Each Feature Group is described in terms of its specific physical characteristics and calling capabilities, the optional features available for use with it and the standard testing capabilities.

The Common Switching and Transport Termination optional features, which are described in 6.9 following, unless specifically stated otherwise, are available at all Telephone Company end office switches.

# 6. <u>Switched Access Service</u> (Cont'd)

6.1 <u>General</u> (Cont'd)

## 6.1.1 Description and Provision of Switched Access Service Arrangements (Cont'd)

(B) <u>Manner of Provision</u>

Switched Access is furnished in either quantities of lines or trunks, or in busy hour minutes of capacity (BHMCs). FGA Access and FGB Access are furnished on a per-line or per-trunk basis respectively. FGC Access and FGD Access are furnished on a BHMC basis and on a per trunk basis as set forth in 5.2 preceding. ESALT may only be used in conjunction with FGD Access.

BHMCs are differentiated by type and directionality of traffic carried over a Switched Access Service arrangement. Differentiation of traffic among BHMC types is necessary for the Telephone Company to properly design Switched Access Service to meet the traffic carrying capacity requirement of the customer.

There are three major BHMC categories identified as: Originating, Terminating and Directory Assistance. Originating BHMCs represent access capacity within a LATA for carrying traffic from the end user to the customer or when used in conjunction with Internet Protocol Gateway Access Service, Originating BHMCs represent capacity within the operating territory of the Telephone Company for carrying traffic between the end user and an IPG SWC; Terminating BHMCs represent access capacity within a LATA for carrying traffic from the customer to the end user; or when used in conjunction with Internet Protocol Gateway Access Service, Terminating BHMCs represent capacity within the operating territory of the Telephone Company for carrying traffic between the end user and an IPG SWC; and, Directory Assistance BHMCs represent access capacity within a LATA for carrying Directory Assistance traffic from the customer to a Directory Assistance location. When ordering capacity for FGC Access or FGD Access in BHMCs, the customer must at a minimum specify such access capacity in terms of Originating BHMCs and/or Terminating BHMCs.

Transmittal No. 197

Issued: June 16, 2016

Effective: July 1, 2016

- 6. <u>Switched Access Service</u> (Cont'd)
  - 6.1 <u>General</u> (Cont'd)
    - 6.1.1 Description and Provision of Switched Access Service Arrangements (Cont'd)
      - (B) <u>Manner of Provision</u> (Cont'd)

Because some customers will wish to further segregate their originating traffic into separate trunk groups, or because segregation may be required by network considerations originating BHMCs are further categorized into Domestic, 700, 800, 900, Operator, IDDD and Operator Transfer Services. Domestic BHMCs represent access capacity for carrying only domestic traffic other than 700, 800, 900, Operator and Operator Transfer Services traffic; IDDD BHMCs represent access capacity for carrying only international traffic; and, 700, 800, 900, Operator and Operator Transfer Services BHMCs represent access capacity for carrying, respectively, only 700, 800, 900, Operator or Operator Transfer Services traffic. When ordering such types of access capacity, the customer must specify Domestic, 700, 800, 900, Operator, IDDD or Operator Transfer Services BHMCs.

#### 6.1.2 Ordering Options and Conditions

Switched Access Service is ordered under the Access Order provisions set forth in 5.2 preceding. Also, included in that section are regulations concerning miscellaneous service order charges which may be associated with Switched Access Service ordering (e.g., Service Date Changes, Cancellations, etc.).

#### 6.1.3 Rate Categories

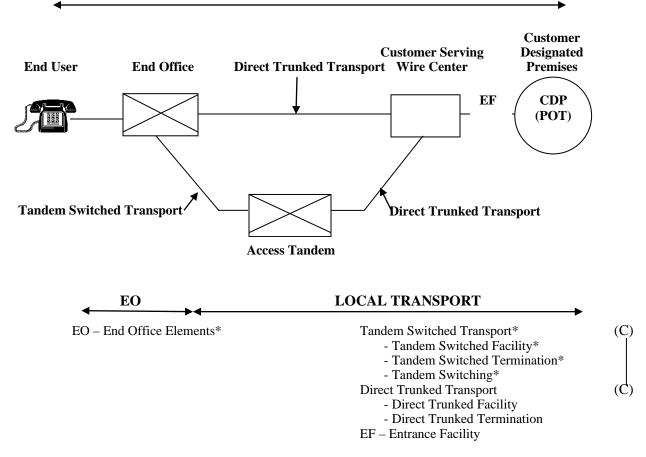
There are four rate categories which apply to Switched Access Service:

- Local Transport (described in 6.1.3(A) following)
- End Office (described in 6.1.3(B) following)
- Chargeable Optional Features (described in 6.1.3(C) following)
- Common Line (described in Section 3 preceding)

# 6. <u>Switched Access Service</u> (Cont'd)

- 6.1 <u>General</u> (Cont'd)
  - 6.1.3 Rate Categories (Cont'd)

The following diagram depicts a generic view of the components of Switched Access Service and the manner in which the components are combined to provide a complete Access Service.



### SWITCHED ACCESS SERVICE

\*As of July 1, 2021, for originating toll free minutes only, end office rate elements (i.e., Local Switching and Information Surcharge) are listed in Section 17.2.3(A) and (B), following, and the Joint Tandem Switched Transport rate element in Section 17.2.2, following, is applied per tandem as set forth in Section 6.1.3(A), following, in lieu of the Tandem Switched Facility, Tandem Switched Termination and Tandem Switching rate elements.

Transmittal No. 238

(N)

(Ň)

- 6. Switched Access Service (Cont'd)
  - General (Cont'd) 6.1
    - 6.1.3 Rate Categories (Cont'd)
      - (A) Local Transport

The Local Transport rate category establishes the charges related to the transmission and tandem switching facilities between the customer designated premises and the end office switch(es), which may be a Remote Switching Module(s) or WATs Serving Office, where the customer's traffic is switched to originate or terminate the customer's communications. When used in conjunction with IPG as specified in Section 16.9, following, the Local Transport rate category establishes the charges related to the transmission and tandem switching facilities between the IPG SWC and the end office switch(es) to terminate the customer's communications. Mileage measurement rules are set forth in Section 6.4.6, following and in this section.

Local Transport is a two-way voice frequency transmission path composed of facilities determined by the Telephone Company. The two-way voice frequency transmission path permits the transport of calls in the originating direction (from the end user end office switch to the customer designated premises) and in the terminating direction (from the customer designated premises to the end office switch), but not simultaneously. The voice frequency transmission path may be comprised of any form or configuration of plant capable of and typically used in the telecommunications industry for the transmission of voice and associated telephone signals within the frequency bandwidth of approximately 300 to 3000 Hz. The customer must specify the choice of facilities (i.e., Voice Grade 2 or 4 wire or High Capacity DS1 or DS3, Synchronous Optical Channel OC3 or OC12 or ESALT 2 Mbps, 10 Mbps, or 50 Mbps) to be used in the provision of the Direct Trunked Transport or Entrance Facility. High Capacity DS1 or DS3, Synchronous Optical Channel and ESALT facilities are only available at wire centers identified in NATIONAL EXCHANGE CARRIER ASSOCIATION, INC. TARIFF F.C.C. NO. 4, WIRE CENTER INFORMATION.

Except when ordering ESALT or Local Transport associated with IPG, the customer must specify when ordering (1) whether the service is to be directly routed to an end office switch or through an access tandem switch, and (2) the type of Direct Trunked Transport and whether it will overflow to Tandem Switched Transport when service is directly routed to an end office, (3) the type of Entrance Facility, (4) the directionality of the service, and (5) when multiplexing is required, the hub(s) at which the multiplexing will be provided. When ordering ESALT, the customer must specify: (1) the ESALT-equipped SWC and (2) the end office switch(es) to which the customer wants to terminate interexchange voice traffic originated on its IP based network and/or receive interexchange voice traffic originated on the Telephone Company's network. When ordering Local Transport associated with IPG, the customer must specify when ordering (1) the IPG switch and (2) the end office switch(es) to which the IPG customer wants to terminate interexchange voice traffic originated on its IP based network and/or receive interexchange voice traffic originated on the Telephone Company's network.

Transmital No. 197

 $(\mathbf{C})$ 

(C)

(C)

(N)

(Ç)

(C)

(C)

### ACCESS SERVICE

### 6. <u>Switched Access Service</u> (Cont'd)

- 6.1 <u>General</u> (Cont'd)
  - 6.1.3 <u>Rate Categories</u> (Cont'd)
    - (A) Local Transport (Cont'd)

When service is to be routed through an access tandem switch, the facility between the serving wire center and the tandem will be provided as Direct Trunked Transport.

When the customer has both Tandem Switched Transport and Direct Trunked Transport at the same end office that is not collocated with a tandem, the customer will be provided Alternate Traffic Routing as set forth in 6.4.6 following.

Direct Trunked Transport is available at all tandems and at all end offices except those end offices identified in NATIONAL EXCHANGE CARRIER ASSOCIATION, INC. TARIFF F.C.C. NO. 4, as not having the capability to provide Direct Trunked Transport. Direct Trunked Transport is not available: (1) from end offices that provide equal access through a centralized equal access arrangement, (2) from end offices that lack recording or measurement capability.

Normally, Direct Trunked Transport of originating 800 series type calls(x)from an end office is available only from Service Switching Point (SSP)equipped end officesequipped end offices. However, certain non-SSP equipped end officescan accommodate direct trunking of originating 800 series type calls.These end offices are also identified in NATIONAL EXCHANGE(x)CARRIER ASSOCIATION, INC., TARIFF F.C.C. No. 4.(x)

Unless otherwise ordered by the F.C.C., where the Telephone Company elects to provide equal access through a centralized equal access arrangement, the Telephone Company will designate the serving wire center. The designated SWC will normally be that wire center which provides dial tone to the telephone company centralized Equal Access tandem office identified in NATIONAL EXCHANGE CARRIER ASSOCIATION, INC. TARIFF F.C.C. NO. 4.

(x) Issued pursuant to Special Permission No. 96-212 of the Federal Communications Commission.

- 6. <u>Switched Access Service</u> (Cont'd)
  - 6.1 <u>General</u> (Cont'd)
    - 6.1.3 <u>Rate Categories</u> (Cont'd)
      - (A) Local Transport (Cont'd)

When service is provided in cooperation with a non telephone company provider of centralized Equal Access, the SWC will be that wire center which would normally provide dial tone to the telephone company point of interconnection with the non telephone company provider of centralized Equal Access specified in the tariff of the centralized Equal Access provider. Those Telephone Company offices providing equal access through centralized arrangements are identified in NATIONAL EXCHANGE CARRIER ASSOCIATION, INC. TARIFF F.C.C. NO. 4.

**(⊅)** 

(D)

### 6. <u>Switched Access Service</u> (Cont'd)

- 6.1 <u>General</u> (Cont'd)
  - 6.1.3 <u>Rate Categories</u> (Cont'd)
    - (A) Local Transport (Cont'd)

Local Transport is provided at the rates and charges set forth in 17.2.2 following. The application of these rates with respect to individual Feature Groups is as set forth in 6.4.1(C) following.

When more than one Telephone Company is involved in providing the Switched Access Service, the Local Transport rates are applied as set forth in 2.4.7 preceding.

The Local Transport Rate Category includes the following classes of rate<br/>elements: (1) Entrance Facility, (2) Direct Trunked Transport,<br/>(3) Tandem Switched Transport, (4) Multiplexing, (5) Add/Drop<br/>Multiplexing, (6) Customer Node, (7) Interface Groups,<br/>(8) Nonchargeable Optional Features, and (9) Chargeable Optional<br/>Features.(C)<br/>(C)<br/>(C)

#### (1) <u>Entrance Facility</u>

The Entrance Facility recovers a portion of the costs associated with a communications path between a customer designated premises and the serving wire center of that premises. Included as part of the Entrance Facility is a standard channel interface arrangement which defines the technical characteristics associated with the type of facilities to which the access service is to be connected at the customer designated premises and the type of signaling capability, if any.

Eight types of Entrance Facility are available: (1) Voice Grade 2 or 4 wire (an analog channel with an approximate bandwidth of 300 to 3000 Hz), (2) High Capacity DS1 (an isochronous serial digital channel with a rate of 1.544 Mbps) (3) High Capacity DS3 (and isochronous serial digital channel with a rate of 44.736 Mbps), (4) Synchronous Optical Channel OC3-a synchronous optical channel with a rate of 155.52 Mbps, (5) Synchronous Optical Channel OC12-a synchronous optical channel with a rate of 622.08 Mbps, (6) ESALT 2 Mbps (an Ethernet packet based channel with a rate of 2 Mbps), (7) ESALT 10 Mbps (an Ethernet packet based channel with a rate of 50 Mbps). The minimum period for which a High Capacity DS3, Synchronous Optical Channel or Ethernet Switched Access Local Transport Entrance Facility is provided is twelve months.

Transmittal No. 197

(C)

(C)

(C)

- 6. <u>Switched Access Service</u> (Cont'd)
  - 6.1 <u>General</u> (Cont'd)
    - 6.1.3 <u>Rate Categories</u> (Cont'd)
      - (A) <u>Local Transport</u> (Cont'd)
        - (1) <u>Entrance Facility</u> (Cont'd)

One charge applies for each Entrance Facility that is terminated at a customer designated premises. This charge specified in Section 17.2.2 following will apply even if the customer designated premises and the serving wire center are collocated in a Telephone Company building.

A customer's Local Transport may be connected to the Entrance Facility of another customer, providing the other customer submits a letter of authorization for this connection and assumes full responsibility for the cost of the Entrance Facility.

(2) <u>Direct Trunked Transport</u>

The Direct Trunked Transport rate elements recover a portion of the cost associated with a communications path or circuits dedicated to the use of a single customer between:

- the serving wire center and an end office,
- the serving wire center and a tandem,
- the serving wire center and a hub,
- a hub and an end office,
- the serving wire center and an ADM equipped wire center where add/drop multiplexing functions are performed,
- an ADM equipped wire center and an end office.

Except as specified above for High Capacity DS3, Synchronous Optical Channel and Ethernet Switched Access Local Transport, Direct Trunked Transport is available to all tandems and to all end offices except those end offices identified in NATIONAL EXCHANGE CARRIER ASSOCIATION, INC. TARIFF F.C.C. NO. 4, WIRE CENTER INFORMATION as not having the capability to provide Direct Trunked Transport.

Direct Trunked Transport is not available: (1) from end offices that provide equal access through a centralized equal access arrangement, (2) from end offices that lack recording or measurement capability.

Normally, Direct Trunked Transport of originating 800 series type calls from an end office is available only from Service Switching Point (SSP) equipped end offices. However, certain non-SSP equipped end offices can accommodate direct trunking of originating 800 series type calls. These end offices are also identified in NATIONAL EXCHANGE CARRIER ASSOCIATION, INC., TARIFF F.C.C. No. 4.

Transmittal No. 197

(C)

(Ċ)

(C)

(C)

(C)

(C)

(C)

(C)

(C)

(M)

(M)

### ACCESS SERVICE

- 6. <u>Switched Access Service</u> (Cont'd)
  - 6.1 <u>General</u> (Cont'd)
    - 6.1.3 <u>Rate Categories</u> (Cont'd)
      - (A) <u>Local Transport</u> (Cont'd)
        - (2) <u>Direct Trunked Transport</u> (Cont'd)

Eight types of Direct Trunked Transport are available: (1) Voice Grade (an analog channel with an approximate bandwidth of 300 to 3000 Hz), (2) High Capacity DS1 (an isochronous serial digital channel with a rate of 1.544 Mbps), and (3) High Capacity DS3 (an isochronous serial digital channel with a rate of 44.736 Mbps), (4) Synchronous Optical Channel OC3-a synchronous optical channel with a rate of 155.52 Mbps, (5) Synchronous Optical Channel OC12-a synchronous optical channel with a rate of 622.08 Mbps, (6) ESALT 2 Mbps (an Ethernet packet based channel with a rate of 2 Mbps), (7) ESALT 10 Mbps (an Ethernet packet based channel with a rate of 10 Mbps) and (8) ESALT 50 Mbps (an Ethernet packet based channel with a rate of 50 Mbps). The minimum period for which a High Capacity DS3 or Ethernet Switched Access Local Transport Direct Trunked Transport is provided is twelve months.

High Capacity DS3 Direct Trunked Transport can not be terminated at end offices that are not identified as hub offices that provide DS3 to DS1 multiplexing. Synchronous Optical Channel Service OC3 or OC12 Direct Trunked Transport can not be terminated as end offices that are not identified as ADM equipped wire centers that provide OC3 to DS1 or OC12 to OC3 Add/Drop Multiplexing. ESALT 2 Mbps, 10 Mbps or 50 Mbps Direct Trunked Transport can not be terminated at end offices, host offices or tandem offices that are not identified as ESALTequipped wire centers in NATIONAL EXCHANGE CARRIER ASSOCIATION, INC. TARIFF F.C.C. NO. 4, WIRE CENTER INFORMATION. Additionally, DS1 Direct Trunked Transport can not be terminated at end offices that are not identified as hub offices that provide DS1 to Voice Grade multiplexing or are not electronic end offices. Offices that provide multiplexing and add/drop multiplexing functions are identified in NATIONAL EXCHANGE CARRIER ASSOCIATION, INC. TARIFF F.C.C. NO. 4, WIRE CENTER INFORMATION.

Except as specified below for ESALT, Direct Trunked Transport rates consist of a Direct Trunked Facility rate specified in Section 17.2.2 following which is applied on a per mile basis and a Direct Trunked Termination rate which is applied at each end of each measured segment of the Direct Trunked Facility (e.g., at the end office, hub, tandem, and serving wire center).

Certain material previously found on this page now appears on Original Page 6-10.1.3.

- 6. <u>Switched Access Service</u> (Cont'd)
  - 6.1 <u>General</u> (Cont'd)
    - 6.1.3 <u>Rate Categories</u> (Cont'd)
      - (A) <u>Local Transport</u> (Cont'd)
        - (2) <u>Direct Trunked Transport</u> (Cont'd)

Direct Trunked Transport rates for ESALT consist of: 1) an ESALT Direct Trunked Facility (DTF) rate specified in Section 17.2, following, which is applied on a per facility basis based on the capacity ordered by the customer (i.e., 2 Mbps, 10 Mbps or 50 Mbps) and on whether the ESALT DTF is provided entirely within the Telephone Company's operating territory or jointly provided with another telephone company to a serving wire center located outside of the Telephone Company's operating territory and 2) an ESALT Direct Trunked Termination (DTT) rate specified in Section 17.2, following, which is applied at each end of the ESALT DTF (i.e., at the serving wire center serving the customer's designated premises and either the end office, host office, or tandem office) at the same capacity as the capacity of the associated ESALT Direct Trunked Facility segment.

The type of ESALT Direct Trunked Facility required will depend upon the configuration of the customer's service as follows:

- ESALT DTF-E1 is required when the ESALT SWC and SWC serving the customer designated premises are located within the Telephone Company's operating territory.
- ESALT DTF-E2 is required when the customer designated premises is located outside of the Telephone Company's operating territory in an adjacent operating territory and the ESALT is jointly provided with another telephone company.

(N)

(Ŋ)

- 6. <u>Switched Access Service</u> (Cont'd)
  - 6.1 <u>General</u> (Cont'd)
    - 6.1.3 <u>Rate Categories</u> (Cont'd)
      - (A) <u>Local Transport</u> (Cont'd)
        - (2) <u>Direct Trunked Transport</u> (Cont'd)
          - ESALT DTF-E3 is required when the customer designated premises is located outside of the Telephone Company's operating territory in a non-adjacent operating territory where the airline distance between the ESALT SWC and SWC serving the customer designated premises is 50 airline miles or less and the ESALT is jointly provided with another telephone company.
          - ESALT DTF-E4 is required when the customer designated premises is located outside of the Telephone Company's operating territory in a non-adjacent operating territory where the airline distance between the ESALT SWC and SWC serving the customer designated premises is between 51 and 75 airline miles and the ESALT is jointly provided with another telephone company. When the customer designated premises is located in a non-adjacent operating territory, ESALT is not available when the airline distance between the SWC serving the customer designated premises and the ESALT SWC is greater than 75 airline miles.

(N)

(N)

- 6. <u>Switched Access Service</u> (Cont'd)
  - 6.1 <u>General</u> (Cont'd)
    - 6.1.3 <u>Rate Categories</u> (Cont'd)
      - (A) <u>Local Transport</u> (Cont'd)
        - (2) <u>Direct Trunked Transport</u> (Cont'd)

When the Direct Trunked Facility mileage is zero, neither the Direct Trunked Facility rate nor the Direct Trunked Termination rate will apply.	(M) (M)
The minimum period for which High Capacity DS3, Synchronous Optical Channel or Ethernet Switched Access Local Transport Direct Trunked Transport is provided is twelve months.	(N)   (N)

Certain material on this page formerly appeared on 1st Revised Page 6-10.1

Transmittal No. 197

Effective: July 1, 2016

- 6. <u>Switched Access Service</u> (Cont'd)
  - 6.1 <u>General</u> (Cont'd)
    - 6.1.3 <u>Rate Categories</u> (Cont'd)
      - (A) <u>Local Transport</u> (Cont'd)
        - (2) <u>Direct Trunked Transport</u> (Cont'd)

The Direct Trunked Facility rate recovers a portion of the costs of transmission facilities, including intermediate transmission network equipment, between the end points of the interoffice circuits.

The Direct Trunked Termination rate specified in Section 17.2.2 following recovers a portion of the costs of the network equipment that is necessary for the termination of each end of the Direct Trunked Facility.

(3) <u>Tandem Switched Transport</u>

The Tandem Switched Transport rate elements recover tandem switching costs and a portion of the costs associated with the communications path between a tandem and an end office on circuits that are switched at a tandem switch, or between a host and a remote switch.

Tandem Switched Transport rates consist of a Tandem Switching rate, a Tandem Switched Facility rate, and a Tandem Switched Termination rate. For originating toll free minutes only, a Joint Tandem Switched Transport rate applies in lieu of the Tandem Switching, Tandem Switched Facility and Tandem Switched Termination rates and is only billed by the tandem company that performs the tandem switching function. The Tandem Switching rate is applicable at the Tandem, when a customer orders Direct Trunk Transport to the tandem and Tandem Switched Transport from the tandem to the end office.

In those instances where an SSP equipped end office is capable of handling 800 SAC Traffic on a direct trunked basis but incapable of handling 888 SAC traffic on a direct trunked basis, a full credit will be provided for Tandem Switched Transport Charges associated with FGC and FGD service for 888 SAC traffic delivered at the tandem.

This results in all 800 series traffic being rated as direct trunked transport regardless of whether the SSP equipped end office is capabile of handling 888 SAC traffic on a direct trunked basis. Those SSP equipped end offices that cannot accommodate direct trunking of originating 888 SAC traffic are identified in NATIONAL EXCHANGE CARRIER ASSOCIATION, INC. TARIFF F.C.C. NO. 4, WIRE CENTER INFORMATION.

Transmittal No. 238

 $(\mathbf{C})$ 

(C)

(C)

(C)

## ACCESS SERVICE

- 6. <u>Switched Access Service</u> (Cont'd)
  - 6.1 <u>General</u> (Cont'd)
    - 6.1.3 Rate Categories (Cont'd)
      - (A) Local Transport (Cont'd)
        - (3) <u>Tandem Switched Transport</u> (Cont'd)
          - (a) The Tandem Switching rate recovers a portion of the costs of switching traffic through an access tandem. The Tandem Switching rate specified in 17.2.2 following is applied on a per access minute per tandem basis for all originating (excluding toll free) and all terminating minutes of use switched at the tandem. Tandem locations are identified in NATIONAL EXCHANGE CARRIER ASSOCIATION, INC. TARIFF F.C.C. No. 4, WIRE CENTER INFORMATION.
          - (b) The Tandem Switched Facility rate recovers a portion of the costs of the transmission facilities, including intermediate transmission circuit equipment, between the end points of the interoffice circuits. The Tandem Switched Facility rate specified in Section 17.2.2 following is applied on a per access minute per mile basis for all originating (excluding toll free) and terminating minutes of use routed over the facility.
          - (c) The Tandem Switched Termination rate recovers a portion of the costs of the circuit equipment that is necessary for the termination of each end of the Tandem Switched Facility. The Tandem Switched Termination rate specified in Section 17.2.2 following is applied on a per access minute basis for all originating (excluding toll free) and terminating minutes of use routed over the facility) at each end of each measured segment of Tandem Switched Facility (e.g., at the end office, Feature Group A dial tone office, host office, tandem, and serving wire center). When the Tandem Switched Facility mileage is zero, neither the Tandem Switched Facility rate nor the Tandem Switched Termination rate will apply.

(N)

# ACCESS SERVICE

# 6. <u>Switched Access Service</u> (Cont'd)

- 6.1 <u>General</u> (Cont'd)
  - 6.1.3 <u>Rate Categories</u> (Cont'd)
    - (A) <u>Local Transport</u> (Cont'd)
      - (3) <u>Tandem Switched Transport</u> (Cont'd)
        - (d) The Joint Tandem Switched Transport rate specified in Section 17.2.2, following, is applied on a per originating toll free access minute per tandem basis in lieu of the Tandem Switching, Tandem Switched Facility, and Tandem Switched Termination rates and is only billed by the tandem company that performs the tandem switching function. (N)

(D)

(D)

# ACCESS SERVICE

- 6. <u>Switched Access Service</u> (Cont'd)
  - 6.1 <u>General</u> (Cont'd)
    - 6.1.3 <u>Rate Categories</u> (Cont'd )
      - (A) <u>Local Transport</u> (Cont'd)

- 6. <u>Switched Access Service</u> (Cont'd )
  - 6.1 <u>General</u> (Cont'd)
    - 6.1.3 Rate Categories (Cont'd)
      - (A) <u>Local Transport</u> (Cont'd)
        - (4) <u>Multiplexing</u>

DS3 to DS1 Multiplexing charges specified in Section 17.2.2 following apply when a High Capacity DS3 Entrance Facility or High Capacity DS3 Direct Trunked Facility is connected with High Capacity DS1 Direct Trunked Transport. The DS3 to DS1 multiplexer will convert a 44.736 Mbps channel to 28 DS1 channels using digital time division multiplexing. DS1 to Voice Grade Multiplexing charges apply when a High Capacity DS1 Entrance Facility or High Capacity DS1 Direct Trunked Facility is connected with Voice Grade Direct Trunked Transport. However, a DS1 to Voice Grade Direct Trunked Transport. However, a DS1 to Voice Grade Multiplexing charge does not apply when a High Capacity DS1 Entrance Facility or High Capacity DS1 Direct Trunked Transport is terminated at an electronic end office and only Switched Access Service is provided over the DS1 facility (<u>i.e.</u>, Voice Grade Special Access channels are not derived). The DS1 to Voice Grade multiplexer will convert a 1.544 Mbps channel to 24 Voice Grade channels.

Multiplexing is only available at wire centers identified in NATIONAL EXCHANGE CARRIER ASSOCIATION, INC. TARIFF F.C.C NO. 4, WIRE CENTER INFORMATION. (T)

- 6. <u>Switched Access Service</u> (Cont'd )
  - 6.1 <u>General</u> (Cont'd)
    - 6.1.3 <u>Rate Categories</u> (Cont'd)
      - (A) <u>Local Transport</u> (Cont'd)
        - (5) <u>Add/Drop Multiplexing</u>

Add/Drop Multiplexing provides a type of multiplexing function in connection with Synchronous Optical Channel Service that allows lower level signals to be added or dropped from a high speed optical carrier channel within a Telephone Company wire center.

The Add/Drop Multiplexing Central Office Port charge specified in Section 17.2.2, following, applies to the interface provided at a Telephone Company wire center for the purpose of adding or dropping lower capacity services from Synchronous Optical Channel Entrance Facilities or Direct Trunked Transport. Central Office Ports are available at the following speeds:

Central Office Port	Speed
OC3	155.52 Mbps
DS3	44.736 Mbps
DS1	1.544 Mbps

OC12 service may only be multiplexed to OC3 channels.

When an OC3 channel is derived from an OC12 service and is further multiplexed to obtain DS3 service, a DS3 port charge will apply in addition to the OC3 port charge.

When a DS3 channel is derived from an OC3 service and is further multiplexed to obtain DS1 service, a DS3 to DS1 Multiplexing charge will apply in addition to the DS3 port charge.

When a DS1 channel is directly derived from an OC3 service, a DS1 port charge will apply.

When a DS1 channel is further multiplexed to a lower level signal, a DS1 to Voice Grade Multiplexing charge will also apply.

Add/Drop Multiplexing is only available at wire centers identified in NATIONAL EXCHANGE CARRIER ASSOCIATION, INC. TARIFF F.C.C. NO. 4 WIRE CENTER INFORMATION.

Transmittal No. 197

(N)

(N)

 $(\mathbf{N})$ 

### ACCESS SERVICE

- 6. <u>Switched Access Service</u> (Cont'd )
  - 6.1 <u>General</u> (Cont'd)
    - 6.1.3 <u>Rate Categories</u> (Cont'd)
      - (A) <u>Local Transport</u> (Cont'd)
        - (6) <u>Customer Node</u>

A Customer Node charge specified in Section 17.2.2, following, applies when the Telephone Company provides terminal equipment at the customer designated premises for termination of a Synchronous Optical Channel Entrance Facility. Such equipment may be used to convert the signal from an optical to electrical format. The Customer Node charge is determined by the level of optical service (i.e., OC3 or OC12) delivered to the premises. Each Customer Node must be configured with one or more Customer Premises Ports.

Customer Premises Port charges specified in Section 17.2.2, following, apply in conjunction with the Customer Node charge. Each Customer Premises Port provides the interface to derive a lower capacity service at the customer premises. The type and quantity of ports is determined by the customer and is based on the type of Customer Node selected and the number of DS1, DS3, STS-1 and/or OC3 channels ordered. Customer Premises Ports are available at the following speeds:

Customer Premises Port	Speed
OC3	155.52 Mbps
STS-1	51.84 Mbps
DS3	44.736 Mbps
DS1	1.544 Mbps

(T)

(T)

(N)

(N)

## ACCESS SERVICE

### 6. <u>Switched Access Service</u> (Cont'd)

- 6.1 <u>General</u> (Cont'd)
  - 6.1.3 Rate Categories (Cont'd)
    - (A) Local Transport (Cont'd)
      - (7) <u>Interface Groups</u>

Ten Interface Groups are provided for terminating the Entrance Facility at the customer's designated premises. Technical specifications concerning the available interface groups are set forth in 15.1 following.

(8) <u>Nonchargeable Optional Features</u>

Where transmission facilities permit, the individual transmission path between the customer's designated premises and the first point of switching, may at the option of the customer, be provided with the following optional features as set forth and described in 15.1.1(E) following.

- Supervisory Signaling
- Customer Specified Entry Switch Receive Level
- Customer Specification of Local Transport Termination

In addition to the above, Shared SONET Interoffice Ring Transport (SSRIT) is available as a nonchargeable optional feature with High Capacity DS3 or Synchronous Optical Channel Local Transport service from wire centers identified in the NATIONAL EXCHANGE CARRIER ASSOCIATION, INC. TARIFF F.C.C. NO. 4, WIRE CENTER INFORMATION. The SSRIT feature is set forth and described in Sections 7.10.3(H) and 7.11.3(D), following.

When a customer subscribes to Common Channel Signaling Network Connection Service (CCSNC Service), the following optional features are made available and are described in 6.9.1 following.

- Signaling System 7 (SS7) Signaling
- Calling Party Number
- Carrier Selection Parameter
- Charge Number Parameter

(T)

(C)

(C)

# ACCESS SERVICE

### 6. <u>Switched Access Service</u> (Cont'd)

- 6.1 <u>General</u> (Cont'd)
  - 6.1.3 Rate Categories (Cont'd)

(A) Local Transport (Cont'd)

(9) <u>Chargeable Optional Features</u>

Common Channel Signaling, Signaling System 7 (CCS/SS7) Network Connection (CCSNC) Service provides a signaling path between a customer's designated Signaling Point of Interface (SPOI) and a Telephone Company's Signaling Transfer Point (STP). CCSNC is provided as set forth in 6.9.5 following.

Toll Free Database Access Service is provided to all customers in conjunction with FGC and FGD switched access service. A Basic or Vertical Feature Query charge, as set forth in 17.2.2 following, is assessed for each query for each completed query returned from the toll free database whether or not the actual call is delivered to the customer. The query is considered completed when the appropriate call routing information is returned to the Service Switching Point (SSP) that launched the query and the results are transmitted to the next company in the call path. If the originating company transmits the results of the query, it will assess the query charge per call. However, when the originating company is unable to do so, the next company in the call path that is able to launch and transmit the results of the query will assess the query charge. Only one query charge per call may be assessed.

The Basic Query provides the identification of the customer to whom the call will be delivered and includes area of service routing which allows routing of 800 series type calls by telephone companies to different interexchange carriers based on the Local Access Transport Area (LATA) in which the call originates. The Vertical Feature Query provides this same customer identification function in addition to vertical features which may include: (1) call validation (ensuring that calls originate from subscribed service areas); (2) POTS translation of 800 series numbers (which is generally necessary for the routing of 800 series type calls); (3) alternate POTS translation (which allows subscribers to vary the routing of 800 series type calls based on factors such as time of day, place of origination of the call, etc.); and (4) multiple carrier routing (which allows subscribers to route to different carriers based on factors similar to those in (3)).

- 6. <u>Switched Access Service</u> (Cont'd)
  - 6.1 <u>General</u> (Cont'd)
    - 6.1.3 <u>Rate Categories</u> (Cont'd)

### (A) Local Transport (Cont'd)

(7) <u>Chargeable Optional Features</u> (Cont'd)

When ordered for use with ESALT Direct Trunked Facility provided entirely within the Telephone Company's operating territory, the ESALT Real Time Class of Service/Quality of Service (RT CoS/QoS) option provides service performance commitments on transmissions using the Telephone Company's Ethernet local transport network. ESALT RT CoS/QoS is provided as set forth in Section 6.9.3(E), following.

When ordered for use with ESALT Entrance Facility, the ESALT Entrance Facility Protection (ESALT EFP) option provides backup protection using the Telephone Company's Ethernet local transport network. ESALT EFP is provided as set forth in Section 6.9.3(F), following.

#### (B) End Office

The End Office rate category establishes the charges related to the local end office switching and end user termination functions necessary to complete the transmission of Switched Access communications to and from the end users served by the local end office. The End Office rate category includes the Local Switching and Information Surcharge rate elements. (M)

(N)

(N)

(M)

Certain material currently found on this page previously appeared on 2nd Revised Page 6-12.

Transmittal No. 197

Effective: July 1, 2016

## 6. <u>Switched Access Service</u> (Cont'd)

- 6.1 <u>General</u> (Cont'd)
  - 6.1.3 <u>Rate Categories</u> (Cont'd)
    - (B) <u>End Office</u> (Cont'd)
      - (1) Local Switching

The Local Switching rate element establishes the charges related to the use of end office switching equipment, the terminations in the end office of end user lines, the terminations of calls at Telephone Company Intercept Operators or recordings, the STP costs, and the SS7 signaling function between the end office and the Signaling Transfer Point.



(D)

(C)

Issued: December 17, 1997

## 6. <u>Switched Access Service</u> (Cont'd)

- 6.1 <u>General</u> (Cont'd)
  - 6.1.3 <u>Rate Categories</u> (Cont'd)
    - (B) End Office (Cont'd)
      - (1) Local Switching (Cont'd)

Local Switching does not apply to Feature Groups B and D Switched Access Services associated with Wireless Switching Centers (WSCs) directly interconnected to a Telephone Company access tandem office.

Where end offices are appropriately equipped, international dialing may be provided as a capability associated with Local Switching which provides local dial switching for Feature Groups C and D. International dialing provides the capability of switching international calls with service prefix and address codes having more digits than are capable of being switched through a standard FGC or FGD equipped end office.

Rates for Local Switching are set forth in 17.2.3 following. For originating toll free minutes only, a different Local Switching rate is specified in Section 17.2.3, following. The application of these rates with respect to individual Feature Groups is as set forth in 6.4.1(C) following.

There are four types of functions included in the Local Switching rate element: Common Switching, Transport Termination, Line Termination and Intercept. These are described in (a) through (d) following.

Transmittal No. 238

(Ċ)

- 6. <u>Switched Access Service</u> (Cont'd)
  - 6.1 <u>General</u> (Cont'd)
    - 6.1.3 <u>Rate Categories</u> (Cont'd)
      - (B) <u>End Office</u> (Cont'd)
        - (1) <u>Local Switching</u> (Cont'd)
          - (a) <u>Common Switching</u>

Common Switching provides the local end office switching functions associated with the various access (i.e., Feature Group) switching arrangements. The Common Switching arrangements provided for the various Feature Group arrangements are described in 6.5 through 6.9 following.

Included as part of Common Switching are various nonchargeable optional features which the customer can order to meet the customer's specific communications requirements. These optional features are described in 6.9.1 following.

(b) <u>Transport Termination</u>

Transport Termination functions provide for the line or trunk side arrangements which terminate the Local Transport facilities. Included as part of these functions are various nonchargeable optional termination arrangements. These optional terminating arrangements are described in 6.9.2 following.

The number of Transport Terminations provided will be determined by the Telephone Company as set forth in 6.2.5 following.

- 6. <u>Switched Access Service</u> (Cont'd)
  - 6.1 <u>General</u> (Cont'd)
    - 6.1.3 <u>Rate Categories</u> (Cont'd)
      - (B) <u>End Office</u> (Cont'd)
        - (1) <u>Local Switching</u> (Cont'd)
          - (c) <u>Line Termination</u>

Line Termination provides for the terminations of end user lines in the local end office. There are two types of Line Terminations, i.e., Common Line Terminations and Special Access Service Terminations utilized in the provision of WATS or WATS-type services at Telephone Company designated WATS Serving Offices.

The above Special Access Service Terminations are differentiated by line side vs. trunk side terminations. In addition, there are various types of originating and terminating line side terminations depending on the type of signaling associated with the Special Access Service. Line side terminations are available with either dial pulse or dual tone multifrequency address signaling.

- 6. <u>Switched Access Service</u> (Cont'd)
  - 6.1 <u>General</u> (Cont'd)
    - 6.1.3 Rate Categories (Cont'd)
      - (B) <u>End Office</u> (Cont'd)
        - (1) <u>Local Switching</u> (Cont'd)
          - (d) <u>Intercept</u>

The Intercept function provides for the termination of a call at a Telephone Company Intercept operator or recording. The operator or recording tells a caller why a call, as dialed, could not be completed, and if possible, provides the correct number.

(2) <u>Information Surcharge</u>

Information Surcharge rates are assessed to a customer based on the total number of access minutes. Information Surcharge rates are as set forth in 17.2.3(B) following. For originating toll free minutes only, a different Information Surcharge rate is specified in Section 17.2.3, following. The application of these rates with respect to individual Feature Groups is as set forth in 6.4.1(C) following.

The Information Surcharge does not apply to Feature Groups B and D Switched Access Services associated with Wireless Switching Centers (WSCs) directly interconnected to a Telephone Company access tandem office.

The number of end office switching transmission paths will be determined as set forth in 6.2.5 following.

(C)(C)

- 6. <u>Switched Access Service</u> (Cont'd)
  - 6.1 <u>General</u> (Cont'd)
    - 6.1.3 <u>Rate Categories</u> (Cont'd)
      - (C) <u>Chargeable Optional Features</u>

Where facilities permit, the Telephone Company will, at the option of the customer, provide the following chargeable optional features.

(1) Interim NXX Translation

The Interim NXX Translation rate element provides for customer identification of non-data base services when calls are directed by end users in the 1+SAC+NXX-XXXX (e.g., 1+900+NXX-XXXX) format. The NXX codes are assigned to specific customers in conformance with the North American Numbering Plan (NANP). NXX code assignment(s) will be made by the Bellcore NANP Coordinator. The Telephone Company will use the NXX code to identify the customer to whose point of termination the traffic is to be delivered, (i.e., at appropriately equipped electronic end offices, access tandems or through contracted arrangements with other parties.) It is then the responsibility of the customer to do any further translation the customer deems necessary to route the call. Customer assigned NXX codes which have not been ordered will be blocked.

- 6. <u>Switched Access Service</u> (Cont'd)
  - 6.1 <u>General</u> (Cont'd)
    - 6.1.3 <u>Rate Categories</u> (Cont'd)
      - (C) <u>Chargeable Optional Features</u> (Cont'd)
        - (1) Interim NXX Translation (Cont'd)

A nonrecurring charge, as set forth in 17.2.1 following, is associated with this optional feature. This nonrecurring charge is assessed by the Telephone Company on a per order, per LATA or Market Area basis and is applied in lieu of the Access Order Charge specified in 17.4.1(A) following. The nonrecurring charge is assessed only by the Telephone Company that provides the final translation function. A Telephone Company is said to have provided the final Interim NXX Translation when its translation identifies the customer's traffic and this traffic is then delivered to the customer's point of termination without any further translation. The description and application of this charge with respect to Feature Group C and Feature Group D is as set forth in 6.4.1(B)(2) and 6.4.1(C) following.

(2) <u>Operator Transfer Services</u>

Operator Transfer Service may be provided with Feature Group C or Feature Group D Switched Access Service at Telephone Company designated Operator Services location. Operator Transfer Service is an originating service. The rate is assessed per 0- call transferred to a customer's operator. An 0- call is considered transferred when the Telephone Company Operator activates the switch transferring the call to the designated customer and the customer acknowledges receipt.

In addition to the Operator Transfer Service charge described above and in 6.9.4 following, Feature Group C or Feature Group D Switched Access rates and charges as set forth in 6.4.1(B)(1) and 6.4.1(C) following and Carrier Common Line Charges set forth in 3.8.5 preceding will apply per minute of use for Operator Transfer Service.

(T)

(T)

(C)

(C)

## ACCESS SERVICE

- 6. <u>Switched Access Service</u> (Cont'd)
  - 6.1 <u>General</u> (Cont'd)
    - 6.1.3 <u>Rate Categories</u> (Cont'd)
      - (C) <u>Chargeable Optional Features</u> (Cont'd)
        - (2) <u>Operator Transfer Services</u> (Cont'd)

Operator Transfer Service charges, provided for in this tariff, are applied only to those calls actually transferred by the Telephone Company to the customer's operator.

(3) <u>Toll Free Database Access Service</u>

Toll Free Database Access Service is provided to all customers<br/>in conjunction with FGC and FGD switched access service.(T)When a 1+800+NXX-XXXX call is originated by an end user,<br/>the Telephone Company will utilize the Signaling System 7<br/>(SS7) network to query an toll free database to identify the<br/>customer to whom the call will be delivered and provide vertical<br/>features based on the dialed ten digits. The call will then be<br/>routed to the identified customer over FGC or FGD switched<br/>access.(T)

A Basic or Vertical Feature Query charge, as set forth in 17.2.2 following, is assessed for each completed query returned from the database identifying the customer to whom the call will be delivered whether or not the actual call is delivered to the customer. The query is considered completed when the appropriate call routing information is returned to the Service Switching Point (SSP) that launched the query and the results are transmitted to the next company in the call path. If the originating company transmits the results of the query, it will assess the query charge per call. However, when the originating company is unable to do so, the next company in the call path that is able to launch and transmit the results of the query will assess the query charge. Only one query charge per call may be assessed.

Certain material formerly found on this page now appears on 4th Revised Page 6-21

Transmittal No. 238

Effective: : July 1, 2021

- 6. <u>Switched Access Service</u> (Cont'd)
  - 6.1 <u>General</u> (Cont'd)
    - 6.1.3 Rate Categories (Cont'd)
      - (C) <u>Chargeable Optional Features</u> (Cont'd)
        - (3) <u>Toll Free Database Access Service</u> (Cont'd) (T)

(M) The Basic Query provides the identification of the customer to whom the call will be delivered and includes area of service routing which allows routing of 800 series type calls by telephone companies to different inter-exchange carriers based on the Local Access Transport Area (LATA) in which the call originates. The Vertical Feature Query provides the same customer identification as the basic query and vertical features which may include: (1) call validation, (ensuring that calls originate from subscribed service areas); (2) POTS translation of 800 series numbers; (3) alternate POTS translation (which allows subscribers to vary the routing of 800 series type calls based on factors such as time of day, place or origination of the call, etc.); and (4) multiple carrier routing (which allows subscribers to (M) route to different carriers based on factors similar to those in (3).

The description and application of this charge with respect to Feature Group C or Feature Group D is as set forth in 6.4.1(C) following.

Certain material currently found on this page previously appeared on 1st Revised Page 6-20.

- 6. <u>Switched Access Service</u> (Cont'd)
  - 6.1 <u>General</u> (Cont'd)
    - 6.1.4 Special Facilities Routing

Any customer may request that the facilities used to provide Switched Access Service be specially routed. The regulations for Special Facilities Routing (i.e., Avoidance, Diversity and Cable-Only) are set forth in Section 11 following.

#### 6.1.5 Design Layout Report

At the request of the customer, the Telephone Company will provide to the customer the makeup of the facilities and services provided from the customer's premises to the first point of switching. This information will be provided in the form of a Design Layout Report. The Design Layout Report will be provided to the customer at no charge, and will be reissued or updated whenever these facilities are materially changed.

(M)

#### 6. <u>Switched Access Service</u> (Cont'd)

#### 6.2 <u>Undertaking of the Telephone Company</u>

In addition to the obligations of the Telephone Company set forth in Section 2 preceding, the Telephone Company has certain other obligations concerning only the provision of Switched Access Service. These obligations are as follows:

#### 6.2.1 Network Management

The Telephone Company will administer its network to insure the provision of acceptable service levels to all telecommunications users of the Telephone Company's network services. Generally, service levels are considered acceptable only when both end users and customers are able to establish connections with little or no delay encountered within the Telephone Company network. The Telephone Company maintains the right to apply protective controls, i.e., those actions, such as call gapping, which selectively cancel the completion of traffic, over any traffic carried over its network, including that associated with a customer's Switched Access Service. Generally, such protective measures would only be taken as a result of occurrences such as failure or overload of Telephone Company or customer facilities, natural disasters, mass calling or national security demands. In the event that the protective controls applied by the Telephone Company result in the complete loss of service by the customer, the customer will be granted a Credit Allowance for Service Interruption as set forth in 2.4.4(B)(3) preceding.

#### 6. <u>Switched Access Service</u> (Cont'd)

### 6.2 <u>Undertaking of the Telephone Company</u> (Cont'd)

6.2.2 <u>Transmission Specifications</u>

Each Switched Access Service transmission path is provided with standard transmission specifications. There are three different standard specifications (Types A, B and C). The standard for a particular transmission path is dependent on the Feature Group, the Interface Group and whether the service is directly routed or via an access tandem. The available transmission specifications are set forth in 15.1.2 following. Data Transmission path. The Telephone Company will, upon notification by the customer that the data parameters set forth in 15.1.3 following are not being met, conduct tests independently or in cooperation with the customer, and take any necessary action to insure that the data parameters are met.

The Telephone Company will maintain existing transmission specifications on functioning service configurations installed prior to May 25, 1984, except that service configurations having performance specifications exceeding the standards set forth in 15.1.2 following will be maintained at the performance levels specified.

The transmission specifications concerning Switched Access Service are limits which, when exceeded, may require the immediate corrective action of the Telephone Company. The transmission specifications are set forth in 15.1.2 following. Acceptance limits are set forth in Technical Reference TR-NWT-000334. This Technical Reference also provides the basis for determining Switched Access Service maintenance limits.

Feature Group C and Feature Group D trunks equipped for Operator Transfer Service are subject to Feature Group C and Feature Group D transmission specifications, respectively, unless otherwise specified.

(x) Filed under authority of Special Permission No. 93-598 of the Federal Communications Commission.

- 6. <u>Switched Access Service</u> (Cont'd)
  - 6.2 <u>Undertaking of the Telephone Company</u> (Cont'd)
    - 6.2.3 <u>Provision of Service Performance Data</u>

Subject to availability, end-to-end service performance data available to the Telephone Company through its own service evaluation routines, may also be made available to the customer based on previously arranged intervals and format. These data provide information on overall end-to-end call completion and non-completion performance, e.g., customer equipment blockage, failure results and transmission performance. These data do not include service performance data which are provided under other tariff sections, e.g., testing service results. If data are to be provided in other than paper format, the charges for such exchange will be determined on an individual case basis.

- 6.2.4 Testing
  - (A) <u>Acceptance Testing</u>

At no additional charge the Telephone Company will, at the customer's request, cooperatively test at the time of installation, the following parameters: loss, C-notched noise, C-message noise, 3-tone slope, d.c. continuity and operational signaling. When the Local Transport is provided with Interface Groups 2 through 10, and the Transport Termination is two-wire (i.e., there is a four-wire to two-wire conversion in Local Transport), balance parameters (equal level echo path loss) may also be tested.

### 6. <u>Switched Access Service</u> (Cont'd)

### 6.2 <u>Undertaking of the Telephone Company</u> (Cont'd)

- 6.2.4 <u>Testing</u> (Cont'd)
  - (B) <u>Routine Testing</u>

At no additional charge, the Telephone Company will, at the customer's request, test after installation on an automatic or manual basis, 1004 Hz loss, C- message noise and Balance (Improved Return loss).

In the case of automatic testing, the customer shall provide remote office test lines and 105 test lines with associated responders or their functional equivalent.

The frequency of these tests will be that which is mutually agreed upon by the customer and the Telephone Company, but shall consist of not less than quarterly 1004 Hz Loss and C-message noise tests and an annual Balance test. Trunk test failures requiring customer participation for trouble resolution will be provided to the customer on an as-occurs basis.

Additional tests may be ordered as set forth in 13.3.1 following. Charges for these additional tests are set forth in 17.4.4 following.

### 6. <u>Switched Access Service</u> (Cont'd)

### 6.2 <u>Undertaking of the Telephone Company</u> (Cont'd)

## 6.2.5 Determination of Number of Transmission Paths

For Feature Groups A and B, which are ordered on a per line or per trunk basis respectively, and Feature Groups (C) C and D when ordered on a per trunk basis the customer specifies the type of transport facilities and the number of channels in the order for service.

For Tandem Switched Transport, the Telephone Company will determine the number of Switched Access Service transmission paths to be provided for the Switched Access Feature Group C and D busy hour minutes of capacity ordered. The number of transmission paths will be developed using the total busy hour minutes of capacity by type (as described in 6.1.1(B) preceding) for the end offices for each Feature Group ordered from a customer's designated premises or from an IPG SWC when the customer uses Feature Group D in conjunction with IPG as described in Section 16.9, following. The total busy hour minutes of capacity by type (e.g., originating, terminating, IDDD, Operator) for the end office will be converted to transmission paths using standard Telephone Company traffic engineering methods. The number of transmission paths provided shall be the number required based on (1) the use of access tandem switches and end office switches, (2) the use of the end office switches only, or (3) the use of the tandem switches only.

(C)

- 6. <u>Switched Access Service</u> (Cont'd)
  - 6.2 <u>Undertaking of the Telephone Company</u> (Cont'd)
    - 6.2.6 <u>Trunk Group Measurement Reports</u>

Subject to availability, the Telephone Company will make available trunk group data in the form of usage in CCS, peg count and overflow, to the customer based on previously agreed to intervals.

#### 6. <u>Switched Access Service</u> (Cont'd)

#### 6.3 <u>Obligations of the Customer</u>

In addition to the obligations of the customer set forth in Section 2 preceding, the customer has certain specific obligations pertaining to the use of Switched Access Service. These obligations are as follows:

#### 6.3.1 <u>Report Requirements</u>

Customers are responsible for providing the following reports to the Telephone Company, when applicable.

### (A) Jurisdictional Reports

When a customer orders Switched Access Service for both interstate and intrastate use, the customer is responsible for providing reports as set forth in 2.3.11 preceding. Charges will be apportioned in accordance with those reports. The method to be used for determining the interstate charges is set forth in 2.3.12 preceding.

### (B) <u>Code Screening Reports</u>

When a customer orders service class routing, trunk access limitation or call gapping arrangements, it must report the number of trunks and/or the appropriate codes to be instituted in each end office or access tandem switch, for each of the arrangements ordered.

#### 6. <u>Switched Access Service</u> (Cont'd)

- 6.3 <u>Obligations of the Customer</u> (Cont'd)
  - 6.3.2 Trunk Group Measurement Reports

With the agreement of the customer, trunk group data in the form of usage in CCS, peg count and overflow for its end of all access trunk groups, where technologically feasible, will be made available to the Telephone Company. These data will be used to monitor trunk group utilization and service performance and will be based on previously arranged intervals and format.

#### 6.3.3 <u>Supervisory Signaling</u>

The customer's facilities shall provide the necessary on-hook, off-hook, answer and disconnect supervision.

#### 6.3.4 Short Duration Mass Calling Requirements

When a customer offers service for which a substantial call volume is expected during a short period of time (e.g., 900 service media stimulated events), the customer must notify the Telephone Company at least 48 hours in advance of each peak period. Notification should include the nature, time, duration, and frequency of the event, an estimated call volume, and the telephone number(s) to be used.

On the basis of the information provided, the telephone Company may invoke network management controls, (e.g., call gapping and code blocking) to reduce the probability of excessive network congestion. The Telephone Company will work cooperatively with the customer to determine the appropriate level of such control.

### 6. <u>Switched Access Service</u> (Cont'd)

#### 6.3 <u>Obligations of the Customer</u> (Cont'd)

6.3.5 Call Signaling

Depending on the signaling system used by the customer in its network, the customer's facilities shall transmit the following call signaling information to the Telephone Company on traffic the customer's end users originate which is handed off for termination on the Telephone Company's network.

(A) <u>Signaling System 7 (SS7) Signaling</u>

When the customer uses SS7 signaling, it will tranmsit the Calling Party Number (CPN) or, if different from the CPN, the Charge Number (CN) information in the SS7 signaling stream.

### (B) <u>Multi-Frequency (MF) Signaling</u>

When the customer uses MF signaling, it will transmit the number of the calling party or, if different from the number of the calling party, the Charge Number (CN) information in the MF Automatic Number Identification (ANI) field.

#### (C) Internet Protocol (IP) Signaling

When the customer uses IP signaling, it will transmit the telephone number of the calling party or, if different from the telephone number, the billing number of the calling party.

When the customer uses IP signaling in conjunction with ESALT, it will transmit call signaling data that must either: 1) conform to an active 10digit North American Numbering Plan or directory number which is associated with the geographic location of the originating calling party (i.e., Calling Party Number and/or Automatic Number Identification) or 2) represent IP equivalent call signaling that is mutually agreed upon by the customer and Telephone Company at the time the customer places its order for ESALT. (N)

(N)

### 6. <u>Switched Access Service</u> (Cont'd)

### 6.4 <u>Rate Regulations</u>

This section contains the specific regulations governing the rates and charges that apply for Switched Access Service.

#### 6.4.1 Description and Application of Rates and Charges

There are two types of rates and charges that apply to Switched Access Service; recurring (usage and flat rates) and nonrecurring charges. These rates and charges are applied differently to the various rate elements as set forth in (C) following.

- (A) <u>Recurring Rates</u>
  - (1) Usage Rates for Switched Access Service are rates that apply on a per access minute or a per call basis. Access minute charges and per call charges are accumulated over a monthly period.
  - (2) Flat Rates for Switched Access Service are rates that apply on a per month per rate element basis.
- (B) <u>Nonrecurring Charges</u>

Nonrecurring charges are one-time charges that apply for a specific work activity (i.e., installation or change to an existing service). The types of nonrecurring charges that apply for Switched Access Service are: installation of service, Interim NXX Translation optional feature and service rearrangements. These charges, with the exception of the Interim NXX Translation optional feature, are in addition to the Access Order Charge as specified in 17.4.1(A) following.

- 6. <u>Switched Access Service</u> (Cont'd)
  - 6.4 <u>Rate Regulations</u> (Cont'd)
    - 6.4.1 Description and Application of Rates and Charges (Cont'd)
      - (B) <u>Nonrecurring Charges</u> (Cont'd)
        - (1) <u>Installation of Service</u>

A Local Transport nonrecurring installation charge, as set forth in 17.2.1(A) following, will be applied at the serving wire center for each Entrance Facility installed. Except as specified below for ESALT, when Direct Trunked Transport is ordered to the end office, a Local Transport nonrecurring trunk activation charge as set forth in 17.2.1(E) following, will be applied at each end office when ordered to the end office on a per order per end office basis or at the tandem when ordered to the tandem for each group of 24 Direct Trunked Transport trunks or fraction thereof that is activated (<u>i.e.</u>, designated by the customer to be used to carry switched access). A maximum of 24 trunks can be activated on a DS1 facility and a maximum of 672 trunks can be activated on a DS3 facility.

Except as specified below for ESALT, when Direct Trunked Transport is ordered to the access tandem, a Local Transport nonrecurring trunk activation charge, as set forth in Section 17.2.1(E), following, will be applied at the access tandem on a per order basis for each group of 24 Direct Trunked Transport trunks or fraction thereof that is activated at the access tandem.

For example, if a customer orders a DS1 Entrance Facility and requests activation of 18 of the available circuits, the customer will be charged one Local Transport High Capacity DS1 Installation nonrecurring charge at the serving wire center and one Direct Trunked Transport Activated nonrecurring charge at the end office. If at a later date the customer requests the activation of three more circuits, the customer will then be charged an additional Direct Trunked Transport Activated nonrecurring charge. These charges are in addition to the Access Order charge as specified in 17.4.1(A) following .

An ESALT Direct Trunked Termination nonrecurring charge, as specified in Section 17.2.1, following, will be applied per ESALT Direct Trunked Termination installed. (C) (C)

(N)

(I) (N)

Transmittal No. 197

Effective: July 1, 2016

- 6. <u>Switched Access Service</u> (Cont'd)
  - 6.4 <u>Rate Regulations</u> (Cont'd)
    - 6.4.1 Description and Application of Rates and Charges (Cont'd)
      - (B) <u>Nonrecurring Charges</u> (Cont'd)
        - (2) Interim NXX Translation Optional Feature

This nonrecurring charge applies to the initial order for the installation of the Interim NXX Translation optional feature with Feature Group C or Feature Group D Switched Access Service and for each subsequent order received to add or change NXX translation codes. This charge, if applicable, applies whether this optional feature is installed coincident with or at any time subsequent to the installation of Switched Access Services. This charge is applied by the Telephone Company per order, per LATA or Market Area. When it is necessary for multiple telephone companies to provide the translation function, the nonrecurring charge is assessed only by the Telephone Company that provides the final translation function which identifies the customer's point of termination without any further translation.

(M)

(M)

- 6. <u>Switched Access Service</u> (Cont'd)
  - 6.4 <u>Rate Regulations</u> (Cont'd)
    - 6.4.1 Description and Application of Rates and Charges (Cont'd)
      - (B) <u>Nonrecurring Charges</u> (Cont'd)
        - (3) <u>Service Rearrangements</u>

All changes to existing services other than changes involving administrative activities and the off-hook supervisory signaling of FGA Access Services, will be treated as a discontinuance of the existing service and an installation of a new service. The nonrecurring charge described in (1) preceding will apply for this work activity. Moves that change the physical location of the point of termination are described and charged for as set forth in 6.4.4 following.

For conversion of FGD trunks to SS7 Signaling reconfiguration, charges apply as set forth in Section 17.2.1(C).

- If, due to technical limitations of the Telephone Company, a customer could not combine its Interim NXX traffic with its other trunk side Switched Access Services, no charge shall apply to combine these trunk groups when it becomes technically possible.

#### Switched Access Service (Cont'd) 6.

#### Rate Regulations (Cont'd) 6.4

- Description and Application of Rates and Charges (Cont'd) 6.4.1
  - **(B)** Nonrecurring Charges (Cont'd)
    - (3) Service Rearrangements (Cont'd)

Administrative changes will be made without charge(s) to the customer. Administrative changes are as follows:

- Change of customer name;
- Change of customer or customer's end user premises address when the change of address is not a result of a
  - address when the change of address is not a result of a physical relocation of equipment; Change in billing data (name, address, or contact name or telephone number); Change of agency authorization; Change of customer circuit identification; Change of billing account number; Change of getter tost line number;

- Change of customer test line number;
- Change of customer or customer's end user contact name or telephone number; and
- Change of jurisdiction.

Other changes made without charge to the customer are as follows:

- Changes and additions to existing Switched Access Services which are necessary due to Telephone Company initiated network reconfigurations, and required to provide the same grade of service to the customer that existed prior to the reconfiguration. Charges will apply to those changes and additions which are in excess of those required to provide the same grade of service and/or capacity. Grade of service will be as determined by industry standard engineering tables; and
- When a customer requests a change of trunks from tandem-switched transport to direct-trunked transport or from direct-trunked transport to tandem-switched transport or requests to rearrange switched access services between lower capacity and higher capacity facilities (e.g. voice grade to/from DS1 or DS1 to/from DS3), the non recurring charges set forth in (1) preceding do not apply providing :
- the change is ordered no later than July 1, 1994, and the change is completed no later than October 1, 1994,
- and the orders to disconnect existing trunks and to connect the new trunks are placed at the same time, and the number of installed trunks does not exceed the number of trunks disconnected. If the number of installed trunks exceeds the number of trunks onnected, all non-recurring charges will apply to the excess trunks unless the customer provides justification based upon standard engineering methods to show that the additional capacity is required to maintain the same level of service.

(x) Issued pursuant to Special Permission No. 93-1216 of the Federal Communications Commission.

Issued: December 23, 1993

Effective: : December 30, 1993

(N) (x)

(N) (x)


(C) (x)

(C) (x)

- 6. <u>Switched Access Service</u> (Cont'd)
  - 6.4 <u>Rate Regulations</u> (Cont'd)
    - 6.4.1 Description and Application of Rates and Charges (Cont'd)
      - (B) <u>Nonrecurring Charges</u> (Cont'd)

\_

- (3) <u>Service Rearrangements</u> (Cont'd)
  - When a customer requests a change of trunks from tandem-switched transport to direct-trunked transport or orders the disconnection of overprovisioned trunks, providing:
    - the change is ordered anytime between June 17, 1997 and December 31, 1998 and
    - the change is completed no later than March 31, 1999 and
    - the orders to disconnect existing trunks and to connect the new trunks are placed at the same time.



(x) Issued in compliance with the Federal Communications Commission's First Report and Order, In the Matter of Access Charge Reform, CC Docket No. 96-262 (FCC 97-158), released May 16, 1997, paragraph 176.

Issued: July 10, 1997

Effective: : July 25, 1997

- 6. <u>Switched Access Service</u> (Cont'd)
  - 6.4 <u>Rate Regulations</u> (Cont'd)
    - 6.4.1 Description and Application of Rates and Charges (Cont'd)
      - (B) <u>Nonrecurring Charges</u> (Cont'd)
        - (3) <u>Service Rearrangements</u> (Cont'd)

Changes to the point in time when the off-hook supervisory signal is provided in the originating call sequence i.e., when the off-hook supervisory signal is changed from being provided by the customer's equipment before the called party answers to being forwarded by the customer's equipment when the called party answers or vice versa, are subject to the Access Order Charge as set forth in 17.4.1(A) following.

For additions, changes or modifications to an optional feature which has a separate nonrecurring charge, that nonrecurring charge will apply.

For additions, changes, or modifications to optional features that do not have their own separate nonrecurring charges, an Access Order Charge as set forth in 17.4.1(A) following will apply. When an optional feature is not required on each transmission path, but rather for an entire transmission path group, an end office or an access tandem switch, only one such charge will apply (*i.e.*, it will not apply per transmission path).

For conversion of FGC and FGD trunks from multifrequency address signaling to SS7 signaling or from SS7 signaling to multifrequency address signaling, nonrecurring charges will apply as set forth in 17.2.1(C).

(D)

## (C) Application of Rates

Rates are applied either as premium or non-premium rates.

The application of these rates is dependent upon the Feature Group, type of Entrance Facility, type of transport (*e.g.*, Direct Trunked Transport, Tandem Switched Transport, type of Multiplexing) and the availability of equal access capabilities in the end office to which the service is provided.

Issued: March 31, 1998

(N) (x)

(N) (x)

## ACCESS SERVICE

- 6. <u>Switched Access Service</u> (Cont'd)
  - 6.4 <u>Rate Regulations</u> (Cont'd)
    - 6.4.1 Description and Application of Rates and Charges (Cont'd)
      - (C) <u>Application of Rates</u> (Cont'd)

In those instances where an SSP equipped end office is capable of handling 800 SAC traffic on a direct trunked basis, and the customer has direct trunked transport facilities in place at the end office, but the end office is incapable of handling 888 SAC traffic on a direct trunked basis, a full credit will be provided for Tandem Switched Transport Charges associated with FGC and FGD service for 888 SAC traffic delivered at the tandem.

This results in all 800 series traffic being rated as direct trunked transport regardless of whether the SSP equipped end office is capable of handling 888 SAC traffic on a direct trunked basis.

The credit will expire when 888 SAC SSP functionality is implemented in the end office.

(x) Filed under the authority of Special Permission No. 96-212 of the Federal Communications Commission.

Issued: February 28, 1996

Effective: : March 1, 1996

- 6. <u>Switched Access Service</u> (Cont'd)
  - 6.4 <u>Rate Regulations</u> (Cont'd)
    - 6.4.1 Description and Application of Rates and Charges (Cont'd)
      - (C) <u>Application of Rates</u> (Cont'd)

The following rules provide the basis for applying the rates and charges:

(1) <u>Premium Rates</u>

Premium rates apply to all FGC access minutes when the service is provided to customers which furnish interstate MTS/WATS, and to all access minutes that originate or terminate at end offices equipped with equal access (i.e., FGD) capabilities. Premium rates also apply to FGB and FGD access minutes that originate or terminate at a Wireless Switching Center (WSC) that is directly connected to a Telephone Company access tandem office. In addition, premium rates apply to FGA and FGB access minutes when utilized in the provision of MTS/WATS service.

In addition, premium rates always apply to the following Local Transport rate elements:

- Entrance Facility
- Direct Trunked Facility
- Direct Trunked Termination
- Multiplexing
- Tandem Switched Facility
- Tandem Switched Termination
- Tandem Switching
- Joint Tandem Switched Transport (originating toll free minutes only)

(N) (N)

Transmittal No. 238

- 6. <u>Switched Access Service</u> (Cont'd)
  - 6.4 <u>Rate Regulations</u> (Cont'd)
    - 6.4.1 Description and Application of Rates and Charges (Cont'd)
      - (C) <u>Application of Rates</u> (Cont'd)
        - (2) <u>Non-premium Rates</u>

Non-premium rates (i.e., discounted access minute rates) apply to all FGA and FGB access minutes (measured or assumed) originating or terminating in an end office which is not equipped with equal access capabilities.

In addition, non-premium rates apply to FGC access minutes originating in an end office which is not equipped with equal access capabilities when the FGC service is used in conjunction with the Interim NXX Translation optional feature or Toll Free Database services by customers who <u>do not</u> furnish interstate (N) MTS/WATS.

Non-premium rates do not apply to the following Local Transport rate elements:

- Entrance Facility
- Direct Trunked Facility
- Direct Trunked Termination
- Multiplexing
- Tandem Switched Facility
- Tandem Switched Termination
- Tandem Switching
- Joint Tandem Switched Transport (N) (originating toll free minutes only) (N)

Transmittal No. 238

- 6. <u>Switched Access Service</u> (Cont'd)
  - 6.4 <u>Rate Regulations</u> (Cont'd)
    - 6.4.1 Description and Application of Rates and Charges (Cont'd)
      - (C) <u>Application of Rates</u> (Cont'd)
        - (3) <u>Transition Billing Arrangement</u>

When FGA, or FGB Switched Access Service, except as set forth in (1) preceding, provided to an entry switch (i.e., dial tone office for FGA and access tandem for FGB) has usage originating from and/or terminating at both end offices that have been converted to equal access and end offices that have not been converted, the premium and non-premium rates will apply in the following manner:

- (a) All access minutes that originate from or terminate at the equal access end office(s) will be billed at premium rates. Access minutes that originate from or terminate at end offices not equipped with equal access capabilities, hereinafter referred to as non-premium access minutes, will continue to be billed at non-premium rates. Non-premium rates will apply as follows depending on the type of service.
  - For FGA and FGB services, the number of non-premium access minutes to be billed at non-premium rates is derived by subtracting the number of premium rated access minutes from the total number of access minutes.
  - (ii) Premium access minutes will be determined as set forth in (b) following.

- 6. <u>Switched Access Service</u> (Cont'd)
  - 6.4 <u>Rate Regulations</u> (Cont'd)
    - 6.4.1 Description and Application of Rates and Charges (Cont'd)
      - (C) <u>Application of Rates</u> (Cont'd)
        - (3) <u>Transition Billing Arrangement</u> (Cont'd)
          - (b) The number of access minutes to be rated as premium access minutes is determined as follows:
            - (i) Where end office specific usage data is available, premium rates apply to the measured access minutes originating from or terminating at the equal access end office(s).
            - Where end office specific usage data is not available for originating and/or terminating FGA or FGB, the total originating and/or terminating usage will be measured or assumed usage at the entry switch as set forth respectively in 6.5.4 and 6.6.4 following. Originating and/or terminating usage will then be apportioned between premium and non-premium access minutes.

- 6. <u>Switched Access Service</u> (Cont'd)
  - 6.4 <u>Rate Regulations</u> (Cont'd)
    - 6.4.1 Description and Application of Rates and Charges (Cont'd)
      - (C) <u>Application of Rates</u> (Cont'd)
        - (3) <u>Transition Billing Arrangement</u> (Cont'd)
          - (b) (Cont'd)
            - (ii) (Cont'd)

Such apportionment will be based on the ratio of the number of subscriber lines in the access area (i.e., local calling areas for FGA originating minutes, LATA for FGA terminating minutes and end offices subtending the access tandem for FGB minutes) of the first point of switching that are served by equal access end offices to the total number of subscriber lines in that access area. The ratio thus developed is applied to the total measured or assumed originating FGA usage, terminating FGA usage, originating FGB usage or terminating FGB usage, as applicable, to determine the usage to be billed at premium rates, unless adjusted as set forth in (iii) following.

- 6. <u>Switched Access Service</u> (Cont'd)
  - 6.4 <u>Rate Regulations</u> (Cont'd)
    - 6.4.1 Description and Application of Rates and Charges (Cont'd)
      - (C) <u>Application of Rates</u> (Cont'd)
        - (3) <u>Transition Billing Arrangement</u> (Cont'd)
          - (b) (Cont'd)
            - (ii) (Cont'd)

The ratios used to calculate the premium usage will be determined on a quarterly basis. The ratios to be used for the succeeding quarter will be provided to the customer with the last bill rendered in the quarter or mailed separately within five working days after the first day of the new quarter (i.e., January, April, July and October).

For purposes of administering this provision: (1) subscriber lines are defined as exchange service lines, Centrex lines and Centrex-type lines provided by the Telephone Company under its local and/or general exchange service tariff; (2) the access area is defined as the local calling area of the dial tone office for originating FGA, the entire LATA for terminating FGA, and all end offices subtending the access tandem for originating and terminating FGB; and (3) the local calling area of the dial tone office is as defined in the Telephone Company's local and/or general exchange service tariff.

- 6. <u>Switched Access Service</u> (Cont'd)
  - 6.4 <u>Rate Regulations</u> (Cont'd)
    - 6.4.1 Description and Application of Rates and Charges (Cont'd)
      - (C) <u>Application of Rates</u> (Cont'd)
        - (3) <u>Transition Billing Arrangement</u> (Cont'd)
          - (b) (Cont'd)

(iii)

Where FGD Switched Access Service is provided to a customer in an end office(s) where that customer's FGA or FGB premium access minutes have been determined in accordance with (ii) preceding, such premium access minutes will be adjusted in the following manner. For each FGD access minute originating from or terminating at that end office, excluding those FGD minutes of use associated with Operator Transfer Service, the originating or terminating FGA or FGB premium access minutes determined as set forth in (ii) preceding will be reduced on a one for one basis, but in no event shall the reduction exceed the total number of FGA or FGB premium access minutes originating from or terminating at that end office. For each FGA or FGB premium minute of use reduction in either the originating or terminating direction, a (T) corresponding originating or terminating nonpremium minute of use will be apportioned to those end offices in the access area that are non-(T) equal. Such apportionment will be based upon a ratio of the number of subscriber lines in each non-equal end office to the total subscriber lines (T) that are served by all non-equal end offices in (T) the access area. The customer will be billed for the revised number of premium or non-premium (T) access minutes.

- 6. <u>Switched Access Service</u> (Cont'd)
  - 6.4 <u>Rate Regulations</u> (Cont'd)
    - 6.4.1 Description and Application of Rates and Charges (Cont'd)
      - (C) <u>Application of Rates</u> (Cont'd)
        - (4) <u>Unmeasured FGA and FGB Access Services</u>

Where originating and/or terminating measurement capability does not exist for Feature Group A or Feature Group B Switched Access Services provided to the first point of switching, the number of access minutes that will be assumed are as set forth following in 6.5.4 and 6.6.4 respectively.

(5) <u>Notice of Equal Access Conversion</u>

The Telephone Company will provide written notification to all access customers of record within a particular LATA that an end office in that LATA is scheduled to be converted to an equal access end office. This notification will be sent, via certified U.S. Mail, to each customer of record in the LATA where the conversion is scheduled to occur, at least six months in advance of the conversion date.

The customer will have the choice of converting all or part of the existing services to equal access (i.e., Feature Group D) or retaining the existing services. The conversion of existing services will be at no charge provided the order to convert such services to Feature Group D is received as set forth in 6.4.3 following. Premium rates will apply to the total access minutes beginning on the actual conversion date, whether the customer chooses to convert to FGD or retain existing services.

- 6. <u>Switched Access Service</u> (Cont'd)
  - 6.4 <u>Rate Regulations</u> (Cont'd)
    - 6.4.1 Description and Application of Rates and Charges (Cont'd)
      - (C) <u>Application of Rates</u> (Cont'd)
        - (6) <u>Common Channel Signaling/Signaling System 7 (CCS/SS7)</u> Network Connection Service

The CCS/SS7 Network Connection is comprised of a Signaling Mileage Facility charge, a Signaling Mileage Termination charge, a Signaling Entrance Facility charge, and a Signaling Transfer Point (STP) Port charge.

The Signaling Mileage Facility charge is assessed on a per facility per mile basis. The Signaling Mileage Termination charge is assessed on a per termination basis (i.e., at each end of the Signaling Mileage Facility). When the Signaling Mileage Facility mileage measurement is zero, Signaling Mileage Termination charges do not apply.

The Signaling Entrance Facility charge is assessed on a per facility basis for the connection between the customer's designated premises (Signaling Point of Interface) and the serving wire center of that premises.

The STP Port charge is assessed on a per port basis for each termination of a Signaling Mileage Facility at an STP.

(7) <u>Toll Free Database Access Service</u>

A Basic Query or Vertical Feature Query charge or Vertical Feature Query charge applies for each completed query that is returned from the toll free database identifying the customer to whom the call will be delivered whether or not the actual call is delivered to the customer. The query is considered completed when the appropriate call routing information is returned to the Service Switching Point that launched the query and the results are transmitted to the next company in the call path. If the originating company transmits the results of the query, it will assess the query charge per call. However, when the originating company is unable to do so, the next company in the call path that is able to launch and transmit the results of the query will assess the query charge. Only one query charge per call may be assessed. Query charges, as set forth in 17.2.2, will only be applied by those companies whose wire centers are identified as assessing query charges in the NATIONAL EXCHANGE CARRIER ASSOCIATION, INC. TARIFF F.C.C. NO. 4.

Transmittal No. 238

Issued: June 16, 2021

Effective: : July 1, 2021

(T)

(C)

(C)

(T)

## ACCESS SERVICE

- 6. <u>Switched Access Service</u> (Cont'd)
  - 6.4 <u>Rate Regulations</u> (Cont'd)
    - 6.4.1 Description and Application of Rates and Charges (Cont'd)
      - (C) <u>Application of Rates</u> (Cont'd)
        - (7) <u>Toll Free Database Access Service</u> (Cont'd)

When Feature Group C or Feature Group D switched access service is used for the provision of Toll Free Database Access (T) Service and the total minutes of use and/or count of queries can be determined for each customer at a tandem or SSP but can not be determined by individual end office, an allocation method will be utilized to determine minutes of use by end office and (T) customer. For each end office a ratio will be developed and applied against the total minutes of use for a given customer as determined by the tandem or SSP. These ratios will be developed by dividing the unidentified originating 800 series type minutes of use in all end offices subtending the tandem or SSP. For example, assume:

- Three end offices (EO-1, EO-2, and EO-3) subtend a tandem

EO-1 measures 2,000 min. of 800 series type use EO-2 measures 3,000 min. of 800 series type use EO-3 measures <u>5,000</u> min. of 800 series type use 10,000 TOTAL

- The tandem delivers 800 series type usage to two customers:

IC-A has 4,000 minutes of use IC-B has 6,000 minutes of use

- The allocation ratio for EO-1 is 20%

2,000/10,000

- The minutes of use to be billed by EO-1 are

800 to IC-A (20% X 4,000) <u>1,200</u> to IC-B (20% X 6,000) 2,000 TOTAL

Transmittal No. 238

- 6. <u>Switched Access Service</u> (Cont'd)
  - 6.4 <u>Rate Regulations</u> (Cont'd)
    - 6.4.1 Description and Application of Rates and Charges (Cont'd)
      - (C) <u>Application of Rates</u> (Cont'd)
        - (8) <u>Shared Transport</u>

Shared Transport refers to a rate application that is applicable only when the customer orders High Capacity Direct Trunked Transport between a serving wire center and a Telephone Company hub where the Telephone Company performs multiplexing/de-multiplexing functions and the same customer then orders the derived channels as Direct Trunked Transport and Tandem Switched Transport. When the same customer also orders Special Access Service to be provided over this same high capacity facility, this service is considered to be Mixed Use and the regulations set forth in 7.2.7 following must first be applied to separate the portion to be charged as Switched Access Service.

Except as noted above, the switched Access Service will be ordered, provided and rated as Direct Trunked Transport (<u>i.e.</u>, Direct Trunked Facility and Direct Trunked Termination). As each derived channel is activated for Tandem switched Transport, the High Capacity Direct Trunked Transport and Multiplexing rates will be reduced accordingly (<u>e.g.</u>, 1/24th for a High Capacity DS1 service, 1/672nd for a High Capacity DS3 service, etc.). Tandem Switched Transport rates and charges, as set forth in 17.2.2 following, will apply for each channel that is used to provide the Tandem Switched Transport.

- 6. <u>Switched Access Service</u> (Cont'd)
  - 6.4 <u>Rate Regulations</u> (Cont'd)
    - 6.4.1 Description and Application of Rates and Charges (Cont'd)
      - (C) <u>Application of Rates</u> (Cont'd)
        - (8) <u>Shared Transport</u> (Cont'd)

(N)

The following example, while not all inclusive, illustrates the application of the Shared Transport provisions cited above and the Mixed Use provision set forth in 7.2.7 following. The sample calculations explained below depict the application of charges as they apply to the shared facilities only. All other rate elements that would apply to this example (e.g., Residual Interconnection, Carrier Common Line, End Office, Voice Grade Direct Trunked Transport from EO-B to the Tandem, Voice Grade Channel Mileage from EO-C to the Tandem, etc.) are billed as described elsewhere in this tariff.

Assume:

The customer orders:

- -3 tandem routed Switched Access trunks to End Office-A (EO-A)
- -4 direct routed Switched Access trunks to End Office-B (EO-B)

-12 Voice Grade Special Access channels to End Office-C (EO-C)

-1 DS1 facility between its POT and the Tandem/Multiplexer

-Usage at EO-A is 10,000 Minutes of Use (MOU)

(N)

- 6. <u>Switched Access Service</u> (Cont'd)
  - 6.4 <u>Rate Regulations</u> (Cont'd)

#### 6.4.1 <u>Description and Application of Rates and Charges</u> (Cont'd)

- (C) <u>Application of Rates</u> (Cont'd)
  - (8) <u>Shared Transport</u> (Cont'd)

Calculation of Charges POT to Serving Wire Center

Since this facility carries both Switched and Special Access Services, the Mixed Use provisions set forth in 7.2.7 following must be applied. This service is initially ordered and rated as a Special Access DS1 High Capacity Channel Termination (DS1-CT). This Special Access Charge is then reduced for each activated Switched Access Service. High Capacity DS1 Entrance Facility (DS1-EF) charges apply for the portion of this service that is activated for Switched Access Service.

DS1-CT charge=DS1-CT rate x (capacity of a DS1 minus the number of activated Switched Access Services)/(capacity of a DS1)

= DS1-CT rate x (24 - 7)/(24) = DS1-CT rate x (17/24)

DS1-EF charge=DS1-EF rate x (number of activated Switched Access Services)/(capacity of a DS1)

=DS1-EF rate x (7/24)

(N)

(N)

Effective: : December 1, 1993

- 6. <u>Switched Access Service</u> (Cont'd)
  - 6.4 <u>Rate Regulations</u> (Cont'd)

#### 6.4.1 Description and Application of Rates and Charges (Cont'd)

- (C) <u>Application of Rates</u> (Cont'd)
  - (8) <u>Shared Transport</u> (Cont'd)

(N)

Calculation of Charges Facility from Serving Wire Center to Tandem and Multiplexer

Since the interoffice facility and the multiplexer both carry Switched and Special Access Services, it must first be apportioned between these two categories by applying the Mixed Use provisions set forth in 7.2.7 following. Using the same ratios calculated above, the Special Access DS1 High Capacity Channel Mileage Facility (DS1-CMF), Channel Mileage Termination (DS1-CMT), and Multiplexer (Spc1.-MUX) charges are:

DS1-CMF=DS1-CMF rate x airline miles between Tandem/Multiplexer and Serving Wire Center x (17/24)

DS1-CMT=DS1-CMT rate x 2 terminations x (17/24)

Spcl.-MUX=DS1 to Voice Grade multiplexer rate x (17/24)

After applying the Mixed Use provisions to determine the Switched Access portion of these facilities, the Switched Access Facilities must then be apportioned between direct routed and tandem routed. This is accomplished by subtracting the portion of channels used for tandem routing from the portion of Switched Access channels. The remaining portion of channels are considered direct routed.

Issued: September 1, 1993

Effective: : December 1, 1993

- 6. <u>Switched Access Service</u> (Cont'd)
  - 6.4 <u>Rate Regulations</u> (Cont'd)
    - 6.4.1 Description and Application of Rates and Charges (Cont'd)
      - (C) <u>Application of Rates</u> (Cont'd)
        - (8) <u>Shared Transport</u> (Cont'd )

Calculation of Charges Facility from Serving Wire Center to Tandem and Multiplexer

The Direct Trunked Facility (DS1-DTF), Direct Trunked Termination (DS1-DTT) and Switched Access Multiplexer (Sw-MUX) charges are:

DS1-DTF = DS1-DTF rate x airline miles between Tandem/Multiplexer and Serving Wire Center x ((number of activated Switched Access Services/capacity of a DS1) minus (number of channels activated for Tandem Switched Transport/capacity of a DS1))

= DS1-DTF rate x miles x ((7/24) - (3/24)) = DS1-DTF rate x miles x (4/24)

DS1-DTT = DS1-DTT rate x 2 terminations x same ratio of (4/24)

Sw.-MUX = DS1 to Voice Grade multiplexer rate x same ratio of (4/24)

Tandem Routing Charges (EO-A to Serving Wire Center)

No adjustments are used to calculate the Tandem Switched Facility (TSF), Tandem Switched Termination (TST), or Tandem Switching charges. They are calculated as follows:

TSF = TSF rate x airline miles between EO-A and the serving wire center x 10,000 MOU

TST = TST rate x 2 termination x 10,000 MOU

TS = TS rate x 10,000 MOU

(N)

(C)

# ACCESS SERVICE

## 6. <u>Switched Access Service</u> (Cont'd)

6.4 <u>Rate Regulations</u> (Cont'd)

## 6.4.2 Minimum Monthly Charge

Switched Access Service is subject to a minimum monthly charge. The minimum charge applies for the total capacity provided. The minimum monthly charge is calculated as follows.

For usage rated Local Transport, Local Switching and Information Surcharge rate elements, the minimum monthly charge is the sum of the recurring charges set forth in 17.2.2 and 17.2.3 following for either the actual measured usage or the assumed usage prorated to the number of days or major fraction of days based on a 30 day month.

For flat rated Local Transport rate elements, the minimum monthly charge is the sum of the recurring charges set forth in 17.2.2 following prorated to the number of days or major fraction of days on a 30 day month.

#### 6. <u>Switched Access Service</u> (Cont'd)

#### 6.4 <u>Rate Regulations</u> (Cont'd)

#### 6.4.3 Change of Switched Access Service Arrangements

Changes from one type of Feature Group to another will be treated as a discontinuance of one type of service and a start of another. Nonrecurring charges will apply, with one exception. When a customer upgrades a Feature Group A or B service to a Feature Group D service and when Feature Group C is upgraded to Feature Group D coincident with the availability of Feature Group D in an end office, the nonrecurring charges associated with the equal access conversion will not apply. Non-recurring charges for other associated service requests, (e.g., a simultaneous change from multi-frequencies, address signalling to SS7 signalling) will apply. Minimum period obligations will not change, <u>i.e.</u>, the time elapsed in the existing minimum period obligation will be credited to the minimum period obligations for FGD service, subject to the following limitations.

In order to avoid the imposition of nonrecurring charges a customer which is a participant in the presubscription allocation process (i.e., is on the presubscription ballot) must:

- submit its order to disconnect Feature Group A and/or B within 30 days after the date the results of the final allocation of customers in an end office are actually received by the customer, and
- make the effective date for disconnection of the Feature Group A and/or B Access Services no later than 60 days after the final allocation results are received by the customer.

A customer which is not a participant in the allocation process (i.e., is not on the presubscription ballot) is subject to the same rules preceding. The time frames for the non-participating customer(s) are the same as those which apply to the last customer to receive the results of the final allocation of customers in an end office who is a participant in the allocation process. For all other changes from one type of Feature Group to another, new minimum period obligations will be established.

(N)

### 6. <u>Switched Access Service</u> (Cont'd)

### 6.4 <u>Rate Regulations</u> (Cont'd)

### 6.4.4 <u>Moves</u>

A move involves a change in the physical location of one of the following:

- The point of termination at the customer designated premises
- The customer designated premises

The charges for the move are dependent on whether the move is to a new location within the same building or to a different building.

(A) Moves Within the Same Building

When the move is to a new location within the same building, the charge for the move will be an amount equal to one half of the installation nonrecurring charge for the capacity affected. This charge is in addition to the Access Order Charge as specified in 17.4.1(A) following. There will be no change in the minimum period requirements.

## (B) Moves to a Different Building

Moves to a different building will be treated as a discontinuance and start of service and all associated nonrecurring charges will apply. New minimum period requirements will be established for the new service. The customer will also remain responsible for satisfying all outstanding minimum period charges for the discontinued service.

#### 6.4.5 Local Information Delivery Services

Calls over Switched Access Service in the terminating direction to certain community information services will be rated under the applicable rates for Switched Access Service as set forth in 17.2 following. In addition, the charges per call as specified under the Telephone Company's local and/or general exchange service tariffs, e.g., 976 (DIAL-IT) Network Services, will also apply.

### 6. <u>Switched Access Service</u> (Cont'd)

### 6.4 <u>Rate Regulations</u> (Cont'd)

6.4.6 Mileage Measurement

The mileage to be used to determine the monthly rate for Local Transport is calculated on the airline distances between the end office switch, which may be a Remote Switching Module, (where the call carried by Local Transport originates or terminates) and the customer's serving wire center or between an end office switch, which may be a Remote Switching Module (where the call carried by Local Transport terminates) and an IPG SWC when the customer uses Feature Group D in conjunction with IPG as described in Section 16.9, following. When Direct Trunked Transport is ordered between the serving wire center and the end office, mileage is normally measured in one segment from the serving wire center to the end office. When Direct Trunked Transport is ordered between a serving wire center and a tandem and Tandem Switch Transport is ordered between the tandem and the end office, mileage is calculated separately for each segment. Exceptions to these methods are as set forth in (B) through (I) following. For SS7 signaling, the mileage to be used to determine the monthly rate for the Signaling Mileage Facility is calculated on the airline distance between the serving wire center associated with the customer's designated premises (Signaling Point of Interface) and the Telephone Company wire center providing the STP Port.

Where applicable, the V&H coordinates method is used to determine mileage. This method is set forth in the NATIONAL EXCHANGE CARRIER ASSOCIATION, INC. TARIFF F.C.C. NO. 4 for Wire Center Information (V&H coordinates).

Mileage rates are as set forth in 17.2.2 following. To determine the rate to be billed, first compute the airline mileage using the V&H coordinates method. If the calculation results in a fraction of a mile, always round up to the next whole mile before determining the mileage and applying the rates. Then multiply the mileage by the appropriate rate.

Exceptions to the mileage measurement rules are as follows:

(C)

Transmittal No. 184

- 6. <u>Switched Access Service</u> (Cont'd)
  - 6.4 <u>Rate Regulations</u> (Cont'd)
    - 6.4.6 Mileage Measurement (Cont'd)
      - (B) Feature Group A Originating Usage

Direct Trunked Transport Mileage for premium and non-premium rated access minutes in the originating direction over Feature Group A Switched Access Service will be calculated on an airline basis, using the V&H coordinates method. The mileage measurement will be between the first point of switching (end office switch where the Feature Group A switching dial tone is provided) and the customer's serving wire center for the Switched Access Service provided.

(D)

(D)

(C) Feature Group A Terminating Usage

The Local Transport mileage for terminating Feature Group A Switched Access Service will be measured in two segments. Direct Trunked Transport mileage will be measured between the customer's serving wire center and the first point of switching (i.e., the end office switch where the Feature Group A switching dial tone is provided). Tandem Switched Transport mileage will be measured between the first point of switching and the terminating end office.

## 6. <u>Switched Access Service</u> (Cont'd)

- 6.4 <u>Rate Regulations</u> (Cont'd)
  - 6.4.6 <u>Mileage Measurement</u> (Cont'd)
    - (D) Feature Groups B, C and D Alternate Traffic Routing

When the Alternate Traffic Routing optional feature is provided with Feature Groups B, C and D, the Local Transport access minutes will be apportioned between the two trunk groups used to provide this feature. Such apportionment will be made using: (1) actual minutes of use if available, (2) standard Telephone Company traffic engineering methodology and will be based on the last trunk CCS desired for the high usage group, as described in 6.9.1(L) following (Alternate Traffic Routing), and the total busy hour minutes of capacity ordered to the end office, when the feature is provided at an end office switch, or (3) an apportionment mutually agreed to by the Telephone Company and the customer. This apportionment will serve as the basis for Local Transport calculation.

(E) <u>Feature Group C - Multiple CDPs</u>

When terminating Feature Group C Switched Access Service is provided from multiple customer designated premises to an end office not equipped with measurement capabilities, the total Local Transport access minutes for that end office will be apportioned among the trunk groups accessing the end office on the basis of the individual busy hour minutes of capacity ordered for each of those trunk groups. This apportionment will serve as the basis for Local Transport mileage calculation.

## 6. <u>Switched Access Service</u> (Cont'd)

- 6.4 <u>Rate Regulations</u> (Cont'd)
  - 6.4.6 Mileage Measurement (Cont'd)
    - (F) Feature Groups A, B, C and D WATS

The Local Transport Facility for Feature Groups A, B, C and D Switched Access Service connected with Special Access Service at a WATS Serving Office will be measured between the WATS Serving Office (when measured access minutes of use are used) or between the Feature Group A entry switch (when assumed minutes of use are used) and the serving wire center for the customer designated premises.

(G) <u>Feature Groups B and D - WSCs Directly Interconnected to Access</u> (C) <u>Tandems</u>

The Local Transport mileage for Feature Groups B and D switched access service provided to Wireless Switching Centers (WSCs) directly (C) interconnected to a Telephone Company access tandem office will be determined on an airline basis, using the V&H coordinate method. The mileage will be measured between the customer's serving wire center and the Telephone Company access tandem office to which the WSC is (C) interconnected.

(H) <u>Feature Groups B, C, and D - Remote Offices</u>

The Local Transport mileage for Feature Groups B, C, and D Switched Access Service provided to a Remote Office will be measured in multiple segments. When the facility is directly trunked to the Host Office, Direct Trunked Facility mileage will be measured between the customer's serving wire center and the Host Office, and Tandem Switched Facility mileage will be measured between the Host Office and the Remote Office. The Tandem Switching charge will not apply.

When the facility is directly trunked to a tandem, Direct Trunked Facility will be measured from the serving wire center to the tandem, Tandem Switched Facility will be measured from the tandem to the host, and another segment of Tandem Switched Facility will be measured from the host to the remote. A Tandem Switching charge would be pplicable at the tandem.

## 6. <u>Switched Access Service</u> (Cont'd)

- 6.4 <u>Rate Regulations</u> (Cont'd)
  - 6.4.6 <u>Mileage Measurement</u> (Cont'd)
    - (H) <u>Feature Groups B, C, and D Remote Offices</u> (Cont'd)

When service to the remote is ordered as only Tandem Switched Facility, mileage will be separately measured between the serving wire center and the host and between the host and the end office. The Tandem Switching charge would be applicable at the tandem.

(I) <u>Use of Telephone Company Hub</u>

When multiplexing is performed at Telephone Company Hubs, mileage is computed and rates applied separately for each segment of the Local Transport Direct Trunked Facility (<u>i.e.</u>, customer serving wire center to Hub, Hub to Hub, and/or Hub to end office).

(J) <u>Feature Group D – Connect with Internet Protocol Gateway Access</u> <u>Service</u>

When required, the Tandem Switched Facility mileage for Feature Group D Switched Access Service connected with IPG will be measured as described below.

- When the IPG SWC is located at the Telephone Company's tandem office and traffic is to be originated from or terminated to the end office, the Tandem Switched Facility mileage will be measured between the IPG SWC and the end office.
- When the IPG SWC is located at the Telephone Company's tandem office and traffic is to be originated from or terminated to a host/remote complex, the Tandem Switched Facility mileage will be measured in multiple segments. The first segment will be measured between the IPG SWC and the host office and the second segment will be measured between the host office and subtending remote office.
- When the IPG SWC is located at the Telephone Company's host office and traffic is to be originated from or terminated to the remote office, the Tandem Switched Facility mileage will be measured between the IPG SWC and the subtending remote office.

(N)

(N)

Transmittal No. 184

### 6. <u>Switched Access Service</u> (Cont'd)

### 6.4 <u>Rate Regulations</u> (Cont'd)

6.4.7 Mixed Use

Mixed use occurs when Switched Access Service and Special Access Service are provided over the same High Capacity or Synchronous Optical Channel service facilities through a common interface. The regulations governing the provision of Mixed Use Facilities are set forth in 5.2.4 preceding and 7.2.7 following.

Mixed use also occurs when Ethernet Switched Access Local Transport and Ethernet Transport Service (ETS) are provided over the same ETS facilities through a common interface. The regulations governing the provision of Mixed Use Facilities for these services are set forth in Section 5.2.4, preceding, and Section 16.4.4(D), following.

The Telephone Company will designate the first point(s) of switching and routing to be used where equal access traffic is provided through a centralized equal access arrangement. Those Telephone Company offices providing equal access through centralized arrangements are identified in NATIONAL EXCHANGE CARRIER ASSOCIATION, INC . TARIFF F.C.C. NO. 4.

#### 6.4.8 Message Unit Credit for Feature Group A

Calls from end users to the seven digit local telephone numbers associated with Feature Group A Switched Access Service are subject to Telephone Company local and/or general exchange service tariff charges (including message unit and toll charges as applicable). The monthly bills rendered to customers for their Feature Group A Switched Access Service will include a credit to reflect any message unit charges collected from their end users under the Telephone Company's local and/or general exchange service tariffs. When the customer is provided FGA service where measurement capability does not exist, the credit will apply to access minutes not to exceed the assumed originating access minutes. No credit will apply for any terminating FGA access minutes. The message unit credit for originating access minutes will be based on the generally applicable message unit charges of the Telephone Company. (C) (C)

> (N) | | (N)

Transmittal No. 197

- 6. <u>Switched Access Service</u> (Cont'd)
  - 6.4 <u>Rate Regulations</u> (Cont'd)
    - 6.4.9 Application of Rates for Feature Group A Extension Service

Feature Group A Switched Access Service is available with extensions, i.e., additional terminations of the service at different customer designated premises in the same LATA as the FGA dial tone office or a LATA other than the LATA where the FGA dial tone office is located. Feature Group A extensions within the same LATA and same state as the dial tone office are provided and charged under the Telephone Company's local and/or general exchange service tariffs. Feature Group A extensions located in a LATA other than the LATA where the dial tone office is located or in a different state in the same LATA as the dial tone office are provided and charged as Special Access Service. The rate elements which apply are: A Voice Grade Channel Termination, Channel Mileage, if applicable, and Signaling Capability (optional features and functions), if applicable. All appropriate monthly rates and nonrecurring charges set forth in 17.3.4 following will apply.

In the above example, two CDPs are utilized to better illustrate the concept. From a practical standpoint, both the Switched Access and Special Access Services could be routed via the same CDP.

Issued: July 16, 1993

Effective: : September 1, 1993

6. <u>Switched Access Service</u> (Cont'd)

## 6.5 Description and Provision of Feature Group A (FGA)

- 6.5.1 Description
  - (A) FGA Access, which is available to all customers, provides line side access to Telephone Company end office switches with an associated seven digit local telephone number for the customer's use in originating communications from and terminating communications to an Interexchange Carrier's Interstate Service or a customer - provided interstate communications capability. The customer must specify the Interexchange Carrier to which the FGA service is connected or, in the alternative, specify the means by which the FGA access communications is transported to another state. Special Access Services utilized for connection with FGA at Telephone Company designated WATS Serving Offices as set forth in Section 7. following may be ordered separately by a customer other than the customer which orders the FGA Switched Access Service for the provision of WATS-type services. Special Access Services are ordered as set forth in 5.2 preceding.
  - (B) FGA Switching is provided at all end office switches. At the option of the customer, FGA is provided on a single or multiple line group basis and is arranged for originating calling only, terminating calling only, or two-way calling which are specified by the customer's order for service.
  - (C) FGA provides a line side termination at the first point of switching (dial tone office). The line side termination will be provided with either ground start supervisory signaling or loop start supervisory signaling. The type of signaling is at the option of the customer.

#### 6. <u>Switched Access Service</u> (Cont'd)

### 6.5 <u>Description and Provision of Feature Group A (FGA)</u> (Cont'd)

- 6.5.1 <u>Description</u> (Cont'd)
  - (D) The Telephone Company shall select the first point of switching, within the selected LATA, at which the line side termination is to be provided unless the customer requests a different first point of switching and Telephone Company facilities and measurement capabilities, where necessary, are available to accommodate such a request.
  - (E) A seven digit local telephone number assigned by the Telephone Company is provided for access to FGA switching in the originating direction. The seven digit local telephone number will be associated with the selected end office switch and is of the form NXX-XXXX.

If the customer requests a specific seven digit telephone number that is not currently assigned, and the Telephone Company can, with reasonable effort, comply with that request, the requested number will be assigned to the customer.

(F) FGA switching, when used in the terminating direction, is arranged with dial tone start-dial signaling. When used in the terminating direction FGA switching may, at the option of the customer, be arranged for dial pulse or dual tone multifrequency address signaling, subject to availability of equipment at the first point of switching. When FGA switching is provided in a hunt group or uniform call distribution arrangement, all FGA switching will be arranged for the same type of address signaling.

## 6. <u>Switched Access Service</u> (Cont'd)

## 6.5 Description and Provision of Feature Group A (FGA) (Cont'd)

- 6.5.1 <u>Description</u> (Cont'd)
  - (G) No address signaling is provided by the Telephone Company when FGA switching is used in the originating direction. Address signaling in such cases, if required by the customer, must be provided by the customer's end user using inband tone signaling techniques. Such inband tone address signals will not be regenerated by the Telephone Company and will be subject to the ordinary transmission capabilities of the Local Transport provided.
  - (H) FGA switching, when used in the terminating direction, may be used to access valid NXXs in the LATA, local operator service (0- and 0+), Directory Assistance (411 where available and 555-1212), emergency reporting service (911 where available), exchange telephone repair (611 where available), time or weather announcement services of the Telephone Company, community information services of an information service provider, and other customers' services (by dialing the appropriate digits).

Charges for FGA terminating calls requiring operator assistance or calls to 611 or 911 will only apply where sufficient call details are available. Additional non-access charges will also be billed on

## 6. <u>Switched Access Service</u> (Cont'd)

- 6.5 <u>Description and Provision of Feature Group A (FGA)</u> (Cont'd)
  - 6.5.1 <u>Description</u> (Cont'd)
    - (H) (Cont'd)

a separate account for (1) an operator surcharge, as set forth in the local exchange tariffs, for local operator assistance (0- and 0+) calls, (2) calls to certain community information services, for which rates are applicable under Telephone Company exchange service tariffs, e.g., 976 (DIAL IT) Network Services, and, (3) calls from a FGA line to another customer's service in accordance with that customer's applicable service rates when the Telephone Company performs the billing function for that customer.

- (I) When a FGA switching arrangement for an individual customer (a single line or entire hunt group) is discontinued at an end office, an intercept announcement is provided. This arrangement provides, for a limited period of time, an announcement that the service associated with the number dialed has been disconnected.
- (J) FGA will be provisioned over an Entrance Facility from the customer's premises to the customer's serving wire center.

FGA service, when used in the originating direction, will be provisioned as Direct Trunked Transport from the first point of switching (i.e., the end office switch where FGA switching dial tone is provided) to the customer's serving wire center.

FGA service, when used in the terminating direction, will be provisioned as Direct Trunked Transport from the customer's serving wire center to the first point of switching and provisioned as Tandem Switched Transport from the first point of switching to the terminating end office. The Tandem Switching charge will not apply.

(K) FGA service may not be used in conjunction with ESALT.

(N)

Transmittal No. 197

Issued: June 16, 2016

#### 6. <u>Switched Access Service</u> (Cont'd)

### 6.5 Description and Provision of Feature Group A (FGA) (Cont'd)

6.5.2 Optional Features

Following are the various nonchargeable optional features that are available in lieu of, or in addition to, the standard features provided with Feature Group A. They are provided as Common Switching, Transport Termination or Local Transport options.

(C) <u>Common Switching Options</u>

Descriptions of the common switching optional features are set forth in 6.9 following.

- (1) <u>Call Denial on Line or Hunt Group</u>
- (2) <u>Service Code Denial on Line or Hunt Group</u>
- (3) <u>Hunt Group Arrangement</u>
- (4) <u>Uniform Call Distribution Arrangement</u>
- (5) <u>Nonhunting Number for Use with Hunt Group or Uniform Call</u> <u>Distribution Arrangement</u>
- (6) <u>Band Advance Arrangement for Use with Special Access</u> Service Utilized in the Provision of WATS-Type Services
- (7) <u>Hunt Group Arrangement for Use with Special Access Service</u> <u>Utilized in the Provision of WATS-Type Services</u>
- (8) <u>Uniform Call Distribution Arrangement for Use with Special</u> <u>Access Service Utilized in the Provision of WATS-Type</u> <u>Services</u>
- (9) <u>Nonhunting Number Associated with a Hunt Group</u> <u>Arrangement or Uniform Call Distribution Arrangement for Use</u> <u>with Special Access Service Utilized in the Provision or</u> <u>WATS-Type Services</u>

- 6. <u>Switched Access Service</u> (Cont'd)
  - 6.5 <u>Description and Provision of Feature Group A (FGA)</u> (Cont'd)
    - 6.5.2 Optional Features (Cont'd)
      - (B) <u>Transport Termination</u>
        - (1) Two-way operation with dial pulse address signaling and loop start supervisory signaling
        - (2) Two-way operation with dial pulse address signaling and ground start supervisory signaling
        - (3) Two-way operation with dial tone multifrequency address signaling and loop start supervisory signaling
        - (4) Two-way operation with dial tone multifrequency address signaling and ground start supervisory signaling
        - (5) Terminating operation with dial pulse address signaling and loop start supervisory signaling
        - (6) Terminating operation with dial pulse address signaling and ground start supervisory signaling
        - (7) Terminating operation with dual tone multifrequency address signaling and loop start supervisory signaling
        - (8) Terminating operation with dual tone multifrequency address signaling and ground start supervisory signaling
        - (9) Originating operation with loop start supervisory signaling
        - (10) Originating operation with ground start supervisory signaling
      - (C) <u>Local Transport Options</u>
        - (1) Supervisory Signaling (as set forth in 15.1.1(E) following)
        - (2) Customer Specified Entry Switch Receive Level (as set forth in 15.1.1(E) following)

#### 6. <u>Switched Access Service</u> (Cont'd)

#### 6.5 <u>Description and Provision of Feature Group A (FGA)</u> (Cont'd)

6.5.3 Optional Features Provided In Local Tariffs

Certain other features which may be available in connection with Feature Group A (e.g., Speed Calling, Remote Call Forwarding, Bill Number Screening, IntraLATA extensions) are provided under the Telephone Company's local and/or general exchange service tariffs.

#### 6.5.4 <u>Measuring Access Minutes</u>

Customer Feature Group A traffic to end offices will be measured (i.e., recorded) or assumed by the Telephone Company at end office switches. Originating and terminating calls will be measured (i.e., recorded) or assumed by the Telephone Company to determine the basis for computing chargeable access minutes. In the event the customer message detail is not available because the Telephone Company lost or damaged tapes or incurred recording system outages, the Telephone Company will estimate the volume of lost customer access minutes of use based on previously known values.

For terminating calls over FGA and for originating calls over FGA (when the off-hook supervisory signal is provided by the customer's equipment before the called party answers), the measured minutes are the chargeable access minutes. For originating calls over FGA (when the off-hook supervisory signal is forwarded by the customer's equipment when the called party answers), chargeable originating access minutes are derived from recorded minutes using the same formula as set forth in 6.7.4 following for Feature Group C.

#### 6. <u>Switched Access Service</u> (Cont'd)

### 6.5 Description and Provision of Feature Group A (FGA) (Cont'd)

6.5.4 <u>Measuring Access Minutes</u> (Cont'd)

For originating calls over FGA, usage measurement begins when the originating FGA first point of switching receives an off-hook supervisory signal forwarded from the customer's point of termination. This off-hook signal may be provided by the customer's equipment before the called party answers, or forwarded by the customer's equipment when the called party answers.

The measurement of originating call usage over FGA ends when the originating FGA first point of switching receives an on-hook supervisory signal from either the originating end user's end office, indicating the originating end user has disconnected, or the customer's point of termination, whichever is recognized first by the first point of switching.

For terminating calls over FGA, usage measurement begins when the terminating FGA first point of switching receives an off-hook supervisory signal from the terminating end user's end office, indicating the terminating end user has answered. The measurement of terminating call usage over FGA ends when the terminating FGA first point of switching receives an on-hook supervisory signal from either the terminating end user's end office, indicating the terminating the terminating end user has disconnected, or the customer's point of termination, whichever is recognized first by the first point of switching.

FGA access minutes or fractions thereof, the exact value of the fraction being a function of the switch technology where the measurement is made, are accumulated over the billing period for each line or hunt group, and are then rounded up to the nearest access minute for each line or hunt group.

#### 6. <u>Switched Access Service</u> (Cont'd)

#### 6.5 <u>Description and Provision of Feature Group A (FGA)</u> (Cont'd)

6.5.4 <u>Measuring Access Minutes</u> (Cont'd)

Assumed minutes are used for FGA services which originate or terminate in end offices not equipped with measurement capabilities and in such cases are the chargeable access minutes.

Where originating and terminating measurement capability does not exist for Feature Group A provided to the first point of switching, the number of access minutes will be assumed as set forth in 17.2.5 following.

Where measurement capability exists for either originating or terminating usage, but not both, on a line arranged for two way calling, the number of access minutes per line per month will be assumed usage, as set forth in 17.2.5 following, or the measured usage, whichever is greater. If the usage in the measured direction exceeds the assumed access minutes per line per month, no usage will be assigned in the unmeasured direction. If the measured usage is less than the assumed access minutes per line per month, the usage in the unmeasured direction will be the assumed usage, as set forth in 17.2.5 following, for that unmeasured direction exceed the total of measured and assumed minutes in such instances will not exceed the total assumed usage designated for two way calling set forth in 17.2.5 following. If the total exceeds the assumed minutes set forth in 17.2.5 following, the assigned minutes shall be reduced so that the total of measured and unmeasured minutes equals the assumed minutes for two way calling set forth in 17.2.5 following.

Additionally, when the line is arranged for one way calling and there is no measurement capability for that direction, assumed originating access minutes, as set forth in 17.2.5(B) following, will be assigned for originating calling only lines and assumed terminating access minutes, as set forth in 17.2.5(C) following, will be assigned for terminating calling only lines.

### 6. <u>Switched Access Service</u> (Cont'd)

### 6.5 Description and Provision of Feature Group A (FGA) (Cont'd)

6.5.4 <u>Measuring Access Minutes</u> (Cont'd)

The following matrix illustrates the application of assumed access minutes for FGA as set forth in 17.2.5(A), (B) and (C) following.

Service Ordered As	Can Measure Originating	Can't Measure Originating	Can Measure <u>Terminating</u>	Can't Measure <u>Terminating</u>
Originating Only	Actual	1,510	N/A	N/A
Terminating Only	N/A	N/A	Actual	2,685
Both Originating and Terminating (originating measurement greater than 4195)	Actual	N/A	N/A	0
Both Originating and Terminating (originating measurement equal or less than 4195)	Actual	N/A	N/A	0 to 2685*
Both Originating and Terminating (terminating measurement greater than 4195)	N/A	0	Actual	N/A
Both Originating and Terminating (terminating measurement equal or less than 4195)	N/A	0 to 1510*	Actual	N/A

\* Sum of actual and assumed cannot exceed 4195. Reduce assumed minutes of use if necessary.

### 6. <u>Switched Access Service</u> (Cont'd)

### 6.5 <u>Description and Provision of Feature Group A (FGA)</u> (Cont'd)

6.5.4 <u>Measuring Access Minutes</u> (Cont'd)

Notwithstanding the preceding, when Feature Group A is used for the provision of WATS-type service where measurement capability exists at the WATS Serving Office but not at the Feature Group A first point of switching, the measured WATS-type originating and/or terminating minutes of use shall be separately summed and compared to their respective total assumed originating and/or terminating minutes of use. The number of access minutes per line per month will be the assumed or the measured usage, whichever is greater.

### 6.5.5 <u>Testing Capabilities</u>

FGA is provided, in the terminating direction where equipment is available, with seven digit access to balance (100 type) test line and milliwatt (102 type) test line. In addition to the tests described in 6.2.4 preceding which are included with the installation of service (Acceptance Testing) and as ongoing routine testing, Additional Cooperative Acceptance Testing and Additional Manual Testing are available as set forth in 13.3.1 following.

6. <u>Switched Access Service</u> (Cont'd)

### 6.6 Description and Provision of Feature Group B (FGB)

- 6.6.1 Description
  - (A) FGB Access, which is available to all customers, provides trunk side access to Telephone Company end office switches with an associated uniform 950-XXXX access code. FGB trunk side access is provided for the customer's use in originating communications from and terminating communications to an Interexchange Carrier's Interstate Service or a customer provided interstate communications capability. The customer must specify the Interexchange Carrier to which the FGB service is connected or, in the alternative, specify the means by which the FGB access communications is transported to another state. Special Access Services utilized for connection with FGB at Telephone Company designated WATS Serving Offices as set forth in Section 7 following may be ordered separately by a customer other than the customer which orders the FGB Switched Access Service for the provision of WATS or WATS-type services. Special Access Services are ordered as set forth in 5.2 preceding.
  - (B) FGB, when directly routed to an end office (i.e., provided without the use of an access tandem switch), is provided at appropriately equipped Telephone Company electronic end office switches. When provided via Telephone Company designated electronic access tandem switches, FGB switching is provided at Telephone Company electronic and electromechanical end office switches.

- 6. <u>Switched Access Service</u> (Cont'd)
  - 6.6 <u>Description and Provision of Feature Group B (FGB)</u> (Cont'd)
    - 6.6.1 <u>Description</u> (Cont'd)
      - (C) FGB is provided as trunk side switching through the use of end office or access tandem switch trunk equipment. The switch trunk equipment is provided with wink start start-pulsing signals and answer and disconnect supervisory signaling.
      - (D) FGB switching is provided with multifrequency address signaling in both the originating and terminating directions. Except for FGB switching provided with the automatic number identification (ANI) or rotary dial station signaling arrangements as set forth respectively in 6.9.1(F) and 6.9.2(A) following, any other address signaling in the originating direction, if required by the customer, must be provided by the customer's end user using inband tone signaling techniques. Such inband tone address signals will not be regenerated by the Telephone Company and will be subject to the ordinary transmission capabilities of the Local Transport provided.
      - (E) The access code for FGB switching is a uniform access code. The form of the uniform access code is 950-XXXX. A uniform access code(s) will be assigned to the customer for the customer's domestic communications and another will be assigned to the customer for its international communications, if required. These access codes will be the assigned access numbers of all FGB switched access service provided to the customer by the Telephone Company.
      - (F) The Telephone Company will establish a trunk group or groups for the customer at end office switches or access tandem switches where FGB switching is ordered. When required by technical limitations, a separate trunk group will be established for each type of FGB switching arrangement provided. Different types of FGB or other switching arrangements may be combined in a single trunk group at the option of the Telephone Company.

Issued: July 16, 1993

Effective: September 1, 1993

### 6. <u>Switched Access Service</u> (Cont'd)

#### 6.6 Description and Provision of Feature Group B (FGB) (Cont'd)

- 6.6.1 <u>Description</u> (Cont'd)
  - (G) FGB switching, when used in the terminating direction, may be used to access valid NXXs in the LATA, time or weather announcement services of the Telephone Company, community information services of an information service provider and other customers' services (by dialing the appropriate digits). When directly routed to an end office, only those valid NXX codes served by that end office may be accessed. When routed through an access tandem, only those valid NXX codes served by end offices subtending the access tandem may be accessed.

The customer will also be billed additional non- access charges for calls to certain community information services for which rates are applicable under Telephone Company exchange service tariffs, e.g., 976 (DIAL-IT) Network Service. Additionally, non-access charges will also be billed for calls from a FGB trunk to another customer's service in accordance with that customer's applicable service rates when the Telephone Company performs the billing function for that customer.

Calls in the terminating direction will not be completed to the 950-XXXX access code, local operator assistance (0- and 0+), Directory Assistance (411 and 555-1212), service codes 611 and 911 or 101XXXX access codes. Calls will be completed to Directory Assistance (NPA-555-1212 or 555-1212) when FGB switching is combined with Directory Assistance (DA) switching. FGB may not be switched, in the terminating direction, to Switched Access Service Feature Groups B, C and D.

(C)

### 6. <u>Switched Access Service</u> (Cont'd)

- 6.6 Description and Provision of Feature Group B (FGB) (Cont'd)
  - 6.6.1 <u>Description</u> (Cont'd)
    - (H) When all FGB switching arrangements are discontinued at an end office and/or in a LATA, an intercept announcement is provided. This arrangement provides, for a limited period of time, an announcement that the service associated with the number dialed has been disconnected.
    - (I) For FGB switched access service to a Wireless Switching Center (WSC) directly interconnected to a Telephone Company access tandem office, the customer will be billed only the Local Transport premium rate element for the FGB usage. The mileage used to determine the monthly rate for the local transport rate element is as set forth in 6.4.6(H) preceding.
    - (J) FGB service may not be used in conjunction with ESALT. (N)

Transmittal No. 197

#### 6. <u>Switched Access Service</u> (Cont'd)

### 6.6 <u>Description and Provision of Feature Group B (FGB)</u> (Cont'd)

6.6.2 Optional Features

Following are descriptions of the various nonchargeable optional features that are available in lieu of, or in addition to, the standard features provided with Feature Group B. They are set forth in (A), (B) and (C) following and are provided as Common Switching, Transport Termination and Local Transport options. Additionally, other optional features provided in local tariffs are set forth in (D) following.

(A) <u>Common Switching Options</u>

Descriptions of the common switching optional features are set forth in 6.9 following.

- (1) <u>Automatic Number Identification (ANI)</u>
- (2) <u>Up to 7 Digit Outpulsing of Access Digits to Customer</u>
- (3) <u>Band Advance Arrangement for Use with Special Access</u> <u>Service Utilized in the Provision of WATS or WATS-Type</u> <u>Services</u>
- (4) <u>Hunt Group Arrangement for Use with Special Access Service</u> <u>Utilized in the Provision of WATS or WATS-Type Services</u>
- (5) <u>Uniform Call Distribution Arrangement for Use with Special</u> <u>Access Service Utilized in the Provision of WATS or</u> <u>WATS-Type Services</u>
- (6) <u>Nonhunting Number Associated with Hunt Group Arrangement</u> or Uniform Call Distribution Arrangement for Use with Special Access Service Utilized in the Provision of WATS or WATS-Type Services

- 6. <u>Switched Access Service</u> (Cont'd)
  - 6.6 <u>Description and Provision of Feature Group B (FGB)</u> (Cont'd)
    - 6.6.2 Optional Features (Cont'd)
      - (B) <u>Transport Terminations Options</u>
        - (1) <u>Rotary Dial Station Signaling</u>
      - (C) <u>Local Transport Options</u>
        - (1) Customer Specification of Local Transport Termination
        - (2) Optional Supervisory Signaling
        - (3) Customer Specified Entry Switch Receive Level

Inasmuch as these options concern transmission levels and signaling they are set forth in 15.1.1 following.

(D) Optional Features Provided In Local Tariffs

Another feature, Bill Number Screening, which may be available in connection with FGB, is provided under the Telephone Company's local and/or general exchange service tariffs.

#### 6. <u>Switched Access Service</u> (Cont'd)

#### 6.6 <u>Description and Provision of Feature Group B (FGB)</u> (Cont'd)

6.6.3 Design and Traffic Routing

For Feature Group B, the trunk directionality and traffic routing of the Switched Access Service between the customer designated premises and the entry switch are determined by the customer's order for service; except the Telephone Company will designate the first point(s) of switching and routing to be used where equal access is provided through a centralized equal access arrangement. Those Telephone Company offices providing equal access through centralized arrangements are identified in NATIONAL EXCHANGE CARRIER ASSOCIATION, INC. TARIFF F.C.C. NO. 4. Additionally, the customer may order the optional feature Customer Specification of Local Transport Termination as set forth in 15.1.1 following.

#### 6.6.4 <u>Measuring Access Minutes</u>

Customer traffic to end offices will be measured (i.e., recorded) or assumed by the Telephone Company at end office switches or access tandem switches. Originating and terminating calls will be measured (i.e., recorded) or assumed by the Telephone Company to determine the basis for computing chargeable access minutes. In the event the customer message detail is not available because the Telephone Company lost or damaged tapes or incurred recording system outages, the Telephone Company will estimate the volume of lost customer access minutes of use based on previously known values.

For both originating and terminating calls over FGB the measured minutes are the chargeable access minutes.

For originating calls over FGB, usage measurement begins when the originating FGB first point of switching receives answer supervision forwarded from the customer's point of termination, indicating the customer's equipment has answered.

(x) Filed under authority of Special Permission No. 93-598 of the Federal Communications Commission.

(x)

(x)

#### 6. <u>Switched Access Service</u> (Cont'd)

#### 6.6 <u>Description and Provision of Feature Group B (FGB)</u> (Cont'd)

6.6.4 <u>Measuring Access Minutes</u> (Cont'd)

The measurement of originating call usage over FGB ends when the originating FGB first point of switching receives disconnect supervision from either the originating end user's end office, indicating the originating end user has disconnected, or the customer's point of termination, whichever is recognized first by the first point of switching.

For terminating calls over FGB, usage measurement begins when the terminating FGB first point of switching receives answer supervision from the terminating end user's end office, indicating the terminating end user has answered.

The measurement of terminating call usage over FGB ends when the terminating FGB first point of switching receives disconnect supervision from either the terminating end user's end office, indicating the terminating end user has disconnected, or the customer's point of termination, whichever is recognized first by the first point of switching.

FGB access minutes or fractions thereof, the exact value of the fraction being a function of the switch technology where the measurement is made, are accumulated over the billing period for each end office, and are then rounded up to the nearest access minute for each end office.

Assumed minutes are used for FGB services which originate or terminate in end offices not equipped with measurement capabilities and in such cases are the chargeable access minutes.

#### 6. <u>Switched Access Service</u> (Cont'd)

### 6.6 <u>Description and Provision of Feature Group B (FGB)</u> (Cont'd)

6.6.4 Measuring Access Minutes (Cont'd)

Where originating and terminating measurement capability does not exist for Feature Group B provided to the first point of switching, the number of access minutes will be assumed, as set forth in 17.2.5(D) following, when the trunk is arranged for two way calling.

Where measurement capability exists for either originating or terminating usage, but not both, on a trunk arranged for two way calling, the number of access minutes per trunk per month will be assumed usage, as set forth in 17.2.5(D) following, or the measured usage, whichever is greater. If the usage in the measured direction exceeds the assumed access minutes per trunk per month, no usage will be assigned in the unmeasured direction. If the measured usage is less than the assumed access minutes per trunk per month, the usage in the unmeasured direction will be the assumed usage, as set forth in 17.2.5 following, for that unmeasured direction exceed that the total of measured and assumed minutes in such instances will not exceed the total assumed usage designated for two way calling set forth in 17.2.5 following. If the total exceeds the assumed minutes shall be reduced so that the total of measured and unmeasured minutes equals the assumed minutes for two way calling set forth in 17.2.5 (D) following.

Additionally, when the trunk is arranged for one way calling and there is no measurement capability for that direction, assumed originating access minutes, as set forth in 17.2.5(E) following, will be assigned for originating calling only lines and assumed terminating access minutes, as set forth in 17.2.5(F) following, will be assigned for terminating calling only lines.

### 6. <u>Switched Access Service</u> (Cont'd)

### 6.6 Description and Provision of Feature Group B (FGB) (Cont'd)

6.6.4 <u>Measuring Access Minutes</u> (Cont'd)

The following matrix illustrates the application of assumed access minutes for FGB as set forth in 17.2.5(D), (E) and (F) following.

Service Ordered As	Can Measure Originating	Can't Measure Originating	Can Measure Terminating	Can't Measure T <u>erminating</u>
Originating Only	Actual	3,132	N/A	N/A
Terminating Only	N/A	N/A	Actual	5,568
Both Originating and Terminating (originating measurement greater than 8700)	Actual	N/A	N/A	0
Both Originating and Terminating (originating measurement equal or less than 8700)	Actual	N/A	Actual	0 to 5568*
Both Originating and Terminating (terminating measurement greater than 8700)	N/A	0	Actual	N/A
Both Originating and Terminating (terminating measurement equal or less than 8700)	N/A	0 to 3132*	Actual	N/A

\* Sum of actual and assumed cannot exceed 8700. Reduce assumed minutes of use if necessary.

#### 6. <u>Switched Access Service</u> (Cont'd)

#### 6.6 <u>Description and Provision of Feature Group B (FGB)</u> (Cont'd)

#### 6.6.4 <u>Measuring Access Minutes</u> (Cont'd)

Notwithstanding the preceding, when Feature Group B is used for the provision of WATS or WATS-type service where measurement capability exists at the WATS Serving Office but not at the Feature Group B first point of switching, the measured WATS or WATS-type originating and/or terminating minutes of use shall be separately summed and compared to their respective total assumed originating and/or terminating minutes of use. The number of minutes per trunk per month will be the assumed or the measured usage, whichever is greater.

When Feature Group B is ordered at an access tandem and end office specific usage measurement is not available, the actual or assumed originating and/or terminating minutes of use as determined by the exchange carrier providing the access tandem will be apportioned among all subtending end offices. For each end office, such apportionment shall be based on the ratio of the total number of subscriber lines in each end office subtending the access tandem to the total number of subscriber lines associated with all end offices subtending the access tandem. For purposes of administering this regulation, subscriber lines are defined as exchange service lines, Centrex lines and Centrex-type lines provided by the telephone companies under local and/or general exchange service tariffs. The resulting ratio for each end office is then applied to the total access area originating and/or terminating minutes of use to be assigned for billing purposes to each subtending end office in the access area.

The ratio used to calculate the access minutes will be determined by the Telephone Company and provided to the customer upon his request within fifteen (15) days of the receipt of such request.

### 6. <u>Switched Access Service</u> (Cont'd)

### 6.6 <u>Description and Provision of Feature Group B (FGB)</u> (Cont'd)

6.6.5 <u>Testing Capabilities</u>

FGB is provided, in the terminating direction where equipment is available, with seven digit access to balance (100 type) test line, milliwatt (102 type) test line, nonsynchronous or synchronous test line, automatic transmission measuring (105 type) test line, data transmission (107 type) test line, loop around test line, short circuit test line and open circuit test line. In addition to the tests described in 6.2.4 preceding which are included with the installation of service (Acceptance Testing) and as ongoing routine testing, Additional Cooperative Acceptance Testing, Additional Automatic Testing, and Additional Manual Testing are available as set forth in 13.3.1 following.

### 6. <u>Switched Access Service</u> (Cont'd)

### 6.7 Description and Provision of Feature Group C (FGC)

- 6.7.1 Description
  - (A) FGC Access provides trunk side access to Telephone Company end office switches for the customer's use in originating and terminating communications. Originating and terminating FGC Access is available to providers of MTS and WATS. Originating FGC Access is available to all customers when used to provide the Interim NXX Translation optional feature or Toll Free Database Access Service. Terminating FGC access is available to all customers other than providers of MTS and WATS when such access is used in conjunction with the provision of the Interim NXX Translation optional feature or Toll Free Database Access Service, but only for purposes of testing. Existing FGC Access will be converted to Feature Group D Access when Feature Group D Access becomes available in an end office. Special Access Services utilized for connection with FGC at Telephone Company designated WATS Serving Offices as set forth in Section 7 following may be ordered separately by a customer other than the customer which orders the FGC Switched Access Service (i.e., a provider of MTS and WATS) for the provision of WATS Services. Special Access Services are ordered as set forth in 5.2 preceding.

(T)

(T) (T)

Transmittal No. 238

Effective: July 1, 2021

## 6. <u>Switched Access Service</u> (Cont'd)

## 6.7 Description and Provision of Feature Group C (FGC) (Cont'd)

- 6.7.1 <u>Description</u> (Cont'd)
  - (B) Feature Group C switching is provided at all end office switches unless Feature Group D end office switching is provided in the same office. When FGD switching is available, FGC switching will not be provided. FGC is provided at Telephone Company end office switches on a direct trunk basis or via Telephone Company designated access tandem switches. Feature Group C switching is furnished to providers of MTS and WATS. Additionally, originating Feature Group C switching is available to all customers when used to provide the Interim NXX Translation optional feature or Toll Free Database Access Service. Terminating Feature Group C switching is available to all customers who are not MTS and WATS providers only when such terminating access is for purposes of testing Feature Group C facilities provided in conjunction with the Interim NXX Translation optional feature or Toll Free Database Access Service.
  - (C) FGC is provided as trunk side switching through the use of end office or access tandem switch trunk equipment. The switch trunk equipment is provided with answer and disconnect supervisory signaling. Wink start start-pulsing signals are provided in all offices where available. In those offices where wink start start-pulsing signals are not available, delay dial start-pulsing signals will be provided, unless immediate dial pulse signaling is provided, in which case no start-pulsing signals are provided.

(T)

(T) (T)

Transmittal No. 238

- 6. <u>Switched Access Service</u> (Cont'd)
  - 6.7 <u>Description and Provision of Feature Group C (FGC)</u> (Cont'd)
    - 6.7.1 <u>Description</u> (Cont'd)
      - (D) FGC is provided with multifrequency address signaling except in certain electromechanical end office switches where multifrequency signaling is not available. In such switches, the address signaling will be dial pulse or immediate dial pulse signaling, whichever is available. Up to 12 digits of the called party number dialed by the customer's end user using dual tone multifrequency or dial pulse address signals will be provided by Telephone Company equipment to the customer's premises where the Switched Access Service terminates. Such called party number signals will be subject to the ordinary transmission capabilities of the Local Transport provided.
      - (E) No access code is required for FGC switching. The telephone number dialed by the customer's end user shall be a seven or ten digit number for calls in the North American Numbering Plan (NANP). For international calls outside the NANP, a seven to twelve digit number may be dialed. The form of the numbers dialed by the customer's end user is NXX-XXXX, 0 or 1 + NXX-XXXX, NPA + NXX-XXXX, 0 or 1 + NPA + NXX-XXXX, and, when the end office is equipped for International Direct Distance Dialing (IDDD), 01 + CC + NN or 011 + CC + NN.

### 6. <u>Switched Access Service</u> (Cont'd)

### 6.7 <u>Description and Provision of Feature Group C (FGC)</u> (Cont'd)

- 6.7.1 <u>Description</u> (Cont'd)
  - (F) FGC switching, when used in the terminating direction, may be used to access valid NXXs in the LATA, time or weather announcement services of the Telephone Company, community information services of an information provider, and other customer's services (by dialing the appropriate codes) when the services can be reached using valid NXX codes. When directly routed to an end office, only those valid NXX codes served by that office may be accessed. When routed through an access tandem, only those valid NXX codes served by offices subtending the access tandem may be accessed. Where measurement capabilities exist, the customer will also be billed additional non-access charges for calls to certain community information services, for which rates are applicable under Telephone Company exchange service tariffs, e.g., 976 (DIAL IT) Network Services. Additionally, non-access charges will also be billed for calls from a FGC trunk to another customer's service in accordance with that customer's applicable service rates when the Telephone Company performs the billing function for that customer. Calls in the terminating direction will not be completed to 950-XXXX access codes, local operator assistance (0- and 0+), Directory Assistance (411 and 555-1212), service codes 611 and 911 and 101XXXX access codes. Calls will be completed to Directory Assistance (NPA-555-1212 or 555-1212) when FGC switching is combined with Directory Assistance switching. FGC may not be switched, in the terminating direction, to Switched Access Service Feature Groups B, C or D.

(T)

(T)

(T)

# ACCESS SERVICE

### 6. <u>Switched Access Service</u> (Cont'd)

- 6.7 <u>Description and Provision of Feature Group C (FGC)</u> (Cont'd)
  - 6.7.1 Description (Cont'd)
    - (G) The Telephone Company will establish a trunk group or groups for the customer at end office switches or access tandem switches where FGC switching is provided. When required by technical limitations, a separate trunk group will be established for each type of FGC switching arrangement provided. Different types of FGC or other switching arrangements may be combined in a single trunk group at the option of the Telephone Company.
    - (H) Unless prohibited by technical limitations the providers of MTS and WATS may, at their option, combine Interim NXX Translation and/or Toll Free Database traffic in the same trunk group arrangement with their non-Interim NXX Translation traffic. When required by technical considerations, or when provided to a customer other than the provider of MTS and WATS, or at the request of the customer (i.e., provider of MTS and WATS), a separate trunk group will be established for Interim NXX Translation traffic and/or Toll Free Database traffic.
    - (I) Operator Transfer Service may be provided with FGC Switched Access Service at Telephone Company designated Operator Services locations.

The Telephone Company will provide Operator Transfer Service for calls originating from telephone numbers associated with exchange service lines in end offices subtending the Operator Services location. Operator Transfer Service is provided as set forth in 6.9.4 following.

- (J) FGC switching is provided with multifrequency address signaling or out of band SS7 signaling where technically feasible. With multifrequency address signaling and SS7 signaling, up to 12 digits of the called party number dialed by the customer's end user using dual tone multifrequency or dial pulse address signals will be provided by Telephone Company equipment to the customer's premises where the Switched Access Service terminates. Such address signals will be subject to the ordinary transmission capabilities of the Local Transport provided.
- (K) FGC service may not be used in conjunction with ESALT.

Transmittal No. 238

Issued: June 16, 2021

Effective: July 1, 2021

#### 6. <u>Switched Access Service</u> (Cont'd)

### 6.7 <u>Description and Provision of Feature Group C (FGC)</u> (Cont'd)

6.7.2 Optional Features

Following are descriptions of the various nonchargeable and chargeable optional features that are available in lieu of, or in addition to, the standard features provided with Feature Group C. Nonchargeable optional features are provided as Common Switching, Transport Termination and Local Transport options as set forth in (A) through (C) following. Chargeable optional features are set forth in (D) following.

(A) <u>Common Switching Options</u>

Descriptions of the common switching optional features are set forth in 6.9 following.

- (1) <u>Automatic Number Identification (ANI)</u>
- (2) <u>Signaling Options</u>
  - (a) <u>Delay Dial Start-Pulsing Signaling</u>
  - (b) Immediate Dial Pulse Address Signaling
  - (c) <u>Dial Pulse Address Signaling</u>
- (3) <u>Service Class Routing</u>
- (4) <u>Alternate Traffic Routing</u>
- (5) <u>Trunk Access Limitation</u>
- (6) <u>Band Advance Arrangement Associated with Special Access</u> Service Utilized in the Provision of WATS Service
- (7) End Office End User Line Service Screening for Use with Special Access Service Utilized in the Provision of WATS Service
- (8) <u>Hunt Group Arrangement for Use with Special Access Service</u> <u>Utilized in the Provision of WATS Service</u>

## 6. <u>Switched Access Service</u> (Cont'd)

- 6.7 Description and Provision of Feature Group C (FGC) (Cont'd)
  - 6.7.2 Optional Features (Cont'd)
    - (A) <u>Common Switching Options</u> (Cont'd)
      - (9) <u>Uniform Call Distribution Arrangement for Use with Special</u> Access Service Utilized in the Provision of WATS Services
      - (10) <u>Nonhunting Number Associated with a Hunt Group</u> <u>Arrangement or Uniform Call Distribution Arrangement for Use</u> <u>with Special Access Service Utilized in the Provision of WATS</u> <u>Services</u>
      - (11) <u>Digital Switched 56 Service</u>

(N)

- (B) <u>Transport Termination Options</u>
  - (1) <u>Operator Trunk Coin, Non-Coin, or Combined Coin and</u> <u>Non-Coin</u>

The Operator Trunk option is set forth in 6.9.2(B) following.

- (C) Local Transport Options
  - (1) <u>Supervisory Signaling</u>

The Supervisory Signaling optional feature, due to its technical nature, is set forth in 15.1.1 following.

(2) <u>Signaling System 7 (SS7)</u>

The SS7 optional feature allows the customer to receive signals for out of band call set up and is available with Feature Group C. This option requires the establishment of a signaling connection between the customer's designated premises/SPOI and a Signaling Transfer Point (STP).

SS7 is provided in both the originating and terminating direction on FGC and each signaling connection is provisioned for two way SS7 signaling information.

(x)

## ACCESS SERVICE

- 6. <u>Switched Access Service</u> (Cont'd)
  - 6.7 <u>Description and Provision of Feature Group C (FGC)</u> (Cont'd)
    - 6.7.2 Optional Features (Cont'd)
      - (C) <u>Local Transport Options</u> (Cont'd)
        - (2) (Cont'd)

The SS7 optional feature is only available where designated in NATIONAL EXCHANGE CARRIER ASSOCIATION, INC. TARIFF F.C.C. NO. 4 to providers of MTS WATS for all traffic and to all other customers for originating calls to 800 numbers.

- (3) <u>Multifrequency Address Signaling</u>
- (4) <u>Calling Party Number (CPN)</u>
- (5) <u>Charge Number Parameter (CNP)</u>
- (D) <u>Chargeable Optional Features</u>
  - (1) Interim NXX Translation

The Interim NXX Translation Optional Feature is set forth in 6.9.3(A) following.

- (2) The Operator Transfer Service Optional Feature is provided as set forth in 6.9.4 following.
- (3) <u>Common Channel Signaling/Signaling System 7 (CCS/SS7)</u> Network Connection Service (CCSNC)

The CCSNC Optional Feature is provided as set forth in 6.9.5 following.

(x) Filed under authority of Special Permission No. 93-598 of the Federal Communications Commission.

### 6. <u>Switched Access Service</u> (Cont'd)

#### 6.7 <u>Description and Provision of Feature Group C (FGC)</u> (Cont'd)

## 6.7.3 Design and Traffic Routing

For Feature Group C, the Telephone Company shall design and determine the routing of Switched Access Service. Additionally, for Tandem Switched Transport, the Telephone Company will design and determine the routing from the first point of switching to the end office. The Telephone Company shall also decide if capacity is to be provided by originating only, terminating only, or two-way trunk groups. Finally, the Telephone Company will decide whether trunk side access will be provided through the use of two-wire or four-wire trunk terminating equipment.

Selection of facilities and equipment and traffic routing of the service are based on standard engineering methods, available facilities and equipment, and actual traffic patterns . (C) | (C)

> (C) (C)

### 6. <u>Switched Access Service</u> (Cont'd)

#### 6.7 <u>Description and Provision of Feature Group C (FGC)</u> (Cont'd)

#### 6.7.4 <u>Measuring Access Minutes</u>

Customer traffic to end offices will be measured (i.e., recorded) by the Telephone Company at end office switches or access tandem switches. Originating and terminating calls will be measured or imputed by the Telephone Company to determine the basis for computing chargeable access minutes. In the event the customer message detail is not available because the Telephone Company lost or damaged tapes or incurred recording system outages, the Telephone Company will estimate the volume of lost customer access minutes of use based on previously known values.

For terminating calls over FGC when measurement capability exists, the measured minutes are the chargeable access minutes. For originating calls over FGC, chargeable originating access minutes are derived from recorded minutes in the following manner:

- Step 1: Obtain recorded originating minutes and messages from the appropriate recording data.
- Step 2: Obtain the total attempts by dividing the originating measured messages by the completion ratio. Completion ratios (CR) are obtained separately for the major call categories such as DDD, operator, toll free, 900, directory assistance and international from a sample study which analyzes the ultimate completion status of the total attempts which receive acknowledgement from the customer. That is, Measured Messages divided by Completion Ratio equals Total Attempts.

(T)

Transmittal No. 238

Effective: July 1, 2021

#### 6. <u>Switched Access Service</u> (Cont'd)

#### 6.7 <u>Description and Provision of Feature Group C (FGC)</u> (Cont'd)

6.7.4 <u>Measuring Access Minutes</u> (Cont'd)

Step 3:Obtain the total non-conversation time additive (NCTA) by multiplying the total attempts (obtained in Step 2) by the NCTA per attempt ratio. The NCTA per attempt ratio is obtained from the sample study identified in Step 2 by measuring the non-conversation time associated with both completed and incompleted attempts. The total NCTA is the time on a completed attempt from customer acknowledgement of receipt of call to called party answer (set up and ringing) plus the time on an incompleted attempt from customer acknowledgment of call until the access tandem or end office receives a disconnect signal (ring - no answer, busy or network blockage). That is, Total Attempts times Non-Conversation Time per Attempt Ratio equals Total NCTA.

Step 4:Obtain total chargeable originating access minutes by adding the total NCTA (obtained in Step 3) to the recorded originating measured minutes (obtained in Step 1). That is, Measured Minutes plus NCTA equals Chargeable Originating Access Minutes.

Following is an example which illustrates how the chargeable originating access minutes are derived from the measured originating minutes using this formula.

Where:	Measured Minutes (M. Min.)	= 7,000	
	Measured Messages (M. Mes.)	= 1,000	
	Completion Ratio (CR)	= .75	
	NCTA per Attempt	= .4	
(1	) Total Attempts = $1,000(M. N)$	$\underline{\text{Mes}}$ = 1,333.3	
	.75 (CR)		

- (2) Total NCTA = .4 (NCTA per Attempt) x 1,333.33 = 533.33
- (3) Total Chargeable Originating Access Minutes = 7,000 (M. Min) + 533.33 (NCTA) = 7,533.33

FGC access minutes or fractions thereof, the exact value of the fraction being a function of the switch technology where the measurement is made, are accumulated over the billing period for each end office, and are then rounded up to the nearest access minute for each end office.

Effective: March 1, 1997

(T)

### 6. <u>Switched Access Service</u> (Cont'd)

#### 6.7 <u>Description and Provision of Feature Group C (FGC)</u> (Cont'd)

6.7.4 <u>Measuring Access Minutes</u> (Cont'd)

#### Originating Usage

For originating calls over FGC, provided with Multi-Frequency Signaling, usage measurement begins when the originating FGC first point of switching receives answer supervision from the customer's point of termination, indicating the called party has answered.

For originating calls over FGC provided with Signaling System 7 (SS7) Signaling when the FGC end office is not routed through an access tandem for connection to the customer, usage measurement begins when the SS7 Initial Address Message is sent from the Service Switching Point (SSP) to the Signal Transfer Point (STP).

For originating calls over FGC provided with Signaling System 7 (SS7) Signaling when the FGC end office is routed through a tandem for connection to the customer, usage measurement begins when the FGC end office receives the SS7 Exit Message from the tandem.

The measurement of originating call usage over FGC provided with Multi-Frequency Signaling ends when the originating FGC first point of switching receives disconnect supervision from either the originating end user's end office, indicating the originating end user has disconnected, or the customer's point of termination, whichever is recognized first by the first point of switching.

The measurement of originating call usage over FGC provided with SS7 Signaling ends when the originating FGC end office receives an SS7 Release Message indicating either the originating or terminating end user has disconnected.

Terminating Usage

For terminating calls over FGC the chargeable access minutes are either measured or derived. For terminating calls over FGC where measurement capability does not exist, terminating FGC usage is derived from originating usage, excluding usage from calls to closed end services or Directory Assistance Services.

Effective: March 14, 1995

### 6. <u>Switched Access Service</u> (Cont'd)

- 6.7 <u>Description and Provision of Feature Group C (FGC)</u> (Cont'd)
  - 6.7.4 <u>Measuring Access Minutes</u> (Cont'd)

Terminating Usage (Cont'd)

For terminating calls over FGC provided with Multi-Frequency Signaling, where measurement capability exists, the measurement of chargeable access minutes begins when the terminating FGC first point of switching receives answer supervision from the terminating end user's end office, indicating the terminating end user has answered. This measurement ends when the terminating FGC first point of switching receives an on-hook supervisory signal from the terminating end user's end office, indicating the terminating end user's end office, indicating the terminating end user's end office, indicating the terminating end user has disconnected, or the customer's point of termination, whichever is recognized first by the first point of switching.

For terminating calls over FGC with SS7 signaling, usage measurement begins when the terminating recording switch receives answer supervision from the terminating end user. The Telephone Company switch receives answer supervision and sends the indication to the customer in the form of an answer message. The measurement of terminating FGC call usage ends when the entry switch receives or sends a Release Message, whichever occurs first.

#### 6. <u>Switched Access Service</u> (Cont'd)

### 6.7 <u>Description and Provision of Feature Group C (FGC)</u> (Cont'd)

6.7.5 Design Blocking Probability

The Telephone Company will design the facilities used in the provision of Switched Access Service FGC to meet the blocking probability criteria as set forth in (A) and (B) following.

- (A) For Feature Group C, the design blocking objective will be no greater than one percent (.01) between the point of termination at the customer's designated premises and the first point of switching when traffic is directly routed without an alternate route. Standard traffic engineering methods will be used by the Telephone Company to determine the number of transmission paths required to achieve this level of blocking.
- (B) The Telephone Company will perform routine measurement functions to assure that an adequate number of transmission paths are in service. The Telephone Company will recommend that additional capacity (i.e., busy hour minutes of capacity) be ordered by the customer when additional paths are required to reduce the measured blocking to the designed blocking level. For the capacity ordered, the design blocking objective is assumed to have been met if the routine measurements show that the measured blocking does not exceed the threshold listed in the following tables.

(T)

## ACCESS SERVICE

# 6. <u>Switched Access Service</u> (Cont'd)

# 6.7 <u>Description and Provision of Feature Group C (FGC)</u> (Cont'd)

# 6.7.5 <u>Design Blocking Probability</u> (Cont'd)

(B) (Cont'd)

(=)	(001110	-)			
	(1)	For transmission paths carrying only first routed traffic direct between an end office and customer's designated premises without an alternate route, and for paths carrying only overflow traffic, the measured blocking thresholds are as follows: Measured Blocking Thresholds			
			ne Consistent Bu		
Number of			umber of Measur		
Transmission Paths	3				
Per Trunk Group	5	Taken Between 8:00 a.m. and 11:00 p.m. Per Trunk Group			
<u> </u>		<u>15-20 11-14 7-10 3-6</u>			
		Measurements	Measurements	Measurements	
2		7%	8%	9%	14%
$\frac{2}{3}$		5%	6%	7%	9%
4		5%	6%	7%	8%
5-6		4%	5%	6%	7%
7 or more		3%	3.5%	4%	6%
	(2)	For transmission paths carrying first routed traffic between an end office and customer's premises via an access tandem, the measured blocking thresholds are as follows:			
		Measured	Blocking Thresh	olds	
			e Consistent Bus		
Number of		for the Number of Measurements			
Transmission Paths	5	Taken Between 8:00 a.m. and 11:00 p.m.			
Per Trunk Group		Per Trunk Group			
-		15-20	11-14	7-10	3-6
		Measurements	Measurements	Measurements	Measurements
2		4.5%	5.5%	6.0%	9.5%
3		3.5%	4.0%	4.5%	6.0%
4		3.5%	4.0%	4.5%	5.5%
5-6		2.5%	3.5%	4.0%	4.5%
7 or more		2.0%	2.5%	3.0%	4.0%

Issued: February 14, 1997

### 6. <u>Switched Access Service</u> (Cont'd)

### 6.7 <u>Description and Provision of Feature Group C (FGC)</u> (Cont'd)

6.7.6 <u>Testing Capabilities</u>

FGC is provided, in the terminating direction where equipment is available, with seven digit access to balance (100 type) test line, milliwatt (102 type) test line, nonsynchronous or synchronous test line, automatic transmission measuring (105 type) test line, data transmission (107 type) test line, loop around test line, short circuit test line and open circuit test line. In addition to the tests described in 6.2.4 preceding which are included with the installation of service (Acceptance Testing) and as ongoing routine testing, Additional Cooperative Acceptance Testing, Additional Automatic Testing and Additional Manual Testing are available as set forth in 13.3.1 following.

### 6. <u>Switched Access Service</u> (Cont'd)

### 6.8 <u>Description and Provision of Feature Group D (FGD)</u>

- 6.8.1 <u>Description</u>
  - (A) FGD Access, which is available to all customers, provides trunk side access to Telephone Company end office switches. Special Access Services utilized for connection with FGD at Telephone Company designated WATS Serving offices as set forth in Section 7 following may be ordered separately by a customer other than the customer which orders the FGD Switched Access Service for the provision of WATS or WATS-type services. Special Access Services are ordered as set forth in 5.2 preceding. Internet Protocol Gateway Access Service (IPG) utilized for connection with FGD at Telephone Company designated IPG SWCs as set forth in Section 16.9, following, is ordered as set forth in Section 5.2, preceding.
  - (B) FGD is provided at Telephone Company designated end office switches whether routed directly or via Telephone Company designated electronic access tandem switches. The Telephone Company will designate the first point(s) of switching for FGD services where the Telephone Company elects to provide equal access through a centralized equal access arrangement. Those Telephone Company offices providing equal access through centralized arrangements are identified in NATIONAL EXCHANGE CARRIER ASSOCIATION, INC. TARIFF F.C.C. NO. 4.
  - (C) FGD is provided as trunk side switching through the use of end office or access tandem switch trunk equipment. The switch trunk equipment is provided with wink start start-pulsing signals and answer and disconnect supervisory signaling.
  - (D) FGD switching is provided with multifrequency address signaling or out of band SS7 signaling. With multifrequency address signaling and SS7 signaling, up to 12 digits of the called party number dialed by the customer's end user using dual tone multifrequency or dial pulse address signals will be provided by Telephone Company equipment to the customer's premises where the Switched Access Service terminates. Such address signals will be subject to the ordinary transmission capabilities of the Local Transport provided.

Transmittal No. 184

### 6. <u>Switched Access Service</u> (Cont'd)

### 6.8 Description and Provision of Feature Group D (FGD) (Cont'd)

- 6.8.1 <u>Description</u> (Cont'd)
  - (E) FGD switching, when used in the terminating direction, may be used to access valid NXXs in the LATA, time or weather announcement services of the Telephone Company, community information services of an information service provider, and other customers' services (by dialing the appropriate codes) when such services can be reached using valid NXX codes. When directly routed to an end office, only those valid NXX codes served by that office may be accessed. When routed through an access tandem, only those valid NXX codes served by end offices subtending the access tandem may be accessed. The customer will also be billed additional non-access charges for calls to certain community information services, for which rates are applicable under Telephone Company exchange service tariffs, e.g., 976 (DIAL-IT) Network Service. Additionally, non- access charges will also be billed for calls from a FGD trunk to another customer's service in accordance with that customer's applicable service rates when the Telephone Company performs the billing function for that customer. Calls in the terminating direction will not be completed to 950-XXXX access codes, local operator assistance (0- and 0+). Directory Assistance (411 and 555-1212), service codes 611 and 911 and 101XXXX access codes. Calls will be completed to Directory Assistance (NPA-555-1212 or 555-1212) when FGD switching is combined with Directory Assistance switching. FGD may not be switched, in the terminating direction, to Switched Access Service Feature Groups B, C or D.

## 6. <u>Switched Access Service</u> (Cont'd)

### 6.8 Description and Provision of Feature Group D (FGD) (Cont'd)

- 6.8.1 <u>Description</u> (Cont'd)
  - (F) The Telephone Company will establish a trunk group or groups for the customer at end office switches or access tandem switches where FGD switching is provided. When required by technical limitations, a separate trunk group will be established for each type of FGD switching arrangement provided. Different types of FGD or other switching arrangements may be combined in a single trunk group at the option of the Telephone Company.
  - (G) The access code for FGD switching is a uniform access code of the form 101XXXX. A uniform access code(s) will be the assigned number of all FGD access provided to the customer by the Telephone Company. No access code is required for calls to a customer over FGD Switched Access Service if the end user's telephone exchange service is arranged for presubscription to that customer, as set forth in 13.4 following.

Where no access code is required, the number dialed by the customer's end user shall be a seven or ten digit number for calls in the North American Numbering Plan (NANP). For international calls outside the NANP, a seven to twelve digit number may be dialed. The form of the numbers dialed by the customer's end user is NXX-XXXX, 0 or 1 + NXX-XXXX, NPA + NXX-XXXX, 0 or 1 + NPA + NXX-XXXX, and, when the end office is equipped for International Direct Distance Dialing (IDDD), 01 + CC + NN or 011 + CC + NN.

When the 101XXXX access code is used, FGD switching also provides (C) for dialing the digit 0 for access to the customer's operator, 911 for access to the Telephone Company's emergency reporting service, or the end-of-dialing digit (#) for cut-through access to the customer designated premises.

(D)

(C)

(D)

### 6. <u>Switched Access Service</u> (Cont'd)

#### 6.8 Description and Provision of Feature Group D (FGD) (Cont'd)

- 6.8.1 <u>Description</u> (Cont'd)
  - (H) FGD switching will be arranged to accept calls from telephone exchange service locations without the need for dialing the 101XXXX uniform access code. Each telephone exchange service line may be marked with a code to identify which 101XXXX code its calls will be directed to for interLATA service.
  - Unless prohibited by technical limitations, the customer's Interim NXX Translation and/or Toll Free Database traffic may, at the option of the customer, be combined in the same trunk group arrangement with the customer's non- Interim NXX Translation and/or Toll Free Database
     (T) traffic. When required by technical limitations, or at the request of the customer, a separate trunk group will be established for Interim NXX Translation and/or Toll Free Database traffic.
  - (J) When a customer has had FGB access in an end office and subsequently replaces the FGB access with FGD access, at the mutual agreement of the customer and the Telephone Company, the Telephone Company will direct calls dialed by the customer's end users using the customer's previous FGB access code to the customer's FGD access service. The customer must be prepared to handle normally dialed FGD calls, as well as calls dialed with the FGB access code which requires the customer to receive additional address signaling from the end user. Such calls will be rated as FGD. The Telephone Company may, with 90 days' written notice to the customer, discontinue this arrangement.
  - (K) For FGD switched access service to a Wireless Switching Center (WSC) directly interconnected to a Telephone Company access tandem office, the customer will be billed only the Local Transport premium rate element for the FGD usage. The mileage used to determine the monthly rate for the local transport rate element is as set forth in 6.4.6(H) preceding.

Transmittal No. 238

Issued: June 16, 2021

Effective: July 1, 2021

### 6. <u>Switched Access Service</u> (Cont'd)

### 6.8 <u>Description and Provision of Feature Group D (FGD)</u> (Cont'd)

- 6.8.1 <u>Description</u> (Cont'd)
  - (L) Operator Transfer Service (forwarding of 0- calls) may be provided with FGD Switched Access Service at Telephone Company designated Operator Services locations.

The Telephone Company will provide Operator Transfer Service for calls originating from telephone numbers associated with exchange service lines in end offices subtending the Operator Services location. Operator Transfer Service is provided as set forth in 6.9.4 following.

- (M) For FGD Switched Access Service between an end user's premises and an IPG SWC, the customer will be billed the applicable Local Switching, Information Surcharge and Tandem Switched Transport premium rate elements for its FGD usage. The mileage used to determine the monthly rate for the Tandem Switched Facility, when required, is as set forth in Section 6.4.6(J), preceding.
- (N) For FGD Switched Access Service between an end user's premises and an ESALT SWC, the customer will be billed the applicable Local Switching, Information Surcharge and Tandem Switched Transport premium rate elements for its FGD usage. The mileage used to determine the monthly rate for the Tandem Switched Facility, when required, is as set forth in Section 6.4.6, preceding.

(Ń)

Transmittal No. 197

#### 6. <u>Switched Access Service</u> (Cont'd)

#### 6.8 <u>Description and Provision of Feature Group D (FGD)</u> (Cont'd)

6.8.2 Optional Features

Following are the various nonchargeable and chargeable optional features that are available in lieu of, or in addition to, the standard features provided with Feature Group D. Nonchargeable Optional Features are provided as Common Switching, Transport Termination and Local Transport options as set forth in (A) through (C) following. Chargeable optional features are set forth in (D) following.

(A) <u>Common Switching Options</u>

Descriptions of the common switching optional features are set forth in 6.9 following.

- (1) <u>Automatic Number Identification (ANI)</u>
- (2) <u>Service Class Routing</u>
- (3) <u>Alternate Traffic Routing</u>
- (4) <u>Trunk Access Limitation</u>
- (5) <u>Call Gapping Arrangement</u>
- (6) <u>International Carrier Option</u>
- (7) <u>Band Advance Arrangement for Use with Special Access</u> Service Utilized in the Provision of WATS or WATS-Type Services
- (8) End Office End User Line Service Screening for Use with Special Access Service Utilized in the Provision of WATS or WATS-Type Services
- (9) <u>Hunt Group Arrangement for Use with Special Access Service</u> <u>Utilized in the Provision of WATS or WATS-Type Services</u>
- (10) <u>Uniform Call Distribution Arrangement for Use with Special</u> <u>Access Service Utilized in the Provision of WATS or</u> <u>WATS-Type Services</u>
- (11) <u>Nonhunting Number Associated with Hunt Group Arrangement</u> or Uniform Call Distribution Arrangement for Use with Special <u>Access Service Utilized in the Provision of WATS or</u> <u>WATS-Type Services</u>
- (12) <u>Digital Switched 56 Service</u>

- 6. <u>Switched Access Service</u> (Cont'd)
  - 6.8 Description and Provision of Feature Group D (FGD) (Cont'd)
    - 6.8.2 Optional Features (Cont'd)
      - (B) <u>Transport Termination Options</u> (1) <u>Operator Trunk - Full Feature</u>

The Operator Trunk optional feature is set forth in 6.9.2(C) following.

(C) <u>Local Transport Options</u> (1) <u>Supervisory Signaling</u>

The Supervisory Signaling optional feature, due to its technical nature, is set forth in 15.1.1 following.

(2) <u>Signaling System 7 (SS7)</u>

The SS7 optional feature allows the customer to send and receive signals for out of band call set up and is available with Feature Group D. This option requires the establishment of a signaling connection between the customer's designated premises/ Signaling Point of Interface and a Telephone Company's Signaling Transfer Point (STP).

SS7 is provided in both the originating and terminating direction on FGD and each signaling connection is provisioned for twoway SS7 signaling information.

- (3) <u>Multifrequency Address Signaling</u>
- (4) <u>Calling Party Number (CPN) Parameter</u>
- (5) <u>Charge Number Parameter (CNP)</u>
- (6) <u>Carrier Selection Parameter (CSP)</u>
- (D) <u>Chargeable Optional Features</u> (1) <u>Interim NXX Translation</u>

The Interim NXX Translation Optional Feature is set forth in 6.9.3(A) following.

(2) ESALT Real Time Class of Service/Quality of Service (RT CoS/QoS)

The ESALT RT CoS/QoS optional feature is set forth in Section 6.9.3(E), following.

(3) ESALT Entrance Facility Protection (EFP)

The ESALT EFP optional feature is set forth in Section 6.9.3(F), following.

Certain material previously found on this page now appears on Original Page 6-100.1.

Transmittal No. 197

Issued: June 16, 2016

Effective: July 1, 2016

(N)

(N)

(T)

(T)

# ACCESS SERVICE

# 6. <u>Switched Access Service</u> (Cont'd)

- 6.8 <u>Description and Provision of Feature Group D (FGD)</u> (Cont'd)
  - 6.8.2 Optional Features (Cont'd)
    - (D) <u>Chargeable Optional Features</u> (Cont'd) (4) <u>Operator Transfer Service</u>

The Operator Transfer Service Optional Feature is provided as set forth in Section 6.9.3(B), following.

(5) <u>Common Channel Signaling/Signaling System 7 (CCS/SS7)</u> <u>Network Connection Service (CCSNC)</u>

The CCSNC Optional Feature is provided as set forth in Section 6.9.3(C), following.

Transmittal No. 231

(T)

(D)

# ACCESS SERVICE

### 6. <u>Switched Access Service</u> (Cont'd)

#### 6.8 <u>Description and Provision of Feature Group D (FGD)</u> (Cont'd)

#### 6.8.3 Design and Traffic Routing

For Feature Group D, the Telephone Company shall design and determine the routing of Tandem Switched Access Service, including the selection of the first point of switching and the selection of facilities from the interface to any switching point and to the end offices where busy hour minutes of capacity are ordered. The Telephone Company shall also decide if capacity is to be provided by originating only, terminating only, or two-way trunk groups. Finally, the Telephone Company will decide whether trunk side access will be provided through the use of two-wire or four-wire trunk terminating equipment.

For Feature Group D Direct Trunked Transport service, the Telephone Company will determine the routing of Switched Access Service from the point of interface to the first point of switching or, if the customer specified one or more hub locations for multiplexing, from the point of interface to the hub location, from one hub location to another hub location, and/or from a hub location to the first point of switching.

Selection of facilities and equipment and traffic routing of the service is based on (T) standard engineering methods, available facilities and equipment, and actual traffic patterns. The Telephone Company will designate the first point(s) of switching and routing to be used where equal access is provided through a centralized equal access arrangement. (D)

### 6.8.4 Measuring Access Minutes

Customer traffic to end offices will be recorded at end office switches or access tandem switches. Originating and terminating calls will be measured or derived to determine the basis for computing chargeable access minutes. In the event the customer message detail is not available because the Telephone Company lost or damaged tapes or incurred recording system outages, the Telephone Company will estimate the volume of lost customer access minutes of use based on previously known values.

FGD access minutes or fractions thereof, the exact value of the fraction being a function of the switch technology where the measurement is made, are accumulated over the billing period for each end office, and are then rounded up to the nearest access minute for each end office.

Issued: February 14, 1997

#### 6. <u>Switched Access Service</u> (Cont'd)

#### 6.8 <u>Description and Provision of Feature Group D (FGD)</u> (Cont'd)

6.8.4 <u>Measuring Access Minutes</u> (Cont'd)

Originating Usage

For originating calls over FGD the measured minutes are the chargeable access minutes.

For originating calls over FGD, provided with Multi-Frequency Signaling, usage measurement begins when the originating FGD first point of switching receives the first wink supervisory signal forwarded from the customer's point of termination.

For originating calls over FGD provided with Signaling System 7 (SS7) Signaling when the FGD end office is not routed through an access tandem for connection to the customer, usage measurement begins when the SS7 Initial Address Message is sent from the Service Switching Point (SSP) to the Service Transfer Point (STP).

For originating calls over FGD provided with Signaling System 7 (SS7) Signaling when the FGD end office is routed through a tandem for connection to the customer, usage measurement begins when the FGD end office receives the SS7 Exit Message from the tandem.

The measurement of originating call usage over FGD provided with Multi-Frequency Signaling ends when the originating FGD first point of switching receives disconnect supervision from either the originating end user's end office, indicating the originating end user has disconnected, or the customer's point of termination, whichever is recognized first by the first point of switching.

The measurement of originating call usage over FGD provided with SS7 Signaling ends when the originating FGD end office receives an SS7 Release Message indicating either the originating or terminating end user has disconnected.

Issued: February 14, 1997

Effective: March 1, 1997

(T)

#### 6. <u>Switched Access Service</u> (Cont'd)

#### 6.8 <u>Description and Provision of Feature Group D (FGD)</u> (Cont'd)

#### 6.8.4 <u>Measuring Access Minutes (Cont'd)</u>

#### Terminating Usage

For terminating calls over FGD the chargeable access minutes are either measured or derived.

For terminating calls over FGD provided with Multi-Frequency Signaling, where measurement capability exists, the measurement of chargeable access minutes begins when the terminating FGD first point of switching receives answer supervision from the terminating end user's end office, indicating the terminating end user has answered. This measurement ends when the terminating FGD first point of switching receives disconnect supervision from either the terminating end user's end office, indicating the terminating end user's end office, indicating the terminating end user's end office, indicating the terminating end user has disconnected, or the customer's point of termination, whichever is recognized first by the first point of switching.

For terminating calls over FGD, where measurement capability does not exist, terminating FGD usage is derived from originating usage, excluding usage from calls to closed end services or Directory Assistance Services.

For terminating calls over FGD with SS7 signaling, usage measurement begins when the terminating recording switch receives answer supervision from the terminating end user. The Telephone Company switch receives answer supervision and sends the indication to the customer in the form of an answer message. The measurement of terminating FGD call usage ends when the entry switch receives or sends a release message, whichever occurs first.

#### 6. <u>Switched Access Service</u> (Cont'd)

#### 6.8 <u>Description and Provision of Feature Group D (FGD)</u> (Cont'd)

6.8.5 Design Blocking Probability

The Telephone Company will design the facilities used in the provision of Switched Access Service FGD to meet the blocking probability criteria as set forth in (A) and (B) following.

- (A) For Feature Group D, the design blocking objective will be no greater than one percent (.01) between the point of termination at the customer's designated premises and the end office switch, whether the traffic is directly routed without an alternate route or routed via an access tandem. Standard traffic engineering methods as set forth in reference document <u>Telecommunications Transmission Engineering - Volume 3 - Networks</u> <u>and Services</u> (Chapters 6-7) will be used by the Telephone Company to determine the number of transmission paths required to achieve this level of blocking.
- (B) The Telephone Company will perform routine measurement functions to assure that an adequate number of transmission paths are in service. The Telephone Company will recommend that additional capacity (i.e., busy hour minutes of capacity or trunks) be ordered by the customer when additional paths are required to reduce the measured blocking to the designed blocking level. For the capacity ordered, the design blocking objective is assumed to have been met if the routine measurements show that the measured blocking does not exceed the threshold listed in the following tables.
- (x) Filed under authority of Special Permission No. 93-598 of the Federal Communications Commission.

 $(T) (x) \\ \downarrow \\ (x)$ 

### 6. <u>Switched Access Service</u> (Cont'd)

### 6.8 <u>Description and Provision of Feature Group D (FGD)</u> (Cont'd)

### 6.8.5 Design Blocking Probability (Cont'd)

- (B) (Cont'd)
  - (1) For transmission paths carrying only first routed traffic direct between an end office and customer's designated premises without an alternate route, and for paths carrying only overflow traffic, the measured blocking thresholds are as follows:

Number of Transmission Paths Per Trunk Group	Measured Blocking Thresholds in the Time Consistent Busy Hour for the Number of Measurements Taken Between 8:00 a.m. and 11:00 p.m. Per Trunk Group						
	15-20	11-14	7-10	3-6			
	Measurements	Measurements	Measurements	Measurements			
2 3	7%			14.0%			
3	5%	6.0%	7%	9.0%			
4	5%	6.0%	7%	8.0%			
5-6	4%	5.0%	6%	7.0%			
7 or more	3%	3.5%	4%	6.0%			
<ul> <li>(2) For transmission paths carrying first routed traffic between an end office and customer's premises via an access tandem, the measured blocking thresholds are as follows:</li> <li>Measured Blocking Thresholds in the Time Consistent Busy Hour for the Number of Measurements</li> </ul>							
Transmission Paths							
Per Trunk Group	Taken Between 8:00 a.m. and 11:00 p.m. Per Trunk Group						
	15-20	11-14	7-10	3-6			
	Measurements	Measurements		Measurements			
2 3 4	4.5%	5.5%	6.0%	9.5%			
3	3.5%	4.0%	4.5%	6.0%			
	3.5%	4.0%	4.5%	5.5%			
5-6	2.5%	3.5%	4.0%	4.5%			
7 or more	2.0%	2.5%	3.0%	4.0%			

#### 6. <u>Switched Access Service</u> (Cont'd)

### 6.8 <u>Description and Provision of Feature Group D (FGD)</u> (Cont'd)

#### 6.8.6 Network Blocking Charge

The customer will be notified by the Telephone Company to increase its capacity (busy hour minutes of capacity or quantities of trunks) when excessive trunk group blocking occurs on groups carrying Feature Group D traffic and the measured access minutes for that hour exceed the capacity purchased. Excessive trunk group blocking occurs when the blocking thresholds stated below are exceeded. They are predicated on time consistent, hourly measurements over a 30 day period excluding Saturdays, Sundays and national holidays. If the order for additional capacity has not been received by the Telephone Company within 15 days of the notification, the Telephone Company will bill the customer, at the rate set forth in 17.2.2 following, for each overflow in excess of the blocking threshold when (1) the average "30 day period" overflow exceeds the threshold level for any particular hour and (2) the "30 day period" measured average originating or two-way usage for the same clock hour exceeds the capacity purchased.

#### **Blocking Thresholds**

Trunks in Service	<u>1%</u>	<u>1/2%</u>
1-2	7.0%	4.5%
3-4	5.0%	3.5%
5-6	4.0%	2.5%
7 or greater	3.0%	2.0%

The 1% blocking threshold is for transmission paths carrying traffic direct (without an alternate route) between an end office and a customer's premises. The 1/2% blocking threshold is for transmission paths carrying first routed traffic between an end office and a customer's premises via an access tandem.

#### 6. <u>Switched Access Service</u> (Cont'd)

#### 6.8 <u>Description and Provision of Feature Group D (FGD)</u> (Cont'd)

6.8.7 <u>Testing Capabilities</u>

FGD is provided, in the terminating direction where equipment is available, with seven digit access to balance (100 type) test line, milliwatt (102 type) test line, nonsynchronous or synchronous test line, automatic transmission measuring (105 type) test line, data transmission (107 type) test line, loop around test line, short circuit test line and open circuit test line. In addition to the tests described in 6.2.4 preceding, which are included with the installation of service (Acceptance Testing) and as ongoing routine testing, Additional Cooperative Acceptance Testing, Additional Automatic Testing and Additional Manual Testing, are available as set forth in 13.3.1 following.

When SS7 Signaling is ordered, network compatibility and other testing will be performed cooperatively by the Telephone Company and the customer as specified in Technical References TR-TSV 000905.

(x) Filed under authority of Special Permission No. 93-598 of the Federal Communications Commission.

6. <u>Switched Access Service</u> (Cont'd)

#### 6.9 <u>Chargeable and Nonchargeable Optional Features</u>

Following are descriptions of the various optional features that are available in lieu of, or in addition to, the standard features provided with the Feature Groups. They are provided as Common Switching, Transport Termination, Interim NXX Translation options or Operator Transfer Service option.

# 6. <u>Switched Access Service</u> (Cont'd)

### 6.9 <u>Chargeable and Nonchargeable Optional Features</u> (Cont'd)

# 6.9.1 Common Switching Nonchargeable Optional Features

The following table shows the Feature Groups with which the optional features are available.

		Available Feature Groups				
	Option	A	В	С	D	
A)	Call Denial on Line or Hunt Group	Х				
B)	Service Code Denial on Line or Hunt Group	X				
C)	Hunt Group Arrangement	X				
D)	Uniform Call Distribution Arrangement	X				
E)	Nonhunting Number for Use with Hunt Group	21				
L)	or Uniform Call Distribution Arrangement	Х				
F)	Automatic Number Identification (ANI)	21	Х	Х	Х	
G)	Up to 7 Digit Outpulsing of Access Digits to		11	21	21	
0)	Customer	Х				
H)	Delay Dial Start-Pulsing Signaling	21	Х			
I)	Immediate Dial Pulse Address Signaling		X			
J)	Dial Pulse Address Signaling		X			
K)	Service Class Routing		X	Х		
L)	Alternate Traffic Routing		X	X		
<u>M</u> )	Trunk Access Limitation		X	X		
N)	Call Gapping Arrangement		11	X		
O)	International Carrier Option			X		
P)	Band Advance Arrangement for Use with Special					
- )	Access Service Utilized in the Provision of					
	WATS or WATS-Type Services	Х	Х	Х	Х	
Q)	End Office End User Line Service Screening for					
Q)	Use with Special Access Service Utilized in					
	the Provision of WATS or WATS-Type Services			Х	Х	
R)	Hunt Group Arrangement for Use with Special					
	Access Service Utilized in the Provision of					
	WATS or WATS-Type Services	Х	Х	Х	Х	
S)	Uniform Call Distribution Arrangement for Use					
~)	with Special Access Service Utilized in the					
	Provision of WATS or WATS-Type Services	Х	Х	Х	Х	
T)	Nonhunting Number Associated with Hunt Group					
,	Arrangement or Uniform Call Distribution					
	Arrangement for Use with Special Access					
	Service Utilized in the Provision of WATS					
	or WATS-Type Services	Х	Х	Х	Х	
U)	Digital Switched 56 Service			Х	Х	
V)	Multifrequency Address Signaling			Х	Х	
Ŵ)	Signaling System 7 (SS7) Signaling			Х	Х	
X)	Calling Party Number (CPN)					
Ý	Carrier Selection Parameter (CSP)				Х	
Ź	Charge Number Parameter (CNP)			Х	Х	
ÁA)	Flexible Automatic Number Identification (Flex ANI)				Х	(N)
,						

### 6. <u>Switched Access Service</u> (Cont'd)

- 6.9 <u>Chargeable and Nonchargeable Optional Features</u> (Cont'd)
  - 6.9.1 <u>Common Switching Nonchargeable Optional Features</u> (Cont'd)
    - (A) <u>Call Denial on Line or Hunt Group</u>

This option allows for the screening of terminating Feature Group A calls. There are two screening arrangements available with this option as follows: 1) limiting terminating calls for completion to only 411 or 555-1212 whichever is available, 611, 911, 800 series service and a Telephone Company specified set of NXXs within the Telephone Company local exchange calling area of the dial tone office in which the arrangement is provided or, 2) limiting terminating calls to completion to only the NXXs associated with all end offices in the LATA, i.e., the call cannot be further switched or routed out of the LATA nor will calls be completed to 411 or 555-1212 whichever is available, 611, 911 or 800 series service. All other calls are routed to a reorder tone or recorded announcement. Arrangement 1 is provided in all Telephone Company electronic end offices and, where available, in electromechanical end offices. Arrangement 2 is provided where available. This feature is available with Feature Group A.

(B) Service Code Denial on Line or Hunt Group

This option allows for the screening of terminating calls within the LATA, and for disallowing completion of calls to 0-, 555 and N11 (e.g., 411, 611, and 911). This feature is provided where available in all Telephone Company end offices. It is available with Feature Group A.

(x) Filed under the authority of Special Permission No. 96-212 of the Federal Communications Commission.

Issued: February 28, 1996

(C) (x)

(C) (x)

- 6. <u>Switched Access Service</u> (Cont'd)
  - 6.9 <u>Chargeable and Nonchargeable Optional Features</u> (Cont'd)
    - 6.9.1 Common Switching Nonchargeable Optional Features (Cont'd)
      - (C) Hunt Group Arrangement

This option provides the ability to sequentially access one of two or more line side connections in the originating direction, when the access code of the line group is dialed. This feature is provided in all Telephone Company end offices. It is available with Feature Group A. All Feature Group A access services in the same hunt group must provide off-hook supervisory signaling from the same point in time in the call sequence i.e., all off-hook supervisory signals must either be provided by the customer's equipment before the called party answers or all must be forwarded by the customer's equipment when the called party answers.

(D) <u>Uniform Call Distribution Arrangement</u>

This option provides a type of multiline hunting arrangement which provides for an even distribution of calls among the available lines in a hunt group. Where available, this feature is provided in Telephone Company electronic end offices only. It is available with Feature Group A.

(E) <u>Nonhunting Number for Use with Hunt Group or Uniform Call</u> <u>Distribution Arrangement</u>

> This option provides access to an individual line within a multiline hunt or uniform call distribution group. When the nonhunting number is dialed, access is provided when it is idle, or busy tone is provided when it is busy. Where available, this feature is provided in Telephone Company electronic end offices only. It is available with Feature Group A.

#### 6. <u>Switched Access Service</u> (Cont'd)

- 6.9 <u>Chargeable and Nonchargeable Optional Features</u> (Cont'd)
  - 6.9.1 Common Switching Nonchargeable Optional Features (Cont'd)
    - (F) <u>Automatic Number Identification (ANI)</u>
      - (1) This option provides the automatic transmission of a seven digit or ten digit number and information digits to the customer designated premises for calls originating in the LATA, to identify the calling station. The ANI feature is an end office software function which is associated on a call-by-call basis with:
        - (a) all individual transmission paths in a trunk group routed directly between an end office and a customer designated premises or, where technically feasible, with
        - (b) all individual transmission paths in a trunk group between an end office and an access tandem, and a trunk group between an access tandem and a customer designated premises.
      - (2) The seven digit ANI telephone number is generally available with Feature Groups B and C. With these Feature Groups, technical limitations may exist in Telephone Company switching facilities which require ANI to be provided only on a directly trunked basis. ANI will be transmitted on all calls except those originating from multiparty lines, pay telephones using Feature Group B, or when an ANI failure has occurred. Seven digit ANI is not available with SS7 Signaling.

(C)

- 6. <u>Switched Access Service</u> (Cont'd)
  - 6.9 <u>Chargeable and Nonchargeable Optional Features</u> (Cont'd)
    - 6.9.1 Common Switching Nonchargeable Optional Features (Cont'd)
      - (F) <u>Automatic Number Identification (ANI)</u> (Cont'd)
        - (3) The ten digit ANI telephone number is only available with Feature Group D. The ten digit ANI telephone number consists of the Number Plan Area (NPA) plus the seven digit ANI telephone number. The ten digit ANI telephone number will be transmitted on all calls except those identified as multiparty line or ANI failure, in which case only the NPA will be transmitted (in addition to the information digit described below). Ten digit ANI is provided with multifrequency address signaling or SS7 signaling.
        - (4) With Feature Group C, at the option of the customer, ANI may be ordered from end offices where Telephone Company recording for end user billing is not provided. Additionally, ANI is provided from end offices where message detail recording is not required by the Telephone Company; as with 800 series service. ANI is not provided from end offices where the Telephone Company forwards ANI to its recording equipment.

(C) (x)(C) (x)

(x) Filed under the authority of Special Permission No. 96-212 of the Federal Communications Commission.

- 6. <u>Switched Access Service</u> (Cont'd)
  - 6.9 <u>Chargeable and Nonchargeable Optional Features</u> (Cont'd)
    - 6.9.1 Common Switching Nonchargeable Optional Features (Cont'd)
      - (F) <u>Automatic Number Identification (ANI)</u> (Cont'd)
        - (5) Where complete ANI detail cannot be provided, e.g., on calls from 4 and 8 party services, information digits will be provided to the customer.

The information digits identify:

- (a) telephone number is the station billing number no special treatment required,
- (b) multiparty line telephone number is a 4- or 8- party line and cannot be identified - number must be obtained via an operator or in some other manner,
- (c) ANI failure has occurred in the end office switch which prevents identification of calling telephone number must be obtained by operator or in some other manner,
- (d) hotel/motel originated call which requires room number identification,
- (e) coinless station, hospital, inmate, etc. call which requires special screening or handling by the customer, and
- (f) call is an Automatic Identified Outward Dialed (AIOD) call from customer premises equipment. The AIOD ANI telephone number is the listed telephone number of the customer and is not the telephone number of the calling party.

These ANI information digits are generally available with Feature Groups B, C, and D.

#### 6. <u>Switched Access Service</u> (Cont'd)

- 6.9 <u>Chargeable and Nonchargeable Optional Features</u> (Cont'd)
  - 6.9.1 <u>Common Switching Nonchargeable Optional Features</u> (Cont'd)
    - (F) <u>Automatic Number Identification (ANI)</u> (Cont'd)
      - (6) Additional ANI information digits are available with Feature Group D also. They include:
        - (a) InterLATA restricted telephone number is identified line
        - (b) InterLATA restricted hotel/motel line
        - (c) InterLATA restricted coinless, hospital, inmate, etc., line

These information digits will be transmitted as agreed to by the customer and the Telephone Company.

Flexible Automatic Number Identification (Flex ANI) is an enhancement to ANI and is offered as a Common Switching Optional Feature Option of Feature Group D as described in 6.9.1(AA) following.

- (7) <u>Restrictions on Use and Sale of ANI</u>
  - (a) Interstate access customers of this tariff may use ANI in the following manner:
    - For billing and collection information, for routing, screening, and completing the originating subscriber's call or transaction, or for services directly related to the originating telephone subscriber's call or transaction.

The customer may use ANI to offer a product or service that is directly related to the products or services previously acquired from the customer by the originating subscriber.  $\begin{pmatrix} C \\ C \end{pmatrix}$ 

- 6. <u>Switched Access Service</u> (Cont'd)
  - 6.9 <u>Chargeable and Nonchargeable Optional Features</u> (Cont'd)
    - 6.9.1 <u>Common Switching Nonchargeable Optional Features</u> (Cont'd)
      - (F) <u>Automatic Number Identification (ANI)</u> (Cont'd)
        - (7) <u>Restrictions on Use and Sale of ANI</u> (Cont'd)
          - (b) Interstate access customers of this tariff <u>may not</u> use ANI in the following manner:
            - (i) Reusing or selling the telephone number or billing information without first notifying the originating telephone subscriber <u>and</u> obtaining the affirmative consent of such subscriber for such reuse or sale.
            - (ii) Disclosing (except as permitted in (a), preceding), any information derived from the ANI for any purpose <u>other</u> than 1) performing the services or transactions that are the subject of the originating subscriber's call, 2) ensuring network performance security and the effectiveness of call delivery, 3) compiling, using, and disclosing aggregate information, and 4) complying with applicable law or legal process.

Effective: February 22, 1997

(N)

- 6. <u>Switched Access Service</u> (Cont'd)
  - 6.9 <u>Chargeable and Nonchargeable Optional Features</u> (Cont'd)
    - 6.9.1 Common Switching Nonchargeable Optional Features (Cont'd)
      - (G) <u>Up to 7 Digit Outpulsing of Access Digits to Customer</u>

This option provides for the end office capability of providing up to 7 digits of the uniform access code (950-XXXX) to the customer designated premises.

The customer can request that only some of the digits in the access code be forwarded. The access code digits would be provided to the customer designated premises using multifrequency signaling, and transmission of the digits would precede the forwarding of ANI if that feature were provided. This feature is available with Feature Group B.

(H) <u>Delay Dial Start-Pulsing Signaling</u>

Where available, this option provides a method of indicating to the near end trunk circuit readiness to accept address signaling information by the far end trunk circuit. Delay dial is often referred to as an off-hook, on-hook signaling sequence. The delay dial signal is the off-hook interval and the start-pulsing signal is the on-hook interval. With integrity check, the calling office will not outpulse until a delay dial (off-hook) signal followed by a start-pulsing (on-hook) signal has been identified at the calling office. This option is available with Feature Group C.

#### 6. <u>Switched Access Service</u> (Cont'd)

- 6.9 <u>Chargeable and Nonchargeable Optional Features</u> (Cont'd)
  - 6.9.1 Common Switching Nonchargeable Optional Features (Cont'd)
    - (I) <u>Immediate Dial Pulse Address Signaling</u>

Where available, this option provides for the forwarding of dial pulses from the Telephone Company end office to the customer without the need of a start-pulsing signal from the customer. It is available with Feature Group C.

(J) <u>Dial Pulse Address Signaling</u>

Where available, this trunk side option provides for the transmission of number information, e.g., called number, between the end office switching system and the customer designated premises (in either direction) by means of direct current pulses. It is available with Feature Group C.

(K) <u>Service Class Routing</u>

This option provides the capability of directing originating traffic from an end office to a trunk group to a customer designated premises, based on the line class of service (e.g., coin, multiparty or hotel/motel), service prefix indicator (e.g., 0-, 0+, 01+ or 011+) or Service Access Code (e.g., 800, 888 or 900). It is provided in suitably equipped end office or access tandem switches. It is available with Feature Groups C and D.

(C) (x) (C) (x)

(x) Filed under the authority of Special Permission No. 96-212 of the Federal Communications Commission.

Issued: February 28, 1996

#### 6. <u>Switched Access Service</u> (Cont'd)

- 6.9 <u>Chargeable and Nonchargeable Optional Features</u> (Cont'd)
  - 6.9.1 <u>Common Switching Nonchargeable Optional Features</u> (Cont'd)
    - (L) <u>Alternate Traffic Routing</u>

When the customer orders both Direct Trunked Transport and Tandem Switched Transport at the same end office, this option provides the capability of directing originating traffic from an end office (or appropriately equipped access tandem) to a trunk group (the "high usage" group) to a customer designated premises until that group is fully loaded, and then delivering additional originating traffic (the "overflowing" traffic) from the same end office or access tandem to a different trunk group (the "final" group) to a second customer designated premises. The customer shall specify the last trunk CCS desired for the high usage group. It is provided in suitably equipped end office or access tandem switches. It is available with Feature Groups B, C and D.

(M) <u>Trunk Access Limitation</u>

This option provides for the routing of originating 900 service calls to a specified number of transmission paths in a trunk group, in order to limit (choke) the completion of such traffic to the customer. Calls to the designated service which could not be completed over the subset of transmission paths in the trunk group, i.e., the choked calls, would be routed to reorder tone. It is provided in all Telephone Company electronic end offices and where available in electromechanical end offices. It is available with Feature Groups C and D.

(C)

#### 6. <u>Switched Access Service</u> (Cont'd)

### 6.9 <u>Chargeable and Nonchargeable Optional Features</u> (Cont'd)

# 6.9.1 Common Switching Nonchargeable Optional Features (Cont'd)

#### (N) <u>Call Gapping Arrangement</u>

This option, provided in suitably equipped end office switches, provides for the routing of originating calls to 900 service to be switched in the end office to all transmission paths in a trunk group at a prescribed rate of flow, e.g., one call every five seconds, in order to limit (choke) the completion of such traffic to the customer. Calls to the designated service which are denied access by this feature, i.e., the choked calls, would be routed to a no-circuit announcement. It is provided in selected Feature Group D equipped end offices and is available only with Feature Group D.

### (O) International Carrier Option

This option allows for Feature Group D end offices or access tandem switches equipped for International Direct Distance Dialing to be arranged to forward the international calls of one or more international carriers to the customer (i.e., the Telephone Company is able to route originating international calls to a customer other than the one designated by the end user either through presubscription or 101XXXX dialing). This arrangement requires provision of written verification to the Telephone Company that the customer is authorized to forward such calls. The written verification must be in the form of a letter of agency authorizing the customer to order the option on behalf of the international carrier. This option is only provided at Telephone Company end offices or access tandems equipped for International Direct Distance Dialing and is available only with Feature Group D.

(C)

### 6. <u>Switched Access Service</u> (Cont'd)

- 6.9 <u>Chargeable and Nonchargeable Optional Features</u> (Cont'd)
  - 6.9.1 Common Switching Nonchargeable Optional Features (Cont'd)
    - (P) <u>Band Advance Arrangement for Use with Special Access Service</u> <u>Utilized in the Provision of WATS or WATS-Type Services</u>

This option, which is provided in association with two or more Special Access Service groups, provides for the automatic overflow of terminating calls to a second Special Access Service group, when the first group has exceeded its call capacity. This option is available with Feature Groups A, B, C and D.

(Q) End Office End User Line Service Screening for Use with Special Access Service Utilized in the Provision of WATS or WATS-Type Services

This option provides the ability to verify that an end user has dialed a called party address (by screening the called NPA and/or NXX on the basis of geographical bands selected by the Telephone Company) which is in accordance with that end user's service agreement with the customer, e.g., WATS. This option is provided in all Telephone Company electronic end offices and, where available, in electromechanical end offices which are designated as WATS Serving Offices. It is available with Feature Groups C and D.

(R) <u>Hunt Group Arrangement for Use with Special Access Service Utilized</u> in the Provision of WATS or WATS-Type Services

> This option provides the ability to sequentially access one of two or more Special Access Services utilized in the provision of WATS services (e.g., 800 Series Service Special Access services) in the terminating direction, when the hunting number of the Special Access Service group is forwarded from the customer to the Telephone Company. This feature is provided in all Telephone Company designated WATS Serving Offices. It is available with Feature Groups A, B, C and D.

(x) Filed under the authority of Special Permission No. 96-212 of the Federal Communications Commission.

(C) (x)

#### 6. <u>Switched Access Service</u> (Cont'd)

- 6.9 <u>Chargeable and Nonchargeable Optional Features</u> (Cont'd)
  - 6.9.1 Common Switching Nonchargeable Optional Features (Cont'd)
    - (S) <u>Uniform Call Distribution Arrangement for Use with Special Access</u> Service Utilized in the Provision of WATS or WATS-Type Services

This option provides a type of multiline hunting arrangement which provides for an even distribution of terminating calls among the available Special Access Services utilized in the provision of WATS or WATS-type Services in the hunt group. Where available, this feature is only provided in Telephone Company designated WATS Serving Offices. It is available with Feature Groups A, B, C and D.

(T) <u>Nonhunting Number Associated with Hunt Group Arrangement or</u> <u>Uniform Call Distribution Arrangement for Use with Special Access</u> <u>Service Utilized in the Provision of WATS or WATS-Type Services</u>

> This option provides an arrangement, for an individual Special Access Service utilized in the provision of WATS or WATS-type Services within a multiline hunt or uniform call distribution group, that provides access to that Special Access Service within the hunt or uniform call distribution group when it is idle or provides busy tone when it is busy, when the nonhunting number is dialed, without hunting to the next idle number. Where available, this feature is only provided in Telephone Company designated WATS Serving Offices. It is available with Feature Groups A, B, C and D.

(U) Digital Switched 56 Service

This option provides for a connection between a customer's premise and a suitably equipped end user's premise which uses end office switching and facilities capable of transmitting digital data up to 56 Kilobits per second. Digital Switched 56 Service is only available in appropriately provisioned Feature Group C and Feature Group D offices as set forth in NATIONAL EXCHANGE CARRIER ASSOCIATION, INC. TARIFF F.C.C. NO. 4.

(C) (x) (x)

(x) Filed under authority of Special Permission No. 93-598 of the Federal Communications Commission.

#### 6. <u>Switched Access Service</u> (Cont'd)

- 6.9 <u>Chargeable and Nonchargeable Optional Features</u> (Cont'd)
  - 6.9.1 Common Switching Nonchargeable Optional Features (Cont'd)
    - (V) <u>Multifrequency Address Signaling</u>

Multifrequency Address Signaling is available as an optional feature with FGC and FGD. This feature provides for the transmission of number information and control signals (e.g., number address signals, automatic number identification) between the end office switch and the customer's premises (in either direction). Multifrequency signaling arrangements make use of pairs of frequencies out of a group of six frequencies. Specific information transmitted is dependent upon feature group and call type (i.e., POTS, coin or operator). This feature is not available in combination with SS7 signaling.

(W) Signaling System 7 (SS7) Signaling

This feature provides common channel out of band transmission of address and supervisory SS7 protocol signaling information between the end office switch or the tandem office switching system and the customer's designated premises. The signaling information is transmitted over facilities provided with the Common Channel Signaling/Signaling System 7 Network Connection Service (CCSNC) as specified in 6.1.3(A)(3) preceding. This feature is available with FGC and FGD and will be provided in accordance with the SS7 Interconnect specifications described in Technical Reference TR-TSV-000905.

(X) <u>Calling Party Number (CPN)</u>

This feature provides for the automatic transmission of the ten digit directory number, associated with a calling station, to the customer's premises for calls originating in the LATA. The ten digit telephone number consists of the NPA plus the seven digit telephone number, which may or may not be the same number as the calling station's charge number. The ten digit telephone number will be coded as presented, or restricted via a "privacy indicator" for delivery to the called end user. This feature is automatically provided with originating FGC and FGD with SS7 signaling. CPN is available where technically feasible.

(x) Filed under authority of Special Permission No. 93-598 of the Federal Communications Commission.

(C)

(x)

(x)

(C)

- 6. <u>Switched Access Service</u> (Cont'd)
  - 6.9 <u>Chargeable and Nonchargeable Optional Features</u> (Cont'd)
    - 6.9.1 Common Switching Nonchargeable Optional Features (Cont'd)
      - (X) <u>Calling Party Number (CPN)</u> (Cont'd)
        - (1) <u>Restrictions on Use and Sale of CPN</u>
          - (a) Interstate access customers of this tariff may use CPN in the following manner:
            - For billing and collection information, for routing, screening, and completing the originating subscriber's call or transaction, or for services directly related to the originating telephone subscriber's call or transaction.

The customer may use CPN to offer a product or service that is directly related to the products or services previously acquired from the customer by the originating subscriber.

- (b) Interstate access customers of this tariff <u>may not</u> use CPN in the following manner:
  - (i) Reusing or selling the telephone number or billing information without first notifying the originating telephone subscriber <u>and</u> obtaining the affirmative consent of such subscriber for such reuse or sale.
  - (ii) Disclosing (except as permitted in (a), preceding) any information derived from the CPN for any purpose other than 1) performing the services or transactions that are the subject of the originating subscriber's call, 2) ensuring network performance security and the effectiveness of call delivery, 3) compiling, using, and disclosing aggregate information, and 4) complying with applicable law or legal process.

(N)

(C)

# ACCESS SERVICE

### 6. <u>Switched Access Service</u> (Cont'd)

- 6.9 <u>Chargeable and Nonchargeable Optional Features</u> (Cont'd)
  - 6.9.1 Common Switching Nonchargeable Optional Features (Cont'd)
    - (Y) <u>Carrier Selection Parameter (CSP)</u>

This feature provides for the automatic transmission of a signaling indicator which signifies to the customer whether or not the call being processed originated from a presubscribed line. If the line was presubscribed, the indicator will signify if the end user did or did not dial 101XXXX. This feature is provided with originating FGD with SS7 signaling.

- (Z) <u>Charge Number Parameter (CNP)</u>
  - (1) The CNP Parameter is equivalent to the existing ten digit Automatic Number Identification (ANI) available with FGC where technically feasible and FGD with MF signaling. The CNP Parameter provides for the automatic transmission of the ten digit billing number of the calling station and the originating line information. This feature is provided with originating FGC and FGD with SS7 signaling.
  - (2) <u>Restrictions on Use and Sale of CNP</u>
    - (a) Interstate access customers of this tariff may use CNP in the following manner:
      - For billing and collection information, for routing, screening and completing the originating subscriber's call or transaction, or for services directly related to the originating telephone subscriber's call or transaction.

The customer may use CNP to offer a product or service that is directly related to the products or services previously acquired from the customer by the originating subscriber.

(N)

(N)

# ACCESS SERVICE

- 6. <u>Switched Access Service</u> (Cont'd)
  - 6.9 <u>Chargeable and Nonchargeable Optional Features</u> (Cont'd)
    - 6.9.1 Common Switching Nonchargeable Optional Features (Cont'd)
      - (Z) <u>Charge Number Parameter (CNP)</u> (Cont'd)
        - (2) <u>Restrictions on Use and Sale of CNP</u> (Cont'd)
          - (b) Interstate access customers of this tariff <u>may not</u> use CNP in the following manner:
            - (i) Reusing or selling the telephone number or billing information without first notifying the originating telephone subscriber <u>and</u> obtaining the affirmative consent of such subscriber for such reuse or sale.
            - (ii) Disclosing, except as permitted in (a), preceding, any information derived from the CNP for any purpose <u>other</u> than 1) performing the services or transactions that are the subject of the originating subscriber's call, 2) ensuring network performance security and the effectiveness of call delivery, 3) compiling, using, and disclosing aggregate information, and 4) complying with applicable law or legal process.

Effective: February 22, 1997

(N)

(N)

### ACCESS SERVICE

- 6. <u>Switched Access Service</u> (Cont'd)
  - 6.9 <u>Chargeable and Nonchargeable Optional Features</u> (Cont'd)
    - 6.9.1 Common Switching Nonchargeable Optional Features (Cont'd)
      - (Z) <u>Charge Number Parameter (CNP)</u> (Cont'd)
        - (2) <u>Restrictions on Use and Sale of CNP</u> (Cont'd)
          - (b) Interstate access customers of this tariff <u>may not</u> use CNP in the following manner:
            - (i) Reusing or selling the telephone number or billing information without first notifying the originating telephone subscriber <u>and</u> obtaining the affirmative consent of such subscriber for such reuse or sale.
            - (ii) Disclosing, except as permitted in (a), preceding, any information derived from the CNP for any purpose <u>other</u> than 1) performing the services or transactions that are the subject of the originating subscriber's call, 2) ensuring network performance security and the effectiveness of call delivery, 3) compiling, using, and disclosing aggregate information, and 4) complying with applicable law or legal process.

Effective: February 22, 1997

- 6. <u>Switched Access Service</u> (Cont'd)
  - 6.9 <u>Chargeable and Nonchargeable Optional Features</u> (Cont'd)
    - 6.9.1 Common Switching Nonchargeable Optional Features (Cont'd)
      - (AA) <u>Flexible Automatic Number Identification (Flex ANI)</u>

(N)

Flex ANI is a Common Switching Optional Feature that enhances the existing Automatic Number Identification (ANI) optional feature (described in 6.9.1 (F) preceding) by allowing Feature Group D (FGD) customers to receive additional information digits. Flex ANI provides additional values for these information digits over and above the values currently available with ANI and is used to identify additional call types, e.g., 27 for pay telephones requiring central office coin supervision capability, 29 for prison/inmate pay telephones, and 70 for pay telephones not requiring central office coin supervision. Flex ANI can also be used to provide Originating Line Screening (OLS) service. OLS service is described in 13.10 following.

Flex ANI information digits are two digits in length and are activated through switched software program updates. These codes precede the 10-digit directory number of the calling line and are part of the signaling protocol in equal access end offices. The information digits are outpulsed by the switching system along with the directory number from the originating end office and are sent to the receiving office for billing, routing, or special handling purposes.

Customers who have ANI but do not order Flex ANI, will continue to receive the information digits associated with ANI. Flex ANI digits are assigned by the North American Numbering Plan Administrator. The Telephone Company will make available those information digits that are mutually agreed to by the customer and the Telephone Company.

Flex ANI is available to customers with FGD Switched Access Service equipped with ANI. Flex ANI is available in suitably equipped end offices.

(N)

#### 6. <u>Switched Access Service</u> (Cont'd)

#### 6.9 <u>Chargeable and Nonchargeable Optional Features</u> (Cont'd)

#### 6.9.2 <u>Transport Termination Nonchargeable Optional Features</u>

(A) <u>Rotary Dial Station Signaling</u>

This option provides for the transmission of called party address signaling from rotary dial stations to the customer designated premises for originating calls. This option is provided in the form of a specific type of Transport Termination. It is available with Feature Group B, only on a directly trunked basis.

#### (B) Operator Trunk - Coin, Non-Coin, or Combined Coin and Non-Coin

This option may be ordered to provide coin, non- coin, or combined coin and non-coin operation. It is available only with Feature Group C and is provided in electronic end offices and other Telephone Company end offices where equipment is available. It is provided as a trunk type of Transport Termination.

#### Coin, Non-Coin:

This arrangement provides for initial coin return control, except in the case of non-coin, and routing of 0+, 0-, 1+, 01+ or 011+ prefixed originating coin and non-coin calls requiring operator assistance to the customer designated premises. Because operator assisted coin calling traffic is routed over a trunk group dedicated to operator assisted calls, this arrangement is only provided in association with the Service Class Routing option.

This arrangement is normally ordered by the customer in conjunction with the ANI optional feature, since the preponderance of trunk groups equipped with this arrangement will be terminated in the customer's automated operator services systems, rather than in the customer's manual cord boards.

### 6. <u>Switched Access Service</u> (Cont'd)

- 6.9 <u>Chargeable and Nonchargeable Optional Features</u> (Cont'd)
  - 6.9.2 Transport Termination Nonchargeable Optional Features
    - (B) <u>Operator Trunk Coin, Non-Coin, or Combined Coin and Non-Coin</u> (Cont'd)

### Combined Coin and Non-Coin:

When so equipped, the ANI optional feature provides for the forwarding of information digits which identify that the call has originated from a hotel or motel, and whether room number identification is required, or that special screening is required, e.g., for coinless pay telephones, dormitory or inmate stations, or other screening arrangements agreed to between the customer and the Telephone Company.

(C) Operator Trunk - Full Feature

This option provides the initial coin return control function to the customer's operator. It is available with Feature Group D and is provided as a trunk type for Transport Termination. This feature is not available with SS7 signaling.

### 6. <u>Switched Access Service</u> (Cont'd)

#### 6.9 <u>Chargeable and Nonchargeable Optional Features</u> (Cont'd)

#### 6.9.3 <u>Chargeable Optional Features</u>

(A) Interim NXX Translation

This service is an originating offering utilizing trunk side Switched Access Service and provides a customer identification function based on the dialed SAC and NXX code.

For example, when an 1+900+NXX-XXXX call is originated by an end user, the Telephone Company will perform the customer identification function based on the dialed digits to determine the customer location to which the call is to be routed. If the call originates from an end office switch not equipped to provide the customer identification function, the call will be routed to an office at which the function is available. Once customer identification has been established, the call will be routed to that customer. Calls originating from an end office switch at which the customer identification function is performed, but to which the customer has not ordered Interim NXX Translation, will be blocked.

Calls to a 900 number dialed via 1+ from coin telephones, 0- or 101XXXX, Inmate Service, and Hotel/Motel Service will be blocked. Calls to a 900 number dialed via 0+ will normally be blocked. Orders received from customers to unblock 0+ calls to a 900 number will be accommodated where suitably equipped facilities exist.

The manner in which Interim NXX Translation is provided is dependent on the status of the end office from which the service is provided (i.e., equipped with equal access capabilities or not equipped with equal access capabilities). When Interim NXX Translation is provided from an end office not equipped with equal access capabilities, it will be provided in conjunction with FGC Switched Access Service.

The charge for Interim NXX Translation is as set forth in 17.2.1(C) following.

(T)

(T)

## ACCESS SERVICE

#### 6. <u>Switched Access Service</u> (Cont'd)

#### 6.9 <u>Chargeable and Nonchargeable Optional Features</u> (Cont'd)

- 6.9.3 <u>Chargeable Optional Features</u> (Cont'd)
  - B. Operator Transfer Service

At the option of the customer, Operator Transfer Service as specified following, is available for use with Feature Group C and Feature Group D Switched Access Service. Operator Transfer Service is ordered as set forth in 5.2 preceding and is provided to the customer via separate FGC or FGD trunks dedicated to Operator Transfer Service traffic.

Operator Transfer Service is an arrangement in which Telephone Company operators transfer 0 minus (0-) calls (calls for which the end user dials 0 with no additional digits) to the customer designated by the end user.

The operator transfer function will be performed in the following manner:

- The operator answers the 0- call.
- Initially, the Operator will suggest that the end user dial the customer on a direct basis. If the end user insists that the Operator transfer the call, the Operator will ask the end user to identify the desired customer and will then transfer the call as directed.
- If the end user has no preference, or the identified customer has not subscribed to Operator Transfer Service, the end user will be asked to select from a list of available customers.

Issued: February 14, 1997

Effective: March 1, 1997

(T)

(T)

#### ACCESS SERVICE

#### 6. <u>Switched Access Service</u> (Cont'd)

#### 6.9 <u>Chargeable and Nonchargeable Optional Features</u> (Cont'd)

- 6.9.3 Chargeable Optional Features (Cont'd)
  - B. <u>Operator Transfer Service</u> Cont'd)

The list of available Operator Transfer Service customers will be updated monthly. The order in which customers will be read to end users will be initially determined by the sequence in which customers have ordered the Operator Transfer Service. For each subsequent month, following the initial order for Operator Transfer Service, the customer in the first position on the list will be moved to the last position on the list. All other customers on the list will be moved up one position, e.g. 3rd to 2nd, 2nd to first, etc. New Operator Transfer Service customers will initially be placed at the bottom of the list of customers.

0 minus pay telephone coin calls will be transferred to the end user designated customer. In order to accept coin sent- paid calls, the customer must order signalling as specified in TR-TSY-000506 and TR-NPL-000258. (X)

The customer may receive inband, multi-wink, or expanded inband coin control signalling, where available, from end offices served by an Operator Services Access Point. Different signalling types cannot be mixed on a signal trunk group.

All non-recurring and usage sensitive rates and charges normally applicable to Feature Groups C or D apply to Operator Transfer Service. Additionally, a charge as specified in 6.1.3 (C)(2) preceding and 17.2.6 following, is assessed the customer per 0 minus call transferred.

(C) <u>Common Channel Signaling/Signaling System 7 Network Connection</u> (T) <u>Service (CCSNC)</u>

Common Channel Signaling/Signaling System 7 (CCS/SS7) Network Connection Service (CCSNC), which is available with Feature Group C and D, where technically feasible as designated in NATIONAL (x) EXCHANGE CARRIER ASSOCIATION, INC. TARIFF F.C.C. NO. 4, provides a signaling path between a customer's designated Signaling Point of Interface (SPOI) and a Signaling Transfer Point (STP). This service provides customers with the use of a two-way signaling path for accessing information necessary for the completion of their end user's calls.

(x) Filed under authority of Special Permission No. 93-598 of the Federal Communications Commission.

Issued: January 15, 1997

#### 6. <u>Switched Access Service</u> (Cont'd)

#### 6.9 <u>Chargeable and Nonchargeable Optional Features</u> (Cont'd)

- 6.9.3 <u>Chargeable Optional Features</u> (Cont'd)
  - (C) <u>Common Channel Signaling/Signaling System 7 Network Connection</u> <u>Service (CCSNC)</u> (Cont'd)

CCS/SS7 Network Connection Service is comprised of two rate elements; a Signaling Network Access Link (SNAL) and a Signaling Transfer Point (STP) Port. The SNAL is provided as a dedicated 56 Kbps out-of-band signaling connection between the customer's SPOI and the STP port on the STP.

The CCS/SS7 Network Connection Service is provisioned by a mated pair of STPs as described in Technical Reference TR-TSV 000905 in order to ensure network availability and reliability reliability. The Telephone Company shall not be held liable for service outages if the customer employs technology related to the interconnection of signaling networks that does not adhere to generally accepted industry technical standards.

When CCS/SS7 Network Connection service is provisioned for use with SS7 Signaling, interconnection between signalling networks must occur at an STP.

Rates and charges for the CCS/SS7 Network Connection STP Ports and Signaling Network Access Links are contained in 17.2.2 following.

(D) <u>Toll Free Database Access Service</u>

Toll Free Database Access Service is provided with FGC or FGD (<sup>()</sup> switched access service. When a call using a toll free service access code (SAC) (e.g., 1+800 or 888+NXX-XXXX) is originated by an end user, the Telephone Company will utilize the Signalling System 7 (SS7) network to query the toll free database to perform the identification function. The call will then be routed to the identified customer over FGC or FGD switched access.

(T)

(T)

#### 6. <u>Switched Access Service</u> (Cont'd)

#### 6.9 <u>Chargeable and Nonchargeable Optional Features</u> (Cont'd)

- 6.9.3 <u>Chargeable Optional Features</u> (Cont'd)
  - (D) <u>Toll Free Database Access Service</u> (Cont'd) (T)

The manner in which Toll Free Database Access Service is provided is (T) dependent on the availability of SS7 service at the end office from which the service is provided as outlined following:

- When Toll Free Database Access Service originates at an end office equipped with Service Switching Point (SSP) capability for querying centralized databases or at a non-SSP equipped end office that can accommodate direct trunking of originating 800 series service type calls, all such service will be provisioned from that end office. If the end office is not equipped with the 888 SAC SSP capability the customer must order Tandem Switched Transport to receive such traffic until the 888 SAC SSP capability becomes available. See Section 6.4.1(C) for credit applicability.
- When Toll Free Database Access Service originates at an end office (T) not equipped with SSP customer identification capability, the 800 series service type call will be delivered to the access tandem on which the end office is homed and which is equipped with the SSP feature to query centralized databases. (T)

Query charges as set forth in 17.2.2 following are in addition to those charges applicable for the Feature Group C or Feature Group D Switched Access Service .

- 6. <u>Switched Access Service</u> (Cont'd)
  - 6.9 <u>Chargeable and Nonchargeable Optional Features</u> (Cont'd)
    - 6.9.3 Chargeable Optional Features (Cont'd)
      - (E) <u>Ethernet Switched Access Local Transport Real Time Class of</u> <u>Service/Quality of Service (ESALT RT CoS/QoS)</u>

Where suitable facilities exist, the ESALT RT CoS/QoS option will be available for use on an ESALT Direct Trunked Facility (DTF). This optional arrangement is available only on that portion of the ESALT DTF provided by the Telephone Company within its operating territory. The ESALT RT CoS/QoS option is not available for use with jointly provided ESALT.

When ordered by the customer, the Telephone Company's network will transport the customer's traffic across its network to meet the frame delay, inter frame delay variation and frame loss ratio parameters specified in the following Technical References:

- IEEE Standard 802.1D-2004, Sections 7, 9, 17 and Annex G provided the customer's CPE populates the user priority value field with a value of 6 and
- Implementation Agreement MEF 23.1, January 2012, Table 7, Label H, Regional Performance Tier.

The capacity ordered for the ESALT RT CoS/QoS option must be equal to the full capacity of the associated ESALT DTF.

(N)

- 6. <u>Switched Access Service</u> (Cont'd)
  - 6.9 <u>Chargeable and Nonchargeable Optional Features</u> (Cont'd)
    - 6.9.3 <u>Chargeable Optional Features</u> (Cont'd)
      - (E) <u>Ethernet Switched Access Local Transport Real Time Class of</u> Service/Quality of Service (ESALT RT CoS/QoS) (Cont'd)

When one or more of the ESALT RT CoS/QoS performance criteria specified in the Technical References listed above is not met, the customer reports the performance failure to the Telephone Company and the performance failure does not result in a service interruption of the customer's ESALT, the following provisions will apply in lieu of the credit allowance provisions for service interruptions specified in Section 2.4.4, preceding.

- No credit will be applied for the performance failure when the Telephone Company restores the customer's service to the required ESALT RT CoS/QoS performance criteria levels within four hours after receipt of the trouble report from the customer or when the Telephone Company determines during its trouble investigation that the customer's equipment caused the performance failure.
- When the Telephone Company fails to restore the customer's service to the required ESALT RT CoS/QoS performance criteria levels within four hours after receipt of the trouble report and the trouble is found to be in the Telephone Company's network, the Telephone Company will provide the customer with a service credit equal to 144/1440 of the undiscounted monthly charges for the impacted ESALT DTF(s) and associated ESALT RT CoS/QoS option(s) for the initial four hour period and for each subsequent fractional four hour period until the performance failure is resolved. The total service credits due under this provision during a single billing month may not exceed the total undiscounted monthly charges for the impacted ESALT DTF(s) and associated ESALT RT CoS/QoS option(s).

A capacity based monthly recurring charge (i.e., 2 Mbps, 10 Mbps or 50 Mbps) applies to each ESALT RT CoS/QoS option ordered by the customer in addition to the applicable charges for the associated ESALT DTF. Charges for the ESALT RT CoS/QoS option are as specified in Section 17.2.2, following. An Access Order Charge applies to subsequently add the ESALT RT CoS/QoS option to an existing ESALT DTF. The Access Order Charge does not apply to remove the ESALT RT CoS/QoS option.

Transmittal No. 197

(N)

(N)

- 6. <u>Switched Access Service</u> (Cont'd)
  - 6.9 <u>Chargeable and Nonchargeable Optional Features</u> (Cont'd)
    - 6.9.3 Chargeable Optional Features (Cont'd)
      - (F) <u>Ethernet Switched Access Local Transport Entrance Facility Protection</u> (ESALT EFP) (Cont'd)

Where suitable facilities exist, an ESALT customer that requires standby capability on its ESALT Entrance Facility (EF) may order the ESALT EFP option.

This optional arrangement establishes a stand-by ESALT EF between the customer designated premises and the Telephone Company's suitably equipped serving wire center at the same bandwidth capacity as the customer's ESALT EF, which will be activated to restore service should a failure occur in the customer's ESALT EF. ESALT EFP is not available when the ESALT EF is used in conjunction with mixed use as described in Section 6.4.7, above.

When ordered by the customer, the Telephone Company's network will automatically redirect the customer's IP formatted traffic to the stand-by ESALT EF as described in Technical Reference IEEE Standard 802.1D-2004, Section 17.

A capacity based monthly recurring charge (i.e., 2 Mbps, 10 Mbps or 50 Mbps) and nonrecurring charge applies to each ESALT EFP option ordered by the customer in addition to the applicable charges for the associated ESALT EF. An Access Order Charge applies in addition to the ESALT EFP nonrecurring charge to subsequently add the ESALT EFP option to an existing ESALT EF. Charges for the ESALT EFP option are as specified in Section 17.2.2, following.

(Ŋ

(N)

- 6. <u>Switched Access Service</u> (Cont'd)
  - 6.10 Data Base Services

(M)

(M)

- 6. <u>Switched Access Service</u> (Cont'd)
  - 6.10 Data Base Services (Cont'd)

(M)

(M)

- 6. <u>Switched Access Service</u> (Cont'd)
  - 6.10 Data Base Services (Cont'd)

(M)

- 6. <u>Switched Access Service</u> (Cont'd)
  - 6.10 Data Base Services (Cont'd)

(M)

(M)

- 6. <u>Switched Access Service</u> (Cont'd)
  - 6.10 Data Base Services (Cont'd)

(M)

(M)

(C)

 $(\mathbf{C})$ 

## ACCESS SERVICE

#### 7. <u>Special Access Service</u>

#### 7.1 <u>General</u>

Special Access Service provides a transmission path to connect customer designated premises\*, directly or through a Telephone Company hub or hubs where bridging or multiplexing functions are performed, or to connect a customer designated premises and a WATS Serving Office, or to connect a customer designated premises to a DSL Access Connection Point or to connect a customer designated premises to a Public Packet Data Network Service. Special Access Service includes all exchange access not utilizing Telephone Company end office switches.

The connections provided by Special Access Service can be either analog, digital or (C) optical. Analog connections are differentiated by spectrum and bandwidth. Digital and optical connections are differentiated by bit rate. (C)

#### 7.1.1 Channel Types

There are eight types of channels used to provide Special Access Services. Each (C) type has its own characteristics. All are subdivided by one or more of the following:

- Transmission specifications,
- Bandwidth,
- Speed (i.e., bit rate),
- Spectrum

Customers can order a basic channel and select from a list of those available transmission parameters and channel interfaces that they desire in order to meet specific communications requirements.

For purposes of ordering channels, each has been identified as a type of Special Access Service. However, such identification is not intended to limit a customer's use of the channel nor to imply that the channel is limited to a particular use. For example, if a customer's equipment is capable of transmitting voice over a channel that is identified as a Metallic Service in this tariff, there is no restriction against doing so.

\* Telephone Company Centrex CO and CO-like switches and packet switches included in Public Packet Switching Network (PPSN) Service are considered to be a customer designated premises for purposes of this tariff.

## 7. <u>Special Access Service</u> (Cont'd)

#### 7.1 <u>General</u> (Cont'd)

- 7.1.1 <u>Channel Types</u> (Cont'd)
  - A. Channel Type Descriptions

(T)

(C)

Following is a brief description of each type of channel:

Metallic - a channel for the transmission of low speed varying signals at rates up to 30 baud.

Telegraph Grade - a channel for the transmission of binary signals at rates of 0 to 75 baud or 0 to 150 baud.

Voice Grade - a channel for the transmission of analog signals within an approximate bandwidth of 300 to 3000 Hz.

Program Audio - a channel for the transmission of audio signals. The nominal frequency bandwidths are from 200 to 3500 Hz, from 100 to 5000 Hz, from 50 to 8000 Hz, or from 50 to 15000 Hz.

Video - a channel for the transmission of standard 525 line 60 field monochrome or National Television Systems Committee color video signal and one or two associated 5 or 15 kHz audio signals. The bandwidth is either 30 Hz to 4.5 MHz or 30 Hz to 6.6 MHz.

Digital Data - a channel for the digital transmission of synchronous serial data at rates of 2.4, 4.8, 9.6, 19.2, 56.0 or 64.0 Kbps.

High Capacity - a channel for the transmission of isochronous serial digital data at rates of 1.544, 3.152, 6.312, 44.736 or 274.176 Mbps.

Synchronous Optical - a high speed channel for the transmission of synchronous full duplex data over optical fiber at rates of 155.52 or 622.08 Mbps.

## 7. <u>Special Access Service</u> (Cont'd)

- 7.1 <u>General</u> (Cont'd)
  - 7.1.1 <u>Channel Types</u> (Cont'd)
    - A. <u>Channel Type Descriptions</u> (Cont'd)

(T)

Detailed descriptions of each of the channel types are provided in 7.4 through (C) 7.11 following.

The customer also has the option of ordering Voice Grade and High Capacity facilities (i.e., 1.544 Mbps, 3.152 Mbps, 6.312 Mbps, 44.736 Mbps and 274.176 Mbps) to Telephone Company hubs for multiplexing to individual channels of a lower capacity or bandwidth. Descriptions of the types of multiplexing available at the hubs, as well as the number of individual channels which may be derived from each type of facility, are set forth in 7.6 and 7.10 following. Additionally, the customer may specify optional features for the individual channels derived from the facility to further tailor the channel to meet specific communications requirements. Descriptions of the optional features and functions available are set forth in 7.2.1 following.

For example, a customer may order a 3.152 Mbps High Capacity channel from a customer designated premises to a Telephone Company hub for multiplexing to two 1.544 Mbps channels. The 1.544 Mbps channels may be further multiplexed at the same or a different hub to Voice Grade channels or may be extended to other customer designated premises or hubs. Optional features may be added to either the 1.544 Mbps or the Voice Grade channels.

Similarly, the customer has the option of ordering Synchronous Optical Channel Service to a wire center equipped for Add/Drop Multiplexing. This allows lower level signals to be added or dropped from a high speed optical carrier channel for delivery to a customer designated premises, WATS office, Public Packet Data Network Service, or another wire center. A description of Add/Drop Multiplexing is set forth in 7.11 following.

(C)

#### 7. <u>Special Access Service</u> (Cont'd)

- 7.1. <u>General</u> (Cont'd)
  - 7.1.1 <u>Channel Types</u> (Cont'd)
    - B. Issuing Carrier Special Access Offerings

Special Access Channel Types and Optional Features and Functions Offered by individual issuing carrier Telephone Companies under regulations herein are indicated by an "X" in the column for the respective service. Telephone Company rates for Special Access Services are established at individual Telephone Company Section rate pages at 17.3 of the respective Telephone Company rate pages.

Issuing Carrier	State	Study Area Code	Metallic §7.4	Metallic DSL Access Connection §7.4(B)
Bluffton Telephone Company, LLC	SC	240512		
Citizens Telephone Company d/b/a Comporium Communications	NC	230473	Х	
Fort Mill Telephone Company d/b/a Comporium Communications	SC	240521	Х	
Hargray Telephone Company, LLC	SC	240523	Х	
Knology of the Valley, Inc.	GA	220371		
Lancaster Telephone Company d/b/a Comporium Communications	SC	240531	Х	
Comporium, Inc.	SC	240542	X	
Smart City Telecommunications d/b/a Smart City Telecom	FL	210330	Х	
Poka Lambro Rural Telephone Cooperative, Inc.	TX	442131	Х	

(T)

(T)

#### 7. <u>Special Access Service</u> (Cont'd)

- 7.1 <u>General</u> (Cont'd)
  - 7.1.1 <u>Channel Types</u> (Cont'd)

## B. Issuing Carrier Special Access Offerings (Cont'd)

Issuing Carrier	State	Study Area Code	Metallic §7.4	Metallic DSL Access Connection §7.4(B)
TruVista Communications Companies <sup>(2)</sup>				
Chester Telephone Company d/b/a TruVista Communications <sup>(2)</sup>	SC	240516		
Lockhart Telephone Company d/b/a TruVista Communications <sup>(2)</sup>	SC	240532		
Ridgeway Telephone Company d/b/a TruVista Communications <sup>(2)</sup>	SC	240541		
Tri County Telephone Association, Inc.	WY	512296		
Livingston Telephone Company	TX	442107	Х	Х

(2) TruVista Communications Companies rates for three issuing carriers are pooled and listed under "TruVista Communications" in Section 17.

#### 7. Special Access Service (Cont'd)

- General (Cont'd) 7.1
  - Channel Types (Cont'd) 7.1.1

## B. Issuing Carrier Special Access Offerings (Cont'd)

Issuing Carrier	State	Study Area Code	Metallic §7.4	Metallic DSL Access Connection §7.4(B)
Bixby Telephone Company	OK	431969	X	Х
Brindlee Mountain Telephone LLC	AL	250283	X	Х
Otelco Telephone LLC	AL	250312	X	Х

(D) (D)

# 7. <u>Special Access Service</u> (Cont'd)

- 7.1 <u>General</u> (Cont'd)
  - 7.1.1 <u>Channel Types</u> (Cont'd)

# B. Issuing Carrier Special Access Offerings (Cont'd)

Issuing Carrier	State	Study Area Code	Metallic §7.4	Metallic DSL Access Connection §7.4(B)

(Ď)

# 7. <u>Special Access Service</u> (Cont'd)

# 7.1 <u>General</u> (Cont'd)

# 7.1.1 <u>Channel Types</u> (Cont'd)

## B. Issuing Carrier Special Access Offerings (Cont'd)

Issuing Carrier	State	Study Area Code	Metallic §7.4	Metallic DSL Access Connection §7.4(B)
Saco River Telephone LLC	ME	100022	Х	Х
Etex Telephone Cooperative, Inc.	ТХ	442070	X	Х
Hancock Rural Telephone Corporation d/b/a NineStar Connect	IN	320775	Х	Х
Totah Communications, Inc.	OK	432030	Х	Х
Totah Communications, Inc.	KS	412030	Х	X
Heartland Telecommunications of Iowa d/b/a Premier Communications	IA	351096		

(D)

(D)

# 7. <u>Special Access Service</u> (Cont'd)

# 7.1 <u>General</u> (Cont'd)

# 7.1.1 <u>Channel Types</u> (Cont'd)

## B. Issuing Carrier Special Access Offerings (Cont'd)

Issuing Carrier	State	Study Area Code	Metallic §7.4	Metallic DSL Access Connection §7.4(B)
Arkwest Communications, Inc.	AR	401734	X	X
ComSouth Telecommunications, LLC	GA	220369	X	X
Eastex Telephone Cooperative, Inc.		442068	X	X
Highland Telephone Cooperative	VA	190237	X	X
Mark Twain Rural Telephone Company	MO	421914	X	X
Twin Lakes Telephone Cooperative Corp.	TN	290579	X	X

(C)

# 7. <u>Special Access Service</u> (Cont'd)

# 7.1 <u>General</u> (Cont'd)

# 7.1.1 <u>Channel Types</u> (Cont'd)

#### B. Issuing Carrier Special Access Offerings (Cont'd)

Issuing Carrier	State	Study Area Code	Metallic §7.4	Metallic DSL Access Connection §7.4(B)
Bruce Telephone Company, Inc.	MS	280447	Х	Х
Chickamauga Telephone Corporation	GA	220354	Х	Х
Fulton Telephone Company, Inc.	MS	280455	Х	Х
Mound Bayou Telephone & Communications, Inc.	MS	280462	Х	Х
Blountsville Telephone LLC	AL	250282	Х	Х
Granby Telephone LLC	MA	110036	Х	Х
Hopper Telecommunications LLC	AL	250300	Х	Х
Mid-Maine Telecom LLC	ME	103315	Х	Х
Otelco Mid-Missouri LLC	МО	421917	Х	Х
Pine Tree Telephone LLC	ME	100020	Х	Х
Shoreham Telephone LLC	VT	140064	X	Х
War Telephone LLC	WV	200258	Х	Х

(D)

(D)

# 7. <u>Special Access Service</u> (Cont'd)

- 7.1 <u>General</u> (Cont'd)
  - 7.1.1 <u>Channel Types</u> (Cont'd)

# B. Issuing Carrier Special Access Offerings (Cont'd)

Issuing Carrier	State	Study Area Code	Metallic §7.4	Metallic DSL Access Connection §7.4(B)

(D)

(D)

# 7. <u>Special Access Service</u> (Cont'd)

- 7.1 <u>General</u> (Cont'd)
  - 7.1.1 <u>Channel Types</u> (Cont'd)

## B. Issuing Carrier Special Access Offerings (Cont'd)

Issuing Carrier	State	Study Area Code	Metallic §7.4	Metallic DSL Access Connection §7.4(B)

(D)

(D)

## 7. <u>Special Access Service</u> (Cont'd)

- 7.1 <u>General</u> (Cont'd)
  - 7.1.1 <u>Channel Types</u> (Cont'd)

# B. Issuing Carrier Special Access Offerings (Cont'd)

Issuing Carrier	State	Study Area Code	Metallic §7.4	Metallic DSL Access Connection §7.4(B)

(D)

(D)

#### 7. Special Access Service (Cont'd)

- 7.1 General (Cont'd)
  - 7.1.1 Channel Types (Cont'd)

## B. Issuing Carrier Special Access Offerings (Cont'd)

Issuing Carrier	State	Study Area Code	Metallic §7.4	Metallic DSL Access Connection §7.4(B)
American Broaband Nebraska				
Arlington Telephone Company	NE	371517	Х	X
The Blair Telephone Company	NE	371524	X	X
Eastern Nebraska Telephone Company	NE	371542	X	X
Rock County Telephone Company	NE	371586	X	X
Taylor Telephone Cooperative, Inc.	TX	442151	X	X
TeleGuam Holdings, LLC	GU	663800	X	X
Valley Telephone Cooperative, Inc.	ТХ	442159	Х	X

(D)

#### 7. <u>Special Access Service</u> (Cont'd)

7.1 <u>General</u> (Cont'd)

## 7.1.1 <u>Channel Types</u> (Cont'd)

## B. Issuing Carrier Special Access Offerings (Cont'd)

Issuing Carrier	State	Study Area Code	Metallic §7.4	Metallic DSL Access Connection §7.4(B)
Clarity Telecom, LLC	SD	391652	Х	Х
Inter-Community Telephone Company, L.L.C.	ND	381616	Х	Х
PBT Telecom, Inc.	SC	240539	Х	Х
Southwest Texas Telephone Company	TX	442135	Х	Х
TEC Companies - Alabama				
National Telephone of Alabama, Inc.	AL	250286	Х	Х
Roanoke Tel. Co., Inc.	AL	250317	Х	Х
TEC Companies - Mississippi				
Bay Springs Telephone Company, Inc.	MS	280446	Х	Х
TEC Companies - Tennessee				
Crockett Tel. Co., Inc.	TN	290561	Х	Х
Peoples Telephone Company	TN	290576	Х	Х
West Tennessee Tel. Co., Inc.	TN	290583	Х	Х
West Caroline Dural Telephone Cooperative Inc.				
West Carolina Rural Telephone Cooperative, Inc.	SC	240550	Х	Х
Seneca Telephone Company	MO	421945	Х	X
Goodman Telephone Company	МО	421886	Х	Х
Ozark Telephone Company	МО	421866	Х	Х
BEK Communications Cooperative	ND	381604	Х	Х
Union Telephone Company	WY	512297	Х	

(D)

## 7. <u>Special Access Service</u> (Cont'd)

- 7.1 <u>General</u> (Cont'd)
  - 7.1.1 <u>Channel Types</u> (Cont'd)

## B. Issuing Carrier Special Access Offerings (Cont'd)

Issuing Carrier	Telegraph §7.5	Voice Grade §7.6	Program Audio §7.7	Video Service §7.8	Digital Data §7.9
Atlantic Telephone Membership Corp.		Х			Х
Bluffton Telephone Company, LLC		Х			Х
Citizens Tel. Co. d/b/a Comporium Com.	Х	Х	X	Х	Х
Farmers Telephone Cooperative, Inc.		Х			Х
Fort Mill Tel. Co. d/b/a Comporium Com.	Х	Х	X	Х	Х
Hargray Telephone Company, LLC	Х	Х	X	Х	Х
Home Telephone ILEC, LLC d/b/a Home Telecom		Х			Х
Horry Telephone Cooperative, Inc.		Х			Х
Knology of the Valley, Inc.		Х			Х
Lancaster Tel. Co. d/b/a Comporium Com.	Х	Х	X	Х	Х
Millington Telephone Company d/b/a Ritter Communications		Х			Х
Mt. Horeb Telephone Company		Х			Х
Comporium, Inc.	Х	Х	Х	Х	Х
Smart City Telecom	Х	Х	Х	ICB	Х
TDS Telecom Companies-Group A <sup>(1)</sup>		Х			Х
Camden Tel. and Telegraph Co. <sup>(1)</sup>		(1)			(1)
Mt. Vernon Telephone Co. <sup>(1)</sup>		(1)			(1)
Oklahoma Com. Sys. <sup>(1)</sup>		(1)			(1)
Tellico Telephone Company, Inc Tennessee d/b/a TDS Telecom <sup>(1)</sup>		(1)			(1)
Chesnee Telephone Company, Inc. d/b/a Chesnee Communications		Х			Х
Coalfields Telephone Company		Х			Х
Skyline Telephone Membership Corp.		Х			Х

(1) TDS Telecom Companies-Group A rates for four issuing carriers are pooled and listed under "TDS Telecom Companies-Group A" in Section 17.

## 7. <u>Special Access Service</u> (Cont'd)

- 7.1 <u>General</u> (Cont'd)
  - 7.1.1 <u>Channel Types</u> (Cont'd)

## B. Issuing Carrier Special Access Offerings (Cont'd)

Issuing Carrier	Telegraph §7.5	Voice Grade §7.6	Program Audio §7.7	Video Service §7.8	Digital Data §7.9
TruVista Communications Companies (1)		Х			Х
Chester Telephone Company d/b/a TruVista Communications <sup>(1)</sup>		(1)			(1)
Lockhart Telephone Company d/b/a TruVista Communications <sup>(1)</sup>		(1)			(1)
Ridgeway Telephone Company d/b/a TruVista Communications <sup>(1)</sup>		(1)			(1)
Tri County Telephone Association, Inc.		Х			Х
Livingston Telephone Company	Х	Х	Х	Х	Х
TDS Telecom Companies-Group B <sup>(2)</sup>					
Arvig Telephone Company d/b/a TDS Telecom(2)		(2)			(2)
Badger Telecom, LLC d/b/a TDS Telecom(2)		(2)			(2)
Blue Ridge Telephone Company d/b/a TDS Telecom(2)		(2)			(2)
Bridge Water Telephone Company d/b/a TDS Telecom(2)		(2)			(2)
Central State Telephone Company, LLC d/b/a TDS Telecom(2)		(2)			(2)
Humphreys County Telephone Company – Concord d/b/a TDS Telecom(2)		(2)			(2)

(C) (C)

(1) TruVista Communications Companies rates for three issuing carriers are pooled and listed under "TruVista Communications" in Section 17.

(2) TDS Telecom Companies-Group B Special Access rates for 15 issuing carriers are pooled and listed under "TDS Telecom Companies-Group B" in Section 17.

## 7. <u>Special Access Service</u> (Cont'd)

#### 7.1 <u>General</u> (Cont'd)

## 7.1.1 <u>Channel Types</u> (Cont'd)

## B. Issuing Carrier Special Access Offerings (Cont'd)

Issuing Carrier	Telegraph §7.5	Voice Grade §7.6	Program Audio §7.7	Video Service §7.8	Digital Data §7.9	
TDS Telecom Companies-Group B (Cont'd) <sup>(1)</sup>		(1)			(1)	
Mid-Plains Telephone Company, LLC d/b/a TDS Telecom <sup>(1)</sup>		(1)			(1)	
Mid-State Telephone Company d/b/a TDS Telecom <sup>(1)</sup>		(1)			(1)	
Nelson-Ball Ground Telephone Company d/b/a TDS Telecom <sup>(1)</sup>		(1)			(1)	
Quincy Telephone Company d/b/a TDS Telecom (FL) <sup>(1)</sup>		(1)			(1)	
Quincy Telephone Company d/b/a TDS Telecom (GA) <sup>(1)</sup>		(1)			(1)	
Stockbridge & Sherwood Telephone Company d/b/a TDS Telecom <sup>(1)</sup>		(1)			(1)	
Strasburg Telephone Company d/b/a TDS Telecom <sup>(1)</sup>		(1)			(1)	
Tellico Teleph1ne Company, Inc. d/b/a TDS Telecom <sup>(2)</sup>		(1)			(1)	
UTELCO, LLC d/b/a TDS Telecom <sup>(1)</sup>		(1)			(1)	
Bixby Telephone Company	Х	Х	Х	X	Х	
Brindlee Mountain Telephone LLC	X	X	X	X	Х	
Otelco Telephone LLC	Х	Х	Х	X	Х	
Egyptian Telephone Coop. Association	ICB	Х	ICB	ICB	Х	

(1) TDS Telecom Companies-Group B Special Access rates for 15 issuing carriers are pooled and listed under "TDS Telecom Companies-Group B" in Section 17.

## 7. <u>Special Access Service</u> (Cont'd)

7.1 <u>General</u> (Cont'd)

## 7.1.1 <u>Channel Types</u> (Cont'd)

#### B. Issuing Carrier Special Access Offerings (Cont'd)

Issuing Carrier	Telegraph §7.5	Voice Grade §7.6	Program Audio §7.7	Video Service §7.8	Digital Data §7.9
TDS Telecom Companies-Group C <sup>(1)</sup>					
Butler Telephone Company, Inc. d/b/a TDS Telecom <sup>(1)</sup>		(1)			(1)
Communications Corporation of Indiana d/b/a TDS Telecom <sup>(1)</sup>		(1)			(1)
Kearsarge Telephone Company d/b/a TDS Telecom <sup>(1)</sup>		(1)			(1)
MCTA, Inc. d/b/a TDS Telecom <sup>(1)</sup>		(1)			(1)
Merrimack County Telephone Company d/b/a TDS Telecom <sup>(1)</sup>		(1)			(1)
Peoples Telephone Company, Inc. d/b/a TDS Telecom <sup>(1)</sup>		(1)			(1)
Somerset Telephone Company d/b/a TDS Telecom <sup>(1)</sup>		(1)			(1)
Southwestern Telephone Company d/b/a TDS Telecom <sup>(1)</sup>		(1)			(1)
Williston Telephone Company d/b/a TDS Telecom <sup>(1)</sup>		(1)			(1)
TDS Telecom Companies-Group D <sup>(2)</sup>					
Amelia Telephone Corporation d/b/a TDS Telecom <sup>(2)</sup>		(2)			(2)
Arizona Telephone Company d/b/a TDS Telecom <sup>(2)</sup>		(2)			(2)
Delta County Tele-Comm, Inc. d/b/a TDS Telecom <sup>(2)</sup>		(2)			(2)
Leslie County Telephone Company d/b/a TDS Telecom <sup>(2)</sup> (1) TDS Telecom Companies-Group C Special		(2)			(2)

(1) TDS Telecom Companies-Group C Special Access rates for 9 issuing carriers are pooled and listed under "TDS Telecom Companies-Group C" in Section 17.

(2) TDS Telecom Companies-Group D Special Access rates for 12 issuing carriers are pooled and listed under "TDS Telecom Companies-Group D" in Section 17.

Transmittal No. 221

(Ċ)

## 7. <u>Special Access Service</u> (Cont'd)

7.1 <u>General</u> (Cont'd)

## 7.1.1 <u>Channel Types</u> (Cont'd)

#### B. <u>Issuing Carrier Special Access Offerings</u> (Cont'd)

Issuing Carrier	Telegraph §7.5	Voice Grade §7.6	Program Audio §7.7	Video Service §7.8	Digital Data §7.9
TDS Telecom Companies-Group D (Cont'd) <sup>(1)</sup>		(1)			(1)
Midway Telephone Company, LLC d/b/a TDS Telecom <sup>(1)</sup>		(1)			(1)
Riverside Telecom, LLC, LLC d/b/a TDS Telecom <sup>(1)</sup>		(1)			(1)
Tipton Telephone Company, Inc. d/b/a TDS Telecom <sup>(1)</sup>		(1)			(1)
Tri-County Telephone Company, Inc. d/b/a TDS Telecom <sup>(1)</sup>		(1)			(1)
Union Telephone Company d/b/a TDS Telecom <sup>(1)</sup>		(1)			(1)
Virginia Telephone Company d/b/a TDS Telecom <sup>(1)</sup>		(1)			(1)
Waunakee Telephone Company, LLC d/b/a TDS Telecom <sup>(1)</sup>		(1)			(1)
Wilton Telephone Company, Inc. d/b/a TDS Telecom <sup>(1)</sup>		(1)			(1)
Saco River Telephone LLC	Х	Х	Х	Х	Х
Etex Telephone Cooperative, Inc.		Х			Х

(1) TDS Telecom Companies-Group D Special Access rates for 12 issuing carriers are pooled and listed under "TDS Telecom Companies-Group D" in Section 17.

(C)

(Ċ)

- 7. <u>Special Access Service</u> (Cont'd)
  - 7.1 <u>General</u> (Cont'd)
    - 7.1.1 <u>Channel Types</u> (Cont'd)

#### B. Issuing Carrier Special Access Offerings (Cont'd)

Issuing Carrier	Telegraph §7.5	Voice Grade §7.6	Program Audio §7.7	Video Service §7.8	Digital Data §7.9
Hancock Rural Telephone Corporation d/b/a NineStar Connect	Х	Х	Х	Х	Х
Piedmont Rural Telephone Cooperative, Inc.		Х			
Star Telephone Membership Corp.		Х			Х
Winnebago Cooperative Telecom Association		Х			Х
Winnebago Cooperative Telecom Association-LB		Х			Х
Totah Communications, Inc.	Х	Х	Х	Х	Х
Heartland Telecommunications of Iowa d/b/a Premier Communications		Х			Х
Arkwest Communications, Inc.	Х	Х	Х	Х	Х
Blackfoot Telephone Cooperative, Inc. D/B/A Blackfoot Communications		Х			
Chazy & Westport Telephone Corporation		Х			Х
ComSouth Telecommunications, LLC	Х	Х	Х	Х	Х
Cross Tel. Co.		Х			

(C)

# 7. <u>Special Access Service</u> (Cont'd)

- 7.1 <u>General</u> (Cont'd)
  - 7.1.1 <u>Channel Types</u> (Cont'd)

## B. Issuing Carrier Special Access Offerings (Cont'd)

Issuing Carrier	Telegraph §7.5	Voice Grade §7.6	Program Audio §7.7	Video Service §7.8	Digital Data §7.9
Eastex Telephone Cooperative, Inc.	Х	Х	Х	Х	Х
Fremont Telcom Co. D/B/A Blackfoot Communications		Х			
Grand River Mutual Telephone Company-IA		Х			Х
Grand River Mutual Telephone Company-MO		Х			Х
Highland Telephone Cooperative	Х	Х	Х	Х	Х
Industry Telephone Company		Х			Х
Lumos Telephone of Botetourt, Inc.		Х			Х
Mark Twain Rural Telephone Company	Х	Х	Х	Х	Х
Mid-Plains Rural Tel. Coop., Inc.		Х			Х
Pineland Telephone Cooperative, Inc.		Х			
Twin Lakes Telephone Cooperative Corp.	Х	Х	Х	Х	Х
Wilkes Telephone & Electric Company, Inc.		Х			
Bruce Telephone Company, Inc.	Х	Х	Х	Х	Х
Chickamauga Telephone Corporation	Х	Х	Х	Х	Х
Fulton Telephone Company, Inc.	Х	Х	Х	Х	Х
Mound Bayou Telephone & Communications, Inc.	Х	Х	Х	Х	Х
Knology Total Communications, Inc.		Х			Х
Valley Telephone Co., LLC		Х			Х

Transmittal No. 240

Issued: September 16, 2021

## 7. <u>Special Access Service</u> (Cont'd)

- 7.1 <u>General</u> (Cont'd)
  - 7.1.1 <u>Channel Types</u> (Cont'd)

# B. Issuing Carrier Special Access Offerings (Cont'd)

Issuing Carrier	Telegraph §7.5	Voice Grade §7.6	Program Audio §7.7	Video Service §7.8	Digital Data §7.9
Blountsville Telephone LLC	Х	Х	Х	Х	Х
Granby Telephone LLC	Х	Х	Х	Х	Х
Hopper Telecommunications LLC	Х	Х	Х	Х	Х
Mid-Maine Telecom LLC	Х	Х	Х	Х	Х
Otelco Mid-Missouri LLC	Х	Х	Х	Х	Х
Pine Tree Telephone LLC	Х	Х	Х	Х	Х
Shoreham Telephone LLC	Х	Х	Х	Х	Х
War Telephone LLC	Х	Х	Х	Х	Х
Mutual Telephone Company		Х			
Northern Iowa Telephone Company		Х			
Webb-Dickens Telephone Corporation		Х			
Smithville Telephone Company, Inc.		Х			
Tri-County Telephone Company, Inc.		Х			

(C)

(C)

## 7. <u>Special Access Service</u> (Cont'd)

7.1 <u>General</u> (Cont'd)

## 7.1.1 <u>Channel Types</u> (Cont'd)

#### B. Issuing Carrier Special Access Offerings (Cont'd)

Issuing Carrier	Telegraph §7.5	Voice Grade §7.6	Program Audio §7.7	Video Service §7.8	Digital Data §7.9
TDS Telecom Companies-Group E <sup>(1)</sup>		Х			X ((
Communication Corporation of Michigan <sup>(1)</sup>		Х			Х
Deposit Telephone Company, Inc. <sup>(1)</sup>		Х			Х
Hampden Telephone Company <sup>(1)</sup>		Х			Х
Hartland and St. Albans Telephone Company <sup>(1)</sup>		Х			Х
Hornitos Telephone Co. <sup>(1)</sup>		Х			Х
Ludlow Telephone Company <sup>(1)</sup>		Х			Х
McClellanville Telephone Company, Inc. <sup>(1)</sup>		Х			Х
New Castle Telephone Company <sup>(1)</sup>		Х			Х
Port Byron Telephone Company <sup>(1)</sup>		Х			Х
Southeast Mississippi Telephone Company, Inc. <sup>(1)</sup>		Х			Х
St. Stephen Telephone Company <sup>(1)</sup>		Х			Х
Sugar Valley Telephone Company <sup>(1)</sup>		Х			Х
Vernon Telephone Company, Inc. <sup>(1)</sup>		Х			Х
Warren Telephone Company <sup>(1)</sup>		Х			Х
Winterhaven Telephone Company <sup>(1)</sup>		Х			X ((

(1) TDS Telecom Companies-Group E rates for four issuing carriers are pooled and listed under "TDS Telecom Companies-Group E" in Section 17.

## 7. <u>Special Access Service</u> (Cont'd)

7.1 <u>General</u> (Cont'd)

# 7.1.1 <u>Channel Types</u> (Cont'd)

#### B. Issuing Carrier Special Access Offerings (Cont'd)

Issuing Carrier	Telegraph §7.5	Voice Grade §7.6	Program Audio §7.7	Video Service §7.8	Digital Data §7.9	
TDS Telecom Companies-Group F <sup>(1)</sup>		Х			Х	
Asotin Telephone Company (OR) <sup>(1)</sup>		Х			Х	
Asotin Telephone Company (WA) <sup>(1)</sup>		Х			Х	
Calhoun City Telephone Company, Inc. <sup>(1)</sup>		Х			Х	
Chatham Telephone Company <sup>(1)</sup>		Х			Х	
Communications Corporation of Southern Indiana <sup>(1)</sup>		Х			Х	
Dickeyville Telephone, LLC <sup>(1)</sup>		Х			Х	
EastCoast Telecom of Wisconsin, LLC <sup>(1)</sup>		Х			Х	
Edwards Telephone Company, Inc. <sup>(1)</sup>		Х			Х	
Home Telephone Company, Inc. <sup>(1)</sup>		Х			Х	
Humphreys County Telephone Company <sup>(1)</sup>		Х			Х	
Mid-America Telephone, Inc. <sup>(1)</sup>		Х			Х	
Myrtle Telephone Company, Inc. <sup>(1)</sup>		Х			Х	
Potlatch Telephone Company <sup>(1)</sup>		Х			Х	
Shiawassee Telephone Company <sup>(1)</sup>		Х			Х	
Tenney Telephone Company, LLC <sup>(1)</sup>		Х			Х	
The Farmers Telephone Company, LLC <sup>(1)</sup>		Х			Х	
Wolverine Telephone Company <sup>(1)</sup>		Х			Х	

(C)

(1) TDS Telecom Companies-Group F rates for four issuing carriers are pooled and listed under "TDS Telecom Companies-Group F" in Section 17.

## 7. <u>Special Access Service</u> (Cont'd)

7.1 <u>General</u> (Cont'd)

# 7.1.1 <u>Channel Types</u> (Cont'd)

#### B. Issuing Carrier Special Access Offerings (Cont'd)

Issuing Carrier	Telegraph §7.5	Voice Grade §7.6	Program Audio §7.7	Video Service §7.8	Digital Data §7.9	
TDS Telecom Companies-Group G <sup>(1)</sup>		Х			Х	(C)
Arcadia Telephone Company <sup>(1)</sup>		Х			Х	
Black Earth Telephone Company, LLC <sup>(1)</sup>		Х			Х	
Bonduel Telephone Company, LLC <sup>(1)</sup>		Х			Х	
Burlington, Brighton and Wheatland Telephone Company <sup>(1)</sup>		Х			Х	
Camden Telephone Company, Inc. <sup>(1)</sup>		X			Х	
Cobbosseecontee Telephone Company <sup>(1)</sup>		Х			Х	
Continental Telephone Company <sup>(1)</sup>		Х			Х	
Grantland Telecom, LLC <sup>(1)</sup>		Х			Х	
Happy Valley Telephone Company <sup>(1)</sup>		Х			Х	
Island Telephone Company <sup>(1)</sup>		Х			Х	
Lewis River Telephone Company, Inc. <sup>(1)</sup>		Х			Х	
Lewisport Telephone Company <sup>(1)</sup>		Х			Х	
Little Miami Communications Corporation <sup>(1)</sup>		Х			Х	
Mahanoy and Mahantango Telephone Company <sup>(1)</sup>		Х			Х	
McDaniel Telephone Company <sup>(1)</sup>		Х			Х	(Ċ)

(1) TDS Telecom Companies-Group G rates for four issuing carriers are pooled and listed under "TDS Telecom Companies-Group G" in Section 17.

#### 7. Special Access Service (Cont'd)

7.1 General (Cont'd)

> Channel Types (Cont'd) 7.1.1

# B. Issuing Carrier Special Access Offerings (Cont'd)

Issuing Carrier	Telegraph §7.5	Voice Grade §7.6	Program Audio §7.7	Video Service §7.8	Digital Data §7.9
TDS Telecom Companies-Group G <sup>(1)</sup> (Cont'd)		Х			Х
Mosinee Telephone Company LLC <sup>(1)</sup>		Х			Х
Northfield Telephone Company <sup>(1)</sup>		Х			Х
Oakwood Telephone Company <sup>(1)</sup>		Х			Х
Vernon Telephone Company, Inc Oriskany Falls <sup>(1)</sup>		Х			Х
Perkinsville Telephone Company, Inc. <sup>(1)</sup>		Х			Х
Salem Telephone Company <sup>(1)</sup>		Х			Х
Scandinavia Telephone Company, LLC <sup>(1)</sup>		Х			Х
Southeast Telephone Co. of Wisconsin, LLC <sup>(1)</sup>		Х			Х
The Home Telephone Company of Pittsboro, Inc. <sup>(1)</sup>		Х			Х
The Island Telephone Company <sup>(1)</sup>		Х			Х
The Merchant and Farmers Telephone Company <sup>(1)</sup>		Х			Х
The State Long Distance Telephone Company, LLC <sup>(1)</sup>		Х			Х
The West Penobscot Telephone and Telegraph Company <sup>(1)</sup>		Х			Х
Township Telephone Company, Inc. <sup>(1)</sup>		Х			Х
Winsted Telephone Company <sup>(1)</sup>		Х			Х
American Broaband Nebraska					
Arlington Telephone Company	X	Х	Х	Х	Х
The Blair Telephone Company	X	Х	Х	Х	Х
Eastern Nebraska Telephone Company	X	Х	Х	Х	Х
Rock County Telephone Company	X	Х	Х	Х	Х
Taylor Telephone Cooperative, Inc.	X	Х	Х	Х	Х
TeleGuam Holdings, LLC	X	Х	Х	Х	Х
Valley Telephone Cooperative, Inc.	X	Х	Х	Х	Х

(1) TDS Telecom Companies-Group G rates for four issuing carriers are pooled and listed under "TDS Telecom Companies-Group G" in Section 17. Transmittal No. 221

President 7852 Walker Drive, Greenbelt, Maryland 20770

# 7. <u>Special Access Service</u> (Cont'd)

7.1 <u>General</u> (Cont'd)

7.1.1 <u>Channel Types</u> (Cont'd)

#### B. Issuing Carrier Special Access Offerings (Cont'd)

Issuing Carrier	Telegraph §7.5	Voice Grade §7.6	Program Audio §7.7	Video Service §7.8	Digital Data §7.9
Matanuska Telecom Association, Inc.	Х	Х	Х	Х	Х
Clarity Telecom, LLC	Х	Х	Х	Х	Х
Inter-Community Telephone Company, L.L.C.	Х	Х	Х	Х	Х
PBT Telecom, Inc.	Х	Х	Х	Х	Х
Southwest Texas Telephone Company	Х	Х	Х	Х	Х
TEC Companies - Alabama					
National Telephone of Alabama, Inc.	Х	Х	Х	Х	Х
Roanoke Tel. Co., Inc.	Х	Х	Х	Х	Х
TEC Companies - Mississippi					
Bay Springs Telephone Company, Inc.	Х	Х	Х	Х	Х
TEC Companies - Tennessee					
Crockett Tel. Co., Inc.	X	Х	Х	X	Х
Peoples Telephone Company	Х	Х	Х	Х	Х
West Tennessee Tel. Co., Inc.	X	X	Х	X	Х
West Carolina Rural Telephone Cooperative, Inc.	X	X	X	X	Х
Seneca Telephone Company	Х	Х	Х	Х	Х
Goodman Telephone Company	Х	Х	Х	Х	Х
Ozark Telephone Company	Х	Х	Х	Х	Х
American Broadband – Louisiana					
Cameron Telephone Company		Х			Х
Elizabeth Telephone Company		Х			Х
American Broadband – Missouri					
KLM Telephone Company		X			Х
Holway Telephone Company		Х			Х

# 7. <u>Special Access Service</u> (Cont'd)

7.1 <u>General</u> (Cont'd)

7.1.1 <u>Channel Types</u> (Cont'd)

# B. Issuing Carrier Special Access Offerings (Cont'd)

Issuing Carrier	Telegraph §7.5	Voice Grade §7.6	Program Audio §7.7	Video Service §7.8	Digital Data §7.9
ITS Telecommunication Systems, LLC		Х			Х
Franklin Telephone Company		Х			Х
BEK Communications Cooperative	X	Х	Х	X	Х
Hiawatha Telephone Company		Х			Х
Ontonagon County Telephhone Company		Х			Х
Midway Telephone Company		Х			Х
Hospers Telephone Exchange, Inc.		Х			
Poka Lambro Rural Telephone Cooperative, Inc.		Х			Х
Le-Ru Telephone Company		Х			Х
Union Telephone Company (WY)		Х			Х
Foothills Rural Telephone Coop. Corp., Inc.		Х			Х
Union Springs Telephone Company		Х			Х
Community Telephone Company		X			Х
Wilkes Telephone Membership Corporation		X			Х

## 7. <u>Special Access Service</u> (Cont'd)

- 7.1 <u>General</u> (Cont'd)
  - 7.1.1 <u>Channel Types</u> (Cont'd)

# B. Issuing Carrier Special Access Offerings (Cont'd)

Issuing Carrier	High Capacity DS1 §7.10	High Capacity DS3 §7.10	High Capacity DS1 DSL Access Connection §7.10.3(E),(F)	High Capacity DS3 DSL Access Connection §7.10.3(E),(F)	High Capacity Term Discounts §7.2.8
Atlantic Telephone Membership Corp.	Х	Х	X	Х	
Bluffton Telephone Company, LLC	Х	Х			Х
Citizens Tel. Co. d/b/a Comporium Com.	Х	Х			Х
Farmers Telephone Cooperative, Inc.	Х	Х			
Fort Mill Tel. Co. d/b/a Comporium Com.	Х	Х			Х
Hargray Telephone Company, LLC	Х	Х			Х
Home Telephone ILEC, LLC d/b/a Home Telecom	Х	Х			
Horry Telephone Cooperative, Inc.	Х	Х			Х
Knology of the Valley, Inc.	Х	Х			Х
Lancaster Tel. Co. d/b/a Comporium Com.	Х	Х			Х
Millington Telephone Company d/b/a Ritter Communications	Х	Х			Х
Mt. Horeb Telephone Company	Х	Х	X	Х	
Comporium, Inc.	Х	Х			Х
Smart City Telecom	Х	Х			DS3
TDS Telecom Companies-Group A <sup>(1)</sup>	Х	Х	Х	Х	X*
Camden Tel. and Telegraph Co. <sup>(1)</sup>	(1)	(1)	(1)	(1)	(1)*
Mt. Vernon Telephone Co. <sup>(1)</sup>	(1)	(1)	(1)	(1)	(1)*
Oklahoma Com. Sys. <sup>(1)</sup>	(1)	(1)	(1)	(1)	(1)*
Tellico Telephone Company, Inc Tennessee d/b/a TDS Telecom <sup>(1)</sup>	(1)	(1)	(1)	(1)	(1)*
Chesnee Telephone Company, Inc. d/b/a Chesnee Communications	Х	X	Х	Х	Х
Coalfields Telephone Company	Х	Х	X	Х	
Skyline Telephone Membership Corp.	X	X	Х	Х	

\*Company offers High Capacity Term Discount Optional Rate Plan Replacement

(1) TDS Telecom Companies-Group A rates for four issuing carriers are pooled and listed under "TDS Telecom Companies-Group A" in Section 17.

Transmittal No. 255

Effective: January 1, 2024

(C)

## 7. <u>Special Access Service</u> (Cont'd)

- 7.1 <u>General</u> (Cont'd)
  - 7.1.1 <u>Channel Types</u> (Cont'd)

# B. Issuing Carrier Special Access Offerings (Cont'd)

Issuing Carrier	High Capacity DS1 §7.10	High Capacity DS3 §7.10	High Capacity DS1 DSL Access Connection §7.10.3(E),(F)	High Capacity DS3 DSL Access Connection §7.10.3(E),(F)	High Capacity Term Discounts §7.2.8
TruVista Communications Companies (1)	Х	Х	Х	Х	Х
Chester Telephone Company d/b/a TruVista Communications <sup>(1)</sup>	(1)	(1)	(1)	(1)	(1)
Lockhart Telephone Company d/b/a TruVista Communications <sup>(1)</sup>	(1)	(1)	(1)	(1)	(1)
Ridgeway Telephone Company d/b/a TruVista Communications <sup>(1)</sup>	(1)	(1)	(1)	(1)	(1)
Tri County Telephone Association, Inc.	Х	Х			Х
Livingston Telephone Company	Х	Х	X	Х	Х
TDS Telecom Companies-Group B <sup>(2)</sup>					
Arvig Telephone Company d/b/a TDS Telecom(2)	(2)	(2)	(2)	(2)	(2)
Badger Telecom, LLC d/b/a TDS Telecom(2)	(2)	(2)	(2)	(2)	(2)
Blue Ridge Telephone Company d/b/a TDS Telecom(2)	(2)	(2)	(2)	(2)	(2)
Bridge Water Telephone Company d/b/a TDS Telecom(2)	(2)	(2)	(2)	(2)	(2)
Central State Telephone Company, LLC d/b/a TDS Telecom(2)	(2)	(2)	(2)	(2)	(2)
Humphreys County Telephone Company-Concord d/b/a TDS Telecom(2)	(2)	(2)	(2)	(2)	(2)

(1) TruVista Communications Companies rates for three issuing carriers are pooled and listed under "TruVista Communications" in Section 17.

(2) TDS Telecom Companies-Group B Special Access rates for 15 issuing carriers are pooled and listed under "TDS Telecom Companies-Group B" in Section 17.

#### 7. <u>Special Access Service</u> (Cont'd)

- 7.1 <u>General</u> (Cont'd)
  - 7.1.1 <u>Channel Types</u> (Cont'd)

# B. Issuing Carrier Special Access Offerings (Cont'd)

Issuing Carrier	High Capacity DS1 §7.10	High Capacity DS3 §7.10	High Capacity DS1 DSL Access Connection §7.10.3(E),(F)	High Capacity DS3 DSL Access Connection §7.10.3(E),(F)	High Capacity Term Discounts §7.2.8
TDS Telecom Companies-Group B (Cont'd) <sup>(1)</sup>	(1)	(1)	(1)	(1)	(1)
Mid-Plains Telephone Company, LLC d/b/a TDS Telecom <sup>(1)</sup>	(1)	(1)	(1)	(1)	(1)
Mid-State Telephone Company d/b/a TDS Telecom <sup>(1)</sup>	(1)	(1)	(1)	(1)	(1)
Nelson-Ball Ground Telephone Company d/b/a TDS Telecom <sup>(1)</sup>	(1)	(1)	(1)	(1)	(1)
Quincy Telephone Company d/b/a TDS Telecom (FL) <sup>(1)</sup>	(1)	(1)	(1)	(1)	(1)
Quincy Telephone Company d/b/a TDS Telecom (GA) <sup>(1)</sup>	(1)	(1)	(1)	(1)	(1)
Stockbridge & Sherwood Telephone Company d/b/a TDS Telecom <sup>(1)</sup>	(1)	(1)	(1)	(1)	(1)
Strasburg Telephone Company d/b/a TDS Telecom <sup>(1)</sup>	(1)	(1)	(1)	(1)	(1)
Tellico Telephone Company, Inc. d/b/a TDS Telecom <sup>(1)</sup>	(1)	(1)	(1)	(1)	(1)
UTELCO, LLC d/b/a TDS Telecom <sup>(1)</sup>	(1)	(1)	(1)	(1)	(1)
Bixby Telephone Company	Х	Х	Х	Х	Х
Ellijay Telephone Company	Х	X	Х	Х	Х
Brindlee Mountain Telephone LLC	Х	X	Х	Х	Х
Otelco Telephone LLC	Х	X	Х	Х	X

(1) TDS Telecom Companies-Group B Special Access rates for 15 issuing carriers are pooled and listed under "TDS Telecom Companies-Group B" in Section 17.

#### 7. <u>Special Access Service</u> (Cont'd)

- 7.1 <u>General</u> (Cont'd)
  - 7.1.1 <u>Channel Types</u> (Cont'd)

# B. Issuing Carrier Special Access Offerings (Cont'd)

Issuing Carrier	High Capacity DS1 §7.10	High Capacity DS3 §7.10	High Capacity DS1 DSL Access Connection §7.10.3(E),(F)	High Capacity DS3 DSL Access Connection §7.10.3(E),(F)	High Capacity Term Discounts §7.2.8	
TDS Telecom Companies-Group C <sup>(1)</sup>						(N)
Butler Telephone Company, Inc. d/b/a TDS Telecom <sup>(1)</sup>	(1)	(1)	(1)	(1)	(1)	
Communications Corporation of Indiana d/b/a TDS Telecom <sup>(1)</sup>	(1)	(1)	(1)	(1)	(1)	
Kearsarge Telephone Company d/b/a TDS Telecom <sup>(1)</sup>	(1)	(1)	(1)	(1)	(1)	
MCTA, Inc. d/b/a TDS Telecom <sup>(1)</sup>	(1)	(1)	(1)	(1)	(1)	
Merrimack County Telephone Company d/b/a TDS Telecom <sup>(1)</sup>	(1)	(1)	(1)	(1)	(1)	
Peoples Telephone Company, Inc. d/b/a TDS Telecom <sup>(1)</sup>	(1)	(1)	(1)	(1)	(1)	
Somerset Telephone Company d/b/a TDS Telecom <sup>(1)</sup>	(1)	(1)	(1)	(1)	(1)	
Southwestern Telephone Company d/b/a TDS Telecom <sup>(1)</sup>	(1)	(1)	(1)	(1)	(1)	
Williston Telephone Company d/b/a TDS Telecom <sup>(1)</sup>	(1)	(1)	(1)	(1)	(1)	
TDS Telecom Companies-Group D <sup>(2)</sup>						
Amelia Telephone Corporation d/b/a TDS Telecom <sup>(2)</sup>	(2)	(2)	(2)	(2)	(2)	
Arizona Telephone Company d/b/a TDS Telecom <sup>(2)</sup>	(2)	(2)	(2)	(2)	(2)	
Delta County Tele-Comm, Inc. d/b/a TDS Telecom <sup>(2)</sup>	(2)	(2)	(2)	(2)	(2)	

(1) TDS Telecom Companies-Group C Special Access rates for 9 issuing carriers are pooled and listed under "TDS Telecom Companies-Group C" in Section 17.

(2) TDS Telecom Companies-Group D Special Access rates for 12 issuing carriers are pooled and listed under "TDS Telecom Companies-Group D" in Section 17.

Transmittal No. 190

 $(\mathbf{N})$ 

## 7. <u>Special Access Service</u> (Cont'd)

- 7.1 <u>General</u> (Cont'd)
  - 7.1.1 <u>Channel Types</u> (Cont'd)

# B. Issuing Carrier Special Access Offerings (Cont'd)

Issuing Carrier	High Capacity DS1 §7.10	High Capacity DS3 §7.10	High Capacity DS1 DSL Access Connection §7.10.3(E),(F)	High Capacity DS3 DSL Access Connection §7.10.3(E),(F)	High Capacity Term Discounts §7.2.8	
TDS Telecom Companies-Group D (Cont'd) <sup>(1)</sup>						(N)
Leslie County Telephone Company d/b/a TDS Telecom <sup>(1)</sup>	(1)	(1)	(1)	(1)	(1)	
Midway Telephone Company, LLC d/b/a TDS Telecom <sup>(1)</sup>	(1)	(1)	(1)	(1)	(1)	
Riverside Telecom, LLC, LLC d/b/a TDS Telecom <sup>(1)</sup>	(1)	(1)	(1)	(1)	(1)	
Tipton Telephone Company, Inc. d/b/a TDS Telecom <sup>(1)</sup>	(1)	(1)	(1)	(1)	(1)	
Tri-County Telephone Company, Inc. d/b/a TDS Telecom <sup>(1)</sup>	(1)	(1)	(1)	(1)	(1)	
Union Telephone Company d/b/a TDS Telecom <sup>(1)</sup>	(1)	(1)	(1)	(1)	(1)	
Virginia Telephone Company d/b/a TDS Telecom <sup>(1)</sup>	(1)	(1)	(1)	(1)	(1)	
Waunakee Telephone Company, LLC d/b/a TDS Telecom <sup>(1)</sup>	(1)	(1)	(1)	(1)	(1)	
Wilton Telephone Company, Inc. d/b/a TDS Telecom <sup>(1)</sup>	(1)	(1)	(1)	(1)	(1)	
Saco River Telephone LLC	Х	Х	Х	Х	Х	
Etex Telephone Cooperative, Inc.	Х	Х			Х	

(1) TDS Telecom Companies-Group D Special Access rates for 12 issuing carriers are pooled and listed under "TDS Telecom Companies-Group D" in Section 17.

(IN)

# 7. <u>Special Access Service</u> (Cont'd)

- 7.1 <u>General</u> (Cont'd)
  - 7.1.1 <u>Channel Types</u> (Cont'd)

# B. Issuing Carrier Special Access Offerings (Cont'd)

Issuing Carrier	High Capacity DS1 §7.10	High Capacity DS3 §7.10	High Capacity DS1 DSL Access Connection §7.10.3(E),(F)	High Capacity DS3 DSL Access Connection §7.10.3(E),(F)	High Capacity Term Discounts §7.2.8
Hancock Rural Telephone Corporation d/b/a NineStar Connect	X	X	Х	Х	Х
Piedmont Rural Telephone Cooperative, Inc.	X	X	X	Х	Х
Star Telephone Membership Corp.	X	X	X	Х	X
Winnebago Cooperative Telecom Association	Х	Х	Х	Х	Х
Winnebago Cooperative Telecom Association-LB	Х	Х			Х
Totah Communications, Inc.	X	X	X	Х	Х
Heartland Telecommunications of Iowa d/b/a	X	X			X
Premier Communications Arkwest Communications, Inc.	X	X	X	X	X
Blackfoot Telephone Cooperative, Inc. D/B/A Blackfoot Communications	X	X	X	X	X
Chazy & Westport Telephone Corporation	X	X	X	Х	Х
ComSouth Telecommunications, LLC	X	X	X	Х	Х
Cross Tel. Co.	X	X	X	Х	X

(C)

(T)

## ACCESS SERVICE

# 7. <u>Special Access Service</u> (Cont'd)

- 7.1 <u>General</u> (Cont'd)
  - 7.1.1 <u>Channel Types</u> (Cont'd)

# B. Issuing Carrier Special Access Offerings (Cont'd)

Issuing Carrier	High Capacity DS1 §7.10	High Capacity DS3 §7.10	High Capacity DS1 DSL Access Connection §7.10.3(E),(F)	High Capacity DS3 DSL Access Connection §7.10.3(E),(F)	High Capacity Term Discounts §7.2.8
Eastex Telephone Cooperative, Inc.	Х	Х	Х	Х	Х
Fremont Telcom Co. D/B/A Blackfoot Communications	Х	Х	Х	Х	Х
Grand River Mutual Telephone Company-IA	Х	Х	Х	Х	Х
Grand River Mutual Telephone Company-MO	Х	Х	Х	Х	Х
Highland Telephone Cooperative	Х	Х	Х	Х	Х
Industry Telephone Company	Х	Х	Х	Х	Х
Lumos Telephone of Botetourt, Inc.	Х	Х	Х	Х	Х
Mark Twain Rural Telephone Company	Х	Х	Х	Х	Х
Mid-Plains Rural Tel. Coop., Inc.	Х	Х	Х	Х	
Pineland Telephone Cooperative, Inc.	Х	Х	Х	Х	Х
Twin Lakes Telephone Cooperative Corp.	Х	Х	Х	Х	Х
Wilkes Telephone & Electric Company, Inc.	Х	Х	Х	Х	Х
Bruce Telephone Company, Inc.	Х	Х	Х	Х	Х
Chickamauga Telephone Corporation	Х	Х	Х	Х	Х
Fulton Telephone Company, Inc.	Х	Х	Х	Х	Х
Mound Bayou Telephone & Communications, Inc.	Х	X	Х	Х	Х
Knology Total Communications, Inc.	Х	Х	Х	Х	Х
Valley Telephone Co., LLC	Х	Х	Х	Х	Х

- Special Access Service (Cont'd) 7.
  - 7.1 General (Cont'd)
    - 7.1.1 Channel Types (Cont'd)

# B. Issuing Carrier Special Access Offerings (Cont'd)

Issuing Carrier	High Capacity DS1 §7.10	High Capacity DS3 §7.10	High Capacity DS1 DSL Access Connection §7.10.3(E),(F)	High Capacity DS3 DSL Access Connection §7.10.3(E),(F)	High Capacity Term Discounts §7.2.8	
Blountsville Telephone LLC	Х	X	Х	Х	Х	(N)
Granby Telephone LLC	X	Х	Х	Х	Х	
Hopper Telecommunications LLC	X	X	X	Х	Х	
Mid-Maine Telecom LLC	Х	Х	Х	Х	Х	
Otelco Mid-Missouri LLC	Х	X	Х	Х	Х	
Pine Tree Telephone LLC	X	X	Х	Х	Х	
Shoreham Telephone LLC	X	X	Х	Х	Х	
War Telephone LLC	X	X	Х	Х	Х	
Mutual Telephone Company	X	X	Х	Х	Х	
Northern Iowa Telephone Company	X	X	Х	Х	Х	
Webb-Dickens Telephone Corporation	X	X	Х	Х	Х	
Smithville Telephone Company, Inc.	X	X	Х	Х	Х	
Tri-County Telephone Company, Inc.	Х	Х	Х	Х	Х	(N)

- 7. Special Access Service (Cont'd)
  - 7.1 General (Cont'd)
    - Channel Types (Cont'd) 7.1.1

# B. Issuing Carrier Special Access Offerings (Cont'd)

Issuing Carrier	High Capacity DS1 §7.10	High Capacity DS3 §7.10	High Capacity DS1 DSL Access Connection §7.10.3(E),(F)	High Capacity DS3 DSL Access Connection §7.10.3(E),(F)	High Capacity Term Discounts §7.2.8	
TDS Telecom Companies-Group E <sup>(1)</sup>	Х	Х	Х	Х	Х	(N)
Communication Corporation of Michigan <sup>(1)</sup>	X	X	Х	Х	Х	
Deposit Telephone Company, Inc. <sup>(1)</sup>	X	X	Х	Х	Х	
Hampden Telephone Company <sup>(1)</sup>	X	X	Х	Х	Х	
Hartland and St. Albans Telephone Company <sup>(1)</sup>	X	Х	Х	Х	Х	
Hornitos Telephone Co. <sup>(1)</sup>	Х	X	Х	Х	Х	
Ludlow Telephone Company <sup>(1)</sup>	Х	X	Х	Х	Х	
McClellanville Telephone Company, Inc. <sup>(1)</sup>	Х	X	Х	Х	Х	
New Castle Telephone Company <sup>(1)</sup>	Х	X	Х	Х	Х	
Port Byron Telephone Company <sup>(1)</sup>	Х	X	Х	Х	Х	
Southeast Mississippi Telephone Company, Inc. <sup>(1)</sup>	X	X	Х	Х	Х	
St. Stephen Telephone Company <sup>(1)</sup>	X	X	Х	Х	Х	
Sugar Valley Telephone Company <sup>(1)</sup>	X	X	Х	Х	Х	
Vernon Telephone Company, Inc. <sup>(1)</sup>	Х	X	Х	Х	Х	
Warren Telephone Company <sup>(1)</sup>	Х	X	Х	Х	Х	
Winterhaven Telephone Company <sup>(1)</sup>	Х	Х	Х	Х	Х	

(1) TDS Telecom Companies-Group E rates for four issuing carriers are pooled and listed under "TDS Telecom Companies-Group E" in Section 17.

(N)

- 7. <u>Special Access Service</u> (Cont'd)
  - 7.1 <u>General</u> (Cont'd)
    - 7.1.1 <u>Channel Types</u> (Cont'd)

# B. Issuing Carrier Special Access Offerings (Cont'd)

Issuing Carrier	High Capacity DS1 §7.10	High Capacity DS3 §7.10	High Capacity DS1 DSL Access Connection §7.10.3(E),(F)	High Capacity DS3 DSL Access Connection §7.10.3(E),(F)	High Capacity Term Discounts §7.2.8	
TDS Telecom Companies-Group F <sup>(1)</sup>	X	Х	Х	Х	Х	(N)
Asotin Telephone Company (OR) <sup>(1)</sup>	X	X	Х	Х	Х	
Asotin Telephone Company (WA) <sup>(1)</sup>	X	Х	Х	Х	Х	
Calhoun City Telephone Company, Inc. <sup>(1)</sup>	Х	Х	Х	Х	Х	
Chatham Telephone Company <sup>(1)</sup>	X	Х	Х	Х	Х	
Communications Corporation of Southern Indiana <sup>(1)</sup>	X	Х	Х	Х	Х	
Dickeyville Telephone, LLC <sup>(1)</sup>	X	Х	Х	Х	Х	
EastCoast Telecom of Wisconsin, LLC <sup>(1)</sup>	Х	Х	Х	Х	Х	
Edwards Telephone Company, Inc. <sup>(1)</sup>	Х	Х	Х	Х	Х	
Home Telephone Company, Inc. <sup>(1)</sup>	Х	Х	Х	Х	Х	
Humphreys County Telephone Company <sup>(1)</sup>	Х	Х	Х	Х	Х	
Mid-America Telephone, Inc. <sup>(1)</sup>	Х	Х	Х	Х	Х	
Myrtle Telephone Company, Inc. <sup>(1)</sup>	Х	Х	Х	Х	Х	
Potlatch Telephone Company <sup>(1)</sup>	Х	Х	Х	Х	Х	
Shiawassee Telephone Company <sup>(1)</sup>	Х	Х	Х	Х	Х	
Tenney Telephone Company, LLC <sup>(1)</sup>	Х	Х	Х	Х	Х	
The Farmers Telephone Company, LLC <sup>(1)</sup>	X	Х	Х	Х	Х	
Wolverine Telephone Company <sup>(1)</sup>	X	Х	Х	Х	Х	

(1) TDS Telecom Companies-Group F rates for four issuing carriers are pooled and listed under "TDS Telecom Companies-Group F" in Section 17.

 $(\mathbf{N})$ 

- 7. <u>Special Access Service</u> (Cont'd)
  - 7.1 <u>General</u> (Cont'd)
    - 7.1.1 <u>Channel Types</u> (Cont'd)

# B. Issuing Carrier Special Access Offerings (Cont'd)

Issuing Carrier	High Capacity DS1 §7.10	High Capacity DS3 §7.10	High Capacity DS1 DSL Access Connection §7.10.3(E),(F)	High Capacity DS3 DSL Access Connection §7.10.3(E),(F)	High Capacity Term Discounts §7.2.8	
TDS Telecom Companies-Group G <sup>(1)</sup>	Х	Х	Х	Х	Х	(N)
Arcadia Telephone Company <sup>(1)</sup>	X	Х	Х	Х	Х	
Black Earth Telephone Company, LLC <sup>(1)</sup>	X	Х	Х	Х	Х	
Bonduel Telephone Company, LLC <sup>(1)</sup>	Х	Х	Х	Х	Х	
Burlington, Brighton and Wheatland Telephone Company <sup>(1)</sup>	X	Х	Х	Х	Х	
Camden Telephone Company, Inc. <sup>(1)</sup>	Х	Х	Х	Х	Х	
Cobbosseecontee Telephone Company <sup>(1)</sup>	Х	Х	Х	Х	Х	
Continental Telephone Company <sup>(1)</sup>	X	Х	Х	Х	Х	
Grantland Telecom, LLC <sup>(1)</sup>	X	Х	Х	Х	Х	
Happy Valley Telephone Company <sup>(1)</sup>	Х	Х	Х	Х	Х	
Island Telephone Company <sup>(1)</sup>	Х	Х	Х	Х	Х	
Lewis River Telephone Company, Inc. <sup>(1)</sup>	Х	Х	Х	Х	Х	
Lewisport Telephone Company <sup>(1)</sup>	X	Х	Х	Х	Х	
Little Miami Communications Corporation <sup>(1)</sup>	X	Х	Х	Х	Х	
Mahanoy and Mahantango Telephone Company <sup>(1)</sup>	X	Х	Х	Х	Х	
McDaniel Telephone Company <sup>(1)</sup>	X	Х	Х	Х	Х	

(1) TDS Telecom Companies-Group G rates for four issuing carriers are pooled and listed under "TDS Telecom Companies-Group G" in Section 17.

(N)

## 7. <u>Special Access Service</u> (Cont'd)

- 7.1 <u>General</u> (Cont'd)
  - 7.1.1 <u>Channel Types</u> (Cont'd)

#### B. Issuing Carrier Special Access Offerings (Cont'd)

Issuing Carrier	High Capacity DS1 §7.10	High Capacity DS3 §7.10	High Capacity DS1 DSL Access Connection §7.10.3(E),(F)	High Capacity DS3 DSL Access Connection §7.10.3(E),(F)	High Capacity Term Discounts §7.2.8
TDS Telecom Companies-Group G <sup>(1)</sup> (Cont'd)	X	Х	Х	Х	Х
Mosinee Telephone Company LLC <sup>(1)</sup>	Х	X	Х	Х	Х
Northfield Telephone Company <sup>(1)</sup>	X	X	Х	Х	Х
Oakwood Telephone Company <sup>(1)</sup>	X	X	Х	Х	Х
Vernon Telephone Company, Inc Oriskany Falls <sup>(1)</sup>	X	X	Х	Х	Х
Perkinsville Telephone Company, Inc. <sup>(1)</sup>	Х	Х	Х	Х	Х
Salem Telephone Company <sup>(1)</sup>	X	Х	Х	Х	Х
Scandinavia Telephone Company, LLC <sup>(1)</sup>	X	Х	Х	Х	Х
Southeast Telephone Co. of Wisconsin, LLC <sup>(1)</sup>	Х	Х	Х	Х	Х
The Home Telephone Company of Pittsboro, Inc. <sup>(1)</sup>	X	X	Х	Х	Х
The Island Telephone Company <sup>(1)</sup>	X	X	Х	Х	Х
The Merchant and Farmers Telephone Company <sup>(1)</sup>	X	X	Х	Х	Х
The State Long Distance Telephone Company, LLC <sup>(1)</sup>	X	X	Х	Х	Х
The West Penobscot Telephone and Telegraph Company <sup>(1)</sup>	X	X	Х	Х	Х
Township Telephone Company, Inc. <sup>(1)</sup>	X	X	Х	Х	Х
Winsted Telephone Company <sup>(1)</sup>	X	Х	Х	Х	Х

(1) TDS Telecom Companies-Group G rates for four issuing carriers are pooled and listed under "TDS Telecom Companies-Group G" in Section 17.

# 7. <u>Special Access Service</u> (Cont'd)

- 7.1 <u>General</u> (Cont'd)
  - 7.1.1 <u>Channel Types</u> (Cont'd)

B. Issuing Carrier Special Access Offerings (Cont'd)

Issuing Carrier	High Capacity DS1 §7.10	High Capacity DS3 §7.10	High Capacity DS1 DSL Access Connection §7.10.3(E),(F)	High Capacity DS3 DSL Access Connection §7.10.3(E),(F)	High Capacity Term Discounts §7.2.8
American Broadband Nebraska					
Arlington Telephone Company	Х	Х	Х	Х	Х
The Blair Telephone Company	X	Х	X	Х	Х
Eastern Nebraska Telephone Company	X	Х	X	Х	Х
Rock County Telephone Company	X	Х	X	Х	Х
Taylor Telephone Cooperative, Inc.	X	Х	X	Х	
TeleGuam Holdings, LLC	X	Х	X	Х	Х
Valley Telephone Cooperative, Inc.	X	Х	X	Х	Х
Matanuska Telecom Association, Inc.	X	Х	X	Х	Х
Clarity Telecom, LLC	X	Х	X	Х	
Inter-Community Telephone Company, L.L.C.	X	Х	X	Х	Х
PBT Telecom, Inc.	X	Х	X	Х	
Southwest Texas Telephone Company	X	Х	X	Х	Х
TEC Companies - Alabama					
National Telephone of Alabama, Inc.	X	Х	X	Х	Х
Roanoke Tel. Co., Inc.	X	Х	X	Х	Х
TEC Companies - Mississippi					
Bay Springs Telephone Company, Inc.	X	Х	Х	Х	Х
TEC Companies - Tennessee					
Crockett Tel. Co., Inc.	X	Х	Х	Х	Х
Peoples Telephone Company	X	Х	Х	Х	Х
West Tennessee Tel. Co., Inc.	X	X	X	Х	Х
West Carolina Rural Telephone Coop., Inc.	X	X	X	X	X
Seneca Telephone Company	X	X	X	Х	Х
Goodman Telephone Company	X	X	Х	Х	Х
Ozark Telephone Company	X	X	X	Х	Х

Transmittal No. 241

Issued: December 17, 2021

Effective: January 1, 2022

## 7. <u>Special Access Service</u> (Cont'd)

- 7.1 <u>General</u> (Cont'd)
  - 7.1.1 <u>Channel Types</u> (Cont'd)

# B. Issuing Carrier Special Access Offerings (Cont'd)

Issuing Carrier	High Capacity DS1 §7.10	High Capacity DS3 §7.10	High Capacity DS1 DSL Access Connection §7.10.3(E),(F)	High Capacity DS3 DSL Access Connection §7.10.3(E),(F)	High Capacity Term Discounts §7.2.8
American Broadband – Louisiana					
Cameron Telephone Company	X	X	X	Х	Х
Elizabeth Telephone Company	X	Х	X	Х	Х
American Broadband – Missouri					
KLM Telephone Company	X	Х	X	Х	Х
Holway Telephone Company	X	Х	X	Х	
ITS Telecommunication Systems, LLC	X	Х	X	Х	Х
Franklin Telephone Company	X	Х	X	Х	Х
BEK Communications Cooperative	X	Х	X	Х	Х
Hiawatha Telephone Company	X	Х	X	Х	Х
Ontonagon County Telephhone Company	X	X	X	Х	Х
Midway Telephone Company	X	X	X	Х	Х
Hospers Telephone Exchange, Inc.	X	Х	X	Х	Х
Poka Lambro Rural Telephone Cooperative, Inc.	Х	X	X	Х	Х
Le-Ru Telephone Company	X	X	X	Х	Х
Union Telephone Company (WY)	X				
Foothills Rural Telephone Coop. Corp., Inc.	X	X	X	X	Х
Union Springs Telephone Company	X	X	X	Х	Х
Community Telephone Company	X	X	Х	X	Х
Wilkes Telephone Membership Corporation	X	Х	X	Х	Х

## 7. <u>Special Access Service</u> (Cont'd)

7.1 <u>General</u> (Cont'd)

#### 7.1.1 <u>Channel Types</u> (Cont'd)

# B. Issuing Carrier Special Access Offerings (Cont'd)

Issuing Carrier	SOCS Rate Regs. I – CT Without Mileage Charges §7.11.3	SOCS Rate Regs. II - CT With Mileage Charges §7.11.4	SOCS STS1 §7.11	SOCS OC3 §7.11	SOCS OC12 §7.11
Bluffton Telephone Company, LLC	Х		Х	Х	Х
Citizens Tel. Co. d/b/a Comporium Com.					
Farmers Telephone Cooperative, Inc.	Х		Х	Х	Х
Fort Mill Tel. Co. d/b/a Comporium Com.	Х		Х	X	Х
Hargray Telephone Company, LLC	Х		Х	Х	Х
Horry Telephone Cooperative, Inc.	Х		Х	Х	Х
Knology of the Valley, Inc.					
Lancaster Tel. Co. d/b/a Comporium Com.	Х		Х	Х	Х
Comporium, Inc.	Х		Х	Х	Х
Smart City Telecom		Х	Х	X	Х
TDS Telecom Companies-Group A <sup>(1)</sup>	Х		Х	X	Х
Camden Tel. and Telegraph Co. <sup>(1)</sup>	(1)		(1)	(1)	(1)
Mt. Vernon Telephone Co. <sup>(1)</sup>	(1)		(1)	(1)	(1)
Oklahoma Com. Sys. <sup>(1)</sup>	(1)		(1)	(1)	(1)
Tellico Telephone Company, IncTennessee d/b/a TDS Telecom <sup>(1)</sup>	(1)		(1)	(1)	(1)
Chesnee Telephone Company, Inc. d/b/a Chesnee Communications	X		X	X	Х
Skyline Telephone Membership Corp.	Х		Х	X	Х
Gearheart Comm. Co., Inc. d/b/a Coalfields Tel Co.	X		X	X	Х

\* SOCS = Synchronous Optical Channel Service

(1) TDS Telecom Companies-Group A rates for four issuing carriers are pooled and listed under "TDS Telecom Companies-Group A" in Section 17.

(C)

## 7. <u>Special Access Service</u> (Cont'd)

#### 7.1 <u>General</u> (Cont'd)

## 7.1.1 <u>Channel Types</u> (Cont'd)

## B. Issuing Carrier Special Access Offerings (Cont'd)

Issuing Carrier	SOCS Rate Regs. I – CT Without Mileage Charges §7.11.3	SOCS Rate Regs. II - CT With Mileage Charges §7.11.4	SOCS STS1 §7.11	SOCS OC3 §7.11	SOCS OC12 §7.11
TruVista Communications Companies <sup>(1)</sup>	Х		Х	Х	Х
Chester Telephone Company d/b/a TruVista Communications <sup>(1)</sup>	(1)		(1)	(1)	(1)
Lockhart Telephone Company d/b/a TruVista Communication <sup>(1)</sup> s	(1)		(1)	(1)	(1)
Ridgeway Telephone Company d/b/a TruVista Communications <sup>(1)</sup>	(1)		(1)	(1)	(1)
Tri County Telephone Association, Inc.					
Livingston Telephone Company	Х		X	X	Х
TDS Telecom Companies-Group B <sup>(2)</sup>					
Arvig Telephone Company d/b/a TDS Telecom <sup>(2)</sup>	(2)		(2)	(2)	(2)
Badger Telecom, LLC d/b/a TDS Telecom <sup>(2)</sup>	(2)		(2)	(2)	(2)
Blue Ridge Telephone Company d/b/a TDS Telecom <sup>(2)</sup>	(2)		(2)	(2)	(2)
Bridge Water Telephone Company d/b/a TDS Telecom <sup>(2)</sup>	(2)		(2)	(2)	(2)
Central State Telephone Company, LLC d/b/a TDS Telecom <sup>(2)</sup>	(2)		(2)	(2)	(2)
Humphreys County Telephone Company- Concord d/b/a TDS Telecom <sup>(2)</sup>	(2)		(2)	(2)	(2)

(1) TruVista Communications Companies rates for three issuing carriers are pooled and listed under "TruVista Communications" in Section 17.

(2) TDS Telecom Companies-Group B Special Access rates for 15 issuing carriers are pooled and listed under "TDS Telecom Companies-Group B" in Section 17.

# 7. <u>Special Access Service</u> (Cont'd)

7.1 <u>General</u> (Cont'd)

# 7.1.1 <u>Channel Types</u> (Cont'd)

# B. Issuing Carrier Special Access Offerings (Cont'd)

Issuing Carrier	SOCS Rate Regs. I – CT Without Mileage Charges §7.11.3	SOCS Rate Regs. II - CT With Mileage Charges §7.11.4	SOCS STS1 §7.11	SOCS OC3 §7.11	SOCS OC12 §7.11
TDS Telecom Companies-Group B (Cont'd) <sup>(1)</sup>					
Mid-Plains Telephone Company, LLC d/b/a TDS Telecom <sup>(1)</sup>	(1)		(1)	(1)	(1)
Mid-State Telephone Company d/b/a TDS Telecom <sup>(1)</sup>	(1)		(1)	(1)	(1)
Nelson-Ball Ground Telephone Company d/b/a TDS Telecom <sup>(1)</sup>	(1)		(1)	(1)	(1)
Quincy Telephone Company d/b/a TDS Telecom (FL) <sup>(1)</sup>	(1)		(1)	(1)	(1)
Quincy Telephone Company d/b/a TDS Telecom (GA) <sup>(1)</sup>	(1)		(1)	(1)	(1)
Stockbridge & Sherwood Telephone Company d/b/a TDS Telecom <sup>(1)</sup>	(1)		(1)	(1)	(1)
Strasburg Telephone Company d/b/a TDS Telecom <sup>(1)</sup>	(1)		(1)	(1)	(1)
Tellico Telephone Company, Inc. d/b/a TDS Telecom <sup>(1)</sup>	(1)		(1)	(1)	(1)
UTELCO, LLC d/b/a TDS Telecom <sup>(1)</sup>	(1)		(1)	(1)	(1)
Bixby Telephone Company	Х		Х	X	Х
Ellijay Telephone Company	Х		X	X	Х

(1) TDS Telecom Companies-Group B Special Access rates for 15 issuing carriers are pooled and listed under "TDS Telecom Companies-Group B" in Section 17.

#### 7. <u>Special Access Service</u> (Cont'd)

- 7.1 <u>General</u> (Cont'd)
  - 7.1.1 <u>Channel Types</u> (Cont'd)

### B. Issuing Carrier Special Access Offerings (Cont'd)

Issuing Carrier	SOCS Rate Regs. I – CT Without Mileage Charges §7.11.3	SOCS Rate Regs. II - CT With Mileage Charges §7.11.4	SOCS STS1 §7.11	SOCS OC3 §7.11	SOCS OC12 §7.11
TDS Telecom Companies-Group C <sup>(1)</sup>					
Butler Telephone Company, Inc. d/b/a TDS Telecom <sup>(1)</sup>	(1)		(1)	(1)	(1)
Communications Corporation of Indiana d/b/a TDS Telecom <sup>(1)</sup>	(1)		(1)	(1)	(1)
Kearsarge Telephone Company d/b/a TDS Telecom <sup>(1)</sup>	(1)		(1)	(1)	(1)
MCTA, Inc. d/b/a TDS Telecom <sup>(1)</sup>	(1)		(1)	(1)	(1)
Merrimack County Telephone Company d/b/a TDS Telecom <sup>(1)</sup>	(1)		(1)	(1)	(1)
Peoples Telephone Company, Inc. d/b/a TDS Telecom <sup>(1)</sup>	(1)		(1)	(1)	(1)
Somerset Telephone Company d/b/a TDS Telecom <sup>(1)</sup>	(1)		(1)	(1)	(1)
Southwestern Telephone Company d/b/a TDS Telecom <sup>(1)</sup>	(1)		(1)	(1)	(1)
Williston Telephone Company d/b/a TDS Telecom <sup>(1)</sup>	(1)		(1)	(1)	(1)
TDS Telecom Companies-Group D <sup>(2)</sup>					
Amelia Telephone Corporation d/b/a TDS Telecom <sup>(2)</sup>	(2)		(2)	(2)	(2)
Arizona Telephone Company d/b/a TDS Telecom <sup>(2)</sup>	(2)		(2)	(2)	(2)
Delta County Tele-Comm, Inc. d/b/a TDS Telecom <sup>(2)</sup>	(2)		(2)	(2)	(2)

(1) TDS Telecom Companies-Group C Special Access rates for 9 issuing carriers are pooled and listed under "TDS Telecom Companies-Group C" in Section 17.

(2) TDS Telecom Companies-Group D Special Access rates for 12 issuing carriers are pooled and listed under "TDS Telecom Companies-Group D" in Section 17.

## 7. <u>Special Access Service</u> (Cont'd)

7.1 <u>General</u> (Cont'd)

## 7.1.1 <u>Channel Types</u> (Cont'd)

#### B. Issuing Carrier Special Access Offerings (Cont'd)

Issuing Carrier	SOCS Rate Regs. I – CT Without Mileage Charges §7.11.3	SOCS Rate Regs. II - CT With Mileage Charges §7.11.4	SOCS STS1 §7.11	SOCS OC3 §7.11	SOCS OC12 §7.11
TDS Telecom Companies-Group D (Cont'd) <sup>(1)</sup>					
Leslie County Telephone Company d/b/a TDS Telecom <sup>(1)</sup>	(1)		(1)	(1)	(1)
Midway Telephone Company, LLC d/b/a TDS Telecom <sup>(1)</sup>	(1)		(1)	(1)	(1)
Riverside Telecom, LLC, LLC d/b/a TDS Telecom <sup>(1)</sup>	(1)		(1)	(1)	(1)
Tipton Telephone Company, Inc. d/b/a TDS Telecom <sup>(1)</sup>	(1)		(1)	(1)	(1)
Tri-County Telephone Company, Inc. d/b/a TDS Telecom <sup>(1)</sup>	(1)		(1)	(1)	(1)
Union Telephone Company d/b/a TDS Telecom <sup>(1)</sup>	(1)		(1)	(1)	(1)
Virginia Telephone Company d/b/a TDS Telecom <sup>(1)</sup>	(1)		(1)	(1)	(1)
Waunakee Telephone Company, LLC d/b/a TDS Telecom <sup>(1)</sup>	(1)		(1)	(1)	(1)
Wilton Telephone Company, Inc. d/b/a TDS Telecom <sup>(1)</sup>	(1)		(1)	(1)	(1)

(D)

(1) TDS Telecom Companies-Group D Special Access rates for 12 issuing carriers are pooled and listed under "TDS Telecom Companies-Group D" in Section 17.

# 7. <u>Special Access Service</u> (Cont'd)

- 7.1 <u>General</u> (Cont'd)
  - 7.1.1 <u>Channel Types</u> (Cont'd)

# B. Issuing Carrier Special Access Offerings (Cont'd)

Issuing Carrier	SOCS Rate Regs. I – CT Without Mileage Charges §7.11.3	SOCS Rate Regs. II - CT With Mileage Charges §7.11.4	SOCS STS1 §7.11	SOCS OC3 §7.11	SOCS OC12 §7.11
Hancock Rural Telephone Corporation d/b/a NineStar Connect	X		X	X	X
Totah Communications, Inc.	X		X	X	X
Arkwest Communications, Inc.	X		X	X	X

# 7. <u>Special Access Service</u> (Cont'd)

- 7.1 <u>General</u> (Cont'd)
  - 7.1.1 <u>Channel Types</u> (Cont'd)

# B. Issuing Carrier Special Access Offerings (Cont'd)

Issuing Carrier	SOCS Rate Regs. I – CT Without Mileage Charges §7.11.3	SOCS Rate Regs. II - CT With Mileage Charges §7.11.4	SOCS STS1 §7.11	SOCS OC3 §7.11	SOCS OC12 §7.11
Eastex Telephone Cooperative, Inc.	Х		X	X	X
Highland Telephone Cooperative	X		X	X	X
Mark Twain Rural Telephone Company	X		X	X	X
Twin Lakes Telephone Cooperative Corp.	X		X	X	X
Knology Total Communications, Inc.					
Valley Telephone Co., LLC					

(D) (D)

# 7. <u>Special Access Service</u> (Cont'd)

- 7.1 <u>General</u> (Cont'd)
  - 7.1.1 <u>Channel Types</u> (Cont'd)

# B. Issuing Carrier Special Access Offerings (Cont'd)

Issuing Carrier	SOCS Rate Regs. I – CT Without Mileage Charges §7.11.3	SOCS Rate Regs. II - CT With Mileage Charges §7.11.4	SOCS STS1 §7.11	SOCS OC3 §7.11	SOCS OC12 §7.11	
						(D)
						(D)
						(D)
						(D)
						(D)
						(D)
						(D)
						(D)

- 7. <u>Special Access Service</u> (Cont'd)
  - 7.1 <u>General</u> (Cont'd)
    - 7.1.1 <u>Channel Types</u> (Cont'd)

# B. Issuing Carrier Special Access Offerings (Cont'd)

Issuing Carrier	SOCS Rate Regs. I – CT Without Mileage Charges §7.11.3	SOCS Rate Regs. II - CT With Mileage Charges §7.11.4	SOCS STS1 §7.11	SOCS OC3 §7.11	SOCS OC12 §7.11
TDS Telecom Companies-Group E <sup>(1)</sup>	X		X	X	Х
Communication Corporation of Michigan <sup>(1)</sup>	X		X	Х	Х
Deposit Telephone Company, Inc. <sup>(1)</sup>	X		X	X	Х
Hampden Telephone Company <sup>(1)</sup>	X		X	Х	Х
Hartland and St. Albans Telephone Company <sup>(1)</sup>	X		Х	X	Х
Hornitos Telephone Co. <sup>(1)</sup>	X		X	Х	Х
Ludlow Telephone Company <sup>(1)</sup>	Х		X	Х	Х
McClellanville Telephone Company, Inc. <sup>(1)</sup>	Х		X	Х	Х
New Castle Telephone Company <sup>(1)</sup>	X		X	Х	Х
Port Byron Telephone Company <sup>(1)</sup>	X		X	Х	Х
Southeast Mississippi Telephone Company, Inc. <sup>(1)</sup>	Х		Х	Х	Х
St. Stephen Telephone Company <sup>(1)</sup>	X		X	X	Х
Sugar Valley Telephone Company <sup>(1)</sup>	X		X	Х	Х
Vernon Telephone Company, Inc. <sup>(1)</sup>	X		X	Х	Х
Warren Telephone Company <sup>(1)</sup>	X		X	Х	Х
Winterhaven Telephone Company <sup>(1)</sup>	Х		X	Х	Х

(1) TDS Telecom Companies-Group E rates for four issuing carriers are pooled and listed under "TDS Telecom Companies-Group E" in Section 17.

Transmittal No. 208

(N)

- 7. <u>Special Access Service</u> (Cont'd)
  - 7.1 <u>General</u> (Cont'd)
    - 7.1.1 <u>Channel Types</u> (Cont'd)

# B. Issuing Carrier Special Access Offerings (Cont'd)

Issuing Carrier	SOCS Rate Regs. I – CT Without Mileage Charges §7.11.3	SOCS Rate Regs. II - CT With Mileage Charges §7.11.4	SOCS STS1 §7.11	SOCS OC3 §7.11	SOCS OC12 §7.11
TDS Telecom Companies-Group F <sup>(1)</sup>	Х		X	Х	Х
Asotin Telephone Company (OR) <sup>(1)</sup>	X		X	X	Х
Asotin Telephone Company (WA) <sup>(1)</sup>	X		X	Х	Х
Calhoun City Telephone Company, Inc. <sup>(1)</sup>	X		X	X	Х
Chatham Telephone Company <sup>(1)</sup>	X		X	X	Х
Communications Corporation of Southern Indiana <sup>(1)</sup>	X		Х	X	Х
Dickeyville Telephone, LLC <sup>(1)</sup>	X		X	X	Х
EastCoast Telecom of Wisconsin, LLC <sup>(1)</sup>	X		X	X	Х
Edwards Telephone Company, Inc. <sup>(1)</sup>	X		X	X	Х
Home Telephone Company, Inc. <sup>(1)</sup>	X		X	X	Х
Humphreys County Telephone Company <sup>(1)</sup>	X		X	X	Х
Mid-America Telephone, Inc. <sup>(1)</sup>	X		X	X	Х
Myrtle Telephone Company, Inc. <sup>(1)</sup>	X		X	X	Х
Potlatch Telephone Company <sup>(1)</sup>	X		X	X	Х
Shiawassee Telephone Company <sup>(1)</sup>	X		X	X	Х
Tenney Telephone Company, LLC <sup>(1)</sup>	X		X	X	Х
The Farmers Telephone Company, LLC <sup>(1)</sup>	X		X	X	Х
Wolverine Telephone Company <sup>(1)</sup>	X		X	X	Х

(1) TDS Telecom Companies-Group F rates for four issuing carriers are pooled and listed under "TDS Telecom Companies-Group F" in Section 17.

Transmittal No. 208

(N)

- 7. <u>Special Access Service</u> (Cont'd)
  - 7.1 <u>General</u> (Cont'd)
    - 7.1.1 <u>Channel Types</u> (Cont'd)

# B. Issuing Carrier Special Access Offerings (Cont'd)

Issuing Carrier	SOCS Rate Regs. I – CT Without Mileage Charges §7.11.3	SOCS Rate Regs. II - CT With Mileage Charges §7.11.4	SOCS STS1 §7.11	SOCS OC3 §7.11	SOCS OC12 §7.11
TDS Telecom Companies-Group G <sup>(1)</sup>	Х		Х	X	Х
Arcadia Telephone Company <sup>(1)</sup>	X		Х	X	Х
Black Earth Telephone Company, LLC <sup>(1)</sup>	Х		Х	Х	Х
Bonduel Telephone Company, LLC <sup>(1)</sup>	Х		X	X	Х
Burlington, Brighton and Wheatland Telephone Company <sup>(1)</sup>	Х		X	X	Х
Camden Telephone Company, Inc. <sup>(1)</sup>	Х		Х	Х	Х
Cobbosseecontee Telephone Company <sup>(1)</sup>	Х		Х	Х	Х
Continental Telephone Company <sup>(1)</sup>	Х		Х	Х	Х
Grantland Telecom, LLC <sup>(1)</sup>	Х		Х	Х	Х
Happy Valley Telephone Company <sup>(1)</sup>	Х		Х	Х	Х
Island Telephone Company <sup>(1)</sup>	Х		Х	Х	Х
Lewis River Telephone Company, Inc. <sup>(1)</sup>	Х		Х	Х	Х
Lewisport Telephone Company <sup>(1)</sup>	X		X	X	Х
Little Miami Communications Corporation <sup>(1)</sup>	Х		Х	Х	Х
Mahanoy and Mahantango Telephone Company <sup>(1)</sup>	Х		X	Х	Х
McDaniel Telephone Company <sup>(1)</sup>	Х		Х	Х	Х

(1) TDS Telecom Companies-Group G rates for four issuing carriers are pooled and listed under "TDS Telecom Companies-Group G" in Section 17.

(N)

(N)

# 7. <u>Special Access Service</u> (Cont'd)

7.1 <u>General</u> (Cont'd)

# 7.1.1 <u>Channel Types</u> (Cont'd)

# B. Issuing Carrier Special Access Offerings (Cont'd)

Issuing Carrier	SOCS Rate Regs. I – CT Without Mileage Charges §7.11.3	SOCS Rate Regs. II - CT With Mileage Charges §7.11.4	SOCS STS1 §7.11	SOCS OC3 §7.11	SOCS OC12 §7.11
TDS Telecom Companies-Group G <sup>(1)</sup> (Cont'd)	X		X	X	Х
Mosinee Telephone Company LLC <sup>(1)</sup>	X		X	X	Х
Northfield Telephone Company <sup>(1)</sup>	Х		X	X	Х
Oakwood Telephone Company <sup>(1)</sup>	Х		X	X	Х
Vernon Telephone Company, Inc Oriskany Falls <sup>(1)</sup>	Х		X	X	Х
Perkinsville Telephone Company, Inc. <sup>(1)</sup>	X		X	X	Х
Salem Telephone Company <sup>(1)</sup>	X		X	X	Х
Scandinavia Telephone Company, LLC <sup>(1)</sup>	Х		X	X	Х
Southeast Telephone Co. of Wisconsin, LLC <sup>(1)</sup>	Х		X	Х	Х
The Home Telephone Company of Pittsboro, Inc. <sup>(1)</sup>	Х		X	Х	Х
The Island Telephone Company <sup>(1)</sup>	X		X	X	Х
The Merchant and Farmers Telephone Company <sup>(1)</sup>	Х		X	Х	Х
The State Long Distance Telephone Company, LLC <sup>(1)</sup>	Х		X	Х	Х
The West Penobscot Telephone and Telegraph Company <sup>(1)</sup>	Х		X	Х	Х
Township Telephone Company, Inc. <sup>(1)</sup>	X		X	Х	Х
Winsted Telephone Company <sup>(1)</sup>	Х		X	Х	X

(1) TDS Telecom Companies-Group G rates for four issuing carriers are pooled and listed under "TDS Telecom Companies-Group G" in Section 17.

#### 7. <u>Special Access Service</u> (Cont'd)

7.1 <u>General</u> (Cont'd)

7.1.1 <u>Channel Types</u> (Cont'd)

B. <u>Issuing Carrier Special Access Offerings</u> (Cont'd)

B. Issuing Carrier Special Access Offerings (Cont d)								
Issuing Carrier	SOCS Rate Regs. I – CT Without Mileage Charges §7.11.3	SOCS Rate Regs. II - CT With Mileage Charges §7.11.4	SOCS STS1 §7.11	SOCS OC3 §7.11	SOCS OC12 §7.11			
American Broadband Nebraska								
Arlington Telephone Company	X		X	X	Х			
The Blair Telephone Company	Х		Х	Х	Х			
Eastern Nebraska Telephone Company	X		X	X	Х			
Rock County Telephone Company	X		X	X	X			
TeleGuam Holdings, LLC <sup>1</sup>	X		X	X	X			
Valley Telephone Cooperative, Inc.	X		X	X	X			
PBT Telecom, Inc.	X		X	X	X			
Southwest Texas Telephone Company	X		X	X	Х			
TEC Companies - Alabama								
National Telephone of Alabama, Inc.	X		X	X	Х			
Roanoke Tel. Co., Inc.	X		X	X	Х			
TEC Companies - Mississippi								
Bay Springs Telephone Company, Inc.	X		X	X	Х			
TEC Companies - Tennessee								
Crockett Tel. Co., Inc.	X		X	X	Х			
Peoples Telephone Company	X		X	X	X			
West Tennessee Tel. Co., Inc.	X		X	X	X			
Seneca Telephone Company	X		X	X	Х			
Goodman Telephone Company	X		X	X	X			
Ozark Telephone Company	X		X	X	Х			

<sup>1</sup> TeleGuam also offers OC48, OC192, and STM which are also subject to special rate plans.

Issued: June 16, 2022

Transmittal No. 244

Effective: July 1, 2022

(D) (D)

#### 7. <u>Special Access Service</u> (Cont'd)

7.1 <u>General</u> (Cont'd)

7.1.1 <u>Channel Types</u> (Cont'd)

## B. <u>Issuing Carrier Special Access Offerings</u> (Cont'd)

Issuing Carrier	SOCS Rate Regs. I – CT Without Mileage Charges §7.11.3	SOCS Rate Regs. II - CT With Mileage Charges §7.11.4	SOCS STS1 §7.11	SOCS OC3 §7.11	SOCS OC12 §7.11
American Broadband – Louisiana					
Cameron Telephone Company	X		X	X	Х
Elizabeth Telephone Company	X		X	X	Х
American Broadband – Missouri					
KLM Telephone Company	X		X	X	Х
Holway Telephone Company	X		X	X	Х
ITS Telecommunication Systems, LLC	X		Х	X	Х
Foothills Rural Telephone Coop. Corp., Inc.	X		X	X	X
Union Springs Telephone Company	X		X	X	X
Community Telephone Company	X		X	X	X
Wilkes Telephone Membership Corporation	X		X	X	Х

(C)

#### 7. Special Access Service (Cont'd)

- 7.1 General (Cont'd)
  - Channel Types (Cont'd) 7.1.1

# B. Issuing Carrier Special Access Offerings (Cont'd)

Issuing Carrier	SOCS Optional Rate Plan A 7.2.9.A	SOCS Optional Rate Plan B §7.2.9.B	SOCS* OC3 DSL Access Connection §7.11.3(E),(F)	SOCS OC12 DSL Access Connection §7.11.3(E),(F)
Bluffton Telephone Company, LLC	X			
Farmers Telephone Cooperative, Inc.	X			
Fort Mill Tel. Co. d/b/a Comporium Com.	X			
Hargray Telephone Company, LLC	Х			
Horry Telephone Cooperative, Inc.	Х			
Lancaster Tel. Co. d/b/a Comporium Com.	X			
Comporium, Inc.	X			
Smart City Telecom		Х		
TDS Telecom Companies - Group A <sup>(1)</sup>	X**		Х	
Camden Tel. and Telegraph Co. <sup>(1)</sup>	(1)**		(1)	
Mt. Vernon Telephone Co. <sup>(1)</sup>	(1)**		(1)	
Oklahoma Com. Sys. <sup>(1)</sup>	(1)**		(1)	
Tellico Telephone Company, Inc Tennessee d/b/a TDS Telecom <sup>(1)</sup>	(1)**		(1)	
Chesnee Telephone Company, Inc. d/b/a Chesnee Communications			Х	
Skyline Telephone Membership Corp.			Х	
Gearheart Comm. Co., Inc. d/b/a Coalfields Tel Co.			Х	

(C)

\* SOCS = Synchronous Optical Channel Service

\*\* Company offers SOCS Optional Rate Plan Replacements

(1) TDS Telecom Companies –Group A rates for four issuing carriers are pooled and listed under "TDS Telecom Companies-Group A" in Section 17.

## 7. <u>Special Access Service</u> (Cont'd)

- 7.1 <u>General</u> (Cont'd)
  - 7.1.1 <u>Channel Types</u> (Cont'd)

#### B. Issuing Carrier Special Access Offerings (Cont'd)

Issuing Carrier	SOCS Optional Rate Plan A 7.2.9.A	SOCS Optional Rate Plan B §7.2.9.B	SOCS* OC3 DSL Access Connection §7.11.3(E),(F)	SOCS OC12 DSL Access Connection §7.11.3(E),(F)
TruVista Communications Companies <sup>(1)</sup>	Х		Х	
Chester Telephone Company d/b/a TruVista Communications <sup>(1)</sup>	(1)		(1)	
Lockhart Telephone Company d/b/a TruVista Communications <sup>(1)</sup>	(1)		(1)	
Ridgeway Telephone Company d/b/a TruVista Communications <sup>(1)</sup>	(1)		(1)	
Tri County Telephone Association, Inc.				
Livingston Telephone Company	Х	Х		
TDS Telecom Companies-Group B <sup>(2)</sup>				
Arvig Telephone Company d/b/a TDS Telecom <sup>(2)</sup>	(2)		(2)	
Badger Telecom, LLC d/b/a TDS Telecom <sup>(2)</sup>	(2)		(2)	
Blue Ridge Telephone Company d/b/a TDS Telecom <sup>(2)</sup>	(2)		(2)	
Bridge Water Telephone Company d/b/a TDS Telecom <sup>(2)</sup>	(2)		(2)	
Central State Telephone Company, LLC d/b/a TDS Telecom <sup>(2)</sup>	(2)		(2)	
Humphreys County Telephone Company-Concord d/b/a TDS Telecom <sup>(2)</sup>	(2)		(2)	

(1) TruVista Communications Companies rates for three issuing carriers are pooled and listed under "TruVista Communications" in Section 17.

(2) TDS Telecom Companies-Group B Special Access rates for 15 issuing carriers are pooled and listed under "TDS Telecom Companies-Group B" in Section 17.

# 7. <u>Special Access Service</u> (Cont'd)

- 7.1 <u>General</u> (Cont'd)
  - 7.1.1 <u>Channel Types</u> (Cont'd)

## B. Issuing Carrier Special Access Offerings (Cont'd)

Issuing Carrier	SOCS Optional Rate Plan A 7.2.9.A	SOCS Optional Rate Plan B §7.2.9.B	SOCS* OC3 DSL Access Connection §7.11.3(E),(F)	SOCS OC12 DSL Access Connection §7.11.3(E),(F)
TDS Telecom Companies-Group B (Cont'd) <sup>(1)</sup>				
Mid-Plains Telephone Company, LLC d/b/a TDS Telecom <sup>(1)</sup>	(1)		(1)	
Mid-State Telephone Company d/b/a TDS Telecom <sup>(1)</sup>	(1)		(1)	
Nelson-Ball Ground Telephone Company d/b/a TDS Telecom <sup>(1)</sup>	(1)		(1)	
Quincy Telephone Company d/b/a TDS Telecom (FL) <sup>(1)</sup>	(1)		(1)	
Quincy Telephone Company d/b/a TDS Telecom (GA) <sup>(1)</sup>	(1)		(1)	
Stockbridge & Sherwood Telephone Company d/b/a TDS Telecom <sup>(1)</sup>	(1)		(1)	
Strasburg Telephone Company d/b/a TDS Telecom <sup>(1)</sup>	(1)		(1)	
Tellico Telephone Company, Inc. d/b/a TDS Telecom <sup>(1)</sup>	(1)		(1)	
UTELCO, LLC d/b/a TDS Telecom <sup>(1)</sup>	(1)		(1)	
Bixby Telephone Company			Х	
Ellijay Telephone Company			Х	

(D)

(D)

(1) TDS Telecom Companies-Group B Special Access rates for 15 issuing carriers are pooled and listed under "TDS Telecom Companies-Group B" in Section 17.

#### 7. <u>Special Access Service</u> (Cont'd)

- 7.1 <u>General</u> (Cont'd)
  - 7.1.1 <u>Channel Types</u> (Cont'd)

### B. Issuing Carrier Special Access Offerings (Cont'd)

Issuing Carrier	SOCS Optional Rate Plan A 7.2.9.A	SOCS Optional Rate Plan B §7.2.9.B	SOCS* OC3 DSL Access Connection §7.11.3(E),(F)	SOCS OC12 DSL Access Connection §7.11.3(E),(F)
TDS Telecom Companies-Group C <sup>(1)</sup>				(1
Butler Telephone Company, Inc. d/b/a TDS Telecom <sup>(1)</sup>	(1)		(1)	
Communications Corporation of Indiana d/b/a TDS Telecom <sup>(1)</sup>	(1)		(1)	
Kearsarge Telephone Company d/b/a TDS Telecom <sup>(1)</sup>	(1)		(1)	
MCTA, Inc. d/b/a TDS Telecom <sup>(1)</sup>	(1)		(1)	
Merrimack County Telephone Company d/b/a TDS Telecom <sup>(1)</sup>	(1)		(1)	
Peoples Telephone Company, Inc. d/b/a TDS Telecom <sup>(1)</sup>	(1)		(1)	
Somerset Telephone Company d/b/a TDS Telecom <sup>(1)</sup>	(1)		(1)	
Southwestern Telephone Company d/b/a TDS Telecom <sup>(1)</sup>	(1)		(1)	
Williston Telephone Company d/b/a TDS Telecom <sup>(1)</sup>	(1)		(1)	
TDS Telecom Companies-Group D <sup>(2)</sup>				
Amelia Telephone Corporation d/b/a TDS Telecom <sup>(2)</sup>	(2)		(2)	
Arizona Telephone Company d/b/a TDS Telecom <sup>(2)</sup>	(2)		(2)	
Delta County Tele-Comm, Inc. d/b/a TDS Telecom <sup>(2)</sup>	(2)		(2)	

(1) TDS Telecom Companies-Group C Special Access rates for 9 issuing carriers are pooled and listed under "TDS Telecom Companies-Group C" in Section 17.

(2) TDS Telecom Companies-Group D Special Access rates for 12 issuing carriers are pooled and listed under "TDS Telecom Companies-Group D" in Section 17.

Transmittal No. 190

(N)

## 7. <u>Special Access Service</u> (Cont'd)

- 7.1 <u>General</u> (Cont'd)
  - 7.1.1 <u>Channel Types</u> (Cont'd)

# B. Issuing Carrier Special Access Offerings (Cont'd)

Issuing Carrier	SOCS Optional Rate Plan A 7.2.9.A	SOCS Optional Rate Plan B §7.2.9.B	SOCS* OC3 DSL Access Connection §7.11.3(E),(F)	SOCS OC12 DSL Access Connection §7.11.3(E),(F)
TDS Telecom Companies-Group D (Cont'd) <sup>(1)</sup>				
Leslie County Telephone Company d/b/a TDS Telecom <sup>(1)</sup>	(1)		(1)	
Midway Telephone Company, LLC d/b/a TDS Telecom <sup>(1)</sup>	(1)		(1)	
Riverside Telecom, LLC, LLC d/b/a TDS Telecom <sup>(1)</sup>	(1)		(1)	
Tipton Telephone Company, Inc. d/b/a TDS Telecom <sup>(1)</sup>	(1)		(1)	
Tri-County Telephone Company, Inc. d/b/a TDS Telecom <sup>(1)</sup>	(1)		(1)	
Union Telephone Company d/b/a TDS Telecom <sup>(1)</sup>	(1)		(1)	
Virginia Telephone Company d/b/a TDS Telecom <sup>(1)</sup>	(1)		(1)	
Waunakee Telephone Company, LLC d/b/a TDS Telecom <sup>(1)</sup>	(1)		(1)	
Wilton Telephone Company, Inc. d/b/a TDS Telecom <sup>(1)</sup>	(1)		(1)	

(D)

(1) TDS Telecom Companies-Group D Special Access rates for 12 issuing carriers are pooled and listed under "TDS Telecom Companies-Group D" in Section 17.

## 7. <u>Special Access Service</u> (Cont'd)

- 7.1 <u>General</u> (Cont'd)
  - 7.1.1 <u>Channel Types</u> (Cont'd)

# B. Issuing Carrier Special Access Offerings (Cont'd)

Issuing Carrier	SOCS Optional Rate Plan A 7.2.9.A	SOCS Optional Rate Plan B §7.2.9.B	SOCS OC3 DSL Access Connection §7.11.3(E),(F)	SOCS OC12 DSL Access Connection §7.11.3(E),(F)	
Hancock Rural Telephone Corporation d/b/a NineStar Connect	Х		Х		
					(D)
Totah Communications, Inc.	Х		Х		
Arkwest Communications, Inc.	X		X		

- 7. <u>Special Access Service</u> (Cont'd)
  - 7.1 <u>General</u> (Cont'd)
    - 7.1.1 <u>Channel Types</u> (Cont'd)
      - B. Issuing Carrier Special Access Offerings (Cont'd)

Issuing Carrier	SOCS Optional Rate Plan A 7.2.9.A	SOCS Optional Rate Plan B §7.2.9.B	SOCS OC3 DSL Access Connection §7.11.3(E),(F)	SOCS OC12 DSL Access Connection §7.11.3(E),(F)
Eastex Telephone Cooperative, Inc.	X		Х	
Highland Telephone Cooperative	X		X	
Mark Twain Rural Telephone Company	X		Х	
	X		X	
Twin Lakes Telephone Cooperative Corp.			Λ	
Knology Total Communications, Inc.				
Valley Telephone Co., LLC				

(D)

(D)

(D)

(D)

- 7. <u>Special Access Service</u> (Cont'd)
  - 7.1 <u>General</u> (Cont'd)
    - 7.1.1 <u>Channel Types</u> (Cont'd)

# B. Issuing Carrier Special Access Offerings (Cont'd)

Issuing Carrier	SOCS Optional Rate Plan A 7.2.9.A	SOCS Optional Rate Plan B §7.2.9.B	SOCS OC3 DSL Access Connection §7.11.3(E),(F)	SOCS OC12 DSL Access Connection §7.11.3(E),(F)	
					(D) (D)
					(D) (D)
					(D) (D)
					(D (D

# 7. <u>Special Access Service</u> (Cont'd)

- 7.1 <u>General</u> (Cont'd)
  - 7.1.1 <u>Channel Types</u> (Cont'd)

# B. Issuing Carrier Special Access Offerings (Cont'd)

Issuing Carrier	SOCS Optional Rate Plan A 7.2.9.A	SOCS Optional Rate Plan B §7.2.9.B	SOCS OC3 DSL Access Connection §7.11.3(E),(F)	SOCS OC12 DSL Access Connection §7.11.3(E),(F)
TDS Telecom Companies-Group E <sup>(1)</sup>	Х		Х	
Communication Corporation of Michigan <sup>(1)</sup>	Х		Х	
Deposit Telephone Company, Inc. <sup>(1)</sup>	X		Х	
Hampden Telephone Company <sup>(1)</sup>	X		Х	
Hartland and St. Albans Telephone Company <sup>(1)</sup>	X		Х	
Hornitos Telephone Co. <sup>(1)</sup>	Х		X	
Ludlow Telephone Company <sup>(1)</sup>	Х		Х	
McClellanville Telephone Company, Inc. <sup>(1)</sup>	Х		Х	
New Castle Telephone Company <sup>(1)</sup>	X		Х	
Port Byron Telephone Company <sup>(1)</sup>	Х		Х	
Southeast Mississippi Telephone Company, Inc. <sup>(1)</sup>	X		Х	
St. Stephen Telephone Company <sup>(1)</sup>	X		Х	
Sugar Valley Telephone Company <sup>(1)</sup>	X		Х	
Vernon Telephone Company, Inc. <sup>(1)</sup>	X		Х	
Warren Telephone Company <sup>(1)</sup>	X		Х	
Winterhaven Telephone Company <sup>(1)</sup>	X		Х	

(1) TDS Telecom Companies-Group E rates for four issuing carriers are pooled and listed under "TDS Telecom Companies-Group E" in Section 17.

(N)

# 7. <u>Special Access Service</u> (Cont'd)

7.1 <u>General</u> (Cont'd)

# 7.1.1 <u>Channel Types</u> (Cont'd)

# B. Issuing Carrier Special Access Offerings (Cont'd)

Issuing Carrier	SOCS Optional Rate Plan A 7.2.9.A	SOCS Optional Rate Plan B §7.2.9.B	SOCS OC3 DSL Access Connection §7.11.3(E),(F)	SOCS OC12 DSL Access Connection §7.11.3(E),(F)	
TDS Telecom Companies-Group F <sup>(1)</sup>	X		Х		(N
Asotin Telephone Company (OR) <sup>(1)</sup>	Х		X		
Asotin Telephone Company (WA) <sup>(1)</sup>	X		Х		
Calhoun City Telephone Company, Inc. <sup>(1)</sup>	X		Х		
Chatham Telephone Company <sup>(1)</sup>	X		Х		
Communications Corporation of Southern Indiana <sup>(1)</sup>	X		Х		
Dickeyville Telephone, LLC <sup>(1)</sup>	X		Х		
EastCoast Telecom of Wisconsin, LLC <sup>(1)</sup>	Х		Х		
Edwards Telephone Company, Inc. <sup>(1)</sup>	Х		Х		
Home Telephone Company, Inc. <sup>(1)</sup>	X		Х		
Humphreys County Telephone Company <sup>(1)</sup>	Х		Х		
Mid-America Telephone, Inc. <sup>(1)</sup>	Х		Х		
Myrtle Telephone Company, Inc. <sup>(1)</sup>	Х		Х		
Potlatch Telephone Company <sup>(1)</sup>	Х		Х		
Shiawassee Telephone Company <sup>(1)</sup>	Х		Х		
Tenney Telephone Company, LLC <sup>(1)</sup>	Х		Х		
The Farmers Telephone Company, LLC <sup>(1)</sup>	Х		Х		
Wolverine Telephone Company <sup>(1)</sup>	X		Х		

(1) TDS Telecom Companies-Group F rates for four issuing carriers are pooled and listed under "TDS Telecom Companies-Group F" in Section 17.

(N)

# 7. <u>Special Access Service</u> (Cont'd)

7.1 <u>General</u> (Cont'd)

# 7.1.1 <u>Channel Types</u> (Cont'd)

# B. Issuing Carrier Special Access Offerings (Cont'd)

Issuing Carrier	SOCS Optional Rate Plan A 7.2.9.A	SOCS Optional Rate Plan B §7.2.9.B	SOCS OC3 DSL Access Connection §7.11.3(E),(F)	SOCS OC12 DSL Access Connection §7.11.3(E),(F)	
TDS Telecom Companies-Group G <sup>(1)</sup>	X		X		(N)
Arcadia Telephone Company <sup>(1)</sup>	X		X		
Black Earth Telephone Company, LLC <sup>(1)</sup>	X		X		
Bonduel Telephone Company, LLC <sup>(1)</sup>	Х		Х		
Burlington, Brighton and Wheatland Telephone Company <sup>(1)</sup>	X		X		
Camden Telephone Company, Inc. <sup>(1)</sup>	Х		Х		
Cobbosseecontee Telephone Company <sup>(1)</sup>	Х		Х		
Continental Telephone Company <sup>(1)</sup>	Х		X		
Grantland Telecom, LLC <sup>(1)</sup>	X		X		
Happy Valley Telephone Company <sup>(1)</sup>	X		X		
Island Telephone Company <sup>(1)</sup>	Х		X		
Lewis River Telephone Company, Inc. <sup>(1)</sup>	Х		X		
Lewisport Telephone Company <sup>(1)</sup>	X		X		
Little Miami Communications Corporation <sup>(1)</sup>	X		Х		
Mahanoy and Mahantango Telephone Company <sup>(1)</sup>	X		Х		
McDaniel Telephone Company <sup>(1)</sup>	Х		Х		

(1) TDS Telecom Companies-Group G rates for four issuing carriers are pooled and listed under "TDS Telecom Companies-Group G" in Section 17.

Transmittal No. 208

(N)

## 7. <u>Special Access Service</u> (Cont'd)

# 7.1 <u>General</u> (Cont'd)

## 7.1.1 <u>Channel Types</u> (Cont'd)

# B. Issuing Carrier Special Access Offerings (Cont'd)

Issuing Carrier	SOCS Optional Rate Plan A 7.2.9.A	SOCS Optional Rate Plan B §7.2.9.B	SOCS OC3 DSL Access Connection §7.11.3(E),(F)	SOCS OC12 DSL Access Connection §7.11.3(E),(F)
TDS Telecom Companies-Group G <sup>(1)</sup> (Cont'd)	X		Х	
Mosinee Telephone Company LLC <sup>(1)</sup>	Х		Х	
Northfield Telephone Company <sup>(1)</sup>	Х		Х	
Oakwood Telephone Company <sup>(1)</sup>	Х		Х	
Vernon Telephone Company, Inc Oriskany Falls <sup>(1)</sup>	X		Х	
Perkinsville Telephone Company, Inc. <sup>(1)</sup>	X		Х	
Salem Telephone Company <sup>(1)</sup>	X		Х	
Scandinavia Telephone Company, LLC <sup>(1)</sup>	X		Х	
Southeast Telephone Co. of Wisconsin, LLC <sup>(1)</sup>	Х		Х	
The Home Telephone Company of Pittsboro, Inc. <sup>(1)</sup>	Х		Х	
The Island Telephone Company <sup>(1)</sup>	Х		Х	
The Merchant and Farmers Telephone Company <sup>(1)</sup>	Х		Х	
The State Long Distance Telephone Company, LLC <sup>(1)</sup>	X		Х	
The West Penobscot Telephone and Telegraph Company <sup>(1)</sup>	X		Х	
Township Telephone Company, Inc. <sup>(1)</sup>	X		Х	
Winsted Telephone Company <sup>(1)</sup>	Х		Х	

(1) TDS Telecom Companies-Group G rates for four issuing carriers are pooled and listed under "TDS Telecom Companies-Group G" in Section 17.

Transmittal No. 214

(T)

# 7. <u>Special Access Service</u> (Cont'd)

- 7.1 <u>General</u> (Cont'd)
  - 7.1.1 Channel Types (Cont'd)

B. Issuing Carrier Special Access Offerings (Cont'd)

Issuing Carrier	SOCS Optional Rate Plan A 7.2.9.A	SOCS Optional Rate Plan B §7.2.9.B	SOCS OC3 DSL Access Connection §7.11.3(E),(F)	SOCS OC12 DSL Access Connection §7.11.3(E),(F)
American Broadband Nebraska				
Arlington Telephone Company	X		X	
The Blair Telephone Company	X		X	
Eastern Nebraska Telephone Company	X		X	
Rock County Telephone Company	X		X	
TeleGuam Holdings, LLC	X		X	
Valley Telephone Cooperative, Inc.	X		X	
PBT Telecom, Inc.			X	
Southwest Texas Telephone Company	X		Х	
TEC Companies - Alabama				
National Telephone of Alabama, Inc.	X		X	
Roanoke Tel. Co., Inc.	X		X	
TEC Companies - Mississippi				
Bay Springs Telephone Company, Inc.	X		X	
TEC Companies - Tennessee				
Crockett Tel. Co., Inc.	X		Х	
Peoples Telephone Company	X		X	
West Tennessee Tel. Co., Inc.	X		X	
Seneca Telephone Company	X		X	
Goodman Telephone Company	X		X	
Ozark Telephone Company	X		Х	

# 7. <u>Special Access Service</u> (Cont'd)

- 7.1 <u>General</u> (Cont'd)
  - 7.1.1 Channel Types (Cont'd)

B. Issuing Carrier Special Access Offerings (Cont'd)

Issuing Carrier	SOCS Optional Rate Plan A 7.2.9.A	SOCS Optional Rate Plan B §7.2.9.B	SOCS OC3 DSL Access Connection §7.11.3(E),(F)	SOCS OC12 DSL Access Connection §7.11.3(E),(F)
American Broadband – Louisiana				
Cameron Telephone Company	X		Х	
Elizabeth Telephone Company	X		Х	
American Broadband – Missouri				
KLM Telephone Company	X		Х	
Holway Telephone Company	X		Х	
ITS Telecommunication Systems, LLC	X		Х	
Foothills Rural Telephone Coop. Corp., Inc.	X		Х	
Union Springs Telephone Company	X		Х	
Community Telephone Company	X		Х	
Wilkes Telephone Membership Corporation	X		Х	

(C)

## 7. <u>Special Access Service</u> (Cont'd)

- 7.1 <u>General</u> (Cont'd)
  - 7.1.1 <u>Channel Types</u> (Cont'd)
    - B. Issuing Carrier Special Access Offerings (Cont'd)

Issuing Carrier	Digital Access Cross Connect Service (DACCS) §7.12
Fort Mill Tel. Co. d/b/a Comporium Com.	X
Lancaster Tel. Co. d/b/a Comporium Com.	X
Comporium, Inc.	X

(T)

## 7. <u>Special Access Service</u> (Cont'd)

- 7.1 <u>General</u> (Cont'd)
  - 7.1.2 <u>Service Descriptions</u>

For the purposes of ordering, there are seven categories of Special Access Service. These are:

	Service Designator Codes	
Metallic	MT	
Telegraph Grade Voice	TG VG	
Program Audio	AP	
Video Digital Data	TV DA	
High Capacity	DA DS	(T)
Synchronous Optical	OC	(N)

Each service consists of a basic channel to which a technical specifications package (customized or predefined), channel interface(s) and, when desired, optional features and functions are added to construct the service desired by the customer. Technical specifications packages are described in Section 15. following, optional features and functions are described in this section. Channel interfaces are described in 15.2 following.

Customized technical specifications packages will be provided where technically feasible. If the Telephone Company determines that the requested parameter specifications are not compatible, the customer will be advised and given the opportunity to change the order.

When a customized channel is ordered the customer will be notified whether Additional Engineering Charges apply. In such cases, the customer will be advised and given the opportunity to change the order.

- 7. <u>Special Access Service</u> (Cont'd)
  - 7.1 <u>General</u> (Cont'd)
    - 7.1.2 <u>Service Descriptions</u> (Cont'd)

The channel descriptions provided in 7.4 through 7.11 following, specify the characteristics of the basic channel and indicate whether the channel is provided between customer designated premises, between a customer designated premises and a Telephone Company hub where bridging or multiplexing functions are performed, between hubs, or between a customer designated premises and a WATS Serving Office, between a customer designated premises and a DSL Access Service Connection Point, between a customer designated premises and a wire center equipped with a Public Packet Data Network Service, between a Telephone Company serving wire center equipped with Asynchronous Transfer Mode Cell Relay Access Service (ATM-CRS) and another telephone company ATM-equipped serving wire center, between a Telephone Company serving wire center equipped with Frame Relay Access Service (FRAS) and another telephone company serving wire center equipped with a frame relay switch that is located in a non-adjacent serving territory or between a Telephone Company serving wire center equipped with Ethernet Transport Service (ETS) and another telephone company Ethernet-equipped serving wire center that is located in a non-adjacent serving territory.

- (A) Information pertaining to the technical specifications packages indicates the transmission parameters that are available with each package. This information is displayed in matrices set forth in 15.2 following.
- (B) Channel interfaces at each Point of Termination on a two-point service may be symmetrical or asymmetrical. On a multipoint service they may also be symmetrical or asymmetrical, but communications can only be provided between compatible channel interfaces. Only certain channel interfaces are compatible. These are set forth in 15.2 following, in a combination format.

Material on this page previously appeared on page 7-4. Material previously appearing on this page now appears on page 7-5.1.

Transmittal No. 129

(M)(C) (N)

(N)

(M)

- 7. <u>Special Access Service</u> (Cont'd)
  - 7.1 <u>General</u> (Cont'd)
    - 7.1.2 <u>Service Descriptions</u> (Cont'd)
      - (C) Only certain channel interface combinations are available with the predefined technical specifications packages. These are delineated in the Technical References set forth in (F) following. When a customized channel is requested, all channel interface combinations available with the specified type of service are available with the customized channel.
      - (D) The optional features and functions available with each type of Special Access Service are described in this section. The optional features and functions information also indicates with which technical specifications packages they are available. Such information is displayed in matrices set forth in 15.2 following with the optional feature or function listed down the left side and the technical specifications package listed across the top.

(M)

(M)

Material on this page previously appeared on page 7-5.

## 7. <u>Special Access Service</u> (Cont'd)

- 7.1 <u>General</u> (Cont'd)
  - 7.1.2 <u>Service Descriptions</u> (Cont'd)
    - (E) The Telephone Company will maintain services installed prior to April 1, 1985, at their existing transmission specifications provided such performance specifications do not exceed the standards listed in this provision. Those services exceeding the standards listed will be maintained at the performance levels specified in this tariff.
    - (F) All services installed after April 1, 1985 will conform to the transmission specifications standards contained in this tariff or in the following Technical References for each category of service:

Metallic Telegraph Grade Voice Grade	TR-NPL-000336 TR-NPL-000336 TR-NWT-000335 PUB 41004	
Program Audio	(MDP-326-584) Table 4 GR-337-CORE and associated Addendum	
Video Digital Data	GR-338-CORE TR-NWT-000341 and associated Addendum	
For 2.4, 4.8, 9.6 & 56.0 Kpbs For 19.2 Kpbs For 64.0 Kpbs High Capacity	Pub 62310 (MDP-326-726) INC Bulletin CB-INC-100 PUB 62310 (MDP-326-726) GR-342-CORE GR-54-CORE	
Synchronous Optical For OC3, OC3c, OC12, OC48 and OC192	GR-253-CORE GR-1374-CORE ANSI T1.105 ANSI T1.102	(C) (C) (C)
Synchronous Digital Hierarchy For STM1, STM3, STM16, and STM64	ITU G.707 ITU G.957	(N) (N) (N)

(C)

(M)

## ACCESS SERVICE

- 7. <u>Special Access Service</u> (Cont'd)
  - 7.1 <u>General</u> (Cont'd)
    - 7.1.3 Service Configurations

There are three types of service configurations over which Special Access Services are provided: two-point service, multipoint service and Synchronous Optical Channel Service (M)(C)

(A) <u>Two-Point Service</u>

A two-point service connects two customer designated premises, either on a directly connected basis or through a hub where multiplexing functions are performed, or a customer designated premises and a wire center equipped with a Public Packet Data Network Services, or a customer designated premises and a WATS Serving Office (WSO).

Applicable rate elements are:

- Channel Terminations
  - Channel Mileage (as applicable)
- Optional Features and Functions (when applicable)

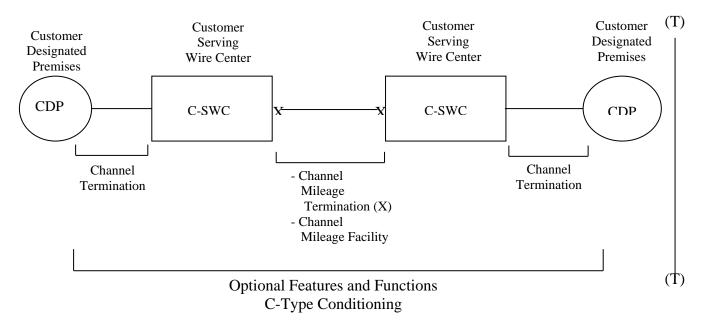
Certain material currently found on this page formerly appeared on 1st Revised Page 7-6.

## 7. <u>Special Access Service</u> (Cont'd)

- 7.1 <u>General</u> (Cont'd)
  - 7.1.3 <u>Service Configurations</u> (Cont'd)
    - (A) <u>Two-Point Service</u> (Cont'd)

A Special Access Surcharge, as set forth in 7.3 following, may be applicable.

The following diagram depicts a two-point Voice Grade service connecting two Customer Designated Premises (CDP). The service is provided with C-Type conditioning.



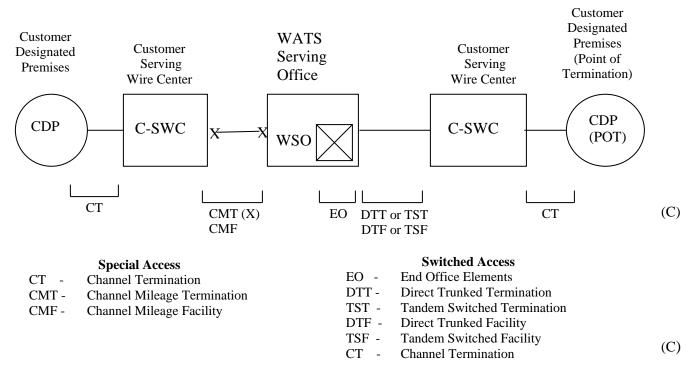
Applicable rate elements are:

- Channel Terminations (applicable one (1) per CDP)
  - Channel Mileage
    - . 2 Channel Mileage Terminations plus
    - . 1 section, Channel Mileage Facility per mile
  - C-Type Conditioning Optional Feature

## 7. <u>Special Access Service</u> (Cont'd)

- 7.1 <u>General</u> (Cont'd)
  - 7.1.3 <u>Service Configurations</u> (Cont'd)
    - (A) <u>Two-Point Service</u> (Cont'd)

The following diagram depicts a two-point Voice Grade service connecting a customer designated premises to a WATS serving office.



Applicable rate elements for Special Access are:

- Channel Termination
- Channel Mileage
  - . 2 Channel Mileage Terminations plus
  - . 1 section, Channel Mileage Facility per mile
  - Special Access Surcharge\*

\* May not apply if exemption certification is provided.

- 7. <u>Special Access Service</u> (Cont'd)
  - 7.1 <u>General</u> (Cont'd)
    - 7.1.3 <u>Service Configurations</u> (Cont'd)
      - (B) <u>Multipoint Service</u>

Multipoint service connects three or more customer designated premises through one or more Telephone Company hubs. Only certain types of Special Access Service are provided as multipoint service. These are so designated in the descriptions for the appropriate channel.

The channel between hubs (i.e., bridging locations) on a multipoint service is a mid-link. There is no limitation on the number of mid-links available with a multipoint service. However, when more than three mid-links in tandem are provided the quality of the overall service may be degraded.

Multipoint service utilizing a customized technical specifications package, as set forth in 7.1.2 preceding and 15.2 following, will be provided when technically possible. If the Telephone Company determines that the requested characteristics for a multipoint service are not compatible, the customer will be advised and given the opportunity to change the order.

When ordering, the customer will specify the desired bridging hub(s). NATIONAL EXCHANGE CARRIER ASSOCIATION TARIFF F.C.C. NO. 4 identifies serving wire centers, hub locations and the type of bridging functions available.

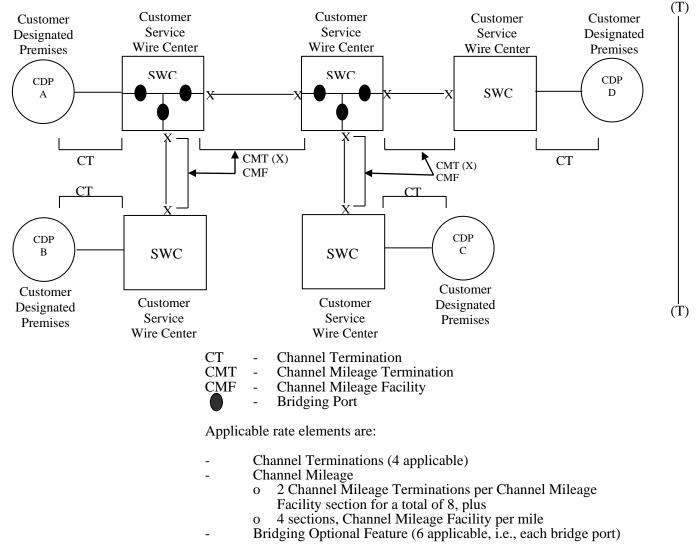
Applicable Rate Elements are:

- Channel Terminations (one per customer designated premises)
- Channel Mileage (as applicable between the serving wire center for each customer designated premises and the hub and between hubs).
- Bridging
- Additional Optional Features and Functions (when applicable).
- (x) Filed under authority of Special Permission No. 93-598 of the Federal Communications Commission.

- 7. Special Access Service (Cont'd)
  - 7.1 <u>General</u> (Cont'd)
    - 7.1.3 <u>Service Configurations</u> (Cont'd)
      - (B) <u>Multipoint Service</u> (Cont'd)

The Special Access Surcharge, as set forth in 7.3 following, may be applicable.

Example: Voice Grade multipoint service connecting four customer designated premises (CDP) via two customer specified bridging hubs.



(N)

(N)

#### ACCESS SERVICE

- 7. Special Access Service (Cont'd)
  - 7.1 <u>General</u> (Cont'd)
    - 7.1.3 <u>Service Configurations</u> (Cont'd)
      - (C) <u>Synchronous Optical Channel Service</u>

A Synchronous Optical Channel Service connects two customer designated premises, or a customer designated premises and a DSL Access Service Connection Point, or a customer designated premises and a wire center equipped for Add/Drop Multiplexing, or a customer designated premises and a wire center equipped with an Asynchronous Transfer Mode Cell Relay Access Service, or a customer designated premises and a wire center equipped with an Ethernet Transport Service. The connection is provided via a high speed optical carrier communications path delivering an optical handoff.

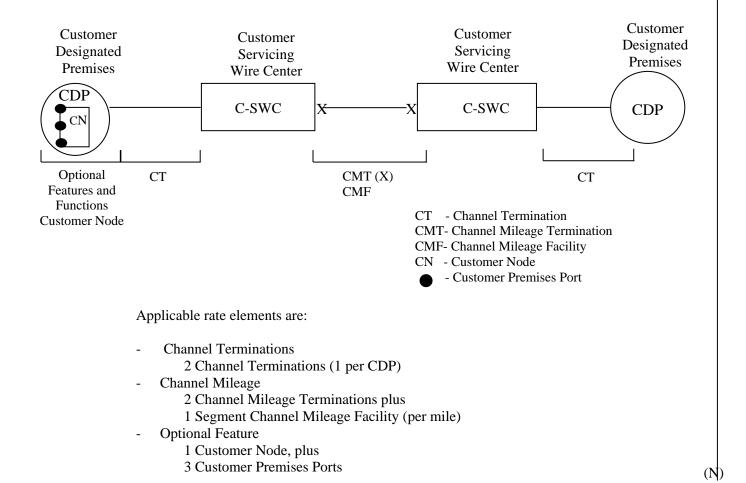
Applicable rate elements are:

- Channel Terminations
- Channel Mileage (where applicable)
- Optional Features and Functions

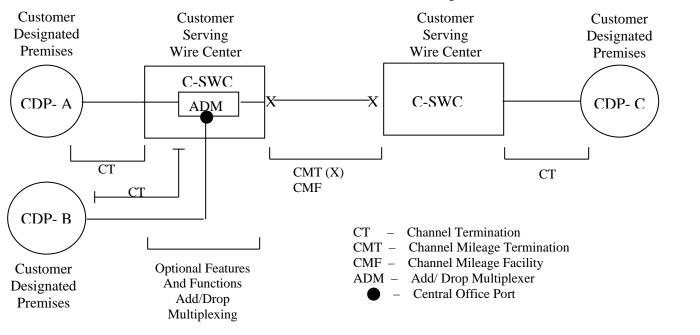
(N)

#### ACCESS SERVICE

- 7. Sp<u>ecial Access Service</u> (Cont'd)
  - 7.1 <u>General</u> (Cont'd)
    - 7.1.3 <u>Service Configurations</u> (Cont'd)
      - (C) <u>Synchronous Optical Channel Service</u> (Cont'd)
        - (1) The following diagram depicts a synchronous optical channel service connecting two Customer Designated Premises (CDP). The Optional Feature and Function of a Customer Node was ordered at one CDP.



- 7. Special Access Service (Cont'd)
  - 7.1 <u>General</u> (Cont'd)
    - 7.1.3 <u>Service Configurations</u> (Cont'd)
      - (C) <u>Synchronous Optical Channel Service</u> (Cont'd)
        - (2) The following diagram depicts a Synchronous Optical Channel Service connecting three Customer Designated Premises. CDP-A and CDP-B are connected using an Add/Drop Multiplexer. At the Add/Drop Multiplexer, the customer may drop off lower speed special access services. Rates and charges are as set forth in 17.3.8 and 17.3.11 following.



Applicable rate elements are:

- Channel Terminations (applicable one (1) per CDP)
- Channel Mileage
  - Channel Mileage Termination (2 applicable)
  - 1 Section, Channel Mileage Facility per mile
  - Add/Drop Multiplexing Optional Feature
  - (1 Central Office Port applicable, i.e., each port)

(Ń)

(N)

- 7. <u>Special Access Service</u> (Cont'd)
  - 7.1 <u>General</u> (Cont'd)
    - 7.1.4 Alternate Use

Alternate Use occurs when a service is arranged by the Telephone Company so that the customer can select different types of transmission at different times. A customer may use a service in any privately beneficial manner. However, where technical or engineering changes are required to effectuate an alternate use, the Telephone Company will make such special arrangements available on an individual case basis.

The arrangement required to transfer the service from one operation to the other (i.e., the transfer relay and control leads) will be rated and provided on an individual case basis and filed in Section 12. following, Specialized Service or Arrangements. The customer will pay the stated tariff rates for the Access Service rate elements for the service ordered [i.e., Channel Terminations, Channel Mileage (as applicable) and Optional Features and Functions (if any)].

7.1.5 Special Facilities Routing

A customer may request that the facilities used to provide Special Access Service be specially routed. The regulations, rates and charges for Special Facilities Routing (i.e., Avoidance, Diversity and Cable-Only) are set forth in Section 11. following.

7.1.6 Design Layout Report

At the request of the customer, the Telephone Company will provide to the customer the make-up of the facilities and services provided under this tariff as Special Access Service to aid the customer in designing its overall service. This information will be provided in the form of a Design Layout Report. The Design Layout Report will be provided to the customer at no charge, and will be reissued or updated whenever these facilities are materially changed.

#### 7. <u>Special Access Service</u> (Cont'd)

- 7.1 <u>General</u> (Cont'd)
  - 7.1.7 Acceptance Testing

At no additional charge, the Telephone Company will, at the customer's request, cooperatively test the following at the time of installation:

- (A) For Voice Grade analog services, the acceptance test will include tests for loss, 3-tone slope, DC continuity, operational signaling, C-notched noise, and C-message noise when these parameters are applicable and specified in the order of service. Additionally, for Voice Grade services, a balance (improved loss) test will be made if the customer has ordered the improved loss optional feature.
- (B) For other analog services (i.e., Metallic, Telegraph, Program Audio, and Video) and for digital services (i.e., Digital Data and High Capacity), acceptance tests will include tests applicable to the service as specified by the customer in the order for service.

In addition to the above tests, Additional Cooperative Acceptance Testing for Voice Grade service to test other parameters, as described in 13.3.1(B) following, is available at the customer's request. All test results will be made available to the customer upon request.

#### 7.1.8 Ordering Options and Conditions

Special Access Service is ordered under the Access Order provisions set forth in Section 5 preceding. Also included in that section are other charges which may be associated with ordering Special Access Service (e.g., Service Date Change Charges, Cancellation Charges, etc.).

#### 7.1.9 <u>Service Provisioning</u>

Special Access Service is provisioned over existing Telephone Company facilities. Special Access Service will be provided subject to the availability and limitations of the Telephone Company wire centers and cable and wire facilities. Where new construction, including installation of cable and wire facilities is required to provide a Special Access Service requested by the customer, the Company may, at its option, undertake such new construction and make a Special Construction Tariff filing for regulations, rates, charges and liabilities applicable to the new construction that apply in addition to all regulations, rates and charges set forth in this tariff. (N)

(N)

#### 7. <u>Special Access Service</u> (Cont'd)

#### 7.2 <u>Rate Regulations</u>

This section contains the specific regulations governing the rates and charges that apply for Special Access.

#### 7.2.1 <u>Rate Categories</u>

There are three basic rate categories which apply to Special Access Service:

- Channel Terminations (described in 7.2.1(A) following)
- Channel Mileage (described in 7.2.1(B) following)
  - Optional Features and Functions (described in 7.2.1(C) following).
- (A) <u>Channel Termination</u>

The Channel Termination rate category recovers the costs associated with the communications path between a customer designated premises and the serving wire center of that premises. Included as part of the Channel Termination is a standard channel interface arrangement which defines the technical characteristics associated with the type of facilities to which the access service is to be connected at the Point of Termination (POT) and the type of signaling capability, if any. The signaling capability is provided as an optional feature as set forth in (C) following. For Synchronous Optical Channel Service the high speed optical (C) communications path is between the Optical Line Termination (OLT) at the customer designated premises and the serving wire center of that (Ċ) premises. One Channel Termination charge applies per customer designated premises at which the channel is terminated. This charge will apply even if the customer designated premises and the serving wire center are collocated in a Telephone Company building, except as provided for below.

Certain material formerly found on this page now appears on 4th Revised Page 7-13.1

(C)

(C)

(C)

# ACCESS SERVICE

#### 7. <u>Special Access Service</u> (Cont'd)

7.2 <u>Rate Regulations</u> (Cont'd)

This section contains the specific regulations governing the rates and charges that apply for Special Access.

- 7.2.1 <u>Rate Categories</u> (Cont'd)
  - (A) <u>Channel Termination</u> (Cont'd)

For a Special Access Digital Data Service 56.0 or 64.0 Kbps Bit Rate or High Capacity Service Connecting a customer designated premises to a Frame Relay Access Service as described in Section 16.1, following, there will be a charge for only one Channel Termination.

For a 1.544 Mbps or 44.736 Mbps High Capacity Service or for an OC3, OC12, OC48 or OC192 Synchronous Optical Channel Service connecting a customer designated premises to an Asynchronous Transfer Mode Cell Relay Access Service as described in Section 16.2, following, there will be a charge for only one Channel Termination. For a 44.736 Mbps High Capacity Service or for an OC3, OC12, OC48 or OC192 Synchronous Optical Channel Service connecting a customer designated premises to an either an Ethernet Transport Service as described in Section 16.3, following, a Metro Ethernet Service (Metro Ethernet) as described in Section 16.5, following, or a Stand-Alone Broadband Network Transport Service as described in Section 16.8, there will be a charge for only one Channel Termination. For a 1.544 Mbps or 44.736 Mbps High Capacity Service or for an OC3/OC3c Synchronous Optical Channel Service connecting a customer designated premises to a DSL Access Service Connection Point as described in the respective Wireline Broadband Internet Access Transmission Services under either Section 8.1 (ADSL), Section 8.2 (SDSL), Section16.2 (ADSL), 16.3 (SDSL) or Section 16.6 (High Speed Internet Access Service) following, for interconnection with wireline broadband Internet access services provided by the Telephone Company under this tariff or for interconnection with a wireline broadband Internet transmission service provided on a non-tariffed, common carrier basis, there will be a charge for only one Channel Termination.

(M)

(M)

#### ACCESS SERVICE

- 7. <u>Special Access Service</u> (Cont'd)
  - 7.2 <u>Rate Regulations</u> (Cont'd)
    - 7.2.1 <u>Rate Categories</u> (Cont'd)
      - (A) <u>Channel Termination</u> (Cont'd)

For a Metallic Service connecting to a DSL Access Service Connection Point as described in the respective individual rate sections for Wireline Broadband Internet Access Transmission Services, following, for interconnection with Wireline Broadband Internet Access Transmission Services provided by the Telephone Company under this tariff or for interconnection with a wireline broadband Internet transmission service provided on a non-tariffed, common carrier basis, there will be a charge for two Channel Terminations for each DSL Access Service Connection function ordered.

For an OC3 or OC12 Synchronous Optical Channel Service connecting a customer designated premises to an Asynchronous Transfer Mode Cell Relay Access Service as described in Section 16.7, following, there will be a charge for only one channel termination. For a 1.544 Mbps or 44.736 Mbps High Capacity Service or for an OC3/OC3c Synchronous Optical Channel Service connecting a customer designated premises to a DSL Access Service Connection Point as described in Section 16, following, there will be a charge for only one Channel Termination. For a Metallic Service connecting to a DSL Access Service Connection Point as described in Section 16, following, there will be a charge for two Channel Terminations for each DSL Access Service Connection runction ordered.

Certain material currently found on this page formerly appeared on 3rd Revised Page 7-13.1.

- 7. <u>Special Access Service</u> (Cont'd)
  - 7.2 <u>Rate Regulations</u> (Cont'd)
    - 7.2.1 <u>Rate Categories</u> (Cont'd)
      - (B) <u>Channel Termination</u> (Cont'd)
        - (1) Synchronous Optical Channel Service Mileage-Based Channel Termination Alternative

The Telephone Companies listed below charge for Synchronous Optical Channel Service Channel Terminations based on mileagebased rates in lieu of a Fixed Channel Termination rate as normally charged by Telephone Companies for Synchronous Optical Channel Service under this Tariff.

Smart City Telecommunications LLC d/b/a Smart City Telecom

For the Telephone Companies listed above, Channel Termination systems include the transport common equipment and the first half mile of local channel facilities at rates specified in Section 17.3 following. Rates for additional lengths of local channel facilities are as specified in Section 17.3 following.

There are two channel termination rates for each Synchronous Optical Channel Service capacity.

- channel termination with an optical customer termination or an optical central office termination (under which configuration the channel termination fiber trunk between the customer designated premises and the central office are not channelized)
- channel terminations without both an optical customer termination or optical central office termination (under which configuration the channel termination fiber trunk between the customer designated premises and the central office is channelized

(M)

 $(\mathbf{M})$ 

Material currently found on this page formerly appeared on 3rd Revised Page 7-13.1.

- 7. <u>Special Access Service</u> (Cont'd)
  - 7.2 <u>Rate Regulations</u> (Cont'd)
    - 7.2.1 <u>Rate Categories</u> (Cont'd)
      - (B) <u>Channel Mileage</u>

The Channel Mileage rate category recovers the costs associated with the end office equipment and the transmission facilities between the serving wire centers associated with two customer designated premises, between a serving wire center associated with a customer designated premises and a Telephone Company hub or between two Telephone Company hubs, between a serving wire center associated with a customer designated premises and a wire center equipped for Add/Drop Multiplexing (ADM) or between two ADM equipped wire centers. Channel Mileage rates are made up of the Channel Mileage Facility rate and the Channel Mileage Termination rate.

(1) <u>Channel Mileage Facility</u>

The Channel Mileage Facility rate recovers the per mile cost for the transmission path which extends between the Telephone Company serving wire centers and/or hub(s), between the (T) Telephone Company serving wire center and another wire center equipped with a Public Packet Data Network Service, between  $(\mathbf{C})$ Telephone Company serving wire center guipped with ATM-CRS and another telephone company ATM-equipped serving wire center, between a Telephone Company serving wire enter equipped with FRAS and another telephone company serving wire center quipped with a frame relay switch that is located in a non-adjacent serving territory, or between a Telephone Company serving wire center equipped with ETS and another telephone company Ethernet-equipped serving wire center that is located in a non-adjacent serving territory. (C)

Material formerly found on this page now appears on Original Page 7-14.2.

Transmittal No. 129

(C) (C)

(C)

(C)

## ACCESS SERVICE

- 7. <u>Special Access Service</u> (Cont'd)
  - 7.2 <u>Rate Regulations</u> (Cont'd)
    - 7.2.1 <u>Rate Categories</u> (Cont'd)
      - (B) <u>Channel Mileage</u> (Cont'd)
        - (1) <u>Channel Mileage Facility</u> (Cont'd)

The Synchronous Optical Channel Service Channel Mileage Facility provides high speed transmission facilities between the Telephone Company serving wire centers, or between a Telephone Company serving wire center and another wire center equipped for Add/Drop Multiplexing (ADM), or between two ADM equipped wire centers, or between the Telephone Company serving wire center and another wire center equipped with Asynchronous Transfer Mode Cell Relay Access Service, or between the Telephone Company serving wire center and another ire center equipped with Ethernet Transport Service (ETS), or between a Telephone Company serving wire center equipped with TS and another telephone company Ethernetequipped serving wire center that s located in a non-adjacent serving territory.

- 7. <u>Special Access Service</u> (Cont'd)
  - 7.2 <u>Rate Regulations</u> (Cont'd)
    - 7.2.1 <u>Rate Categories</u> (Cont'd)
      - (B) <u>Channel Mileage</u> (Cont'd)
        - (2) <u>Channel Mileage Termination</u>

The Channel Mileage Termination rate recovers the cost for end office equipment associated with terminating the facility (i.e., basic circuit equipment and terminations at serving wire centers and hubs). The Channel Mileage Termination rate will apply at the serving wire center(s) for each customer designated premises and Telephone Company hub where the channel is terminated. If the Channel Mileage is between Telephone Company bridging hubs, the Channel Mileage Termination rate will apply per Telephone Company designated hub. If the Channel Mileage is between the serving wire center for a customer designated premises and a WATS Serving Office, the Channel Mileage Termination rate will apply at both the serving wire center associated with the customer designated premises and the WATS Serving Office.

If the Channel Mileage is between the serving wire center for a customer designated premises and another wire center equipped for Public Packet Data Network Service, the Channel Mileage Termination Rate will apply only at the serving wire center for the customer designated premises. If the Channel Mileage is between a Telephone Company serving wire center equipped with FRAS and another telephone company serving wire center equipped with a frame relay switch that is located in a nonadjacent serving territory, or between a Telephone Company serving wire center equipped with Asynchronous Transfer Mode Cell Relay Access Service (ATM-CRS) and another telephone company ATM-equipped serving wire center, or between a Telephone Company serving wire center equipped with ETS and another telephone company Ethernet-equipped serving wire center that is located in a non-adjacent serving territory, no Channel Mileage Termination Rate will apply.

Transmittal No. 159

(T)

## 7. <u>Special Access Service</u> (Cont'd)

- 7.2 <u>Rate Regulations</u> (Cont'd)
  - 7.2.1 <u>Rate Categories</u> (Cont'd)
    - (B) <u>Channel Mileage</u> (Cont'd)
      - (2) <u>Channel Mileage Termination</u> (Cont'd)

If the Channel Mileage for Synchronous Optical Channel Service is between the serving wire center for a customer designated premises and a wire center equipped for Add/Drop Multiplexing, the Channel Mileage Termination Rate will apply at both the serving wire center associated with the Customer Designated Premises and the wire center equipped for Add/Drop Multiplexing. If the Channel Mileage is between two wire centers equipped for Add/Drop Multiplexing, the Channel Mileage Termination rate will apply at both wire centers equipped for Add/Drop Multiplexing.

When the Channel Mileage Facility is zero (i.e., collocated<br/>serving wire centers), neither the Channel Mileage Facility rate<br/>nor the Channel Mileage Termination rate will apply.(C)(C)(C)

- 7. <u>Special Access Service</u> (Cont'd)
  - 7.2 <u>Rate Regulations</u> (Cont'd)
    - 7.2.1 Rate Categories (Cont'd)
      - (C) Optional Features and Functions

The Optional Features and Functions rate category recovers the costs associated with optional features and functions which may be added to a Special Access Service to improve its quality or utility to meet specific communications requirements. These are not necessarily identifiable with specific equipment, but rather represent the end result in terms of performance characteristics which may be obtained. These characteristics may be obtained by using various combinations of equipment. Although the equipment necessary to perform a specified function may be installed at various locations along the path of the service, they will be charged for as a single rate element.

Examples of Optional Features and Functions that are available include, but are not limited to, the following:

- Signaling Capability
- Hubbing Functions
- Conditioning
- Transfer Arrangements

Descriptions for each of the available Optional Features and Functions are set forth in 7.4 through 7.12 following.

A hub is a Telephone Company designated serving wire center at which bridging or multiplexing functions are performed. The bridging functions performed are to connect three or more customer designated premises in a multipoint arrangement. The multiplexing functions are to channelize analog or digital facilities to individual services requiring a lower capacity or bandwidth.

NATIONAL EXCHANGE CARRIER ASSOCIATION, INC. TARIFFF.C.C. NO. 4 identifies serving wire centers, hub locations, hub level (i.e., Hub, Terminus Hub, Intermediate Hub, or Super-Intermediate Hub) and the type of bridging or multiplexing functions available. Additionally, subtending wire centers are identified for Intermediate and Super-Intermediate Hubs.

(x) Filed under authority of Special Permission No. 93-598 of the Federal Communications Commission.

Transmittal No. 129

(T)

(x)

(x)

#### 7. <u>Special Access Service</u> (Cont'd)

#### 7.2 <u>Rate Regulations</u> (Cont'd)

7.2.2 Types of Rates and Charges

There are three types of rates and charges. These are monthly rates, daily rates and nonrecurring charges. The rates and charges are described as follows:

(A) Monthly Rates

Monthly rates are recurring rates that apply each month or fraction thereof that a Special Access Service is provided. For billing purposes, each month is considered to have 30 days.

(B) <u>Daily Rates</u>

Daily rates are recurring rates that apply to each 24 hour period or fraction thereof that a Program Audio or Video Special Access Service is provided for part-time use. For purposes of applying daily rates, the 24 hour period is not limited to a calendar day.

Part-time Video or Program Audio Service provided within a consecutive 30 day period will be charged the daily rate, not to exceed the monthly rate. For each day or partial day after a consecutive 30 day period of service, a charge equal to 1/30th of the monthly rate shall apply.

- 7. <u>Special Access Service</u> (Cont'd)
  - 7.2 <u>Rate Regulations</u> (Cont'd)
    - 7.2.2 Types of Rates and Charges (Cont'd)
      - (C) <u>Nonrecurring Charges</u>

Nonrecurring charges are one-time charges that apply for specific work activity (i.e., installation or change to an existing service). The types of nonrecurring charges that apply for Special Access Service are: installation of service, installation of optional features and functions, and service rearrangements. These charges are in addition to the Access Order Charge as specified in 17.4.1 following.

(1) <u>Installation of Service</u>

Nonrecurring charges apply to each service installed. The nonrecurring charges for the installation of service are set for each channel type as a nonrecurring charge for the Channel Termination.

(2) Installation of Optional Features and Functions

When optional features and functions are installed coincident with the initial installation of service, no separate nonrecurring charge is applicable. When optional features and functions are installed or changed subsequent to the installation of service, an Access Order Charge as specified in 17.4.1 following will apply per order.

- 7. <u>Special Access Service</u> (Cont'd)
  - 7.2 <u>Rate Regulations</u> (Cont'd)
    - 7.2.2 <u>Types of Rates and Charges</u> (Cont'd)
      - (C) <u>Nonrecurring Charges</u> (Cont'd)
        - (3) <u>Service Rearrangements</u>

Service rearrangements are changes to existing (installed) services which may be administrative only in nature, as set forth following, or that involve actual physical change to the service. Changes to pending orders are set forth in 5.4 preceding.

Changes in the physical location of the point of termination or customer designated premises are moves as set forth in 7.2.3 following.

Changes in the type of Service or Channel Termination which result in a change of the minimum period requirement will be treated as a discontinuance of the service and an installation of a new service.

Changes in ownership or transfer of responsibility from one customer to another will be treated as a discontinuance of the service and an installation of a new service. In the event the change in ownership or transfer of responsibility is as set forth in 2.1.2(A) preceding where there is no change in facilities or arrangements, the change will be treated as an administrative change.

- 7. <u>Special Access Service</u> (Cont'd)
  - 7.2 <u>Rate Regulations</u> (Cont'd)
    - 7.2.2 <u>Types of Rates and Charges</u> (Cont'd)
      - (C) <u>Nonrecurring Charges</u> (Cont'd)
        - (3) <u>Service Rearrangements</u> (Cont'd)

Administrative changes will be made without charge(s) to the customer. Administrative changes are as follows:

- Change of customer name;
- Change of customer or customer's end user premises address when the change of address is not a result of physical relocation of equipment;
- Change in billing data (name, address, or contact name or telephone number);
- Change of agency authorization;
- Change of customer circuit identification;
- Change of billing account number;
- Change of customer test line number;
- Change of customer or customer's end user contact name or telephone number; and
- · Change of jurisdiction.

All other service rearrangements will be charged as follows:

- If the change involves the addition of other customer designated premises to an existing service, the nonrecurring charge for the channel termination rate element will apply. The charge(s) will apply only for the location(s) that is being added. The charge(s) will be in addition to an Access Order Charge as set forth in 17.4.1 following.

Issued: July 16, 1993

- 7. <u>Special Access Service</u> (Cont'd)
  - 7.2 <u>Rate Regulations</u> (Cont'd)
    - 7.2.2 <u>Types of Rates and Charges</u> (Cont'd)
      - (C) <u>Nonrecurring Charges</u> (Cont'd)
        - (3) <u>Service Rearrangements</u> (Cont'd)
          - If the change involves the addition of an optional feature or function (with the exception of the addition of Clear Channel Capability to an existing service), or if the change involves changing the type of signaling on a Voice Grade service, and for all other changes the Access Order Charge as set forth in 17.4.1 following will apply.
          - When the Clear Channel Capability optional feature is installed on an existing facility, the addition will be treated as a discontinuance and start of service and all associated non-recurring charges will apply.

#### 7.2.3 <u>Moves</u>

A move involves a change in the physical location of one of the following:

- The Point of Termination at the customer's premises; or
- The customer's premises

The charges for the move are dependent on whether the move is to a new location within the same building or to a different building.

(A) <u>Moves Within the Same Building</u>

When the move is to a new location within the same building, the charge for the move will be an amount equal to one half of the nonrecurring (i.e., installation) charge for the service termination affected. There will be no change in the minimum period requirements. This charge is in addition to the Access Order Charge as specified in 17.4.1 following.

## 7. <u>Special Access Service</u> (Cont'd)

- 7.2 <u>Rate Regulations</u> (Cont'd)
  - 7.2.3 <u>Moves</u> (Cont'd)
    - (B) Moves To a Different Building

Moves to a different building will be treated as a discontinuance and start of service and all associated nonrecurring charges will apply. New minimum period requirements will be established for the new services. The customer will also remain responsible for satisfying all outstanding minimum period charges for the discontinued service.

### 7.2.4 Minimum Periods

Except for the issuing carrier noted in (A) following, the minimum service period (C) for all Special Access services except part-time tideo and Program Audio services and DS3 High Capacity Service and Synchronous Optical Channel Services is one month and the full monthly rate will apply to the first month. Adjustments for the quantities of services established or discontinued in any billing period beyond the minimum period are as set forth in 2.4.1(F) preceding. The minimum service period for part-time Video and program Audio services is a continuous 24-hour period, not limited to a calendar day. The minimum service period for DS3 High Capacity service and Synchronous Optical Channel Services is twelve months. The minimum service period will be waived for a High Capacity Service included in a Term Discount plan that is replaced with a qualifying High Capacity Service Optional Rate Plan Replacement as set forth in Section 7.2.8(A), following. The minimum service period will be waived for a Synchronous Optical Channel Service included in a Term Discount plan that is replaced with a qualifying SOCS Optional Rate Plan Replacement as set forth in Section 7.2.9(A), following.

(A)	Minimum Period Exception	(N)
	The minimum service period for DS1 High Capacity Service is 12 months for the following issuing carrier:	
	Union Telephone Company (WY)	(N)

(C)

(C)

(C)

(C)

(C)

# ACCESS SERVICE

- 7. <u>Special Access Service</u> (Cont'd)
  - 7.2 <u>Rate Regulations</u> (Cont'd)
    - 7.2.5 Mileage Measurement

The mileage to be used to determine the monthly rate for the Channel Mileage Facility is calculated on the airline distance between the locations involved, i.e.,

- the serving wire centers associated with two customer designated premises,
- a serving wire center associated with a customer designated premises and a Telephone Company hub,
- a serving wire center associated with a customer designated premises and a wire center equipped with a Public Packet Data Network Service,
- a serving wire center equipped with ATM-CRS and another telephone company ATM-equipped serving wire center,
- a serving wire center associated with a customer designated premises and a wire center equipped for Frame Relay Access Service,
- a serving wire center equipped with ETS and another telephone company Ethernet-equipped serving wire center that is located in a non-adjacent serving territory,
- a serving wire center associated with a customer designated premises and a DSL Access Service Connection Point or a High Speed Internet (HSI) Access Service Connection Point
- a serving wire center associated with a customer designated premises and (C) a wire center equipped for Add/Drop Multiplexing,
- two wire centers equipped for Add/Drop Multiplexing,
- two Telephone Company hubs,
- or between the serving wire center associated with a customer designated premises and a WATS Serving Office.

The serving wire center associated with a customer designated premises is the serving wire center from which this customer designated premises would normally obtain dial tone.

Mileage charges are shown with each channel type. To determine the rate to be billed, first compute the mileage using the V&H coordinates method, as set forth in the NATIONAL EXCHANGE CARRIER ASSOCIATION, INC. TARIFF F.C.C. NO. 4, then multiply the resulting number of miles times the Channel Mileage Facility per mile rate, and add the Channel Mileage Termination rate for each termination. When the calculation results in a fraction of a mile, always round up to the next whole mile before determining the mileage and applying the rates. When more than one Telephone Company is involved in the provision of service, billing will be accomplished as set forth in 2.4.7 preceding.

(C)

(Ċ)

(x)(x)

### ACCESS SERVICE

#### 7. <u>Special Access Service</u> (Cont'd)

- 7.2 <u>Rate Regulations</u> (Cont'd)
  - 7.2.5 <u>Mileage Measurement</u> (Cont'd)

When hubs are involved, mileage is computed and rates applied separately for each section of the Channel Mileage, i.e.,

- customer designated premises serving wire center to hub,
- hub to hub and/or
- hub to customer designated premises serving wire center.

However, when any service is routed through a hub for purposes other than customer specified bridging or multiplexing (e.g., the Telephone Company chooses to so route for test access purposes), rates will be applied only to the distance calculated between the serving wire centers associated with the customer designated premises.

See the service configuration example for multipoint service as set forth in 7.1.3(B) preceding.

When Add/Drop Multiplexing is offered in connection with Synchronous Optical Channel Service, mileage is computed and rates applied separately for each section of the Channel Mileage, i.e.,

- customer designated premises serving wire center to an Add/Drop Multiplexing (ADM) equipped wire center,
- ADM equipped wire center to ADM equipped wire center,
- ADM equipped wire center to a customer designated premises serving wire center.
- 7.2.6 Facility Hubs

A customer has the option of ordering Voice Grade service or High Capacity services (i.e., DS1, DS1C, DS2, DS3 or DS4) to a facility hub for channelizing to individual services requiring lower capacity facilities (e.g., Telegraph, Voice, Program Audio, etc.).

Different locations may be designated as hubs for different facility capacities, e.g., multiplexing from digital to digital may occur at one location while multiplexing from digital to analog may occur at a different location. When placing an Access Order the customer will specify the desired hub.

NATIONAL EXCHANGE CARRIER ASSOCIATION, INC. TARIFF F.C.C. NO. 4 identifies serving wire centers, hub locations, hub level (i.e., Hub, Terminus Hub, Intermediate Hub, or Super-Intermediate Hub) and the type of multiplexing functions available. Additionally, subtending wire centers are identified for Intermediate and Super- Intermediate Hubs.

(x) Filed under authority of Special Permission No. 93-598 of the Federal Communications Commission.

- 7. <u>Special Access Service</u> (Cont'd)
  - 7.2 <u>Rate Regulations</u> (Cont'd)
    - 7.2.6 Facility Hubs (Cont'd)

Some of the types of multiplexing available include the following:

- from higher to lower bit rate
- from higher to lower bandwidth
- from high capacity to voice frequency channels.

Point to point services may be provided on channels of these services to a hub. The transmission performance for the point to point service provided between customer designated premises will be that of the lower capacity or bit rate. For example, when a 1.544 Mbps channel is multiplexed to voice frequency channels, the transmission performance of the channelized services will be Voice Grade, not High Capacity.

The Telephone Company will commence billing the monthly rate for the service to the hub on the date specified by the customer on the Access Order. Individual channels utilizing these services may be installed coincident with the installation of the service to the hub or may be ordered and/or installed at a later date, at the option of the customer. Except as provided for in Section 7.2.1 preceding, the customer will be billed for a Voice Grade or a High Capacity Channel Termination, Channel Mileage (when applicable), and the multiplexer at the time the service is installed. Individual service rates (by service type) will apply for a Channel Termination and additional Channel Mileage (as required) for each channelized service. These will be billed to the customer as each individual service is installed.

Cascading multiplexing occurs when a High Capacity service is de-multiplexed to provide channels with a lesser capacity and one of the lesser capacity channels is further de-multiplexed. For example, a 6.312 Mbps High Capacity service is de-multiplexed to four DS1 channels and then one of the DS1 channels is further de- multiplexed to 24 individual Voice Grade channels.

(C)

(T)

## ACCESS SERVICE

- 7. <u>Special Access Service</u> (Cont'd)
  - 7.2 <u>Rate Regulations</u> (Cont'd)
    - 7.2.6 Facility Hubs (Cont'd)

When cascading multiplexing is performed, whether in the same or a different hub, a charge for the additional multiplexing unit also applies. When cascading multiplexing is performed at different hubbing locations, Channel Mileage charges also apply between the hubs.

The Telephone Company will designate hubs for Program Audio and Video Services. Full-time or part-time service may be provided between customer designated premises or between a customer designated premises and a hub and billed accordingly at the monthly rates set forth in 17.3.5 and 17.3.6 following for a Channel Termination, Channel Mileage and Optional Features and Functions, as applicable. When the service is ordered to a hub, the customer may order full-time or part-time Video and Program Audio services as needed between that hub and additional customer designated premises. The rate elements required to provide the part-time service (i.e., Channel Termination, Channel Mileage and Optional Features and Functions, as applicable) will be billed at daily rates for the duration of the service requested.

- 7. <u>Special Access Service</u> (Cont'd)
  - 7.2 <u>Rate Regulations</u> (Cont'd)
    - 7.2.7 Mixed Use

Mixed use refers to a rate application applicable only when the customer orders High Capacity or Synchronous Optical Channel Service Special Access facilities between a customer designated premises and a Telephone Company hub or ADM equipped wire center where the Telephone Company performs multiplexing/de-multiplexing functions and the same customer then orders the derived channels as Special and Switched Access Services. If the customer has Switched Access Service between a customer designated premises and an end office that is multiplexed at a Telephone Company hub and subsequently orders the derived channels as Special and Switched Access Service, rates and charges will apply as if the service were ordered as mixed use.

Except as noted above, the High Capacity facility will be ordered, provided and rated as Special Access Service (i.e., Channel Termination, Channel Mileage, as appropriate, Multiplexing, Customer Node, Customer Premises Port and Add/Drop Multiplexing). The nonrecurring charge that applies when the mixed use facility is installed will be the nonrecurring charge associated with the appropriate Special Access High Capacity or Synchronous Optical Channel Termination. Rating as Special Access will continue until such time as the customer chooses to use a portion of the available capacity for Switched Access Service. Individual service (i.e., Switched or Special Access) nonrecurring charges will not apply to the individual channels of the mixed use facility.

When Special Access Service is provided utilizing a channel of the mixed use facility to a hub, High Capacity rates and charges will apply for the facility to the hub, as set forth preceding, and individual service rates and charges will apply from the hub to the customer designated premises. The rates and charges that will apply to the portion from the hub to the customer designated premises will be dependent on the specific type of Special Access Service that is provided (e.g., Voice Grade, Telegraph, etc.). The applicable rates and charges will include a Channel Termination and Channel Mileage, if applicable. Rates and charges for optional features and functions associated with the service, if any, will apply for the appropriate channel type. (T)

(C) | (C)

(C) (C) (C)

#### 7. <u>Special Access Service</u> (Cont'd)

- 7.2 <u>Rate Regulations</u> (Cont'd)
  - 7.2.7 <u>Mixed Use</u> (Cont'd)

As each individual channel is activated for Switched Access Service, the High Capacity Special Access Channel Termination, Channel Mileage, and Multiplexing rates will be reduced accordingly (e.g., 1/24th for a DS1 service, 1/672nd for a DS3 service, etc.). Similarly, as each individual channel of a Special Access Synchronous Optical Channel Service is activated for Switched Access Service, the Special Access Channel Termination, Channel Mileage, Customer Node, Customer Premises Port, and Add/Drop Multiplexing rates will be reduced accordingly (e.g., 1/2016th for an OC3 service, 1/8064th for an OC12 service).

Switched Access Service rates and charges, as set forth in 17.2 following, will apply for each channel that is used to provide a Switched Access Service. Additionally, the Switched Access Service Entrance Facility, Direct Trunked Transport, and Multiplexing charges, if applicable, will be reduced by multiplying their respective rates by the ratio of derived Switched Access Service channels to the total number of Voice Grade channels that can be derived.

The customer must place an order for each individual Switched or Special Access Service utilizing the Mixed Use Facilities and specify the channel assignment for each such service.

If the Special Access charges for the mixed use facility are subject to Optional Rate Plan discounts (e.g., Term Discount Optional Rate Plan) as set forth in 7.2.8 following, the Special Access charges will be reduced to reflect mixed use before the Optional Rate Plan discounts are applied.

Material formerly found on this page now appears on Original Page 7-27.2.

Transmittal No. 129

(T)

(C)

 $(\mathbf{C})$ 

(N)

#### 7. <u>Special Access Service</u> (Cont'd)

- 7.2 <u>Rate Regulations</u> (Cont'd)
  - 7.2.7 <u>Mixed Use</u> (Cont'd)

Switched Access Service rates and charges, as set forth in 17.2 following, will apply for each channel that is used to provide a Switched Access Service. The Switched Access Service Entrance Facility charge will be reduced by multiplying its rate by a rate reduction factor (i.e., the ratio of derived Switched Access Service channels to the total number of channels that can be derived). If the Telephone Company is providing Direct Trunked Transport, then the Direct Trunked Transport, Multiplexing, Customer Node, Customer Premises Port, and Add/Drop Multiplexing charges will be reduced by multiplying their respective rates by the rate reduction factor.

The following table shows the total voice grade equivalents for each of the services that may be used for Mixed Use.

High Capacity or Synchronous Optical Channel Service	DS3 Quantities	DS1 Quantities	Voice Grade Equivalents
DS1	n/a	1	24
DS3	1	28	672
OC3	3	84	2,016
OC12	12	336	8,064

The customer must place an order for each individual Switched or Special Access Service utilizing the Mixed Use facilities and specify the channel assignment for each such service.

(N)

(N)

### 7. <u>Special Access Service</u> (Cont'd)

7.2 <u>Rate Regulations</u> (Cont'd)

#### 7.2.8 <u>High Capacity Optional Rate Plans</u>

The High Capacity Optional Rate plan offers a Term Discount.

(C)

The Term Discount plan applies to Special Access DS1 and DS3 High Capacity Service Channel Termination, Channel Mileage Facility and Channel Mileage Termination monthly rates, as set forth following. The current monthly rates for such services are reduced by a fixed percentage. The amount of the discount percentage differs based on the length of the service commitment period selected by the customer. The Term Discount percentages for High Capacity Service are as set forth in 17.3.8 following.

Discounts for the Term Discount plan are only applied to High Capacity Service provided to a customer within the same state and LATA by the same Telephone Company.

(D) (D)

The Term Discount Optional Rate Plan is only available from those Telephone (C) Companies listed in 7.1.1 preceding.

The minimum service period on a monthly rate basis is one month for DS1 service and twelve months for DS3 service.

- 7. <u>Special Access Service</u> (Cont'd)
  - 7.2 <u>Rate Regulations</u> (Cont'd)
    - 7.2.8 High Capacity Optional Rate Plans (Cont'd)
      - (A) <u>Term Discounts</u>

DS1 and DS3 High Capacity Special Access Service may be ordered at the customer's option on a monthly rate basis or for Term Discount periods of 36 months (3 years) or 60 months (5 years).

The minimum service period for all Term Discount plans is twelve months. The minimum service period will be waived for a High Capacity Service included in a Term Discount plan that is replaced with a qualifying High Capacity Service Optional Rate Plan Replacement as set forth in Section 7.2.8(A)(3), following. The customer must specify the length of the service commitment period at the time the service is ordered.

For customers that subscribe to the Term Discount plan for 36 or 60 months, the Term Discount percentage as set forth in 17.3.8 following will be frozen from Company initiated decreases, for the entire discount period at the percent in effect at the beginning of the Term Discount period.

If a Term Discount Percentage increase occurs during the term of an existing Term Discount plan, the increased percentage will be applied automatically to the remainder of the current Term Discount period.

At the end of the Term Discount period, the customer may convert to month-to-month service or subscribe to a new Term Discount plan. If the customer does not make a choice by the end of the discount period, the rates will automatically convert to month-to-month service rates.

To be included in a Term Discount plan all eligible High Capacity rate elements must be ordered for the same commitment term (i.e., all 36 months or all 60 months) and with the same service date. When additional capacity is subsequently added, it will be available only on a month-to month basis unless the discount period of the entire service is upgraded.

Eligible DS1 or DS3 High Capacity rate elements are those Channel Terminations, Channel Mileage Facility and Channel Mileage Terminations provided to a customer within the same state and LATA by the same telephone company. As long as the number of DS1s or DS3s included in a Term Discount plan remains constant, except for qualifying High Capacity Service Optional Rate Plan Replacements as set forth in Section 7.2.8(A)(3), following, customer requests to install and disconnect DS1 or DS3 services, including changes affecting different wire centers and/or customer designated premises, will not change the current Term Discount period or the minimum service period and Discontinuance of Service charges as set forth in (4) following will not apply.

Transmittal No. 161

President 7852 Walker Drive, Greenbelt, Maryland 20770 (N) (N)

(N) (N)

(T)

(T)

### ACCESS SERVICE

- 7. <u>Special Access Service</u> (Cont'd)
  - 7.2 <u>Rate Regulations</u> (Cont'd)
    - 7.2.8 High Capacity Optional Rate Plans (Cont'd)
      - (A) <u>Term Discounts</u> (Cont'd)
        - (1) <u>Upgrades in Term Discounts</u>

Services provided under monthly rates or Term Discount rates may be upgraded to a Term Discount plan at any time without incurring Channel Termination nonrecurring charges or discontinuance charges for existing services. The new Term Discount plan must meet or exceed the service term of the plan being upgraded. For example, a service with a 36 month commitment period may be upgraded to a new 36 month, or 60 month service period. The monthly rates will be those that are in effect at the time the service is upgraded. A new minimum service period applies to all High Capacity Service that is upgraded.

(2) <u>Upgrades in Capacity (DS1 to DS3)</u>

If the customer chooses to upgrade a service under the Term Discount rate plan to a higher capacity (i.e., DS1 to DS3), discontinuance charges will not apply, provided all the following conditions are met:

- the customer's order for the disconnect of the existing DS1 Service and the installation of the new DS3 Service are received at the same time and specifically reference the application of upgrade in capacity;
- the customer's disconnect order for the existing DS1 Service must reference the DS3 Service installation order;
- the new service has a total voice equivalent channel capacity greater than the total voice equivalent channel capacity of the service being discontinued; and
- the new Term Discount period meets or exceeds the Term Discount period being discontinued.

- 7. <u>Special Access Service</u> (Cont'd)
  - 7.2 <u>Rate Regulations</u> (Cont'd)
    - 7.2.8 High Capacity Optional Rate Plans (Cont'd)
      - (A) <u>Term Discounts</u> (Cont'd)
        - (2) <u>Upgrades in Capacity (DS1 to DS3)</u> (Cont'd)

A new minimum service period applies to all upgrades. Channel Termination nonrecurring charges for an equivalent channel capacity of the existing services being upgraded to the higher speed service will not be assessed. For example, 30 existing DS1 Services are being upgraded to DS3 Service at the customers request. A capacity of 3 is installed at the customer's request. A total of 2 DS3 Services will be installed without Channel Termination nonrecurring charges being assessed, as it will require 2 DS3 Channel rate elements to provide the equivalent channel capacity of the existing services. Channel Termination nonrecurring charges will not apply to the upgraded lower speed services placed on the higher speed service if requested at the same time as the upgrade request. Channel Termination nonrecurring charges will apply for capacity that exceeds the existing equivalent channel capacity.

Should the customer choose to upgrade either a portion of, or the entire DS1 Service under the Term Discount plan to a DS3 Service and move the service to a new customer location(s) within the same state and LATA, and when service is provided by the same telephone company, discontinuance charges will not apply.

(C) | (C)

- 7. <u>Special Access Service</u> (Cont'd)
  - 7.2 <u>Rate Regulations</u> (Cont'd)
    - 7.2.8 High Capacity Optional Rate Plans (Cont'd)
      - (A) <u>Term Discounts</u> (Cont'd)
        - (3) <u>High Capacity Service Optional Rate Plan Replacements</u>

All or a portion of existing DS1 or DS3 services included in a High Capacity Optional Rate Plan may be replaced before the end of its term commitment period with a new Synchronous Optional Channel Service (SOCS) Optional Rate Plan or with a new or existing ETS Term Discount Plan without incurring Discontinuance of Service charges as set forth in (4), following, if all of the requirements listed in (a), below, are met.

- (a) A customer may replace all or a portion of the services included in its existing High Capacity Optional Rate Plan(s) before the end of its term commitment period(s) with newly committed SOCS channel(s) added to the customer's new SOCS Term Discount Optional Rate Plan or with newly committed ETS Port(s) added to the customer's new or existing ETS Term Discount Plan provided:
  - The term commitment period remaining in the customer's existing ETS Term Discount Plan or established in the new SOCS Optional Rate Plan or new ETS Term Discount Plan meets or exceeds the number of months remaining in the customer's existing High Capacity Optional Rate Plan(s);
  - (ii) The bandwidth capacity of the newly committed SOCS channel(s) included in the new SOCS Optional Rate Plan or the newly committed ETS Port(s)included in the new or existing ETS Term Discount Plan meets or exceeds the bandwidth capacity of the service(s) being replaced in the customer's existing High Capacity Optional Rate Plan(s);

Transmittal No. 161

(N)

- 7. <u>Special Access Service</u> (Cont'd)
  - 7.2 <u>Rate Regulations</u> (Cont'd)
    - 7.2.8 High Capacity Optional Rate Plans (Cont'd)
      - (A) <u>Term Discounts</u> (Cont'd)
        - (3) <u>High Capacity Service Optional Rate Plan Replacements</u> (Cont'd)
          - (iii) The customer commits to retain the newly committed ETS Port(s) in-service at the same bandwidth capacity for the remaining term commitment period for its existing ETS Term Discount Plan or for the entire term commitment period of its new SOCS Term Discount Optional Rate Plan, or new ETS Term Discount Plan;
          - (iv) The customer's orders for the disconnect of all or a portion of the services included in its High Capacity Optional Rate Plan and the addition of newly committed SOCS channel(s) to a new SOCS Optional Rate Plan or newly committed ETS Port(s) to a new or existing ETS Term Discount Plan are submitted to the Telephone Company at the same time and include cross references as described in Section 5.2.2, preceding;
          - (v) Any newly committed ETS Ports are added to the customer's ETS Term Discount Plan before the last year of the existing term commitment period; and
          - (vi) Any newly committed SOCS channels added to a new SOCS Optional Rate Plan or newly committed ETS Ports added to a new or existing ETS Term Discount Plan are installed at the same location as the service(s) being replaced in the customer's existing High Capacity Optional Rate Plan(s).

(N)

(N)

- 7. <u>Special Access Service</u> (Cont'd)
  - 7.2 <u>Rate Regulations</u> (Cont'd)
    - 7.2.8 <u>High Capacity Optional Rate Plans</u> (Cont'd)
      - (A) <u>Term Discounts</u> (Cont'd)
        - (3) <u>High Capacity Service Optional Rate Plan Replacements</u> (Cont'd)
          - (b) If any of the requirements specified in (i), above, are not met, replacement SOCS channels and/or replacement ETS Port(s) will not qualify for the provisions under Section 7.2.8(A)(3). Discontinuance charges will apply to replace all or a portion of the services in an existing High Capacity Optional Rate Plan as described in (4), below.
          - (c) When a customer replaces all or a portion of its services included in its existing High Capacity Optional Rate Plan with a newly committed SOCS channel(s) added to the customer's new SOCS Optional Rate Plan or with a newly committed ETS Port(s) added to the customer's new or existing ETS Term Discount Plan provided pursuant to Sections 7.2.9 and 16.4, following, the Telephone Company will waive any unsatisfied minimum period charges that may otherwise be applicable for disconnecting the customer's High Capacity Service prior to satisfying the minimum service period.
          - (d) The term discount percentage for the replacement SOCS Optional Rate Plan or replacement ETS Term Discount Plan will apply on a going forward basis based on the customer's written request to establish a replacement term commitment period under Section 7.2.8(A)(3).
          - (e) When a customer replaces all or a portion of its existing High Capacity Optional Rate Plan with a committed ETS Port(s) added to its existing ETS Term Discount Plan, the customer's existing ETS Term Discount Plan term commitment period would continue uninterrupted.

Transmittal No. 161

President 7852 Walker Drive, Greenbelt, Maryland 20770 (N)

(N)

(Ņ)

(N)

## ACCESS SERVICE

- 7. <u>Special Access Service</u> (Cont'd)
  - 7.2 <u>Rate Regulations</u> (Cont'd)
    - 7.2.8 High Capacity Optional Rate Plans (Cont'd)
      - (A) <u>Term Discounts</u> (Cont'd)
        - (3) <u>High Capacity Service Optional Rate Plan Replacements</u> (Cont'd)
          - (f) An Access Order Charge, as described in Section 5.4.1, preceding, does not apply to make a change to an existing High Capacity Optional Rate Plan as a result of a High Capacity Service Optional Rate Plan Replacement under this section. An Access Order Charge per order does apply to install a SOCS channel(s) and ETS Port(s).
          - (g) Terms and conditions for the SOCS Optional Rate Plan and ETS Term Discount Plan are specified in Sections 7.2.9 and 16.4, following.

(C)

(C)

(C)

(C)

(N)

#### ACCESS SERVICE

- 7. <u>Special Access Service</u> (Cont'd)
  - 7.2 <u>Rate Regulations</u> (Cont'd)
    - 7.2.8 High Capacity Optional Rate Plans (Cont'd)
      - (A) <u>Term Discounts</u> (Cont'd)
        - (4) <u>Discontinuance of Service</u>

Except as specified in (3), above, discontinuance charges, as described below, will apply to the portion of the service being discontinued when the customer chooses to disconnect all or a portion of its service prior to the expiration of the term commitment period.

Should the customer choose to discontinue a Term Discount plan prior to the completion of the Optional Rate Plan (ORP) minimum service period, discontinuance charges will apply. Discontinuance charges equal to one-hundred percent of the total undiscounted monthly rates, less any amounts previously paid, will apply for the ORP minimum service period. Additionally, discontinuance charges of fifteen percent for DS1 service, and thirty-five percent for DS3 service, of the total undiscounted monthly charges will apply to the remaining portion of the unsatisfied term commitment period.

For a 36 month (3 year) term commitment, the unsatisfied term (N) commitment period is 24 months (36 months minus the 12 month ORP minimum service period). For a 60 month (5 year) term commitment, the unsatisfied term commitment period is 48 months (60 months minus the 12 month ORP minimum service period). For example, a customer chooses to discontinue a DS3 service in month 10 of a 36 month term commitment period. The discontinuance charges for disconnecting prior to the completion of the ORP minimum service period and before the end of the term commitment period would be:

(the undiscounted DS3 monthly rates) x (12)-(10 months payment received)

Plus

(.35) x (24 months) x (the undiscounted DS3 monthly rates).

Certain material previously found on this page now appears on Original Page 7-31.1.

- 7. <u>Special Access Service</u> (Cont'd)
  - 7.2 <u>Rate Regulations</u> (Cont'd)
    - 7.2.8 High Capacity Optional Rate Plans (Cont'd)
      - (A) <u>Term Discounts</u> (Cont'd)
        - (4) <u>Discontinuance of Service</u> (Cont'd)

Should the customer choose to discontinue service ordered under a Term Discount plan after the ORP minimum service period but(C) before the completion of the discount period, discontinuance charges will apply. Discontinuance charges of fifteen percent for DS1 Service, and thirty-five percent for DS3 Service, of the total(C) undiscounted monthly charges will apply to the remaining portion of the discount period. For example, a customer has a DS1 Service which it chooses to discontinue after 33 months into a 60-month service term. The discontinuance charge would be 0.15 times 27 months times the undiscounted monthly rate for that service. (M)

Material currently found on this page previously appeared on 1st Revised Page 7-31.

- 7. <u>Special Access Service</u> (Cont'd)
  - 7.2 <u>Rate Regulations</u> (Cont'd)
    - 7.2.8 High Capacity Optional Rate Plans (Cont'd)

(D)

- 7. <u>Special Access Service</u> (Cont'd)
  - 7.2 <u>Rate Regulations</u> (Cont'd)
    - 7.2.8 High Capacity Optional Rate Plans (Cont'd)

(D)

(D)

- 7. <u>Special Access Service</u> (Cont'd)
  - 7.2 <u>Rate Regulations</u> (Cont'd)

(D)

(D)

#### 7. <u>Special Access Service</u> (Cont'd)

- 7.2 <u>Rate Regulations</u> (Cont'd)
  - 7.2.9 Other Optional Rate Plans
    - (A) Synchronous Optical Channel Service Optional Rate Plan A

Telephone Companies offering Synchronous Optical Channel Service Optional Rate Plan A are indicated at Section 7.1.1 preceding.

The Synchronous Optical Channel Service Optional Rate Plan A offers a Term Discount. The Term Discount applies to Channel Terminations, Channel Mileage and Optional Features and Functions monthly rates, as set forth following. The Term Discount percentages for the Synchronous Optical Channel Service Term Discount are as set forth in 17.3.10(D) following.

Discounts for the Synchronous Optical Channel Service Optional Rate Plan A are only applied to Synchronous Optical Channel Service provided to a customer within the same state and LATA by the same Telephone Company.

OC3, OC12, OC48 and OC192 Synchronous Optical Channel Service, where available, may be ordered at the customer's option on a monthly rate basis for a minimum term of 12 months or for Term Discount periods of 36 months (3 years) or 60 months (5 years) or greater up to and including 84 months.

The minimum service period for all term discount plans is twelve months. The minimum service period will be waived for a Synchronous Optical Channel Service included in a Term Discount plan that is replaced with a qualifying SOCS Optional Rate Plan Replacement as set forth in Section 7.2.9(A)(3), following. The customer must specify the length of the service commitment period at the time the service is ordered.

For customers that subscribe to the Term Discount plan for 36 months (3 years) or 60 months (5 years) or greater up to and including 84 months, the Term Discount percentage as set forth in 17.3.10(D) following will be frozen from Company initiated decreases, for the entire discount period at the percent in effect at the beginning of the Term Discount period.

If a Term Discount percentage increase occurs during the term of an existing Term Discount plan, the increased percentage will be applied automatically to the remainder of the current Term Discount period.

- 7. Special Access Service (Cont'd)
  - 7.2 Rate Regulations (Cont'd)
    - 7.2.9 Other Optional Rate Plans (Cont'd)
      - Synchronous Optical Channel Service Optional Rate Plan A (Cont'd) (A)

At the end of the Term Discount period, the customer may convert to month-to-month service or subscribe to a new Term Discount plan. If the customer does not submit an access service request or other written notice of election for a new Term Discount plan fifteen business days prior to the end of the discount period, the rates will automatically convert to month-to-month service rates. The minimum service period on a monthly rate basis is twelve months for Synchronous Optical Channel Service.

To be included in a Term Discount plan, all eligible Synchronous Optical Channel Service rate elements must be ordered for the same commitment term (i.e., all 36 months or all 60 months or greater) and with the same service date. When additional capacity is subsequently added, it will be available only on a month-to-month basis unless the discount period of the entire service is upgraded.

Eligible OC3/OC3c, OC12, OC48 or OC192 Synchronous Optical Channel Service rate elements are those Channel Terminations, Channel Mileage Facility, Channel Mileage Terminations, Customer Nodes, Customer Premises Ports and Central Office Ports provided to a customer within the same state and LATA by the same Telephone Company. As long as the number of OC3/OC3cs, OC12s, OC48s or (C) OC192s included in a Term Discount plan remains constant, except for qualifying SOCS Optional Rate Plan Replacements as set forth in Section 7.2.9(A)(3), following, customer requests to install and disconnect OC3/OC3c, OC12, OC48 or OC192 service, including changes affecting different wire centers and/or customer designated premises, will not change the current Term Discount period or the minimum service period, and Discontinuance of Service charges as set forth in (4) following will not apply.

(C)

(C)

(C)

- 7. <u>Special Access Service</u> (Cont'd)
  - 7.2 <u>Rate Regulations</u> (Cont'd)
    - 7.2.9 Other Optional Rate Plans (Cont'd)
      - (A) <u>Synchronous Optical Channel Service Optional Rate Plan A</u> (Cont'd)
        - (1) <u>Upgrades in Term Discounts</u>

Services provided under monthly rates or Term Discount rates may be upgraded to a Term Discount plan at any time without incurring nonrecurring charges or discontinuance charges for existing services. The new Term Discount plan must meet or exceed the service term of the plan being upgraded. For example, a service with a 36 month commitment period may be upgraded to a new 36 month, or 60 month service period. The monthly rates will be those that are in effect at the time the service is upgraded. A new minimum service period applies to all Synchronous Optical Channel Service that is upgraded.

(2) <u>Upgrades in Capacity</u> (C)

If the customer chooses to upgrade a service under the Term Discount rate plan to a higher capacity (e.g., OC3/OC3c to OC12), discontinuance charges will not apply, provided all the following conditions are met:

- the customer's order for the disconnect of the existing SOCS Service and the installation of the new higher (C) capacity SOCS Service are received at the same time and specifically reference the application of upgrade in capacity,
- the customer's disconnect order for the existing SOCS Service must reference the higher capacity SOCS Service installation order,
- the new service has a total voice equivalent channel capacity greater than the total voice equivalent channel capacity of the service being discontinued and,
- the new Term Discount period meets or exceeds the Term Discount period being discontinued

Transmittal No. 225

(C)

(C)

(C)

- 7. <u>Special Access Service</u> (Cont'd)
  - 7.2 <u>Rate Regulations</u> (Cont'd)
    - 7.2.9 Other Optional Rate Plans (Cont'd)
      - (A) <u>Synchronous Optical Channel Service Optional Rate Plan A</u> (Cont'd)
        - (2) <u>Upgrades in Capacity (Cont'd</u>) (C)

A new minimum service period applies to all upgrades. Nonrecurring charges will not be assessed when an existing SOCS service is upgraded to an equivalent channel capacity at a (C) higher speed.

Should the customer choose to upgrade either a portion of, or the entire SOCS Service under the Term Discount plan to higher (C) capacity Service and move the service to a new customer (C) location(s) within the same state and LATA, and when service is provided by the same telephone company, discontinuance charges will not apply.

#### (3) <u>SOCS Optional Rate Plan Replacements</u>

All or a portion of existing SOCS services included in a SOCS (C) Optional Rate Plan may be replaced before the end of its term commitment period with a new or existing ETS Term Discount Plan without incurring Discontinuance of Service charges as set forth in (4), following, if all of the requirements listed in (a), below, are met.

- 7. <u>Special Access Service</u> (Cont'd)
  - 7.2 <u>Rate Regulations</u> (Cont'd)
    - 7.2.9 Other Optional Rate Plans (Cont'd)
      - (A) <u>Synchronous Optical Channel Service Optional Rate Plan A</u> (Cont'd)
        - (3) <u>SOCS Optional Rate Plan Replacements</u> (Cont'd)
          - (a) A customer may replace all or a portion of the services included in its existing SOCS Optional Rate Plan(s) before the end of its term commitment period(s) with newly committed ETS Port(s) added to the customer's new or existing ETS Term Discount Plan provided:
            - The term commitment period remaining in the customer's existing ETS Term Discount Plan or established in the ETS Term Discount Plan meets or exceeds the number of months remaining in the customer's existing SOCS Optional Rate Plan(s);
            - (2) The bandwidth capacity of the newly committed ETS Port(s) included in the new or existing ETS Term Discount Plan meets or exceeds the bandwidth capacity of the service(s) being replaced in the customer's existing SOCS Optional Rate Plan(s);
            - (3) The customer commits to retain the newly committed ETS Port(s) in-service at the same bandwidth capacity for the remaining term commitment period for its existing ETS Term Discount Plan or for the entire term commitment period of its new ETS Term Discount Plan;

(N)

(N)

- 7. <u>Special Access Service</u> (Cont'd)
  - 7.2 <u>Rate Regulations</u> (Cont'd)
    - 7.2.9 Other Optional Rate Plans (Cont'd)
      - (A) <u>Synchronous Optical Channel Service Optional Rate Plan A</u> (Cont'd)
        - (3) <u>SOCS Optional Rate Plan Replacements</u> (Cont'd)
          - (4) The customer's orders for the disconnect of all or a portion of the services included in its SOCS Optional Rate Plan and the addition of newly committed ETS Port(s) to a new or existing ETS Term Discount Plan are submitted to the Telephone Company at the same time and include cross references as described in Section 5.2.2, preceding;
          - (5) Any newly committed ETS Ports are added to the customer's existing ETS Term Discount Plan before the last year of the existing term commitment period; and
          - (6) Any newly committed ETS Ports added to a new or existing ETS Term Discount Plan are installed at the same location as the service(s) being replaced under the customer's existing SOCS Optional Rate Plan(s).
          - (b) If any of the requirements specified in (a), above, are not met, replacement ETS Port(s) will not qualify for the provisions under Section 7.2.9(A)(3). Discontinuance charges will apply to replace all or a portion of the services in an existing SOCS Optional Rate Plan as described in (4), below.

(N)

(N)

Transmittal No. 161

Issued: December 16, 2011

- 7. <u>Special Access Service</u> (Cont'd)
  - 7.2 <u>Rate Regulations</u> (Cont'd)
    - 7.2.9 Other Optional Rate Plans (Cont'd)
      - (A) <u>Synchronous Optical Channel Service Optional Rate Plan A</u> (Cont'd)
        - (3) <u>SOCS Optional Rate Plan Replacements</u> (Cont'd)
          - (c) When a customer replaces all or a portion of the services included in its existing SOCS Optional Rate Plan with a newly committed ETS Port(s) added to the customer's new or existing ETS Term Discount Plan provided pursuant to Section 16.4, following, the Telephone Company will waive any unsatisfied minimum period charges that may otherwise be applicable for disconnecting the customer's SOCS prior to satisfying the minimum service period.
          - (d) The term discount percentage for the replacement ETS Term Discount Plan will apply on a going forward basis based on the customer's written request to establish a replacement term commitment period under Section 7.2.9(A)(3).
          - (e) When a customer replaces all or a portion of its existing SOCS Optional Rate Plan with a newly committed ETS Port(s) added to its existing ETS Term Discount Plan, the customer's existing ETS Term Discount Plan term commitment period would continue uninterrupted.
          - (f) An Access Order Charge, as described in Section 5.4.1, preceding, does not apply to make a change to an existing SOCS Optional Rate Plan as a result of a SOCS Optional Rate Plan Replacement under this section. An Access Order Charge per order does apply to install ETS Port(s).
          - (g) Terms and conditions for the ETS Term Discount Plan are specified in Section 16.4.5, following.

(Ń)

(N)

- 7. <u>Special Access Service</u> (Cont'd)
  - 7.2 <u>Rate Regulations</u> (Cont'd)
    - 7.2.9 Other Optional Rate Plans (Cont'd)
      - (A) <u>Synchronous Optical Channel Service Optional Rate Plan A</u> (Cont'd)
        - (4) <u>Discontinuance of Service</u>

Except as specified in (3) above, discontinuance charges, as described below, will apply to the portion of the service being discontinued when the customer chooses to disconnect all or a portion of the service prior to the expiration of the term commitment period.

Should the customer choose to discontinue a Term Discount plan prior to the completion of the Optional Rate Plan (ORP) minimum service period, discontinuance charges will apply. Discontinuance charges equal to one-hundred percent of the total undiscounted monthly rates, less any amounts previously paid, will apply for the ORP minimum service period. Additionally, discontinuance charges of fifteen percent (15%) for OC3/OC3c and thirty-five percent (35%) for OC12 or higher SOCS service of the total undiscounted monthly charges will apply to the remaining portion of the unsatisfied term commitment period.

For a 36 month (3 year) term commitment, the unsatisfied term commitment period is 24 months (36 months minus the 12 month ORP minimum service period). For a 60 month (5 year) term commitment, the unsatisfied term commitment period is 48 months (60 months minus the 12 month ORP minimum service period). For example, a customer chooses to discontinue an OC12 service in month 10 of a 36 month term commitment period. The discontinuance charges for disconnecting prior to the completion of the ORP minimum service period and before the end of the term commitment period would be:

(the undiscounted OC12 monthly rates) x (12)-(10 months payment received)

Plus

(.35) x (24 months) x (the undiscounted OC12 monthly rates)

(C)

## ACCESS SERVICE

- 7. <u>Special Access Service</u> (Cont'd)
  - 7.2 <u>Rate Regulations</u> (Cont'd)
    - 7.2.9 Other Optional Rate Plans (Cont'd)
      - (A) <u>Synchronous Optical Channel Service Optional Rate Plan A</u> (Cont'd)
        - (4) <u>Discontinuance of Service</u> (Cont'd)

Should the customer choose to discontinue service ordered under a Term Discount plan after the ORP minimum service period but before the completion of the discount period, discontinuance charges will apply. Discontinuance charges of fifteen percent for OC3/OC3c service and thirty-five percent for OC12 or higher SOCS service of the total undiscounted monthly charges will apply to the remaining portion of the discount period. For example, a customer has an OC3 service which it chooses to discontinue after 33 months into a 84 month service term. For an OC3, the discontinuance charge would be 0.15 times 51 months times the undiscounted monthly rates for that service.

- 7. <u>Special Access Service</u> (Cont'd )
  - 7.2 <u>Rate Regulations</u> (Cont'd)
    - 7.2.9 Other Optional Rate Plans (Cont'd)
      - (B) <u>Alternative Synchronous Optical Channel Service Term Discount Plan B</u> (N)

The following Telephone Companies offer Synchronous Optical Channel Service under the Synchronous Optical Channel Service Term Discount Plan B:

Smart City Telecommunications LLC d/b/a Smart City Telecom.

- Alternative Synchronous Optical Channel Service Term Discount Plan B (TDPB) is a payment plan which allows customers to pay fixed or variable rates for Synchronous Optical Channel Service equipment and facilities over fixed TDPB committed payment periods as follows.
  - (a) Synchronous Optical Channel Service 12 month fixed TDP monthly rates and charges.
  - (b) Synchronous Optical Channel Service 36 month fixed TDP monthly rates and charges.
  - (c) Synchronous Optical Channel Service 60 month fixed TDP monthly rates and charges.
- (2) When the customer extends Synchronous Optical Channel Service beyond the final month of a committed service period, the current regular non-TDPB monthly rate applicable to service will apply until the service is cancelled or covered by a new TDPB. Rate stablization shall not apply after the conclusion of the committed fixed term TDPB service period.
- (3) Termination Liability Charge

The termination liability charge is dependent on the TDPB term commitment period subscribed to by the customer and will be equal to the number of months remaining in the TDPB term commitment period multiplied by the monthly rate provided under the TDPB term commitment period.

- 7. <u>Special Access Service</u> (Cont'd )
  - 7.2 <u>Rate Regulations</u> (Cont'd)
    - 7.2.9 Other Optional Rate Plans (Cont'd)
      - (B) <u>Alternative Synchronous Optical Channel Service Term Discount Plan B</u> (Cont'd)
        - (4) Application of TDPB Rates and Charges
          - (a) Rates stabilized under a TDP arrangement are exempt from Company initiated increases until the end of the committed fixed term service period, however, decreases for any rate element will automatically flow through to the customer.
          - (b) In the event that all or any part of a service is disconnected at customer request prior to expiration of any selected committed fixed term payment period of greater than one month's duration, the customer will be required to pay a termination liability charge.
          - (c) When customers renew or change the length of their fixed term committed payment period, the rates applicable for the new period are those currently in effect at the time of the renewal for the length of the new fixed term committed payment period. A service order charge will not be applicable for such renewals or changes to the fixed term committed payment period.
          - (d) Recurring rates and installation, termination, service establishment, Service Connection and other nonrecurring charges apply according to the appropriate schedules for services offered as associated items to Synchronous Optical Channel Service, and are filed elsewhere in this Tariff.
          - (e) Customer requests for inside moves of service will not affect the TDP commitment period.

 $(\mathbf{N})$ 

- 7. <u>Special Access Service</u> (Cont'd )
  - 7.2 <u>Rate Regulations</u> (Cont'd)
    - 7.2.9 Other Optional Rate Plans (Cont'd)
      - (B) <u>Alternative Synchronous Optical Channel Service Term Discount Plan B</u> (Cont'd)
        - (5) Additions
          - (a) Additions of services or rate elements for activating spare or unused capacities of a service under a TDP arrangement will be considered part of the existing TDP arrangement.
          - (b) Additions of services or rate elements, i.e. new local channels, interoffice channels, etc., other than for activating spare or unused capacities, must be under a new TDP arrangement.
          - (c) Termination liability charges for premature disconnection of added services subject to a TDP commitment will apply as set forth under Disconnects as stated in Section 7.2.9(B)(6) following.
          - (d) Additions under TDP are exempt from Company-initiated rate changes for all committed payment periods longer than one month. However, decreases for any rate element will automatically flow through to the customer.
          - (e) Installation, service order, service establishment, and any other nonrecurring charges, as specified in this Tariff, will apply to the added Synchronous Optical Channel Service.
        - (6) Disconnects
          - (a) When a service or rate element, included under a Synchronous Optical Channel Service TDPB arrangement, is disconnected prior to expiration of the selected fixed term commitment service period, termination liability charges apply. Remaining services or rate elements will not be affected by such disconnections.

(Ń)

- 7. <u>Special Access Service</u> (Cont'd )
  - 7.2 <u>Rate Regulations</u> (Cont'd)
    - 7.2.9 Other Optional Rate Plans (Cont'd)
      - (B) <u>Alternative Synchronous Optical Channel Service Term Discount Plan B</u> (Cont'd)
        - (6) Disconnects (Cont'd)
          - (b) When a tariffed service under a TDPB arrangement is disconnected prior to the expiration of a selected fixed term commitment service period as a result of a customer requested change to a higher order of a separately tariffed service, termination liability charges will not apply when:
            - the completed service period is twelve months, or twenty-five percent of the length of the originally selected TDP service period, whichever is greater, and
            - the service period of the new TDP arrangement for the higher equals/exceeds the remaining service period of the disconnected arrangement, whichever is greater, and
            - the service orders to install the new higher order of service and disconnect the old service are related together and there is no lapse in service between installation of the higher order of service and disconnection of the existing service, and
            - the service orders are for the same customer at the same location.
        - (7) Moves of Equipment

Customer requests for moves of service(s) under TDPB, other than inside moves, will be subject to the conditions stated in Section 7.2.9(B)(9) following.

(8) Transfer of Service

Service may be transferred to a new customer at the same location upon prior written concurrence by the new customer as specified in this Tariff. This does not constitute a disconnect of service or a discontinuance of an existing TDPB arrangement. The new customer will be subject to all provisions and equipment configurations currently in effect for the previous customer. Regulations concerning transfer of service between customers as stated in other sections of this Tariff also apply under TDPB.

(N)

- 7. <u>Special Access Service</u> (Cont'd )
  - 7.2 <u>Rate Regulations</u> (Cont'd)
    - 7.2.9 Other Optional Rate Plans (Cont'd)
      - (B) <u>Alternative Synchronous Optical Channel Service Term Discount Plan B</u> (Cont'd)
        - (9) Moves of Service(s) Under TDPB

Termination Liability Charges will not apply to customer requests for moves of service under TDPB from one location to another location subject to the following:

- (a) The original and new premises locations must be in Company territory within the same state.
- (b) The move from the original location to the new location must be completed within thirty days of the original premises disconnect date.
- (c) No lapse in billing will occur for moves of service under a TDPB.
- (d) Orders to disconnect the existing service and reestablish it at the new location must be related.
- (e) Any local channels, interoffice channels, and/or optional features and functions from the original location that are not reestablished at the new location will be subject to applicable Termination Liability charges.
- (f) Any additions made at the new location will be treated as coterminous additions in accordance with 7.2.9(B)(5) preceding.
- (g) All regulations and charges for changes made to the service coincident to the move shall apply.
- (h) All appropriate nonrecurring charges for moves of service as specified in this Tariff will apply.

 $(\dot{N})$ 

(T)

(T)

# ACCESS SERVICE

- 7. <u>Special Access Service</u> (Cont'd)
  - 7.2 <u>Rate Regulations</u> (Cont'd)
    - 7.2.9 Other Optional Rate Plans (Cont'd)
      - (C) Special Access Service Minimum Monthly Payment Discount Plan

The following Telephone Companies offer the Special Access Service Minimum Monthly Payment Discount (MMPD) Plan.

> Bluffton Telephone Company, LLC Hargray Telephone Company, LLC

- (1) The Special Access MMPD Plan provides discounts based on term and minimum monthly payment commitments made for combined Special Access Service charges billed pursuant to the Telephone Company's rates, terms and conditions established in this Tariff. If an issuing carrier Telephone Company is not indicated above, the Telephone Company does not offer the MMPD Plan.
- (2) The MMPD Plan discount percentage is based on a commitment by the Customer to both a term and a Minimum Monthly Payment (MMP). The discount percentages for each combination of term commitment and MMP commitment are indicated in the respective Special Access Service rate section for the Telephone Companies listed above, Section 17.3.11.
- (3) The discount for the combination of term and MMP commitments made by the Customer are applied to all Special Access Service amounts billed under this tariff by the Telephone Companies listed above, including both monthly recurring charges and nonrecurring charges with the exception of Special Access Service charges billed pursuant to an existing Term Discount Plan.

Special Access charges subject to the MMPD Plan Discount include the following:

Metallic Service (See Section 7.4) Telegraph Grade Service (See Section 7.5) Voice Grade Service (See Section 7.6) Program Audio Service (See Section 7.7) Video Service (See Section 7.8) Digital Data Service (See Section 7.9) High Capacity Service (See Section 7.10) Synchronous Optical Channel Service (See Section 7.11)

Transmittal No. 249

(T)

## ACCESS SERVICE

- 7. <u>Special Access Service</u> (Cont'd)
  - 7.2 <u>Rate Regulations</u> (Cont'd)
    - 7.2.9 Other Optional Rate Plans (Cont'd)
      - (C) <u>Special Access Service Minimum Monthly Payment Discount Plan</u> (Cont'd)
        - (4) Term commitments available under the MMPD Plan are for either three years or five years.
        - (5) MMPs available under the MMPD Plan are established on a Telephone Company basis and are indicated for Telephone Companies offering the MMPD Plan at Section 17.3.11.
        - (6) A Customer electing an MMPD is liable for payment to the Telephone Company for all Special Access Service charges billed pursuant to this tariff at an amount equal to the greater of the Monthly Minimum Charge to which the Customer has committed or total Special Access Service charges assessed under this tariff net of either the Term Discount Plan (TDP) to which the Customer has committed for a service or, for Special Access Services not subject to a TDP, rates established in this tariff net of the discount determined based on the MMPD discount percentage applicable to the commitments made by the Customer for both term and Monthly Minimum Payment.
        - (7) Termination of Term and Discount Plans for Special Access Services by a Telephone Customer electing a MMPD Plan for a Special Access Service not being disconnected will be allowed by the Telephone Company without liability to the Customer for service order charges or termination liability if the remaining term commitment under the TDP is less than the term commitment remaining for a MMPD commitment by the Customer. After termination of the TDP, the Special Access Service will be billed at the MMPD discounted rate for purposes of application of Section 7.2.9(B)(6) preceding.
        - (8) Customers may terminate a Special Access Service MMPD by providing the Telephone Company written notice of termination. The termination of the MMPD will be effective on the first bill date after the 30th day following receipt of the notice by the Telephone Company. A Customer terminating a MMPD prior to completion of the committed term will be liable for an early termination liability calculated as follows. The early termination liability is equal to the lesser of the amount billed by the Telephone Company under the MMPD less the MMC or the amount that would have been billed without the MMPD less the total amount billed under the MMPD for each month billed under the MMPD for up to 24 months preceding the effective date of the termination of the MMPD. Months billed under the MMPD prior to 24 months preceding the effective date of the termination of the MMPD, if any, are not subject to refund. If the customer received no discount in a given month, no penalty will be assessed for that month.

Transmittal No. 161

- 7. <u>Special Access Service</u> (Cont'd)
  - 7.3 Surcharge for Special Access Service
    - 7.3.1 General

Special Access Services provided under this tariff may be subject to the monthly (T) Special Access Surcharge.

- 7.3.2 Application
  - (A) The Special Access Surcharge will apply to each interstate Special Access Service that terminates on an end user's PBX or other device, where through a function of the device, the Special Access Service interconnects to the local exchange network. Interconnection functions include, but are not limited to, wiring and software functions, bridging, switching or patching of calls or stations. The Surcharge will apply irrespective of whether the interconnection function is performed in equipment located at the customer's premises or in a Centrex CO-type switch.
  - (B) Special Access Service will be exempted from the Surcharge by the Telephone Company upon receipt of the customer's written certification for the following Special Access Service terminations:
    - (1) an open-end termination in a Telephone Company switch of an FX line, including CCSA and CCSA- equivalent ONALs; or
    - (2) an analog channel termination that is used for radio or television program transmission; or
    - (3) a termination used for TELEX service; or
    - (4) a termination that by the nature of its operating characteristics could not make use of Telephone Company common lines such as, terminations which are restricted through hardware or software; or

Issued: February 14, 1997

- 7. <u>Special Access Service</u> (Cont'd)
  - 7.3 <u>Surcharge for Special Access Service</u> (Cont'd)
    - 7.3.2 Application (Cont'd)
      - (B) (Cont'd)
        - (5) a termination that interconnects either directly or indirectly to the local exchange network where the usage is subject to Carrier Common Line charges such as, where the Special Access Service accesses only FGA and no local exchange lines, or Special Access Service between customer points of termination, or Special Access Service connecting CCSA or CCSA-type equipment (inter-machine trunks); or
        - (6) a termination that the customer certifies to the Telephone Company is not connected to a PBX or other device which interconnects the Special Access Service to a local exchange subscriber line.

## 7.3.3 Exemption of Special Access Service

- (A) Special Access Services which are terminated as set forth in 7.3.2(B) preceding will be exempted from the Special Access Surcharge if the customer provides the Telephone Company with written exemption certification. The certification may be provided to the Telephone Company as follows:
  - at the time the Special Access Service is ordered or installed;
  - at such time as the service is reterminated to a device which does not interconnect the service to local exchange facilities; or

(D) (D)

Transmittal No. 129

(T)

(T)

# ACCESS SERVICE

#### 7. <u>Special Access Service</u> (Cont'd)

- 7.3 <u>Surcharge for Special Access Service</u> (Cont'd)
  - 7.3.3 Exemption of Special Access Service (Cont'd)
    - (B) The exemption certification is to be provided by the customer ordering the service. The certification must be signed by the customer or authorized representative and include the category of exemption, as set forth in 7.3.2(B) preceding, for each termination, and the date which the exemption is effective.
    - (C) The customer shall also notify the Telephone Company when an exempted Special Access Service is changed or reterminated such that the exemption is no longer applicable.
    - (D) The Telephone Company will work cooperatively with the customer to resolve any questions regarding the exemption certification. In addition, the Telephone Company may withhold exemption of the service until the questions are resolved.
  - 7.3.4 <u>Rate Regulations</u>
    - (A) The surcharge will apply as set forth in 7.3.2(A) preceding, except that a surcharge will be assessed on a per voice grade equivalent basis for Special Access Services derived from High Capacity Special Access Services as illustrated in the following example:

Special Access	Voice Grade		<u>Surcharge</u>		Monthly
Service	Equivalent				<u>Charge</u>
DS1	24	Х	\$25	=	\$600.00

The preceding example illustrates the maximum number of surcharges applicable to a DS1. If the customer claims exemption(s) as set forth in 7.3.3 preceding or, is not utilizing all available voice grade equivalents and has spare capacity, the number of surcharges would be reduced accordingly.

In the case of multipoint Special Access Services, one Special Access Surcharge will apply for each termination of a Special Access Channel at an end user's premises.

#### 7. <u>Special Access Service</u> (Cont'd)

- 7.3 <u>Surcharge for Special Access Service</u> (Cont'd)
  - 7.3.4 <u>Rate Regulations</u> (Cont'd)
    - (B) The Telephone Company will bill the appropriate Special Access Surcharge to the ordering customer for each interstate Special Access Service installed unless exemption certification is provided as set forth in 7.3.3 preceding.
    - (C) If a written certification is not received at the time the Special Access Service is obtained, the Surcharge will be applied. Exempt status will become effective on the certification date indicated by the customer, subject to the regulations set forth in (D) following.
    - (D) Crediting the Surcharge

The Telephone Company will cease billing the Special Access Surcharge when certification, as set forth in 7.3.3 preceding, is received. If the status of the Special Access Service was changed prior to receipt of the exemption certification, the Telephone Company will credit the customer's account, not to exceed ninety (90) days, based on the effective date of the change as specified by the customer in the letter of certification.

(T)

### 7. <u>Special Access Service</u> (Cont'd)

#### 7.4 <u>Metallic Service</u>

### 7.4.1 Basic Channel Description

A Metallic channel is an unconditioned two-wire channel arranged to transmit direct current and capable of transmitting low speed varying signals at rates up to 30 baud. This channel is provided by metallic or equivalent facilities. Metallic channels are provided between customer designated premises or between a customer designated premises and a Telephone Company hub or hubs where bridging functions are performed. Interoffice metallic facilities will be limited in length to a total of five miles per channel.

Metallic Special Access Services are typically used for applications such as alarm, pilot wire protective relaying, and dc tripping protective relaying. These examples of applications are not intended to limit a customer's use of the channel nor to imply that the channel is limited to a particular use.

Rates and charges for Special Access Metallic Service are as set forth in 17.3.2 following.

### 7.4.2 Technical Specifications Packages and Network Channel Interfaces

Technical Specifications Packages are set forth in 15.2.1(A) following. Compatible network channel interfaces are set forth in 15.2.2(C)(1) following.

### 7.4.3 Optional Features and Functions

### (A) <u>Central Office Bridging Capability</u>

- (1) Three Premises Bridging Provision of tip-to-tip and ring-to-ring (T) connection in a central office of a metallic pair to a third customer designated premises.
- (2) Series Bridging of up to 26 customer designated premises.

The table set forth in 15.2.1(A) following shows the technical specifications packages with which the optional features and functions are available.

Transmittal No. 110

Issued: October 12, 2005

(T)

(T)

### 7. <u>Special Access Service</u> (Cont'd)

### 7.4 <u>Metallic Service</u> (Cont'd)

- 7.4.3 Optional Features and Functions (Cont'd)
  - (B) <u>DSL Access Service Connection</u>

The DSL Access Service Connection function provides for the interconnection of a customer's Ethernet-based local area network (LAN) with ADSL Access Service as described in Section 16.2, following, with SDSL Access Service as described in Section 16.3, and with Wholesale DSL Transport Service as described in Section 16.8 following.

This function provides the ability to transmit data at speeds of up to 10 Mbps (i.e., 10BASE-T), and 100 Mbps (i.e., 100BASE-T) over distances no greater than 300 feet as specified in Technical Reference IEEE Std. 802.3, Part 3, Clause 14 for 10BASE-T and Clauses 21 and 29 for 100BASE-T.

Rates and charges for the 10BASE-T and 100BASE-T DSL Access Service Connection functions are as set forth in Section 17.3.2, following. Each 10BASE-T function requires two unconditioned twowire Metallic Service Channel Terminations to be terminated at the DSL Access Service Connection Point. Each 100BASE-T function requires two unconditioned two-wire Metallic Service Channel Terminations to be terminated at the DSL Access Service Connection Point.  $(\mathbf{C})(\mathbf{x})$ 

<sup>(</sup>x) Filed under authority of Special Permission No. 06-002 of the Federal Communications Commission to reinstate currently effective material and to withdraw revisions filed under Transmittal 112 without becoming effective.

- 7. <u>Special Access Service</u> (Cont'd)
  - 7.4 <u>Metallic Service</u> (Cont'd)
    - 7.4.3 Optional Features and Functions (Cont'd)
      - (C) High Speed Internet (HSI) Access Service Connection

The HSI Access Service Connection function provides for the interconnection of a customer's Ethernet-based local area network (LAN) with HSI Access Service as described in Section 16.6 following.

This function provides the ability to transmit data at speeds of up to 10 Mbps (i.e., 10BASE-T), and 100 Mbps (i.e., 100BASE-T) over distances no greater than 300 feet as specified in Technical Reference IEEE Std. 802.3, Part 3, Clause 14 for 10BASE-T and Clauses 21 and 29 for 100BASE-T.

Rates and charges for the 10BASE-T and 100BASE-T HSI Access Service Connection functions are as set forth in Section 17.3.2, following. Each 10BASE-T function requires two unconditioned twowire Metallic Service Channel Terminations to be terminated at the DSL Access Service Connection Point. Each 100BASE-T function requires two unconditioned two-wire Metallic Service Channel Terminations to be terminated at the DSL Access Service Connection Point.

(N)

(N)

Transmittal No. 110

- 7. <u>Special Access Service</u> (Cont'd)
  - 7.5 <u>Telegraph Grade Service</u>
    - 7.5.1 Basic Channel Description

Telegraph Grade channel is an unconditioned channel capable of transmitting binary signals at rates of 0-75 baud or 0-150 baud. This channel is furnished for half- duplex or duplex operation. Telegraph Grade channels are provided between customer designated premises or between a customer designated premises and a Telephone Company hub or hubs.

Telegraph Grade Special Access Services are typically used for applications such (T) as teletypewriter, telegraph grade control/remote metering, telegraph grade channel, telegraph grade extension, and telegraph grade entrance facilities. These examples of applications are not intended to limit a customer's use of the channel nor to imply that the channel is limited to a particular use.

Rates and charges for Special Access Telegraph Grade Service are as set forth in 17.3.3 following.

7.5.2 <u>Technical Specifications Packages and Network Channel Interfaces</u>

Technical Specifications Packages are set forth in 15.2.1(B) following. Compatible network channel interfaces are set forth in 15.2.2(C)(2) following.

7.5.3 Optional Features and Functions

Telegraph Bridging (two-wire and four-wire)

(T)

The table set forth in 15.2.1(B) following shows the technical specifications packages with which the optional features and functions are available.

- 7. <u>Special Access Service</u> (Cont'd)
  - 7.6 <u>Voice Grade Service</u>
    - 7.6.1 Basic Channel Description

A Voice Grade channel is a channel which provides voice frequency transmission capability in the nominal frequency range of 300 to 3000 Hz and may be terminated as two-wire or four-wire. Voice Grade channels are provided (T) between customer designated premises, between a customer designated premises and a Telephone Company hub or hubs, or between a customer designated premises and a WATS Serving Office (WSO).

Voice Grade Special Access Services are typically used for voice and voiceband data applications. Typical examples of voice grade circuits are Foreign Exchange lines (station end only), multipoint private line, voice trunk type, two-point voice grade data (one-way or simultaneous two-way), multipoint voice grade data, and voice grade telephoto or facsimile. These examples of applications are not intended to limit a customer's use of the channel nor to imply that the channel is limited to a particular use.

Rates and charges for Special Access Voice Grade Service are as set forth in 17.3.4 following.

7.6.2 <u>Technical Specifications Packages and Network Channel Interfaces</u>

Technical Specifications Packages are set forth in 15.2.1(C) following. Compatible network channel interfaces are set forth in 15.2.2(C)(3) following.

- 7.6.3 Optional Features and Functions
  - (A) <u>Central Office Bridging Capability</u>
    - (1) Voice Bridging (two-wire and four-wire)
    - (2) Data Bridging (two-wire and four-wire)
    - (3) Telephoto Bridging (two-wire and four-wire)
    - (4) DATAPHONE Select-A-Station Bridging with sequential arrangement ports or addressable arrangement ports

Effective: March 1, 1997

- 7. <u>Special Access Service</u> (Cont'd)
  - 7.6 <u>Voice Grade Service</u> (Cont'd)
    - 7.6.3 Optional Features and Functions (Cont'd)
      - (A) <u>Central Office Bridging Capability</u> (Cont'd)
        - (5) Telemetry and Alarm Bridging

Split Band, Active Bridging Passive Bridging Summation, Active Bridging

The rates for these options are set forth in 17.3.4(C)(1)(e) following.

### (B) <u>Central Office Multiplexing</u>

Voice to Telegraph Grade. An arrangement that converts a Voice Grade channel to Telegraph Grade channels using frequency division multiplexing.

The rate for this option is set forth in 17.3.4(C)(5) following.

(C) <u>Conditioning</u>

Conditioning provides more specific transmission characteristics for Voice Grade services. The rates for these options are set forth in 17.3.4(C) following.

For two-point services, the parameters apply to each service as measured end-to-end. For multipoint services, the parameters apply as measured on each mid-link or as measured on each end link. C-Type conditioning and Data Capability may be combined on the same service.

(x)

(x)

### ACCESS SERVICE

- 7. <u>Special Access Service</u> (Cont'd)
  - 7.6 <u>Voice Grade Service</u> (Cont'd)
    - 7.6.3 Optional Features and Functions (Cont'd)
      - (C) <u>Conditioning</u> (Cont'd)
        - (1) <u>C-Type Conditioning</u>

C-Type Conditioning is provided for the additional control of attenuation distortion and envelope delay distortion on data services. The attenuation distortion and envelope delay distortion specifications for C-Type Conditioning are delineated (x) in Technical Reference TR-TSY-000335. (x)

(2) <u>Improved Attenuation Distortion</u>\*

Improved Attenuation Distortion upgrades the frequency versus loss limits of the channel. The technical specifications for Improved Attenuation Distortion are delineated in Technical Reference TR-TSY-000335. This option is available only when ordered in combination with C-Type Conditioning.

(3) Improved Envelope Delay Distortion\*

Improved Envelope Delay Distortion upgrades the frequency versus delay response limits of the channel. The technical specifications for Improved Envelope Delay Distortion are delineated in Technical Reference TR-TSY-000335. This option is available only when ordered in combination with C-Type Conditioning.

- \* Improved Attenuation Distortion and Improved Envelope Delay Distortion will continue to be provided to all customers who were provided with either or both of these optional features in conjunction with C-Type Conditioning prior to May 4, 1988.
- (x) Filed under authority of Special Permission No. 93-598 of the Federal Communications Commission.

Issued: July 16, 1993

(x)

(x)

(x)

### ACCESS SERVICE

- 7. <u>Special Access Service</u> (Cont'd)
  - 7.6 <u>Voice Grade Service</u> (Cont'd)
    - 7.6.3 Optional Features and Functions (Cont'd)
      - (C) <u>Conditioning</u> (Cont'd)
        - (4) <u>Data Capability (D Conditioning)</u>

Data Capability provides transmission characteristics suitable for data communications. Specifically, Data Capability provides for the control of Signal to C-Notched Noise Ratio and intermodulation distortion. It is available for two-point services or three-point multipoint services.

The Signal to C-Notched Noise Ratio and intermodulation distortion parameter for Data Capability are delineated in Technical Reference TR-TSY-000335. The rate for this option is set forth in 17.3.4(C)(2) following.

When a service equipped with Data Capability is used for voice communications, the quality of the voice transmission may not be satisfactory.

(5) <u>Telephoto Capability</u>

Telephoto Capability provides transmission characteristics suitable for telephotographic communications. Specifically, Telephoto Capability is provided for the control of attenuation distortion and envelope delay distortion on telephotographic services. The attenuation distortion and envelope delay distortion parameters for Telephoto Capability are delineated in Technical Reference TR-TSY-000335.

The rate for this option is set forth in 17.3.4(C)(2) following.

(6) Sealing Current Conditioning

Sealing Current Conditioning is provided to help maintain continuity on dry metallic loops. It is usually associated with four-wire DA or NO type network channel interfaces.

(x) Filed under authority of Special Permission No. 93-598 of the Federal Communications Commission.

(x)

 $\begin{pmatrix} x \\ x \end{pmatrix}$ 

### ACCESS SERVICE

- 7. <u>Special Access Service</u> (Cont'd)
  - 7.6 <u>Voice Grade Service</u> (Cont'd)
    - 7.6.3 Optional Features and Functions (Cont'd)
      - (D) <u>Customer Specified Premises Receive Level</u>

This option allows the customer to specify the receive level at the Point of Termination. The level must be within a specific range on effective four- wire transmission. The ranges are delineated in Technical Reference TR-TSY-000335. The rate for this option is set forth in 17.3.4(C)(4) following.

- (E) Improved Return Loss
  - (1) On Effective Four-Wire Transmission at Four-Wire Point of Termination (applicable to each two- wire port): Provides for a fixed 600 ohm impedance, variable level range and simplex reversal. Telephone Company equipment is required at the customer's premises where this option is ordered. The Improved Return Loss parameters are delineated in Technical Reference TR-TSY-000335. The rate for this option is set forth in 17.3.4(C)(3) following.
  - (2) On Effective Two-Wire Transmission at Two-Wire Point of Termination: Provides for more stringent Echo Control specifications. In order for this option to be applicable, the transmission path must be four-wire at one POT and two-wire at the other POT. Placement of Telephone Company equipment may be required at the customer's premises with the two-wire POT. The Improved Return Loss parameters are delineated in (x) Technical Reference TR-TSY-000335. The rate for this option (x) is set forth in 17.3.4(C)(3) following.

(x) Filed under authority of Special Permission No. 93-598 of the Federal Communications Commission.

Issued: July 16, 1993

Effective: September 1, 1993

- 7. <u>Special Access Service</u> (Cont'd)
  - 7.6 <u>Voice Grade Service</u> (Cont'd)

#### 7.6.3 Optional Features and Functions (Cont'd)

(F) <u>Signaling Capability</u>

Signaling Capability provides for the ability to transmit signals from one customer premises to another customer premises on the same service. The rate for this option is set forth in 17.3.4(C)(6) following.

The following network channel interfaces for Voice Grade service do not require signaling capability: AH, DA, DB, DD, DE, DS, NO, PR and TF.

The following network channel interfaces for Voice Grade service require signaling capability: AB, AC, CT, DX, DY, EA, EB, EC, EX, GO, GS, LA, LB, LC, LO, LR, LS, RV and SF. The signaling capability charge will not apply when used in the provision of WATS access service.

(G) <u>Selective Signaling Arrangement</u>

An arrangement that permits code selective ringing for up to ten codes on a multipoint service. The rate for this option is set forth in 17.3.4(C)(7) following.

- 7. <u>Special Access Service</u> (Cont'd)
  - 7.6 <u>Voice Grade Service</u> (Cont'd)
    - 7.6.3 <u>Optional Features and Functions</u> (Cont'd)
      - (H) <u>Transfer Arrangement</u>

An arrangement that affords the customer an additional measure of flexibility in the use of an access channel(s). The arrangement can be utilized to transfer a leg of a Special Access Service to another channel that terminates in either the same or a different customer premises. A key activated or dial-up control service is required to operate the transfer arrangement. A spare channel, if required, is not included as part of the option. The rate for this option is set forth in 17.3.4(C)(8) following.

(I) <u>Public Packet Switching Network (PPSN) Interface Arrangement</u>

An arrangement that provides the interface requirements that permit a Voice Grade service to interface with a Public Packet Switching Network packet switch located in a Telephone Company premises. The interface is compatible with X.25 and X.75 packet switching protocols as defined by the CCITT. This option is provided on an Individual Case Basis as set forth in 17.3.4(C)(9) following.

(J) <u>Four-Wire/Two-Wire Conversions</u>

When a customer requests that an effective four-wire channel be terminated with a two-wire channel interface at the customer designated premises, a four-wire to two-wire conversion is required. The customer will be charged the four-wire Channel Termination rate as set forth in 17.3.4(A) following when an effective four-wire is specified in the order for service. The rate for the conversion is included as part of the basic four-wire Channel Termination rate.

- 7. <u>Special Access Service</u> (Cont'd)
  - 7.6 <u>Voice Grade Service</u> (Cont'd)
    - 7.6.3 Optional Features and Functions (Cont'd)
      - (K) <u>Improved Two-Wire Voice Transmission</u>
        - (1) <u>Loss Deviation</u>

The maximum Loss Deviation of the 1004 Hz loss relative to the Expected Measured Loss (EML) is -4.0 dB to +4.0 dB.

(2) <u>Attenuation Distortion</u>

The maximum Attenuation Distortion in the 404 to 280 Hz frequency band relative to loss at 1004 Hz is -2.0 dB to +6.0 dB.

(3) <u>C-Message Noise</u>

The maximum C-Message Noise for the transmission path at the route miles listed is less than:

Route Miles	C-Message Noise
less than 50	35 dBrnco
51 to 100	37 dBrnco
101 to 200	40 dBrnco
201 to 400	43 dBrnco
401 to 1000	45 dBrnco

(4) <u>Return Loss</u>

The Return Loss, expressed as Echo Return Loss (ERL) and Singing Return Loss (SRL), is equal to or greater than:

ERL	13.0 dB
SRL	6.0 dB

The rate for the provision of Improved Two-Wire Voice Transmission is included as part of the basic Channel Termination rate.

- 7. <u>Special Access Service</u> (Cont'd)
  - 7.7 <u>Program Audio Service</u>
    - 7.7.1 <u>Basic Channel Description</u>

A Program Audio channel is a channel with bandwidth measured in Hz for the transmission of a complex signal voltage. The actual bandwidth is a function of the channel interface selected by the customer. Only one-way transmission is provided. Program Audio channels are provided between customer designated premises or between a customer designated premises and a Telephone Company hub or hubs.

Program Audio Special Access services are typically used in full-time and part-time applications for radio broadcasting, noncommercial educational audio, and wired music. These examples of applications are not intended to limit a customer's use of the channel nor to imply that the channel is limited to a particular use.

Rates and charges for Special Access Program Audio Service are as set forth in 17.3.5 following.

7.7.2 <u>Technical Specifications Packages and Network Channel Interfaces</u>

Technical Specifications Packages are set forth in 15.2.1(D) following. Compatible network channel interfaces are set forth in 15.2.2(C)(4) following.

- 7.7.3 Optional Features and Functions
  - (A) <u>Central Office Bridging Capability</u>

**Distribution Amplifier** 

(B) <u>Gain Conditioning</u>

Control of 1004 Hz AML at initiation of service to 0 dB  $\pm$  0.5 dB.

- 7. <u>Special Access Service</u> (Cont'd)
  - 7.7 <u>Program Audio Service</u> (Cont'd)
    - 7.7.3 Optional Features and Functions (Cont'd)
      - (C) <u>Stereo</u>

Provision of a pair of gain/phase equalized channels for stereo applications. (An additional Program Audio channel must be ordered separately.)

The table set forth in 15.2.1(D) following shows the technical specifications packages with which the optional features and functions are available.

#### 7. <u>Special Access Service</u> (Cont'd)

#### 7.8 <u>Video Service</u>

#### 7.8.1 <u>Basic Channel Description</u>

A Video channel is a channel with one-way transmission capability for a standard 525 line/60 field monochrome, or National Television Systems Committee color, video signal and one or two associated 5 or 15 kHz audio signal(s). The associated audio signal(s) may be either diplexed or provided as one or two separate channels. The provision and the bandwidth of the associated audio signal(s) is a function of the channel interface selected by the customer. Video channels are provided between customer designated premises or between a customer designated premises and a Telephone Company hub or hubs.

Rates and charges for Special Access Video Service are as set forth in 17.3.6 following.

#### 7.8.2 <u>Technical Specifications Packages and Network Channel Interfaces</u>

Technical Specifications Packages are set forth in 15.2.1(E) following. Compatible network channel interfaces are set forth in 15.2.2(C)(5) following.

The following network channel interfaces (NCIs) define the bandwidth and the provision of the audio signal(s) associated with a Video channel:

NCI	Audio Bandwidth	Provision
2TV6-1	15kHz1	Channel, diplexed
2TV6-2	15kHz2	Channels, diplexed
2TV7-1	15kHz1	Channel, diplexed
2TV7-2	15kHz2	Channels, diplexed
4TV6-5	5kHz1	Channel, separate
4TV6-15	15kHz1	Channel, separate
4TV7-5	5kHz1	Channel, separate
4TV7-15	15kHz1	Channel, separate
6TV6-5	5kHz2	Channels, separate
6TV6-15	15kHz2	Channels, separate
6TV7-5	5kHz2	Channels, separate
6TV7-15	15kHz2	Channels, separate

- 7. <u>Special Access Service</u> (Cont'd)
  - 7.9 <u>Digital Data Service</u>
    - 7.9.1 Basic Channel Description

A Digital Data channel is a channel for duplex four-wire transmission of synchronous serial data at the rate of 2.4, 4.8, 9.6, 19.2, 56.0 or 64.0\* Kbps. The actual bit rate is a function of the channel interface selected by the customer. The channel provides a synchronous service with timing provided by the Telephone Company through the Telephone Company's facilities to the customer in the received bit stream. Digital Data channels are provided as either hubbed or non-hubbed services between customer designated premises or between a customer designated premises and a Telephone Company hub or hubs. The hubs providing hubbed digital service and the wire centers providing non-hubbed digital service are identified in NATIONAL EXCHANGE CARRIER ASSOCIATION, INC., TARIFF F.C.C. NO. 4

The customer may provide the Channel Service Unit-type equipment or other Network Channel Terminating Equipment associated with the Digital Data channel at the customer premises.

The Telephone Company will provide a channel capable of meeting a monthly average performance equal to or greater than 99.875% error-free seconds (if provided through a Digital Data hub) while the channel is in service, if it is measured through a CSU equivalent which is designed, manufactured, and maintained to conform with the specifications contained in Technical Reference PUB62310.

Rates and charges for Special Access Digital Data Service are as set forth in 17.3.7 following.

7.9.2 <u>Technical Specifications Packages and Network Channel Interfaces</u>

Technical Specifications Packages are set forth in 15.2.1(F) following. Compatible channel interfaces are set forth in 15.2.2(C)(6) following.

- \* When 64.0 Kbps service is multiplexed on a DS1 High Capacity service, the DS1 must be equipped to provide Clear Channel Capability.
- (x) Filed under authority of Special Permission No. 93-598 of the Federal Communications Commission.

Issued: July 16, 1993

- 7. <u>Special Access Service</u> (Cont'd)
  - 7.9 <u>Digital Data Service</u> (Cont'd)
    - 7.9.2 Technical Specifications Packages and Network Channel Interfaces (Cont'd)

The following network channel interfaces (NCIs) define the bit rates that are available for a Digital Data channel:

NCI	Bit Rate
DU-24	2.4 Kbps
DU-48	4.8 Kbps
DU-96	9.6 Kbps
DU-19	19.2 Kbps
DU-56	56.0 Kbps
DU-64	64.0 Kbps

7.9.3 Optional Features and Functions

The Optional Features and Functions described in (A), (B), and (C) following are only available where Digital Data Service is provided via a hub. The Optional Features and Functions described in (D) following are available where Digital Data Service is provided on a non-hubbed basis.

(A) Central Office Bridging Capability

Bridging is not available on a 64.0 Kbps channel.

(B) <u>Transfer Arrangement</u>

An arrangement that affords the customer an additional measure of protection and/or flexibility in the use of their access channel(s) on a 1xN basis. The arrangement can be utilized to transfer a leg of a Special Access Service to either a spare or working channel that terminates in either the same or a different customer designated premises. This arrangement is only available at a Telephone Company designated hub. A key activated or dial-up control service is required to operate the transfer arrangement. A spare channel, if required, is not included as a part of the option.

(C) Public Packet Switching Network (PPSN) Interface Arrangement

An arrangement that provides the interface requirements that permit a Digital Data Service to interface with a Public Packet Switching Network packet switch located in a Telephone Company premises. The interface is compatible with X.25 and X.75 packet switching protocols as defined by the CCITT.

The table set forth in 15.2.1(F) following shows the technical specifications packages with which the optional features and functions are available.

Issued: February 14, 1997

- 7. <u>Special Access Service</u> (Cont'd)
  - 7.9 <u>Digital Data Service</u> (Cont'd)
    - 7.9.3 Optional Features and Functions (Cont'd)
      - (D) <u>Public Packet Data Service Interface Arrangement</u>

An arrangement that provides for the interface requirements that permit a Digital Data Service to interface with a Public Packet Data switch located in a Telephone Company premises. The interface is compatible with Frame Relay packet switching protocols. The interface is only available for 56.0 kbps and 64.0 kbps rates.

The table set forth in 15.2.1 (F) following shows the technical specifications packages with which the optional features and functions are available.

(N)

(N)

(T)

(T)

(C)

æ

## ACCESS SERVICE

#### 7. <u>Special Access Service</u> (Cont'd)

7.10 High Capacity Service

#### 7.10.1 Basic Channel Description

A High Capacity channel is a channel for the transmission of nominal 64.0 Kbps\* or 1.544, 3.152, 6.132, 44.736, or 274.176 Mbps isochronous serial data. The actual bit rate is a function of the channel interface selected by the customer. High Capacity channels are provided between customer designated premises or between a customer designated premises and a Telephone Company hub or hubs.

In addition, 1.544 Mbps and 44.736 Mbps High Capacity Service channels may be provided between a customer designated premises and a Telephone Company designated DSL Access Service Connection Point, between a customer designated premises and a serving wire center equipped with Asynchronous Transfer Mode Cell Relay Access Service, between a customer designated premises and a serving wire center equipped with Frame Relay Access Service (FRAS), between a Telephone Company serving wire center equipped with ATM-CRS and another telephone company ATM-equipped serving wire center and/or between a Telephone Company serving wire center equipped with FRAS and another telephone company serving wire center equipped with a frame relay switch that is located in a non-adjacent serving territory.

Additionally, a 44.736 Mbps High Capacity Service channel may be provided between a customer designated premises and a serving wire center equipped with Ethernet Transport Service (ETS) and/or between a Telephone Company serving wire center equipped with ETS and another telephone company Ethernetequipped serving wire center that is located in a non-adjacent serving territory.

The customer may provide the Network Channel Terminating Equipment associated with the High Capacity channel at the customer's premises.

A channel with technical specifications package DS1 will be capable of an error-free second performance of 98.75% over a continuous 24 hour period as measured at the 1.544 Mbps rate through a CSU equivalent which is designed, manufactured, and maintained to conform with the specifications contained in Technical Reference GR-342-CORE.

A term discount is available for High Capacity Service. A term discount is only available from those Telephone Companies listed in Section 7.1.1.B preceding for whom High Capacity Term Discount availability is indicated.

Rates and charges for Special Access High Capacity Service are as set forth in 17.3.8 following.

\* Available only as a channel of a 1.544 Mbps facility to a Telephone Company Digital Data hub or as a cross connect of two 2.4, 4.8, 9.6, 56.0 or 64.0 Kbps channels of two 1.544 Mbps facilities to a Digital Data hub(s). The customer must provide system and channel assignment data.

Transmittal No. 129

Issued: June 15, 2007

- 7. <u>Special Access Service</u> (Cont'd)
  - 7.10 <u>High Capacity Service</u> (Cont'd)
    - 7.10.2 Technical Specifications Packages and Network Channel Interfaces

Technical Specifications Packages are set forth in 15.2.1(G) following. Compatible channel interfaces are set forth in 15.2.2(C)(7) following.

The following network channel interfaces (NCIs) define the bit rates that are available for a High Capacity channel:

NCI	Bit Rate
DS-15*	1.544 Mbps (DS1)
DS-27	274.176 Mbps (DS4)
DS-31	3.152 Mbps (DS1C)
DS-44	44.736 Mbps (DS3)
DS-63	6.312 Mbps (DS2)

\* A 64.0 Kbps channel is available as a channel(s) of a 1.544 Mbps channel to a Telephone Company hub.

- 7. <u>Special Access Service</u> (Cont'd)
  - 7.10 High Capacity Service (Cont'd)
    - 7.10.3 Optional Features and Functions
      - (A) <u>Automatic Loop Transfer</u>

The Automatic Loop Transfer provides protection on a 1xN basis against failure of the facilities between a customer designated premises and the wire center serving that premises. Protection is furnished through the use of a switching arrangement that automatically switches to a spare channel line when a working line fails. The spare channel is not included as a part of the option. This option requires compatible equipment at both the serving wire center and the customer designated premises. The customer is responsible for providing the equipment at its designated premises. Equipment at the customer designated premises will be provided under tariff only if it existed in the Telephone Company inventory as of November 18, 1983.

(B) <u>Transfer Arrangement</u>

An arrangement that affords the customer an additional measure of flexibility in the use of their access channel(s). The arrangement can be utilized to transfer a leg of a Special Access Service to either a spare or working channel that terminates in either the same or a different customer designated premises. A key activated or dial-up control service is required to operate the transfer arrangement. A spare channel, if required, is not included as part of the option.

### 7. <u>Special Access Service</u> (Cont'd)

- 7.10 <u>High Capacity Service</u> (Cont'd)
  - 7.10.3 Optional Features and Functions (Cont'd)
    - (C) <u>Central Office Multiplexing</u>
      - (1)  $\underline{DS4 \text{ to } DS1}$

An arrangement that converts a 274.176 Mbps channel to 168 DS1 channels using digital time division multiplexing.

(2) <u>DS3 to DS1</u>

An arrangement that converts a 44.736 Mbps channel to 28 DS1 (N) channels using digital time division multiplexing.

 $(3) \qquad \underline{\text{DS2 to } \text{DS1}}$ 

An arrangement that converts a 6.312 Mbps channel to four DS1 channels using digital time division multiplexing.

 $(4) \qquad \underline{\text{DS1C to DS1}}$ 

An arrangement that converts a 3.152 Mbps channel to two DS1 channels using digital time division multiplexing.

(5) <u>DS1 to Voice</u>

An arrangement that converts a 1.544 Mbps channel to 24 channels for use with Voice Grade Services. A channel(s) of this DS1 to the Hub can also be used for a Digital Data Service.

(6)  $\underline{DS1 \text{ to } DS0}$ 

An arrangement that converts a 1.544 Mbps channel to 23 64.0 Kbps channels utilizing digital time division multiplexing.

- 7. <u>Special Access Service</u> (Cont'd)
  - 7.10 <u>High Capacity Service</u> (Cont'd)
    - 7.10.3 Optional Features and Functions (Cont'd)
      - (C) <u>Central Office Multiplexing</u> (Cont'd)
        - (7) <u>DS0 to Subrate</u>

An arrangement that converts a 64.0 Kbps channel to subspeeds of up to twenty 2.4 Kbps, ten 4.8 Kbps, or five 9.6 Kbps channels using digital time division multiplexing.

The table set forth in 15.2.1(G) following shows the technical specifications packages with which the optional features and functions are available.

- (D) <u>Clear Channel Capability (CCC)</u>
  - (1) CCC is an arrangement that allows a customer to transport 1.536 Mbps information rate signals over a 1.544 Mbps High Capacity channel or over a 1.544 Mbps High Capacity channel derived from a multiplexed 44.736 Mbps High Capacity channel with no constraint on the quantity or sequence of one and zero bits. This arrangement requires the customer signal at the channel interface to conform to Bipolar with Eight Zero Substitution (B8ZS) line code as described in Technical Reference GR-54-CORE and Technical Reference TR-342-CORE.
  - (2) CCC is provided, subject to availability of facilities, on DS1/1.544 Mbps High Capacity channels between two customer designated premises and on multiplexed DS3/44.736 Mbps High Capacity channels or multiplexed DS1/1.544 Mbps High Capacity channels\* between a Telephone Company hub office and a customer designated premises. The wire centers providing CCC are identified in NATIONAL EXCHANGE CARRIER ASSOCIATION, INC., TARIFF F.C.C. NO. 4.
  - (3) The CCC optional feature may be ordered at the same time the High Capacity service is ordered or it may be ordered as an addition to an existing High Capacity Service. The customer must agree to out-of-service periods required to add this feature to an existing High Capacity Service. The charges for the CCC optional feature are as set forth in 7.2.2 (C)(3) preceding.
- \* Available only on a DS1-to-Digital multiplexed configuration.
- (x) Filed under authority of Special Permission No. 93-598 of the Federal Communications Commission.

Transmittal No. 129

(x)

(T) (x)

(T) (x)

(C)

(C)

### ACCESS SERVICE

- 7. <u>Special Access Service</u> (Cont'd)
  - 7.10 High Capacity Service (Cont'd)
    - 7.10.3 Optional Features and Functions (Cont'd)
      - (E) <u>DSL Access Service Connection</u>
        - (1) The DSL Access Service Connection function provides for the interconnection of a 1.544 Mbps or 44.736 Mbps High Capacity Service with ADSL Access Service as described in 8.1 or 16.2.1, following and Technical Reference ANSI T1.413-1998, and with SDSL Access Service as described in 16.3.1, following, provided by the Telephone Company under this tariff. The function also provides for the interconnection of a 1.544 Mbps or 44.736 Mbps High Capacity Service with a wireline broadband Internet transmission service provided on a non-tariffed, common carrier basis.

Rates and charges for the DSL Access Service Connection function are as set forth in 17.3.8, following. This function applies to each 1.544 Mbps or 44.736 Mbps High Capacity Service terminated at a DSL Access Service Connection Point.

- (F) High Speed Internet (HSI) Access Service Connection
  - The High Speed Internet (HSI) Access Service Connection function provides for the interconnection of a 1.544 Mbps or 44.736 Mbps High Capacity Service with HSI Access Service as described in 16.6.1, following.

Rates and charges for the HSI Access Service Connection function are as set forth in 17.3.8, following. This function applies to each 1.544 Mbps or 44.736 Mbps High Capacity Service terminated at an HSI Access Service Connection Point.

- (G) <u>44.736 Mbps-STS-1 Interface</u>
  - (1) For customers who subscribe to a 44.736 Mbps High Capacity Service Channel Termination, the Telephone Company will provide as a non-chargeable Optional Feature a connection of the Channel Termination to the customer's STS-1 (Synchronous Transport Signal-1) at the Customer Designated Premises. The H44.736 Mbps- STS-1 Interface does not include any multiplexing or optical to electrical interface functions.

Transmittal No. 129

Issued: June 15, 2007

Effective: June 30, 2007

- 7. <u>Special Access Service</u> (Cont'd)
  - 7.10 High Capacity Service (Cont'd)
    - 7.10.3 Optional Features and Functions (Cont'd)
      - (H) Shared SONET Ring Interoffice Transport

(1) Shared SONET Ring Interoffice Transport (SSRIT) is a nonchargeable optional feature which provides interoffice transmission of a DS3 High Capacity Service over a SONET-based facility deployed in a ring configuration. Shared SONET Ring Interoffice Transport provides increased reliability and functionality using a selfhealing ring topology designed to continually monitor service quality, detect any failure within the system, and automatically self-heal within 50 milliseconds around the point of failure by switching to a protect path to ensure the flow of services between locations within the selfhealing ring.

- (2) Shared SONET Ring Interoffice Transport is provided for the interoffice portion of DS3 High Capacity Service, subject to availability of SONET ring facilities. The wire centers offering Shared SONET Ring Interoffice Transport are identified in NATIONAL EXCHANGE CARRIER ASSOCIATION, INC., WIRE CENTER INFORMATION, TARIFF F.C.C. NO. 4.
- (3) The Shared SONET Ring Interoffice Transport optional feature may be ordered at the same time the DS3 High Capacity service is ordered or it may be ordered as an addition to an existing DS3 High Capacity Service. The customer must agree to out-ofservice periods required to add this feature to an existing DS3 High Capacity Service.

(N)

Transmittal No. 129

#### 7. <u>Special Access Service</u> (Cont'd)

#### 7.11 Synchronous Optical Channel Service

#### 7.11.1 Basic Channel Description

A Synchronous Optical Channel Service (SOCS) channel provides dedicated transport utilizing Synchronous Optical Network (SONET) transmission standards. SOCS provides optical network capability to customers requiring connections at transmission rates of 155.52 Mbps (OC3), 622.08 Mbps (OC12), 2.488 Gbps (OC48) and 9.62 Gbps (OC192). SOCS is provided between two customer designated premises (CDP) through one or more Telephone Company wire center(s) or between a CDP and a wire center equipped with Asynchronous Transfer Mode Cell Relay Service or a wire center equipped with Add/Drop Multiplexing (ADM). In addition, customers at an ADM equipped wire center may add or drop bandwidth capacity from the synchronous optical channel for delivery to a customer premises, Public Packet Data Network Service or another wire center.

The OC3 channel is available in a non-concatenated format (OC3) which provides three individual signals. The OC3 channel is also available in a concatenated format (OC3c) which provides a single signal appropriate for data transmission. This non-concatenated channel type is not available with SOCS equivalent STM products.

OC3/OC3c Synchronous Optical Channel Service may also be provided between a customer designated premises and a Telephone Company designated DSL Access Service Connection Point. The SOCS equivalent STM service is not available for connectivity to DSL Access Service Connection Point.

Additionally, a Synchronous Optical Channel Service channel may be provided between a customer designated premises and a serving wire center equipped with Ethernet Transport Service (ETS) and/or between a Telephone Company serving wire center equipped with ETS and another telephone company Ethernetequipped serving wire center that is located in a non-adjacent serving territory.

Each channel will be configured with one working and one protect fiber pair within the same sheath between the CDP and the serving wire center of the CDP which provides redundancy to protect the customer's service. Should a failure occur, the SONET technology will automatically switch the customer's transmission to the dedicated protect fiber pair. Redundancy is not a standard feature of the SOCS equivalent STM service, but is available as a premium add on service.

The customer may provide node and port equipment at the CDP which allows the high speed optical carrier channel to be converted to an electrical signal at a lower speed. The provision of such equipment by the customer is subject to compatibility with the Telephone Company's equipment in the serving wire center and must comply with the standards specified in GR-253-CORE.

Transmittal No. 225

(C) (C)

(N)

(N)

(N)

(N)

(T)

(N)

(N)

#### 7. <u>Special Access Service</u> (Cont'd)

#### 7.11 <u>Synchronous Optical Channel Service</u> (Cont'd)

#### 7.11.1 <u>Basic Channel Description</u> (Cont'd)

Telephone Carriers may make available term discounts for SOCS rate elements and optional features and functions under either Synchronous Optical Channel Service Optional Rate Plan A as set forth in Section 7.2.9(A) preceding or Synchronous Optical Channel Service Optional Rate Plan B as set forth in Section 7.2.9(B) preceding. Telephone Companies offering discounts under Synchronous Optical Channel Service Option Plan A are listed at the beginning of Section 7.2.9(A). Telephone Companies offering discounts under Synchronous Optical Channel Service Optional Plan B are listed at the beginning of Section 7.2.9(B).

SOCS is available at the wire centers as identified in National Exchange CarrierAssociation, Inc. ("NECA") Tariff F.C.C. No. 4. The SOCS equivalent STM is<br/>an International product offering and therefore is not identified in NECA Tariff<br/>F.C.C. No. 4. Telephone Carriers with STM capable wire centers are identified<br/>in Section 7.11.5, following.(N)<br/>(N)

Rates and charges for SOCS are as set forth in 17.3.10 following.

Telephone Companies offering SOCS and or STM equivalent provide services (C) under either SOCS Rate Regulations I at Section 7.11.3 or SOCS Rate Regulations II at Section 7.11.4. Telephone Companies offerings SOCS under SOCS Rate Regulations I are listed at the beginning of Section 7.11.23 and Telephone Companies offering SOCS under Rate Regulations II are listed at the beginning of Section 7.11.4.

#### 7.11.2 <u>Network Channel Interfaces</u>

Compatible channel interfaces for Synchronous Optical Channel Service are as set forth in 15.2.2(C)(8) following

The following network channel interfaces (NCIs) define the bit rates that are available for a synchronous optical channel:

<u>NCI</u>	Bit Rate		
FCF-B	155.52 Mbps	(OC3, OC3c)	
FCF-D	622.08 Mbps	(OC12)	
FCF-F	2.488 Gbps	(OC48)	(N)
FCF-G	9.62 Gbps	(OC192)	(N)

Transmittal No. 225

#### 7. <u>Special Access Service</u> (Cont'd)

- 7.11 Synchronous Optical Channel Service (Cont'd)
  - 7.11.3 SOCS Rate Regulations I

The Telephone Companies offering SOCS under Rate Regulations I following are indicated in the carrier list at Section 7.1.1.B preceding.

(C)

SOCS Channel Terminations, Channel Mileage Terminations and Channel Mileage Facility provided under SOCS Rate Regulations I are provided pursuant to Special Access rate regulations under Section 7.2 preceding. SOCS Optional Features and Functions are offered under the following regulations.

#### (A) Customer Node

A Customer Node charge applies when the Telephone Company provides terminal equipment at the customer designated premises for termination of a SOCS Channel Termination. Such equipment may be used to convert the signal from an optical to electrical format. The Customer Node charge is determined by the level of optical service (i.e., OC3, OC3c or OC12) delivered to the premises. Each Customer Node must be configured with one or more Customer Premises Ports. Rates and charges for the Customer Node are as set forth in 17.3.11 following.

(T)

<sup>(</sup>C)

- 7. <u>Special Access Service</u> (Cont'd)
  - 7.11 <u>Synchronous Optical Channel Service</u> (Cont'd)
    - 7.11.3 SOCS Rate Regulations I (Cont'd)
      - (B) <u>Customer Premises Port</u>

Customer Premises Port charges apply in conjunction with the Customer Node charge. Each Customer Premises Port provides the interface to derive a lower capacity service at the customer premises. The type and quantity of ports is determined by the customer and is based on the type of Customer Node selected and the number of DS1, DS3, STS-1 and/or OC3/OC3c channels ordered. Customer Premises Ports are available at the following speeds:

Customer Premises Port	Speed
OC3, OC3c	155.52 Mbps
STS-1	51.84 Mbps
DS3	44.736 Mbps
DS1	1.544 Mbps

#### (C) <u>Add/Drop Multiplexing</u>

An Add/Drop Multiplexing Central Office Port charge applies to the interface provided at a Telephone Company wire center for the purpose of adding or dropping lower capacity services from Synchronous Optical Channel Service Channel Termination or Channel Mileage transport facilities. Central Office Ports are available at the following speeds:

Speed
155.52 Mbps
44.736 Mbps
1.544 Mbps

OC12 service may only be multiplexed to OC3/OC3c channels.

When an OC3 channel is derived from an OC12 service and is further multiplexed to obtain DS3 service, a DS3 port charge will apply in addition to the OC3 port charge. When a DS3 channel is derived from an OC3 service and is further multiplexed to obtain DS1 service, a DS3 to DS1 Multiplexing charge as set forth in 17.3.8(D)(1) will apply in addition to the DS3 port charge. When a DS1 channel is directly derived from an OC3 service, a DS1 port charge will apply. When a DS1 channel is further multiplexed to a lower level signal, a DS1 to Voice Grade Multiplexing charge as set forth in 17.3.8(D)(1) will also apply. Rates and charges for the Central Office Port are as set forth in 17.3.11(E)(2) following.

Transmittal No. 129

(T)

(T)

(N)

(N)

### ACCESS SERVICE

- 7. <u>Special Access Service</u> (Cont'd)
  - 7.11 Synchronous Optical Channel Service (Cont'd)
    - 7.11.3 SOCS Rate Regulations I (Cont'd)
      - (D) <u>Shared SONET Ring Interoffice Transport</u>
        - (1) Shared SONET Ring Interoffice Transport (SSRIT) is a nonchargeable optional feature which provides interoffice transmission of a Synchronous Optical Channel Service over a SONET-based facility deployed in a ring configuration. Shared SONET Ring Interoffice Transport provides increased reliability and functionality using a self-healing ring topology designed to continually monitor service quality, detect any failure within the system, and automatically self-heal within 50 milliseconds around the point of failure by switching to a protect path to ensure the flow of services between locations within the selfhealing ring.
          - (a) SSRIT will not be provisioned via STM or other SOCS equivalent products.
        - (2) Shared SONET Ring Interoffice Transport is provided for the interoffice portion of Synchronous Optical Channel Service, subject to availability of SONET ring facilities. The wire centers offering Shared SONET Ring Interoffice Transport are identified in NATIONAL EXCHANGE CARRIER ASSOCIATION, INC., WIRE CENTER INFORMATION, TARIFF F.C.C. NO. 4.
        - (3) The Shared SONET Ring Interoffice Transport optional feature may be ordered at the same time the Synchronous Optical Channel Service is ordered or it may be ordered as an addition to an existing Synchronous Optical Channel Service. The customer must agree to out-of-service periods required to add this feature to an existing Synchronous Optical Channel Service. The charges for the Shared SONET Ring Interoffice Transport optional feature are as set forth in 7.2.2.(C)(3) preceding.

(C)

(C)

(T)

### ACCESS SERVICE

- 7. <u>Special Access Service</u> (Cont'd)
  - 7.11 Synchronous Optical Channel Service (Cont'd)
    - 7.11.3 SOCS Rate Regulations I (Cont'd)
      - (E) DSL Access Service Connection
        - (1) The DSL Access Service Connection function provides for the interconnection of an OC3, OC3c, OC12 or 100 Mbps Ethernet or Synchronous Optical Channel Service with ADSL Access Service as described in 8.1 or 16.2.1, following, and with SDSL Access Service as described in 16.3.1, following, provided by the Telephone Company under this tariff. The function also provides for the interconnection of an OC3, OC3c or OC12 Synchronous Optical Channel Service with a wireline broadband Internet transmission access service provided on a non-tariffed, common carrier basis.

Rates and charges for the DSL Access Service Connection function are as set forth in 17.3.11, following. This function applies to each OC3, OC3c or OC12 Synchronous Optical Channel or 100 Mbps Ethernet Channel terminated at a DSL Access Service Connection Point.

- (F) High Speed Internet (HSI) Access Service Connection
  - (1) The High Speed Internet (HSI) Access Service Connection function provides for the interconnection of an OC3, OC3c, OC12 or 100 Mbps Ethernet Synchronous Optical Channel Service with HSI Access Service as described in 16.6.1, following.

Rates and charges for the HSI Access Service Connection function are as set forth in 17.3.10, following. This function applies to each OC3, OC3c or OC12 Synchronous Optical Channel or 100 Mbps Ethernet Channel terminated at an HSI Access Service Connection Point.

(N)

#### ACCESS SERVICE

#### 7. <u>Special Access Service</u> (Cont'd)

- 7.11 <u>Synchronous Optical Channel Service</u> (Cont'd)
  - 7.11.4 SOCS Rate Regulations II

The Telephone Company(ies) listed below offers SOCS under the following rate regulations, SOCS Rate Regulations II herein.

Smart City Telecommunications LLC d/b/a Smart City Telecom

SOCS Channel Terminations, Channel Mileage Terminations and Channel Mileage Facility provided under SOCS Rate Regulations II are provided pursuant to Special Access rate regulations under Section 7.2. preceding. SOCS Optional Features and Functions are offered under the following regulations.

(A) <u>Channel Interfaces</u>

Channel Interface Charges consist of the following:

- Central Office Channel Interfaces
- Customer Interfaces

Channel interfaces are required for SOCS based upon the following guidelines:

- (1) Channel interfaces are required at both the customer's location and the serving wire center for SOCS local channel systems and at both termination points of a SOCS interoffice channel, except as specified in (2) following.
- (2) A SOCS central office channel interface is not required for a SOCS local channel system with optical termination in the serving wire center. A SOCS local channel system with optical termination in the serving wire center may connect in one of the following ways:
- to another SOCS channel termination or interoffice channel at the compatible optical level, or
- to a compatible optical level channel interface from a higher level SOCS channel termination or interoffice channel.

A SOCS customer interface is not required for a SOCS channel termination with optical termination at the customer designated premises. A SOCS channel termination with optical termination at the customer designated premises must be connected in the following way:

• to a customer provided channel at the compatible optical level.

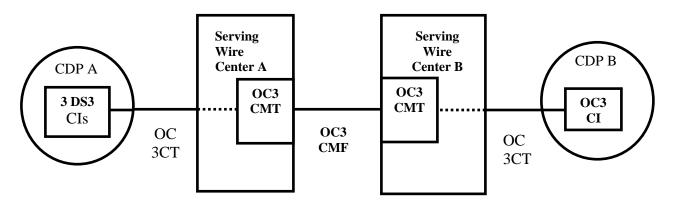
- 7. <u>Special Access Service</u> (Cont'd)
  - 7.11 Synchronous Optical Channel Service (Cont'd)
    - 7.11.4 SOCS Rate Regulations II (Cont'd)
      - (A) <u>Channel Interfaces</u> (Cont'd)
        - (3) Channel Interfaces are available at 2 Wire and 4 Wire capacities.
        - (4) OC12 service local channel systems require a 28 DS1, STS1, or OC3 channel system in addition to DS1 channel interfaces in the central office to derive DS1 channels in the serving wire center.
        - (5) OC3 SOCS local channel systems which require a DS3 termination at one location and DS1 terminations at the other, have two options available:
        - A DS3 channel interface at the customer location and a 28 DS1 channel system in addition to DS1 channel interfaces at the serving wire center, or
        - A DS3 (asymmetrical with DS1) interface at one termination point and DS1 channel interfaces at the other termination point.
        - (6) For SOCS interoffice channel systems the following are applicable:
        - A 28 DS1 channel system in addition to DS1 channel interfaces provides DS1 channel termination capability with SOCS.
        - An OC3 channel system in addition to DS1 channel interfaces provides DS1 channel termination capability with OC3 and OC12 SOCS.

(N)

- 7. <u>Special Access Service</u> (Cont'd)
  - 7.11 <u>Synchronous Optical Channel Service</u> (Cont'd)
    - 7.11.4 SOCS Rate Regulations II (Cont'd)
      - (B) <u>Sample Application of SOCS Rate Elements</u>

#### **Diagram** A

Connection between Customer Designated Premises (CDPs) served by different Company Wire Centers (assumes interstate connection by another service from one of the CDPs)



Synchronous Optical Channel Service Charges:

- 3 DS3 CIs (Customer Interface between OC3 Local Channel and 3 customer DS3s)
- 2 OC3 CTs- (Channel Terminations including mileage charges in excess of first ½ mile for each CT)\*
- 2 OC3 CMTs (Channel Terminations)
- 1 OC3 CMF (Channel Mileage Facility at applicable mileage)
- 1 OC3 CI (Customer Interface between OC3 LC and customer OC3 or STS-1)
- Note: Because an OC3 channel is established from CDP A to CDP B, there is no requirement for a Central Office Channel Interface.

\* The Channel Termination charges will be based on the rates established for Channel Terminations without optical customer termination or optical central office termination because Customer Interfaces are provided by the Telephone Company at both customer designated premises at the applicable Customer Interface rate. See Section 7.2.1(A)(1) regarding rate regulations applicable to Channel Terminations for Telephone Companies providing Synchronous Optical Channel Service under SOCS Rate Regulations II.

(N)

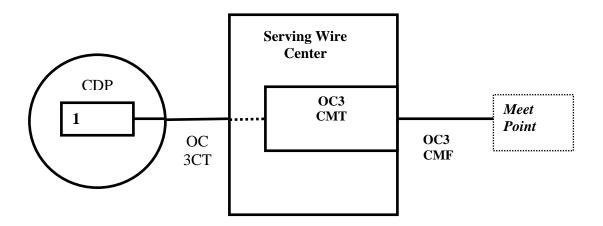
(N)

#### ACCESS SERVICE

- 7. <u>Special Access Service</u> (Cont'd)
  - 7.11 Synchronous Optical Channel Service (Cont'd)
    - 7.11.4 SOCS Rate Regulations II (Cont'd)
      - (B) <u>Sample Application of SOCS Rate Elements</u> (Cont'd)

#### **Diagram B**

Connection between Customer Designated Premises (CDP) to Company Wire Center with connection to Interexchange Carrier or other Telecommunications Service Provider.



Synchronous Optical Channel Service Charges:

- 1 OC3 CT- (Channel Termination including mileage charges in excess of first ½ mile\*)
- 1 OC3 CMT (Channel Mileage Termination)
- 1 OC3 CMF (Channel Mileage Facility to Meet Point at applicable mileage)

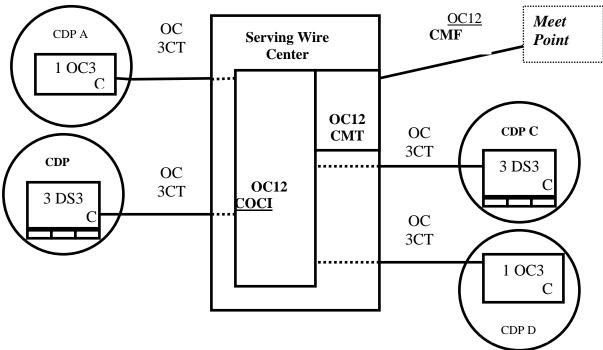
\* The Channel Termination charge will be based on the rate established for a Channel Termination with an optical customer termination and/or optical central office termination because neither a Customer Interface nor a Central Office Channel Interface is provided by the Telephone Company at the customer designated premises at the applicable Customer Interface rate. See Section 7.2.1(A)(1) regarding rate regulations applicable to Channel Terminations for Telephone Companies providing Synchronous Optical Channel Service under SOCS Rate Regulations II.

\*\* Customer provides compatible synchronous optical channel connection at CDP.

- 7. <u>Special Access Service</u> (Cont'd)
  - 7.11 <u>Synchronous Optical Channel Service</u> (Cont'd)
    - 7.11.4 SOCS Rate Regulations II (Cont'd)
      - (B) <u>Sample Application of SOCS Rate Elements</u> (Cont'd)

#### **Diagram** C

Connection between four Customer Designated Premises (CDPs) to Company Wire Center with connection to Interexchange Carrier or other Telecommunications Service Provider.



Synchronous Optical Channel Service Charges:

- 1 OC12 CMT (Channel Mileage Termination)
- 1 OC12 CMF (Channel Mileage Facility to Meet Point at applicable mileage)
- 1 OC12 COCI (Central Office Channel Interface)
- 4 OC3 CTs- (Channel Terminations including mileage charges in excess of first ½ mile for each CT\*)
- 2 OC3 CIs (Customer Interfaces for CDP A and CDP B)
- 6 DS3 CIs (Customer Interfaces between OC3 Local Channels and CDP CPE DS3s at CDP B and CDP D)

\* The Channel Termination charges will be based on the rates established for Channel Terminations without optical customer termination or optical central office termination because each Channel Termination has a at least a Customer Interface provided by the Telephone Company at the customer designated premises at the applicable Customer Interface rate. See Section 7.2.1(A)(1) regarding rate regulations applicable to Channel Terminations for Telephone Companies providing Synchronous Optical Channel Service under SOCS Rate Regulations II.

Issued: March 12, 2004

(N)

- 7. <u>Special Access Service</u> (Cont'd)
  - 7.11 Synchronous Optical Channel Service (Cont'd)
    - 7.11.5 Synchronous Digital Hierarchy

The Telephone Company listed below offers Synchronous Digital Hierarchy under the following regulations.

TeleGuam Holdings, LLC

7.11.5.1 <u>General</u>

Synchronous Digital Hierarchy (SDH) is a standard technology for synchronous data transmission over optical channel service. SDH is similar to SONET in both technology types transport digital signals. Whereas SONET frame format is STS, the SDH frame format is Synchronous Transport Module (STM). Due to the synchronous mode of operation STM allows low-order multiplex systems to be inserted in higher hierarchy levels and removed again via add and drop. The SDH protocol is time-division multiplexing ensuring a constant stream of data.

### 7.11.5.2 <u>Service Description</u>

SDH is a packet transport service which is offered standard interface rates in accordance with International Telecommunications Union (ITU) Recommendation G.707. Because SDH and SONET are technologically comparable the billed and billing elements of SDH mirror those of SONET. The conversion equivalency of frame formats is depicted in the chart below and rates are identified in Section 17.

SDH Frame Format	SONET Equivalent Format	Data Rate
STM-1	OC3	155.52 Mbps
STM-4	OC12	622.08 Mbps
STM-16	OC48	2.488 Gbps
STM-64	OC192	9.62 Gbps

#### 7.11.5.3 Add/Drop Multiplexing

Add/Drop Multiplexing (ADM) provides a type of multiplexing function in Connection with SDH Service that allows lower level signals to be added or dropped from a SDH optical channel within a Telephone Company wire center.

Transmittal No. 225

(N)

- 7. <u>Special Access Service</u> (Cont'd)
  - 7.11 <u>Synchronous Optical Channel Service</u> (Cont'd)
    - 7.11.5 <u>Synchronous Digital Hierarchy</u> (Cont'd)
      - 7.11.5.3 <u>Add/Drop Multiplexing</u> (Cont'd)

The Add/Drop Mutiplexing Central Office Port charge specified in Section 17.3.11 following, applies to the interface provided at a Telephone Company wire center for the purpose of adding or dropping lower capacity services from Synchronous Digital Hierarchy STM Circuits. Central Office Ports are available at the following speeds:

<u>STM</u> <u>Circuit</u>	<u>Speed</u>	<u>ADM Maximum</u> <u>Allowable</u>	<u>Multiplex To</u> Options <sup>1</sup>
		<u>Quantity</u>	
STM-64	9.62 Gbps	4	STM-16/OC48
STM-64	9.62 Gbps	16	STM-4/OC12
STM-64	9.62 Gbps	64	STM-1/OC3
STM-16	2.488 Gbps	4	STM-4/OC12
STM-16	2.488 Gbps	16	STM-1/OC3
STM-4	622.08 Mbps	4	STM-1/OC3
STM-4	622.08 Mbps	12	DS-3
STM-1	155.52 Mbps	3	DS-3
STM-1	155.52 Mbps	83	DS-1

<sup>1</sup> Ethernet Transport Service is an acceptable option for Add/Drop Multiplexing for all STM Circuit levels. In lieu of the ADM Central Office Port Charge an additional ETS Port Charge will apply at the ordered ETS circuit level for all requests to multiplex STM circuits to ETS.

(N)

(N)

 $(\mathbf{x})$ 

(C)

(C)

(X)

## ACCESS SERVICE

### 7. <u>Special Access Service</u> (Cont'd)

#### 7.12 Digital Access Cross Connect Service

### 7.12.1 Service Description

Digital Access Cross Connect Service (DACCS) allows a customer to connect or disconnect a single or multiple switched and/or special service circuits to an access customer's interstate network. Such connections and disconnections must be performed by Company personnel based on an order received from the Customer. DACCS can only be ordered by those Customers of the Company already subscribing to High Capacity special access service (see Section 7 preceding) and will only be provided at a DS1 to DS1 cross-connect level.

DACCS is available from Telephone Companies indicated as offering DACCS at Section 7.1.1.B preceding. Rates and charges for DACCS are set forth in 17 following for the respective Telephone Companies offering DACCS.

The customer is responsible for providing the terminal equipment required for DACCS.

A Customer may differentiate the types of services that DACCS is to be used for. For example, a Customer may elect to use some of the capacity to cross-connect switched access services and some of the capacity to cross-connect with special access services. When provided as shared use, the Customer must provide the Telephone Company with the number of channels cross-connected to switched access services. The Company will use the number of channels cross-connected to switched access services to apply percent interstate usage (PIU) factors as set forth in section 2 preceding. When the cross-connect is provided as shared use and the Customer does not furnish the Company with the channels used to crossconnect with switched access service, the Company will, for purposes of PIU factor application, designate all channels for the purposes of cross-connect as special.

### 7.12.2 Service Configuration

The service includes an End User Port which permits connection of the end user customer's facilities to the Company's cross-connect equipment. A special access facility (ordered out of Section 7 preceding) is used to connect to the Company's cross-connect equipment. All regulations, rates and charges as specified in Section 7 will apply in addition to the rates and charges associated with DACCS. Connections are available at 1.544 Mbps.

In addition to the monthly charge for an End User Port, a charge will be assessed for any reconfiguration in DACCS ordered by a Customer. There are no restrictions in the number of monthly reconfigurations ordered by a Customer.

(x) Filed under authority of Special Permission No. 98-274 of the Federal Communications Commission.

#### 7. <u>Special Access Service</u> (Cont'd)

7.13 Individual Case Filings

Certain services set forth in Special Access Service, Section 7, are provided on an Individual Case Basis. Rates and charges for Special Access Service provided on an individual Case Basis are set forth in 17.3.9 following.

(N	<b>(</b> 1)	()	()
0	И)	6	x)

Certain material currently found on this page formerly appeared as Original Page 7-62.

(x) Filed under authority of Special Permission No. 98-274 of the Federal Communications Commission.

Issued: December 28, 1998

Effective: January 1, 1999

Vice President-Operations 6315 Seabrook Road, Seabrook, Maryland 20706

### 8. <u>Digital Subscriber Line Access Services</u>

Where offered under this tariff, Digital Subscriber Line Access Services provide transmission services over local exchange service facilities that can be used for simultaneous voice and data communications. Service is provided, where available, between customer designated premises and designated Telephone Company Serving Wire Centers.

### 8.1 <u>Asymmetric Digital Subscriber Line Access Service</u>

The Telephone Companies below will offer ADSL Access Service under the provisions specified in Section 8.1:

Telephone Company	<u>Study</u> <u>Area</u> <u>Code</u>	<u>Non-</u> <u>WRP/WPP</u>	Wholesale Rate Plan (WRP)*	<u>Wholesale</u> <u>Pricing Plan</u> <u>(WPP)**</u>
Gearheart Communications Company, Inc. d/b/a Coalfields Telephone Company	260408		Х	

\*DSL Access Services Wholesale Rate Plan (WRP) regulations are at Section 8.3 following. For the Telephone Companies above indicated as offering ADSL under the WRP, the WRP regulations at Section 8.3 apply in addition to the regulations herein at Section 8.1.

\*\*DSL Access Services Wholesale Pricing Plan (WPP) regulations are at Section 8.4 following. For the Telephone Companies above indicated as offering ADSL under the WPP, the WPP regulations at Section 8.4 apply in addition to the regulations herein at Section 8.1. (D)

#### 8. <u>Digital Subscriber Line Access Services</u> (Cont'd)

### 8.1 <u>Asymmetric Digital Subscriber Line Access Service</u> (Cont'd)

8.1.1 General

Asymmetric Digital Subscriber Line (ADSL) Access Service enables data traffic generated by a customer-provided modem to be transported to a DSL Access Service Connection Point using the Telephone Company's local exchange service facilities. A DSL Access Service Connection Point is an interconnection point designated by the Telephone Company in the NATIONAL EXCHANGE CARRIER ASSOCIATION, INC. Tariff F.C.C. No. 4 at which the customer may interconnect its ADSL Access Service provided by the Telephone Company under this tariff or its wireline broadband Internet transmission service provided on a non-tariffed, common carrier basis with the tariffed, interstate access services described below. The DSL Access Service Connection Point aggregates ADSL Access Service and/or wireline broadband Internet transmission service data traffic from and to suitably equipped Telephone Company Serving Wire Centers (SWCs). The DSL Access Service Connection Point may be located within the operating territory of the Telephone Company for connections to Special Access Services, Frame Relay Access Service, Asynchronous Transfer Mode Cell Relay Access Service (ATM-CRS) or Ethernet Transport Service (ETS). As specified below, the DSL Access Service Connection Point may also be located in the operating territory of another telephone company for connections to special access services, frame relay access service, or Ethernet access service, provided both telephone companies agree to such an arrangement.

(N)

(N)

(C)

(C)

(C)

(C)

(C)

## ACCESS SERVICE

#### 8. <u>Digital Subscriber Line Access Services</u> (Cont'd)

#### 8.1 <u>Asymmetric Digital Subscriber Line Access Service</u> (Cont'd)

8.1.1 <u>General</u> (Cont'd)

When both the ADSL-equipped SWC and its associated DSL Access Service(C)Connection Point are located within the Telephone Company's operating<br/>territory, the customer's ADSL Access Service must be connected to the<br/>customer designated premises of a single telecommunications service provider<br/>(TSP) using the Telephone Company's Special Access Services, Frame Relay<br/>Access Service, ATM-CRS, or ETS provided under this tariff.(C)

When both the ADSL-equipped SWC from which the Telephone Company provides local exchange and exchange access services and its associated DSL Access Service Connection Point are located in the operating territory of an adjacent telephone company, the customer's ADSL Access Service must be connected to the customer designated premises of a single TSP using either equivalent special access service, frame relay access service or Ethernet access service provided by the other telephone company.

When the ADSL-equipped SWC is located within the Telephone Company's operating territory and its associated DSL Access Service Connection Point is located in the operating territory of an adjacent telephone company, the customer's ADSL Access Service must be connected to the customer designated premises of a single TSP using either: 1) equivalent frame relay access service provided by the other telephone company under this tariff and equivalent special access service provided by the other telephone Company under this tariff and equivalent special access service provided by the other telephone company, or 3) a combination of DSL Extended Transport provided by the other telephone company, or 3) a combination of DSL Extended Transport provided by the other telephone company.

When the ADSL-equipped SWC is located within the Telephone Company's operating territory and its associated DSL Access Service Connection Point is located in the operating territory of a non-adjacent telephone company, the customer's ADSL Access Service must be connected to the customer designated premises of a single TSP using either: 1) equivalent frame relay access service provided by the other telephone company or 2) a combination of DSL Extended Transport provided by the Telephone Company under this tariff and equivalent special access service provided by the other telephone company.

Transmittal No. 143

### 8. <u>Digital Subscriber Line Access Services</u> (Cont'd)

- 8.1 <u>Asymmetric Digital Subscriber Line Access Service</u> (Cont'd)
  - 8.1.1 <u>General</u> (Cont'd)

ADSL Access Service is available as two service options, i.e., ADSL Voice-Data and ADSL Data-Only.

- (A) The ADSL Voice-Data option provides transmission of data signals using the Telephone Company's existing local exchange service line. The Telephone Company may offer one or more of the following peak data transmission speeds where technically feasible: 384 kbps upstream/512 kbps downstream, 512 kbps upstream/1.5 Mbps downstream, 768 kbps upstream/3 Mbps downstream, 512 kbps upstream/6 Mbps downstream, 1 Mbps upstream/6 Mbps downstream, 1 Mbps upstream/8 Mbps downstream, 1.5 Mbps upstream/10Mbps downstream, 2 Mbps upstream/12 Mbps downstream, 2 Mbps upstream/15 Mbps downstream, 3 Mbps upstream/15 Mbps downstream, 5 Mbps upstream/50 Mbps downstream, or 10 Mbps upstream/100 Mbps downstream. The ADSL Voice-Data option may be used for simultaneous voice and data communications.
- (B) The ADSL Data-Only option provides transmission of data signals using the Telephone Company's existing local exchange facilities. The Telephone Company may offer one or more of the following peak data transmission speeds where technically feasible: 384 kbps upstream/512 kbps downstream, 512 kbps upstream/1.5 Mbps downstream, 768 kbps upstream/ 3 Mbps downstream, 512 kbps upstream/6 Mbps downstream, 1 Mbps upstream/6 Mbps downstream, 1 Mbps upstream/8 Mbps downstream, 1.5 Mbps upstream/10Mbps downstream, 2 Mbps upstream/12 Mbps downstream, 2 Mbps upstream/15 Mbps downstream, 3 Mbps upstream/15 Mbps downstream, 5 Mbps upstream/50 Mbps downstream, or 10 Mbps upstream/100 Mbps downstream. The ADSL Data-Only option does not provide the ability to transmit voice communications.

(C) (C) (C)

(C) (C) (C)

(N)

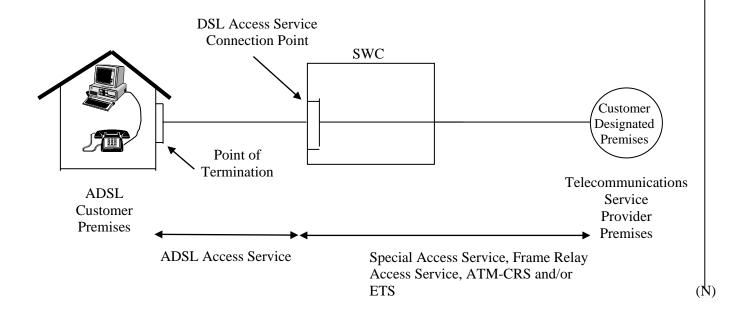
## ACCESS SERVICE

#### 8. <u>Digital Subscriber Line Access Services</u> (Cont'd)

- 8.1 <u>Asymmetric Digital Subscriber Line Access Service</u> (Cont'd)
  - 8.1.1 <u>General</u> (Cont'd)

A generic view of how ADSL Access Service could be interconnected with a TSP's network is depicted in the figures following. In the first example, the customer's ADSL-equipped Serving Wire Center and associated DSL Access Service Connection Point are located in the same office within the Telephone Company's operating territory. The ADSL Access Service customer orders ADSL Access Service pursuant to the provisions specified in this section. The ADSL Access Service, Asynchronous Transfer Mode Cell Relay Access Service (ATM-CRS) and/or Ethernet Transport Service (ETS) pursuant to the provisions specified in Section 7, preceding, and Section 16, following, to connect its customer designated premises to the DSL Access Service Connection Point.

## ADSL ACCESS SERVICE



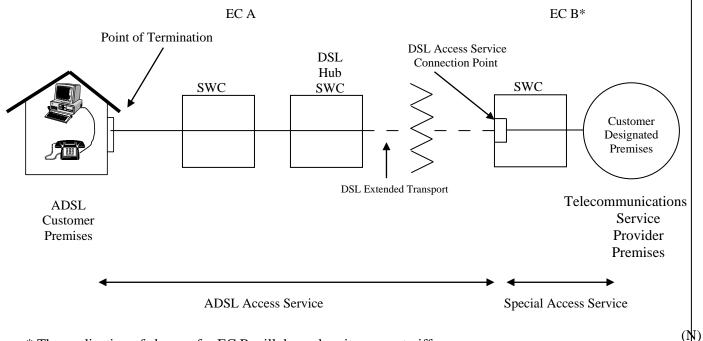
#### 8. <u>Digital Subscriber Line Access Services</u> (Cont'd)

### 8.1 <u>Asymmetric Digital Subscriber Line Access Service</u> (Cont'd)

8.1.1 <u>General</u> (Cont'd)

In the example shown below, the DSL Access Service Connection Point is located outside the Telephone Company's operating territory in an adjacent telephone company's operating territory and the customer's TSP uses special access service to connect its CDP to that DSL Access Service Connection Point. The ADSL Access Service customer orders ADSL Access Service pursuant to the provisions specified in this section. In order to connect its customer designated premises to the DSL Access Service Connection Point, the ADSL Access Service customer's TSP orders DSL Extended Transport from the Telephone Company as specified in this section and equivalent special access service from the adjacent telephone company.

#### ADSL ACCESS SERVICE



\* The application of charges for EC B will depend on its access tariff.

Transmittal No. 129

(N)

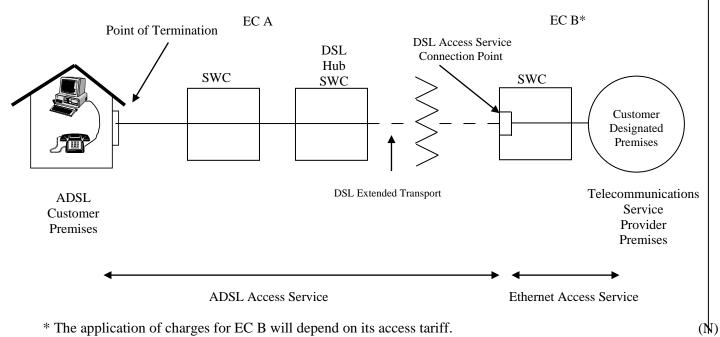
### ACCESS SERVICE

#### 8. <u>Digital Subscriber Line Access Services</u> (Cont'd)

#### 8.1 <u>Asymmetric Digital Subscriber Line Access Service</u> (Cont'd)

8.1.1 General (Cont'd)

In the example shown below, the DSL Access Service Connection Point is located outside of the Telephone Company's operating territory in the operating territory of an adjacent telephone company and the customer's TSP uses Ethernet access service to connect its CDP to that DSL Access Service Connection Point. The ADSL Access Service customer orders ADSL Access Service pursuant to the provisions specified in this section. In order to connect its customer designated premises to the DSL Access Service Connection Point, the ADSL Access Service customer's TSP orders DSL Extended Transport from the Telephone Company as specified in this section and equivalent Ethernet access service from the adjacent telephone company.



### ADSL ACCESS SERVICE

(Ċ)

(N)

## ACCESS SERVICE

### 8. <u>Digital Subscriber Line Access Services</u> (Cont'd)

### 8.1 <u>Asymmetric Digital Subscriber Line Access Service</u> (Cont'd)

- 8.1.2 Limitations
  - (A) ADSL Access Service is available as two service options as described in (T) Section 8.1.1, preceding. Where offered by the Telephone Company and (C) suitable facilities exist, one or more of the following maximum (i.e., from the customer's equipment up to the DSL Access Service Connection Point) and downstream (i.e., from the DSL Access Service Connection Point down to the customer's equipment) speeds.
    - 512 kbps upstream/6 Mbps downstream or 1 Mbps upstream/6 Mbps downstream in compliance with the requirements specified in Technical Reference ANSI T1.413-1998, unless otherwise specified in Section 8.1.6, following.
    - (2) 3 Mbps upstream/15 Mbps downstream in compliance with the requirements specified in Technical Reference ITU-T G.992.5-January 2005.
    - (3) 5 Mbps upstream/50 Mbps downstream in compliance with the requirements specified in Technical References ITU-T G.983.1-January 2005, ITU-T G.983.2-July 2005, ITU-T G.983.3-March 2001, ITU-T G.983.4-November 2001, ITU-T G.984.1-March 2008, ITU-T G.984.1-March 2008, ITU-T G.984.2-March 2003, ITU-T G.984.3-March 2008, ITU-T G.984.4-February 2008, and/or IEEE Std. 802.3-2005, Part 3, Section 5, Clauses 56 through 67.

These peak speeds are not guaranteed by the Telephone Company due to (T) factors that may affect the actual speeds delivered, including the ADSL Access Service customer's distance from the Telephone Company Serving Wire Center, condition of the existing local exchange service facilities, and any capacity limitations in the TSP's network design.

Certain material formerly found on this page now appears on Original 8-8.1.

Transmittal No. 143

Issued: March 17, 2009

#### 8. <u>Digital Subscriber Line Access Services</u> (Cont'd)

#### 8.1 <u>Asymmetric Digital Subscriber Line Access Service</u> (Cont'd)

- 8.1.2. Limitations
  - (B) The Telephone Company does not provide customer premises equipment (T) (M) (CPE) in conjunction with the ADSL Access Service offering.
  - (C) ADSL Access Service may not be used in conjunction with multi-point (T) Special Access Service configurations as described in Section 7.1.3, preceding.
  - (D) ADSL Access Service will be furnished where suitable facilities exist as (T) determined by the Telephone Company. The Telephone Company will identify its ADSL-equipped Serving Wire Centers, DSL Access Service Connection Point Serving Wire Centers, and, if applicable, DSL Transport Hub Serving Wire Centers in the NATIONAL EXCHANGE CARRIER ASSOCIATION, INC. Tariff F.C.C. No. 4.
  - (E) ADSL Access Service will be provided over existing Telephone (T) Company local exchange service facilities. When the customer orders the ADSL Voice-Data option, the rates and regulations for ADSL Access Service are in addition to any rates and regulations that apply for the associated local exchange service line provided under the terms and conditions in the Telephone Company's general and/or local exchange service tariffs. The Telephone Company will automatically disconnect the ADSL Access Service Voice-Data option when the associated local exchange service line is disconnected for any reason. (M)

Certain material currently found on this page previously appeared on Original Page 8-8.

Transmittal No. 143

Issued: March 17, 2009

(C) (C)

## ACCESS SERVICE

### 8. <u>Digital Subscriber Line Access Services</u> (Cont'd)

### 8.1 <u>Asymmetric Digital Subscriber Line Access Service</u> (Cont'd)

- 8.1.2 Limitations (Cont'd)
  - (F) Rates and regulations for Special Access Services, Frame Relay Access (T) Service, Asynchronous Transfer Mode Cell Relay Access Service and Ethernet Transport Service provided under this tariff will apply for the access service(s) provided between the TSP's customer designated premises and the DSL Access Service Connection Point, as described in Section 7, preceding, and Section 16, following.

## 8.1.3 <u>Undertaking of the Telephone Company</u>

The Telephone Company will provide ADSL Access Service at rates and charges as set forth in the applicable rate sections for the Telephone Companies offering the respective services, as follows:

- (A) The Telephone Company will determine if the associated local exchange service line or facilities are suitable for use with the ADSL Access Service option ordered by the customer. Service will not be provided on lines that the Telephone Company determines are not suitable for ADSL Access Service or on lines that produce interference with other services provided by the Telephone Company.
- (B) The Telephone Company, after determining if the facilities are suitable for ADSL Access Service, will notify the customer if any additional CPE is necessary to support ADSL Access Service.
- (C) The Telephone Company will provision and maintain ADSL Access Service from the DSL Access Service Connection Point to the Point of Termination at the ADSL Access Service customer's premises, except as provided for in Section 8.1.5(D), following.
- (D) The Telephone Company will notify the ADSL Access Service customer's TSP when DSL Extended Transport, as described in Section 8.1.5(D), following, is required.

Transmittal No. 143

Issued: March 17, 2009

### 8. <u>Digital Subscriber Line Access Services</u> (Cont'd)

- 8.1 <u>Asymmetric Digital Subscriber Line Access Service</u> (Cont'd)
  - 8.1.4 Obligations of the Customer

In addition to the regulations described in other sections of this tariff, the following provisions apply to ADSL Access Service:

- (A) The customer is responsible for providing the Telephone Company with the necessary information to provision ADSL Access Service (e.g., customer name, telephone number and premises address; billing name and address when different from the customer name and premise address; its internet Protocol (IP) address; and the contact name and telephone number of the TSP with which the customer's ADSL Access Service will interconnect).
- (B) The customer is responsible for providing and maintaining all required Customer provided equipment (CPE), which is compatible with ADSL Access Service and complies with the applicable Technical References specified in Section 8.1.2(A), preceding.
- (C) Where required, the ADSL Access Service customer's TSP will order DSL Extended Transport from each Telephone Company designated DSL Transport Hub to its associated DSL Access Service Connection Point as described in 8.1.5(D), following.

(C) (C)

#### 8. <u>Digital Subscriber Line Access Services</u> (Cont'd)

- 8.1 <u>Asymmetric Digital Subscriber Line Access Service</u> (Cont'd)
  - 8.1.2 <u>Rate Regulations (Cont'd)</u>

This section contains the regulations governing the rates and charges that apply for ADSL Access Service. Regulations governing the rates and charges for the Special Access Services, Frame Relay Access Service, Asynchronous Transfer Mode Cell Relay Access Service and Ethernet Transport Service provided under this tariff used in conjunction with ADSL Access Service are as specified in Section 7, preceding, and Section 16, following.

(A) <u>Minimum Period</u>

The minimum period for which ADSL Access Service is provided to a customer and for which charges are applicable is one month.

(B) <u>Moves</u>

A move involves a change in the physical location of one of the following:

- The Point of Termination at the ADSL Access Service customer designated premises
- The ADSL Access Service customer designated premises

The provisions for moves of ADLS Access Service are the same as those described in Section 7.2.3, preceding, except that an Access Order Charge will not apply to move orders for the ADSL Access Service Voice-Data Option.

(N)

Transmittal No. 129

#### 8. <u>Digital Subscriber Line Access Services</u> (Cont'd)

### 8.1 <u>Asymmetric Digital Subscriber Line Access Service</u> (Cont'd)

- 8.1.5 <u>Rate Regulations</u>
  - (C) <u>Temporary Suspension of Service</u>

When the associated local exchange service line over which the ADSL Voice-Data option is provided is temporarily suspended, the ADSL Access Service and one-half of the ADSL Line Charge monthly rate will be temporarily suspended for the time period that the associated local exchange service is suspended.

## (D) DSL Extended Transport

DSL Extended Transport is required when: 1) the Telephone Company providing ADSL Access Service locates its DSL Access Service Connection Point outside its operating territory in the operating territory of another telephone company and 2) the ADSL Access Service customer's TSP connects its customer designated premises to the DSL Access Service Connection Point using Special Access Service described in Section 7, preceding, or equivalent special access service provided by the other telephone company.

DSL Extended Transport is also required when: 1) the Telephone Company providing ADSL Access Service locates its DSL Access Service Connection Point outside its operating territory in the operating territory of an adjacent telephone company and 2) the ADSL Access Service customer's TSP connects its customer designated premises to the DSL Access Service Connection Point using Ethernet Transport Service described in Section 16, following, or equivalent Ethernet access service provided by the adjacent telephone company.

(N)

(N)

#### 8. <u>Digital Subscriber Line Access Services</u> (Cont'd)

#### 8.1 <u>Asymmetric Digital Subscriber Line Access Service</u> (Cont'd)

- 8.1.5 Rate Regulations
  - (D) <u>DSL Extended Transport</u> (Cont'd)

DSL Extended Transport provides the TSP with a virtual circuit path between a Telephone Company-designated DSL Transport Hub and its associated DSL Access Service Connection Point location. The Telephone Company must designate at least one DSL Transport Hub SWC location within its operating territory when it locates a DSL Access Service Connection Point outside its operating territory. The DSL Transport Hub aggregates ADSL Access Services data traffic within the operating territory of the Telephone Company providing the DSL Access Service.

DSL Extended Transport is available between:

1) a DSL Transport Hub SWC and its associated DSL Access Service Connection Point SWC located within the United States when the ADSL customer's TSP connects its CDP to the DSL Access Service Connection Point using special access services, 2) a DSL Transport Hub SWC and a cross border connection point located within the United States when the Telephone Company has located its associated DSL Access Service Connection Point in Canada and the ADSL customer's TSP connects its CDP to the DSL Access Service Connection Point using special access services, and 3) a DSL Transport Hub SWC and its associated DSL Access Service Connection Point SWC located in an adjacent telephone company's operating territory when the ADSL customer's TSP connects its CDP to the DSL Access Service Connection Point using Ethernet access service.

Transmittal No. 129

#### 8. <u>Digital Subscriber Line Access Services</u> (Cont'd)

## 8.1 <u>Asymmetric Digital Subscriber Line Access Service</u> (Cont'd)

- 8.1.5 <u>Rate Regulations</u>
  - (D) <u>DSL Extended Transport (Cont'd)</u>

Where required, DSL Extended Transport is used to transmit ADSL data traffic. DSL Extended Transport is available at a speed of 1.544 Mbps when used in conjunction with special access service and at speeds of 10 Mbps, 20 Mbps, 50 Mbps, 100 Mbps, 500 Mbps and 1 Gbps when used in conjunction with Ethernet access service. The TSP is responsible for determining and (ordering the number of DSL Extended Transport virtual circuit paths it requires to meet its end users' data transmission needs. The TSP must place an order for at least one 1.544 Mbps DSL Extended Transport virtual circuit path, where required, when it places the order for Special Access Service (or equivalent special access service) to connect its customer designated premises to the DSL Access Service Connection Point. The TSP must place an order for at least one 10 Mbps DSL Extended Transport virtual circuit path, where required, when it places the order for Ethernet Transport Service (or equivalent Ethernet access service) to connect its customer designated premises to the DSL Access Service Connection Point. An Access Order Charge applies per order for the installation of DSL Extended Transport.

When the DSL Access Service Connection Point is located in Canada, DSL Extended Transport will be furnished by the Telephone Company to a cross border connection point located in the United States. DSL Extended Transport from the cross border connection point to the DSL Access Service Connection Point will be provided by the Canadian telephone company. The Telephone Company will work cooperatively with the TSP and Canadian telephone company for the provisioning of DSL Extended Transport in Canada. Rates and regulations defined in this section only apply to that portion of the service between the DSL Transport Hub and the cross border connection point.

Transmittal No. 129

(N)

### ACCESS SERVICE

- 8. <u>Digital Subscriber Line Access Services</u> (Cont'd)
  - 8.1 <u>Asymmetric Digital Subscriber Line Access Service</u> (Cont'd)
    - 8.1.5 <u>Rate Regulations</u>
      - (D) <u>DSL Extended Transport (Cont'd)</u>
        - (1) <u>Mileage Measurement</u>
          - (a) The mileage to be used to determine the monthly charges for each DSL Extended Transport virtual circuit path is calculated using the airline distance between each DSL Transport Hub and its associated DSL Access Service Connection Point when both locations are within the United States. To determine the applicable monthly charges, first compute the mileage using the V&H coordinates method, as described in the NATIONAL EXCHANGE CARRIER ASSOCIATION. INC. TARIFF F.C.C. No. 4. When the calculation results in a fraction of a mile, always round up to the next whole mile before determining the total mileage and applying the rates. Once the total mileage for each path is determined, multiply the number of miles times the DSL Extended Transport per mile rates specified in Section 17, following.

The following example is an illustrative mode, only provided for the purpose of clarification. Actual charges will vary, dependent upon the effective DSL Extended Transport per mile rates specified in Section 17, following.

Example:

- TSP orders two 1.544 Mbps DSL extended Transport paths between a DSL Transport HUB SWC and the associated DSL Access Service Connection Point SWC. Both SWCs are located within the United States.
  - Total mileage between the SWCs is calculated at 28.4 miles.

Transmittal No. 129

(N)

 $(\mathbb{N})$ 

### ACCESS SERVICE

- 8. <u>Digital Subscriber Line Access Services</u> (Cont'd)
  - 8.1 <u>Asymmetric Digital Subscriber Line Access Service</u> (Cont'd)
    - 8.1.5 <u>Rate Regulations</u>
      - (D) <u>DSL Extended Transport (Cont'd)</u>
        - (1) <u>Mileage Measurement</u> (Cont'd)

Monthly charges for DSL Extended Transport are determined as follows:

- Fractional mileage rounded up to the next whole mile equals 29 miles.
- First 25 miles x \$0.00 per mile equals \$0.00 per path.
- Total mileage charges for DSL Extended Transport in this example equal \$122.48 per month (i.e., \$61.24 x two paths).
- (b) The mileage to be used to determine the monthly charges for each DSL Extended Transport virtual circuit path between a DSL Transport Hub and a cross border connection point is specified below. To calculate the monthly charges for each path, multiply the number of miles between the DSL Transport Hub and the cross border connection point times the DSL Extended Transport per mile rates specified in Section 17, following. The portion of the DSL Extended Transport furnished from the cross border connection point to the DSL Access Service Connection Point is the responsibility of the TSP and is not covered in this tariff as described in Section 8.1.5(D), above.
  - The number of miles to be used for rating DSL Extended Transport provided under this tariff between the Ketchikan Public Utilities DSL Transport Hub SWC and the Garnet Point, AK cross border connection point is 60 miles.

Transmittal No. 129

Effective: June 30, 2007

## 8. <u>Digital Subscriber Line Access Services</u> (Cont'd)

## 8.1 <u>Asymmetric Digital Subscriber Line Access Service</u> (Cont'd)

- 8.1.5 <u>Rate Regulations</u>
  - (E) <u>Rate Categories</u>

There are two types of rates and charges applicable to ADSL Access (C) Service. These are a monthly rate, and a nonrecurring charge. (C)

The monthly rate for the ADSL Line Charge applies each month or fraction thereof for each ADSL Voice-Data option and ADSL Data-Only option ordered by the customer. The monthly rate for DSL Extended Transport applies each month or fraction thereof for each virtual circuit path as described in Section 8.1.5(D), preceding.

A nonrecurring charge applies for each ADSL Voice-Data and ADSL Data-Only option ordered by the customer for the installation of ADSL Access Service. The nonrecurring charge will be waived for each new ADSL Voice-Data option and ADSL Data-Only option Access Line ordered when the customer commits to retain the ADSL Access Line for a minimum period of 12 months following installation of service. If the ADSL Access Line is disconnected for any reason prior to the end of the 12-month minimum commitment period other than for ADSL service conversion as described below, the Telephone Company will bill the customer an amount equal to the waived nonrecurring charge.

Except as otherwise specified in Section 8.1.5(E), below, changes to an existing ADSL Access Service will be treated as a discontinuance of the existing service and an installation of a new service. Such changes include an ADSL service conversion or a change of TSP. A nonrecurring installation charge will apply per ADSL Access Service line for this work activity.

(C)

(C) | (C)

(D)

(D)

(N)

## ACCESS SERVICE

## 8. <u>Digital Subscriber Line Access Services</u> (Cont'd)

## 8.1 <u>Asymmetric Digital Subscriber Line Access Service</u> (Cont'd)

- 8.1.5 <u>Rate Regulations</u>
  - (E) <u>Rate Categories (Cont'd)</u>

ADSL service conversions include change of a service option (i.e., replacing ADSL Voice-Data with ADSL Data-Only, or vice versa), any change of a speed level (e.g., replacing ADSL Voice-Data 512 kbps with ADSL Voice-Data 1 Mbps), or any combination of a simultaneous change of service option and speed level (e.g., replacing ADSL Voice-Data 512 kbps with ADSL Data-Only 1 Mbps). When a customer orders an ADSL service conversion but has not met its 12-month minimum commitment on the existing ADSL service, the Telephone Company will not bill the previously waived nonrecurring charge if the customer commits to a new minimum 12-month period for the newly converted ADSL service. (C)

The following administrative changes will be made without charge to the customer:

- Change of customer premises address when the change of address is not a result of a physical relocation of equipment,
- Change in billing data (name, address or contact name or telephone),
- Change of billing account number,
- Change of agency authorization that requires
- no changes to the Telephone Company's network,
- Change in the ADSL Access Service customer's existing IP (N) address when requested by the customer's TSP,
- Change to limit the data speed delivered over the customer's existing ADSL Access Service line when requested by the customer's TSP,
- Change of customer contact name or telephone number, and
- Change of jurisdiction.

### 8. <u>Digital Subscriber Line Access Services</u> (Cont'd)

### 8.1 <u>Asymmetric Digital Subscriber Line Access Service</u> (Cont'd)

- 8.1.5 <u>Rate Regulations</u>
  - (E) <u>Rate Categories (Cont'd)</u>

Rates and charges are as set forth in Section 17, following, for ADSL Access Service, ADSL Access Service under the DSL Access Services Wholesale Rate Plan described in Section 8.3, when offered by the Telephone Company and ADSL Access Service under the DSL Access Services Wholesale Pricing Plan as described in Section 8.4, when offered by the Telephone Company. Additionally, rates and charges are as set forth in Section 17 for the DSL Extended Transport.

The nonrecurring installation charge will be waived for any ADSL (X) (N) Access Service installed after March 31, 2020 for teleworking or remote schooling due to the President's declaration of a national emergency related to the COVID-19 pandemic. This includes ADSL Access Services under the DSL Access Services Wholesale Pricing Plan in Section 8.5.1, following.

The Telephone Company will waive the early termination fee for any ADSL Access Service installed for teleworking or remote schooling due to the President's declaration of a national emergency related to the COVID-19 pandemic that is disconnected prior to satisfying the minimum period.

(x) (N)

(x) Filed under authority of Special Permission No. 20-002 of the Federal Communications Commission

### 8. <u>Digital Subscriber Line Access Services</u> (Cont'd)

### 8.1 <u>Asymmetric Digital Subscriber Line Access Service</u> (Cont'd)

- 8.1.6 Exceptions
  - (A) The Telephone Companies listed below offer ADSL Access Service as described in 8.1 preceding, with the following exceptions:
    - (1) In lieu of the provision specified in 8.1.3(B), preceding, the Telephone Company, after determining if the facilities are suitable for ADSL Access Service, will notify the customer if the customer's CPE is compatible with the equipment deployed in the Telephone Company's Serving Wire Center and, if any additional CPE is necessary to support ADSL Access Service.
    - (2) In lieu of the provision specified in 8.1.4(B), preceding, the customer is responsible for providing and maintaining all required customer provided equipment (CPE), which is compatible with ADSL Access Service.

Company Name	State	Study Area <u>Number</u>
Chesnee Telephone Company d/b/a Chesnee Communications	SC	240515

Transmittal No. 156

(T)

8.	<u>Digital</u>	Subscriber Line Access Services (Cont'd)	(N)
	8.2	Reserved for Future Use	 (N)

### 8. <u>Digital Subscriber Line Access Services</u> (Cont'd)

#### 8.3 DSL Access Services Wholesale Rate Plan

Telephone Companies providing DSL Access Services Wholesale Rate Plan under this Section are indicated in the following table.

Telephone Company	Study Area Code	ADSL	<u>SDSL</u>
Gearheart Communications Company, Inc. d/b/a Coalfields Telephone Company	260408	Х	

(D)

(N)

## ACCESS SERVICE

#### 8. <u>Digital Subscriber Line Access Services</u> (Cont'd)

- 8.3 DSL Access Services Wholesale Rate Plan
  - 8.3.1 General

The telecommunications services offered under the DSL Access Services Wholesale Rate Plan (DSL WRP) are provided at wholesale rates to the customer under the conditions listed below.

- (A) The customer purchases ADSL Access Service as described in Section 8.1, preceding, for the purpose of combining these telecommunications services with its own information service(s) to create a new retail service for sale to its end user customer(s).
- (B) In addition to the obligations specified in Section 8.1.4, preceding, the customer assumes the following obligations:
  - (1) The customer will deal directly with its end user customers with respect to all matters pertaining to the service provided, including marketing, sales, ordering, installation, maintenance, trouble reporting, repair, billing and collections. The customer will not direct its end users to contact the Telephone Company for any aspect of the service the customer provides.
  - (2) The customer will submit orders for ADSL Access Service to the Telephone Company in a format and manner designated by the Telephone Company.
  - (3) The customer will obtain the appropriate authorization to allow the Telephone Company to provision ADSL Voice-Data Access Service over the customer's end user's existing telephone exchange service line.

#### 8. <u>Digital Subscriber Line Access Services</u> (Cont'd)

#### 8.3 DSL Access Services Wholesale Rate Plan (Cont'd)

8.3.1 <u>General</u> (Cont'd)

When the customer purchases ADSL Access Service under the DSL WRP, the DSL WRP rates and charges in Section 17, following, will apply in lieu of the rates and charges specified in Section 17, following, for ADSL Access Service. The DSL WRP is only available from those Telephone Companies listed in Section 8.3, preceding.

Services provided under the DSL WRP are available under a DSL WRP Monthly Plan, or under a DSL WRP Term Plan described in 8.3.2, below, at the rates and charges specified in Section 17, following.

A monthly charge applies for each ADSL Access Service line covered under the DSL WRP. A nonrecurring charge applies for the installation of each ADSL Access Service line under the DSL WRP. A DSL Network Reconfiguration Charge would apply for each requested reconfiguration for each ADSL Access Service line covered under the DSL WRP.

The Telephone Company will bill the customer an Access Order Charge, per order, to convert in-service ADSL Access Service lines originally purchased under the provisions specified in Sections 8.1, preceding, and 16.3, following, to the DSL WRP, provided the customer obtains written authorization from its end users authorizing such conversions, where necessary. Per line nonrecurring charges specified in Section 17, following, do not apply to conversion of inservice ADSL Access Lines to a DSL WRP.

(N)

(N)

#### 8. <u>Digital Subscriber Line Access Services</u> (Cont'd)

#### 8.3 DSL Access Services Wholesale Rate Plan (Cont'd)

#### 8.3.2 DSL WRP Term Plan

(A) <u>Description</u>

The DSL WRP Term Plan provides the customer with reduced rates based on the length of the customer's term commitment and its selected pricing option. The DSL WRP Term Plan is available for term lengths of one or three years with a choice of two pricing options. As used in this section, a WRP Serving Wire Center (WRP SWC) denotes an ADSL equipped host or standalone end office at which the customer elects to make a term plan commitment. The Telephone Company will establish a separate term plan commitment for each WRP SWC identified in the customer's order. An Access Order Charge applies per order to establish the initial term plan commitment(s).

When the customer subscribes to a DSL WRP Term Plan, all in-service ADSL Access Service lines provided out of and subsequently installed at the WRP SWC, including any lines served by a remote SWC that subtends an associated host SWC covered by a term plan commitment, will be billed the rates and charges specified in Section 17, following, for the length of the term commitment. In addition to the applicable ADSL Line Charges, the customer will be billed a recurring monthly DSL WRP Term Plan Charge for each WRP SWC, as specified in Section 17, following, based on its selected pricing option. The monthly DSL WRP Term Plan Charge does not apply to SWCs designated in the NATIONAL EXCHANGE CARRIER ASSOCIATION, INC. Tariff F.C.C. No. 4 as remote SWCs.

(N)

(N)

#### 8. <u>Digital Subscriber Line Access Services</u> (Cont'd)

- 8.3 DSL Access Services Wholesale Rate Plan (Cont'd)
  - 8.3.2 DSL WRP Term Plan (Cont'd)
    - (A) <u>Description</u> (Cont'd)

If the Telephone Company decreases the rates specified in Section 17, following, during the term of a commitment period, the decreased rates will automatically be applied for the remainder of the current commitment period.

At the end of the DSL WRP Term Plan, the customer may elect to establish a new DSL WRP Term Plan commitment, convert to the rates available under the DSL WRP Monthly Plan, or discontinue service. If the customer does not make an election by the end of the DSL WRP Term Plan, the rates for all in service ADSL Access Service lines will automatically be converted to the rates available under the DSL WRP Monthly Plan specified in Section 17.4.9(G)(1), following. An Access Order Charge will not apply to any election made by the customer at the end of the DSL WRP Term Plan.

A DSL WRP Term Plan is subject to payment for early termination as described in (D), below.

(N)

(N)

- 8. <u>Digital Subscriber Line Access Services</u> (Cont'd)
  - 8.3 <u>DSL Access Services Wholesale Rate Plan (Cont'd)</u>
    - 8.3.2 DSL WRP Term Plan (Cont'd)
      - (B) <u>Upgrades in DSL WRP Term Plan</u>

A customer may terminate a DSL WRP Term Plan without the application of a termination liability charge when the customer replaces its original DSL WRP Term Plan commitment with a new DSL WRP Term Plan commitment provided the length and pricing option of the new DSL WRP Term Plan commitment is equal to or greater than the length and pricing option of the original DSL WRP Term Plan commitment. An Access Order Charge will not apply when the customer replaces an existing DSL WRP Term Plan commitment with a new DSL WRP Term Plan commitment under this provision.

(C) <u>Termination without Liability</u>

A customer may terminate a DSL WRP Term Plan commitment without the application of a termination liability charge if the Telephone Company increases the DSL WRP Term Plan rates described in Section 17, following, during the term of the existing commitment. The customer has 90 days following such rate increase to notify the Telephone Company in writing of its intent to terminate its DSL WRP Term Plan commitment under this section; otherwise, the increased rates will apply for the remainder of the commitment period.

(Ń)

(N)

#### 8. <u>Digital Subscriber Line Access Services</u> (Cont'd)

- 8.3 <u>DSL Access Services Wholesale Rate Plan (Cont'd)</u>
  - 8.3.2 DSL WRP Term Plan (Cont'd)
    - (D) <u>Termination with Liability</u>

If the customer elects to terminate its DSL WRP Term Plan(s) prior to the end of the commitment period for any reason other than specified in (B) or (C), above, a termination liability charge will apply. For each DSL WRP Term Plan terminated prior to the end of the commitment period, the Telephone Company will bill the customer a charge equal to the monthly DSL WRP Term Plan Charge for its selected pricing option as specified in Section 17, following, multiplied by the number of months remaining in each commitment period.

DSL WRP Monthly Plan rates as described in Section 17, following, will apply to all in-service ADSL Access Lines following the early termination of a DSL WRP Term Plan.

(N)

(N)

- 8. <u>Digital Subscriber Line Access Services</u> (Cont'd)
  - 8.3 <u>DSL Access Services Wholesale Rate Plan (Cont'd)</u>
    - 8.3.2 DSL WRP Term Plan (Cont'd)
      - (E) <u>DSL Volume Pricing Commitment Plan</u>

The DSL Volume Pricing Commitment Plan (DSL VPCP) is an optional pricing plan that provides the DSL WRP Term Plan customer with a discount applied against the monthly ADSL Line Charges for lines served by a WRP SWC at which the customer made a DSL WRP Term Plan commitment. In order to subscribe to and retain the DSL VPCP, the customer must have at least one existing DSL WRP Term Plan commitment with the Telephone Company. The amount of the DSL VPCP discount applied is based on the level of the monthly volume commitment selected by the DSL WRP Term Plan customer. The DSL VPCP commitment period is for one year. The DSL VPCP discount does not apply to any rate elements other than the monthly recurring DSL WRP Term Plan Line Charges specified in Section 17, following.

The customer will select its monthly volume commitment level based on its projected number of monthly in-service ADSL Access Service lines served by all WRP SWCs within the Telephone Company's operating territory at which the customer made a DSL WRP Term Plan commitment, i.e., qualifying in-service lines. Qualifying in-service lines also include any ADSL Access Service lines served by any remote SWC that subtends an associated host SWC covered by a DSL WRP Term Plan commitment.

In-service ADSL Access Service lines billed under the WRP Monthly Plan are not eligible for the discount under the DSL VPCP and are not counted towards the customer's achievement of its monthly volume commitment. (N)

(N)

#### 8. <u>Digital Subscriber Line Access Services</u> (Cont'd)

#### 8.3 <u>DSL Access Services Wholesale Rate Plan (Cont'd)</u>

- 8.3.2 DSL WRP Term Plan (Cont'd)
  - (E) <u>DSL Volume Pricing Commitment Plan (Cont'd)</u>

Available DSL VPCP commitment levels and associated discounts are specified in Section 17, following.

The customer may order the DSL VPCP at the same time it establishes a DSL WRP Term Plan commitment or at any time during the term of an existing DSL WRP Term Plan. In both instances, the DSL VPCP discount and commitment apply during the following twelve months. An Access Order Charge will not apply to establish a new or change an existing DSL VPCP.

Each month on the bill date, the Telephone Company will determine if the DSL WRP Term Plan customer achieved its monthly volume commitment level of qualifying in-service ADSL Access Service lines. In any month in which the monthly volume commitment was not met, the Telephone Company will bill the customer a DSL VPCP shortfall charge of \$10.00 per line for each line below its volume commitment level. The following example illustrates the application of the shortfall charge for a DSL WRP Term Plan customer that selected a monthly volume commitment level of 2,500 lines. If on the bill date, the customer had achieved only a total of 2,250 qualifying in-service lines, the Telephone Company would assess a shortfall charge of \$2,500.00 (250 lines x \$10.00 per line). The shortfall charge would be in addition to the applicable discounted billing for the 2,250 qualifying in-service lines. (N)

#### 8. <u>Digital Subscriber Line Access Services</u> (Cont'd)

#### 8.3 <u>DSL Access Services Wholesale Rate Plan (Cont'd)</u>

- 8.3.2 <u>DSL WRP Term Plan</u> (Cont'd)
  - (E) <u>DSL Volume Pricing Commitment Plan (Cont'd)</u>

Upon providing thirty (30) days written notice to the Telephone Company, a customer with an existing DSL VPCP will be permitted to increase its existing volume commitment when it establishes a new twelve-month commitment period at a higher volume commitment level. The DSL VPCP discount associated with the higher level of commitment will apply on a prospective basis during the following twelve months.

Upon providing thirty (30) days written notice to the Telephone Company, a customer with an existing DSL VPCP will be permitted to terminate its existing volume commitment on a prospective basis as described herein. When the customer elects to terminate its existing DSL VPCP prior to the end of the twelve-month commitment period for any reason, it will be prohibited from establishing a new DSL VPCP commitment with the Telephone Company within the ninety (90) days following such termination. During this 90-day period, the customer will not be eligible for any DSL VPCP discounts. Downgrades from a higher volume commitment level to a lower volume commitment level are treated as terminations subject to the provisions in this paragraph.

Upon providing written notice to the Telephone Company within thirty (30) days prior to the end of its twelve-month DSL VPCP commitment period, the customer may opt to renew, increase or decrease its existing DSL VPCP commitment for the next twelve months. If the customer does not notify the Telephone Company of its election, the customer will not be eligible for the DSL VPCP discount following expiration of its existing commitment period.

(N)

(N)

## 8. <u>Digital Subscriber Line Access Services</u> (Cont'd)

## 8.4 DSL Access Services Wholesale Pricing Plan

Telephone Companies providing DSL Access Services Wholesale Pricing Plan (DS: WPP) under this Section are indicated in the following table.

Telephone Company	Study Area Code	<u>ADSL</u>

(D)

(N)

## ACCESS SERVICE

#### 8. <u>Digital Subscriber Line Access Services (Cont'd)</u>

- 8.4 DSL Access Services Wholesale Pricing Plan
  - 8.4.1 <u>General</u>

The telecommunications services offered under the DSL Access Services Wholesale Pricing Plan (DSL WPP) are provided at wholesale rates to the customer under the conditions listed below.

- (A) The customer purchases ADSL Access Service as described in Section 8.1, preceding, for the purpose of combining this telecommunications service with its own information service(s) to create a new retail service for sale to its end user customer(s).
- (B) In addition to the obligations specified in Sections 8.1.4 preceding, the customer assumes the following obligations:
  - (1) The customer will deal directly with its end user customers with respect to all matters pertaining to the service provided, including marketing, sales, ordering, installation, maintenance, trouble reporting, repair, billing and collections. The customer will not direct its end users to contact the Telephone Company for any aspect of the service the customer provides.
  - (2) The customer will submit orders for ADSL Access Service to the Telephone Company in a format and manner designated by the Telephone Company.
  - (3) The customer will obtain the appropriate authorization to allow the Telephone Company to provision ADSL Voice-Data Access Service over the customer's end user's existing telephone exchange service line.

(N)

Transmittal No. 143

Issued: March 17, 2009

Effective: April 1, 2009

#### 8. <u>Digital Subscriber Line Access Services (Cont'd)</u>

#### 8.4 DSL Access Services Wholesale Pricing Plan (Cont'd)

8.4.1 <u>General</u> (Cont'd)

When the customer purchases ADSL Access Service under the DSL WPP, the DSL WPP rates and charges in Section 17, following, will apply in lieu of the rates and charges specified in Section 17, following, for ADSL Access Service. The DSL WPP is only available from those Telephone Companies listed in Section 8.4, preceding.

Services provided under the DSL WPP are available under a DSL WPP Monthly Plan at the rates and charges specified in Section 17, following, or under a DSL WPP Term Plan described in 8.4.2, below, at the rates and charges specified in Section 17, following. A customer with a DSL WPP Term Plan cannot also have a DSL WPP Monthly Plan as all ADSL Access Service lines within the Telephone Company's study area are included in the DSL WPP Term Plan.

An Access Order Charge will not apply:

- To establish a new DSL WPP Monthly Plan, DSL WPP Term Plan or DSL WPP Volume Pricing Plan.
- To change an existing DSL WPP Term Plan or DSL WPP Volume Pricing Plan.
- To convert from an existing DSL WPP Monthly Plan to a DSL WPP Term Plan and vice versa.
- To terminate an existing DSL WPP Monthly Plan, DSL WPP Term Plan, or DSL WPP Volume Pricing Plan.

A monthly charge applies for each ADSL Access Service line covered under the DSL WPP. A nonrecurring charge applies for the installation of each ADSL Access Service line under the DSL WPP.

The Telephone Company will convert in-service ADSL Access Service lines originally purchased under the provisions specified in Sections 8.1, preceding, to the DSL WPP, provided the customer obtains written authorization from its end users authorizing such conversions, where necessary. Per line nonrecurring charges specified in Section 17, following, do not apply to the conversion of inservice ADSL Access Lines to a DSL WPP.

Transmittal No. 143

(Ņ)

#### 8. <u>Digital Subscriber Line Access Services (Cont'd)</u>

#### 8.4 <u>DSL Access Services Wholesale Pricing Plan</u> (Cont'd)

- 8.4.1 DSL WPP Term Plan
  - (A) <u>Description</u>

The DSL WPP Term Plan provides the customer with reduced rates based on the length of the customer's term commitment and its selected pricing plan for all of the customer's ADSL Access Service lines provided in the Telephone Company's study area. The DSL WPP Term Plan is available for term lengths of one or three years with a choice of two pricing plans. The Telephone Company will establish for the customer a single term plan commitment that will apply to all ADSL Access Service lines in the Telephone Company's study area.

When the customer subscribes to a DSL WPP Term Plan, all in-service ADSL Access Service lines provided out of and subsequently installed in the Telephone Company's study area will be billed the rates and charges specified in Section 17, following, for the length of the term commitment. In addition to the applicable ADSL Line Charges, the customer will be billed a recurring monthly DSL WPP Term Plan Charge per study area as specified in Section 17, following, based on its selected pricing plan.

(N)

(N)

#### 8. <u>Digital Subscriber Line Access Services (Cont'd)</u>

#### 8.4 <u>DSL Access Services Wholesale Pricing Plan</u> (Cont'd)

- 8.4.2 DSL WPP Term Plan (Cont'd)
  - (A) <u>Description (Cont'd)</u>

If the Telephone Company decreases the rates specified in Section 17, following, during the term of a commitment period, the decreased rates will automatically be applied for the remainder of the current commitment period.

At the end of the DSL WPP Term Plan, the customer may elect to establish a new DSL WPP Term Plan commitment, convert to the rates available under the DSL WPP Monthly Plan, or discontinue service. If the customer does not make an election by the end of the DSL WPP Term Plan, the rates for all in-service ADSL Access Service lines will automatically be converted to the rates available under the DSL WPP Monthly Plan specified in Section 17, following.

A DSL WPP Term Plan is subject to payment for early termination as described in (D), below.

(N)

(N)

Transmittal No. 143

Effective: April 1, 2009

(N)

(Ń)

## ACCESS SERVICE

#### 8. <u>Digital Subscriber Line Access Services (Cont'd)</u>

- 8.4 DSL Access Services Wholesale Pricing Plan (Cont'd)
  - 8.4.2 DSL WPP Term Plan (Cont'd)
    - (B) <u>Upgrades in DSL WPP Term Plan</u>

A customer may terminate a DSL WPP Term Plan without the application of a termination liability charge when the customer replaces its original DSL WPP Term Plan commitment with a new DSL WPP Term Plan commitment provided the commitment period for the new DSL WPP Term Plan meets or exceeds the number of months remaining in the existing DSL WPP Term Plan commitment period.

## (C) <u>Termination without Liability</u>

A customer may terminate a DSL WPP Term Plan commitment without the application of a termination liability charge if the Telephone Company increases the DSL WPP Term Plan rates described in Section 17, following, during the term of the existing commitment. The customer has 90 days following such rate increase to notify the Telephone Company in writing of its intent to terminate its DSL WPP Term Plan commitment under this section; otherwise, the increased rates will apply for the remainder of the commitment period.

Transmittal No. 143

Effective: April 1, 2009

#### 8. <u>Digital Subscriber Line Access Services (Cont'd)</u>

### 8.4 <u>DSL Access Services Wholesale Pricing Plan</u> (Cont'd)

- 8.4.2 DSL WPP Term Plan (Cont'd)
  - (D) <u>Termination with Liability</u>

If the customer elects to terminate its DSL WPP Term Plan prior to the end of the commitment period for any reason other than specified in (B) or (C), above, a termination liability charge will apply. If the DSL WPP Term Plan is terminated prior to the end of the commitment period, the Telephone Company will bill the customer a charge equal to the monthly DSL WPP Term Plan Charge for its selected pricing plan as specified in Section 17, following, multiplied by the number of months remaining in the commitment period.

DSL WPP Monthly Plan rates as described in Section 17, following, will apply to all in-service ADSL Access Lines following the early termination of a DSL WPP Term Plan.

(N)

- 8. <u>Digital Subscriber Line Access Services (Cont'd)</u>
  - 8.4 <u>DSL Access Services Wholesale Pricing Plan</u> (Cont'd)
    - 8.4.2 DSL WPP Term Plan (Cont'd)
      - (E) <u>DSL Volume Pricing Plan</u>

The DSL Volume Pricing Plan (DSL VPP) is an optional pricing plan that provides the DSL WPP Term Plan customer with a discount applied against the monthly ADSL Line Charges for all of its in-service lines in the Telephone Company's study area. In order to subscribe to and retain the DSL VPP, the customer must have a DSL WPP Term Plan commitment with the Telephone Company. The amount of the DSL VPP discount applied is based on the level of the monthly volume commitment selected by the DSL WPP Term Plan customer. The DSL VPP discount does not apply to any rate elements other than the monthly recurring DSL WPP Term Plan Line Charges specified in Section 17, following.

The customer will select its monthly volume commitment level based on its projected number of monthly in-service ADSL Access Service lines within the Telephone Company's study area.

In-service ADSL Access Service lines billed under the DSL WPP Monthly Plan are not eligible for the DSL VPP discount.

(N)

(N)

Transmittal No. 143

Effective: April 1, 2009

#### 8. <u>Digital Subscriber Line Access Services (Cont'd)</u>

#### 8.4 <u>DSL Access Services Wholesale Pricing Plan</u> (Cont'd)

- 8.4.2 DSL WPP Term Plan (Cont'd)
  - (E) <u>DSL Volume Pricing Plan (Cont'd)</u>

Available DSL VPP commitment levels and associated discounts are specified in Section 17, following.

The customer may order the DSL VPP at the same time it establishes a DSL WPP Term Plan commitment or at any time prior to the expiration of the existing DSL WPP Term Plan. The DSL VPP monthly commitment and discount applies for the balance of the DSL WPP Term Plan commitment period and ends when: (1) the DSL WPP Term Plan is terminated by the customer, (2) the DSL VPP is terminated by the customer, or (3) the DSL WPP Term Plan commitment is satisfied.

Each month on the bill date, the Telephone Company will determine if the DSL WPP Term Plan customer achieved its monthly volume commitment level of in-service ADSL Access Service lines. In any month in which the monthly volume commitment was not met, the Telephone Company will bill the customer a DSL VPP shortfall charge of \$10.00 per line for each line below its volume commitment level. The following example illustrates the application of the shortfall charge for a DSL WPP Term plan customer that selected a monthly volume commitment level of 2,500 lines. If on the bill date, the customer had achieved only a total of 2,250 in-service lines, the Telephone Company would assess a shortfall charge of \$2,500.00 (250 lines x \$10.00 per line). The shortfall charge would be in addition to the applicable discounted billing for the 2,250 in-service lines. (N)

 $(\dot{N})$ 

#### 8. <u>Digital Subscriber Line Access Services (Cont'd)</u>

- 8.4 <u>DSL Access Services Wholesale Pricing Plan</u> (Cont'd)
  - 8.4.2 DSL WPP Term Plan (Cont'd)
    - (E) <u>DSL Volume Pricing Plan (Cont'd)</u>

Upon providing thirty (30) days written notice to the Telephone Company, a customer with an existing DSL VPP will be permitted to increase the existing volume commitment when it establishes a new higher volume commitment level. The DSL VPP discount associated with the higher level of commitment will apply on a prospective basis for the balance of the DSL WPP Term Plan commitment period.

Upon providing thirty (30) days written notice to the Telephone Company, a customer with an existing DSL VPP will be permitted to terminate its existing volume commitment on a prospective basis as described herein. When the customer elects to terminate its existing DSL VPP for any reason, it will be prohibited from establishing a new DSL VPP commitment with the Telephone Company within the ninety (90) days following such termination. During this 90-day period, the customer will not be eligible for any DSL VPP discounts. Downgrades from a higher volume commitment level to a lower volume commitment level are treated as terminations subject to the provisions in this paragraph. (N)

(N)

9. <u>Reserved for Future Use</u>

#### 10. Special Federal Government Access Services

#### 10.1 General

This section covers Special Access Services that are provided to a customer for use only by agencies or branches of the Federal Government and other users authorized by the Federal Government. Services provided to state emergency operations centers are included. These services provide for command and control communications, including communications for national security, emergency preparedness and presidential requirements. They are required to assure continuity of Government in emergency and crisis situations and to provide for national security.

Services for command and control communications and for national security and emergency preparedness sometimes require short notice and short duration service provisions. These provisions are especially needed to meet presidential requirements or in response to natural, man-made, or declared emergencies. Requirements of this type cannot be forecasted and are usually needed for a relatively short period. The provision of service under these conditions may require the availability of facilities, such as portable microwave equipment, which are provided on a temporary basis by the Telephone Company or customer.

#### 10. <u>Special Federal Government Access Services</u> (Cont'd)

#### 10.2 <u>Emergency Conditions</u>

These services will be provided on the date requested or as soon as possible thereafter when the emergency falls into one of the following categories:

- State of crisis declared by the National Command Authorities (includes commitments made to the National Communications System in the "National Plan for Emergencies and Major Disasters").
- Efforts to protect endangered U.S. personnel or property both in the U.S. and abroad. (Includes space vehicle recovery and protection efforts.)
- Communications requirements resulting from hostile action, a major disaster or a major civil disturbance.
- The Director (Cabinet level) of a Federal department, Commander of a Unified/Specified Command, or head of a military department has certified that a communications requirement is so critical to the protection of life and property or to the National Defense that it must be processed immediately.

(T)

- Political unrest in foreign countries which affect the national interest.
- Presidential service.

#### 10.3 Facility Availability

In order to insure communications during periods of emergency, the Telephone Company will, within the limits of good management, make available the necessary facilities to restore service in the event of damage or to provide temporary emergency service.

In order to meet the requirements of agencies or branches of the Federal Government, the Telephone Company may utilize government- owned facilities, when necessary to provide service.

#### 10.4 Federal Government Regulations

In accordance with Federal Government Regulations, all service provided to the Federal Government will be billed in arrears. However, this provision does not apply to other customers that obtain services under the provisions of this tariff to provide their services to the Federal Government.

#### 10. <u>Special Federal Government Access Services</u> (Cont'd)

#### 10.5 Service Offerings to the Federal Government

The following unique services are provided to a customer for use only by agencies or branches of the Federal Government, other authorized users and state emergency operations centers. The rates and charges for these services shall be developed on an individual case basis and shall be consistent with the rates and charges for services offered in other sections of this tariff.

#### 10.5.1 <u>Type and Description</u>

- (A) <u>Voice Grade Special Access Services</u>
  - (1) <u>Voice Grade Secure Communications Type I</u>

Approximate bandwidth of 10-50,000 Hz. Furnished for two-point secure (T) communications on two-wire or four-wire metallic facilities between a customer designated premises and an end user's premises. Services are conditioned as follows:

T-3 Conditioning - The absolute loss (referenced to 1 milliwatt) with respect to frequency shall not exceed:

15	dB	at 10 Hz
13	dB	at 100 Hz
9	dB	at 1,000 Hz
20	dB	at 10,000 Hz
30	dB	at 50,000 Hz

Additional conditioning (available in one or two directions on four-wire facilities only) to provide the following characteristics:

The absolute loss (referenced to one milliwatt) with respect to frequency shall not exceed:

0 dB at 1,000 Hz + 1 dB between 1,000 Hz and 40,000 Hz + 2 dB between 10 Hz and 50,000 Hz (+ means more loss)

Effective: March 1, 1997

- 10. Special Federal Government Access Services (Cont'd)
  - 10.5 <u>Service Offerings to the Federal Government</u> (Cont'd)
    - 10.5.1 <u>Type and Description</u> (Cont'd)
      - (A) <u>Voice Grade Special Access Services</u> (Cont'd)
        - (1) <u>Voice Grade Secure Communications Type I</u> (Cont'd)

The net loss of the conditioned service (with or without additional conditioning) shall not vary by more than four dB at 1,000 Hz from the levels specified preceding. Voice frequency signaling or supervisory tones can be transmitted.

(2) <u>Voice Grade Secure Communications Type II</u>

Approximate bandwidth 10-50,000 Hz. Furnished on four-wire metallic facilities for duplex operation for two-point secure communications between a customer designated premises and an end user's premises. Services are conditioned as follows:

G-1 Conditioning - The absolute loss with respect to frequency and the net loss variation shall be the same as Voice Grade Secure Communications Type I services without additional conditioning. Voice frequency signaling or supervisory tones can be transmitted.

- 10. Special Federal Government Access Services (Cont'd)
  - 10.5 <u>Service Offerings to the Federal Government</u> (Cont'd)
    - 10.5.1 Type and Description (Cont'd)
      - (A) <u>Voice Grade Special Access Services</u> (Cont'd)
        - (3) <u>Voice Grade Secure Communications Type III</u>

Approximate bandwidth 10-50,000 Hz. Furnished on four-wire metallic facilities for duplex operation for two-point secure communications between a customer designated premises and an end user's premises. Services are conditioned as follows:

G-2 Conditioning - The absolute loss with respect to frequency and the net loss variation from the customer designated premises to the end user's premises shall be the same as Voice Grade Secure Communications Type I services without additional conditioning; from the end user's premises to the customer designated premises shall be the same as Voice Grade Secure Communications Type I services with additional conditioning. Voice frequency signaling or supervisory tones can be transmitted.

(4) <u>Voice Grade Secure Communications Type IV</u>

Approximate bandwidth 10-50,000 Hz. Furnished on four-wire metallic facilities for duplex operation for two-point secure communication between two customer designated premises. Services are conditioned as follows:

G-3 Conditioning - The absolute loss with respect to frequency and the net loss variation shall be the same in both directions of transmission as Voice Grade Secure Communications Type I services with additional conditioning. Voice frequency signaling or supervisory tones can be transmitted.

#### 10. Special Federal Government Access Services (Cont'd)

- 10.5 Service Offerings to the Federal Government (Cont'd)
  - 10.5.1 <u>Type and Description</u> (Cont'd)
    - (B) <u>Wideband Digital Special ACCESS SERVICE</u>

Service arrangements for secured communications to accommodate the transmission of binary digital baseband signals in a random polar format.

(1) <u>Wideband Secure Communications Type I</u>

For transmission at the rate of 18,750 bits per second.

(2) <u>Wideband Secure Communications Type II</u>

For transmission at the rate of 50,000 bits per second.

(3) <u>Wideband Secure Communications Type III</u>

To accommodate the transmission of restored polar two-level facsimile signals with a minimum signal element width of twenty micro- seconds at a rate of 50,000 bits per second.

To accommodate the transmission of binary digital baseband signals in a random polar format at the rate of 50,000 bits per second.

10.5.2 Mileage Application

Mileage, when used for rate application between the serving wire centers of two customer designated premises, shall be determined by the V and H Coordinates Method as set forth in NATIONAL EXCHANGE CARRIER ASSOCIATION, INC. , TARIFF F.C.C. NO. 4 and administered as set forth in 7.2.5 preceding.

(T) (x) (x)

(x) Filed under authority of Special Permission No. 93-598 of the Federal Communications Commission.

#### 10. Special Federal Government Access Services (Cont'd)

#### 10.6 <u>Rates and Charges</u>

10.6.1 General

The rates and charges for special offerings to the Federal Government, such as those set forth in 10.5 preceding, are developed on an individual case basis and are set forth in 17.4.5 following. (T)

10.6.2 Voice Grade Special Access

The provision of T-3 and G conditioned services contemplates station and tandem switching operations, using customer provided equipment, as well as Special Access Service. Separate narrowband or voice grade services, where required by the customer provided equipment or switching operation, are furnished in accordance with the applicable sections of this tariff.

- 10.6.3 Move Charges
  - (A) When a service without a termination charge associated with that service, (T) as set forth in 17.4.5 following, is moved to a different building, the nonrecurring charge applies; when moved to a new location in the same building, a charge of one-half of the nonrecurring charge applies. (T)
  - (B) When service with a termination charge associated with that service, as (T) set forth in 17.4.5 following, is moved and reinstalled at a new location, (T) the customer may elect:
    - to pay the unexpired portion of the termination charge for the service, if any, with the application of a nonrecurring charge and the establishment of a new termination charge for such service at the new location, or
    - to continue service subject to the unexpired portion of the termination charge, if any, and pay the estimated costs of moving such service, provided that the customer requests these charges be quoted prior to ordering the service move. Charges for moving such service will be based on estimated costs attributable to the move.

## 10. <u>Special Federal Government Access Services</u> (Cont'd)

- 10.6 <u>Rates and Charges</u> (Cont'd)
  - 10.6.3 <u>Move Charges</u> (Cont'd)
    - (B) (Cont'd)

Move charges include the estimated costs of removal, restoration of services or facilities necessitated by the move, transportation, storage, reinstallation, engineering, labor, supervision, materials, administration, and any other specific items of cost directly attributable to the move.

#### 11. Special Facilities Routing of Access Services

#### 11.1 <u>Description</u>

The services provided under this tariff are provided over such routes and facilities as the Telephone Company may elect. Special Facilities Routing is involved when, in order to comply with requirements specified by the customer, the Telephone Company provides Switched Access Service, Special Access Service or Special Federal Government Access Service in a manner which includes one or more of the following conditions:

#### 11.1.1 Diversity

Two or more circuits must be provided over not more than two different physical routes.

#### 11.1.2 Avoidance

A circuit(s) must be provided on a route which avoids specified geographical locations.

#### 11.1.3 Diversity and Avoidance Combined

#### 11.1.4 Cable-Only Facilities

Certain Voice Grade services are provided on Cable-Only Facilities to meet the particular needs of a customer.

Service is provided subject to the availability of Cable- Only facilities. In the event of service failure, restoration will be made through the use of any available facilities as selected by the Telephone Company.

Avoidance and Diversity are available on Switched Access Service as set forth in Section 6 preceding; Metallic, Telegraph Grade and Voice Grade Special Access Services as set forth respectively in 7.4, 7.5 and 7.6 preceding and Special Federal Government Access Services as set forth in 10.5 preceding. Cable-Only Facilities are available for Switched Access Service as set forth in Section 6 preceding; Voice Grade Special Access Services as set forth in 7.6 preceding and Special Federal Government Access Services as set forth in 10.5 preceding.

#### 11. <u>Special Facilities Routing of Access Services</u> (Cont'd)

#### 11.1 <u>Description</u> (Cont'd)

In order to avoid the compromise of special routing information, the Telephone Company will provide the required routing information for each specially routed service to only the ordering customer. If requested by the customer, this information will be provided when service is installed and prior to any subsequent changes in routing.

The rates and charges for Special Facilities Routing of Access Services are developed on an individual case basis. Such rates and charges for Special Facilities Routing of Access Services are as set forth in 17.4.6 following and are in addition to all other rates and charges that may be applicable for services provided under other sections of this tariff.

# ACCESS SERVICE

## 12. <u>Specialized Service or Arrangements</u>

### 12.1 <u>General</u>

Specialized Service or Arrangements may be provided by the Telephone Company, at the request of a customer, on an individual case basis if such service or arrangements meet the following criteria:

- The requested service or arrangements are not offered under other sections of this tariff.
- The facilities utilized to provide the requested service or arrangements are of a type normally used by the Telephone Company in furnishing its other services.
- The requested service or arrangements are provided within a LATA.
- The requested service or arrangements are compatible with other Telephone Company services, facilities, and its engineering and maintenance practices.
- This offering is subject to the availability of the necessary Telephone Company personnel and capital resources.

Rates and charges and additional regulations if applicable, for Specialized Service or Arrangements are provided on an individual case basis and are as set forth in 17.4.7 following.

(T) (T)

## ACCESS SERVICE

#### 13. Additional Engineering, Additional Labor and Miscellaneous Services

13.1 addresses Additional Engineering. 13.2 addresses Additional Labor (which is comprised of Overtime Installation, Overtime Repair, Standby, Testing and Maintenance with Other Telephone Companies, and Other Labor). 13.3 addresses Miscellaneous Services (which are comprised of Testing Services, Maintenance of Service and Telecommunications Service Restoration Priority). 13.4 addresses Presubscription.

In this section, normally scheduled working hours are an employee's scheduled work period in any given calendar day (e.g., 8:00 a.m. to 5:00 p.m.) for the application of rates based on working hours.

A Miscellaneous Service Order charge as described in 5.4.2 preceding may be applicable to services ordered from this section.

#### 13.1 Additional Engineering

Additional Engineering, including engineering reviews as set forth in 5.4.3 preceding, will be undertaken only after the Telephone Company has notified the customer that additional engineering charges apply as set forth in 17.4.2 following, and the customer agrees to such charges.

Additional Engineering will be provided by the Telephone Company at the request of the customer only when:

- (A) A customer requests additional technical information after the Telephone Company has already provided the technical information normally included on the Design Layout Report (DLR) as set forth in 6.1.5 and 7.1.6 preceding.
- (B) Additional Engineering time is incurred by the Telephone Company to engineer a (T) customer's request for a customized service as set forth in 7.1.2 preceding.
- (C) A customer requested Design Change requires the expenditure of Additional Engineering time. Such additional engineering time is incurred by the Telephone Company for the engineering review as set forth in 5.4.3 preceding. The charge for additional engineering time relating to the engineering review, which is undertaken to determine if a design change is indeed required, will apply whether or not the customer authorizes the Telephone Company to proceed with the Design Change. In this case the Design Change charge, as set forth in 17.4.1(B) following, does not apply unless the customer authorizes the Telephone Company to proceed with the Design Change.

# ACCESS SERVICE

#### 13. Additional Engineering, Additional Labor and Miscellaneous Services (Cont'd)

#### 13.2 Additional Labor

Additional Labor is that labor requested by the customer on a given service and agreed to by the Telephone Company as set forth in 13.2.1 through 13.2.5 following. The Telephone Company will notify the customer that additional labor charges as set forth in 17.4.3 following will apply before any Additional Labor is undertaken. A call-out of a Telephone Company employee at a time not consecutive with the employee's scheduled work period is subject to a minimum charge of four hours. When provisioning or restoring Telecommunications Service Priority services, the Telephone Company will, when possible, notify the customer of the applicability of these Additional Labor charges.

#### 13.2.1 Overtime Installation

Overtime installation is that Telephone Company installation effort outside of normally scheduled working hours.

#### 13.2.2 Overtime Repair

Overtime repair is that Telephone Company effort performed outside of normally scheduled working hours.

13.2.3	Standby	(T)
	Standby includes all time in excess of one-half (1/2) hour during which Telephone Company personnel standby to make installation acceptance tests or cooperative tests with a customer to verify facility repair on a given service.	(T) (T)

#### 13.2.4 Testing and Maintenance with Other Telephone Companies

Additional testing, maintenance or repair of facilities which connect other telephone companies is that which is in addition to the normal effort required to test, maintain or repair facilities provided solely by the Telephone Company.

#### 13.2.5 Other Labor

Other labor is that additional labor not included in 13.2.1 through 13.2.4 preceding and labor incurred to accommodate a specific customer request that involves only labor which is not covered by any other section of this tariff.

#### 13. Additional Engineering, Additional Labor and Miscellaneous Services (Cont'd)

#### 13.3 Miscellaneous Services

## 13.3.1 Testing Services

Testing Services offered under this section of the tariff are optional and subject to rates and charges as set forth in 17.4.4 following. A call-out of a Telephone Company employee at a time not consecutive with the employee's scheduled work period is subject to a minimum charge of four hours. Other testing services, as described in 6.2.4 and 7.1.7 preceding, are provided by the Telephone Company in association with Access Services and are furnished at no additional charge.

Testing services are normally provided by Telephone Company personnel at Telephone Company locations; however, provisions are made in (B)(2) following (T) for a customer to request Telephone Company personnel to perform Testing Services at the customer designated premises.

The offering of Testing Services under this section of the tariff is made subject to the availability of the necessary qualified personnel and test equipment at the various test locations mentioned in (A) and (B) following.

#### (A) Switched Access Service

Testing Services for Switched Access are comprised of (a) tests which (T) are performed during the installation of a Switched Access Service, (i.e., Acceptance Tests), (b) tests which are performed after customer (T) (Ť) acceptance of such access services and which are without charge (i.e., routine testing) and (c) additional tests which are performed during or after customer acceptance of such access services and for which additional charges apply, (i.e., Additional Cooperative Acceptance Tests (T) and in-service tests). (T)

(T)

#### 13. Additional Engineering, Additional Labor and Miscellaneous Services (Cont'd)

#### 13.3 <u>Miscellaneous Services</u> (Cont'd)

#### 13.3.1 <u>Testing Services</u> (Cont'd)

#### (A) <u>Switched Access Service</u> (Cont'd)

Routine tests are those tests performed by the Telephone Company on a regular basis, as set forth in 6.2.4 preceding which are required to maintain Switched Access Service. Additional in-service tests may be done on an automatic basis (no Telephone Company or customer technicians involved), on a manual basis (Telephone Company technician(s) involved at Telephone Company office(s) and Telephone Company or customer technician(s) involved at the customer designated premises).

Testing services are ordered to the Dial Tone Office for FGA, to the access tandem or end office for FGB (wherever the FGB service is ordered) and to the end office for FGs C and D. Testing Services for Directory Assistance Service not routed through an access tandem is ordered to a Directory Assistance Location for each NPA.

#### (1) Additional Cooperative Acceptance Testing

Additional Cooperative Acceptance Testing of Switched Access Service involves the Telephone Company provision of a technician at its office(s) and the customer provision of a technician at its premises, with suitable test equipment to perform the required tests.

Additional Cooperative Acceptance Tests may, for example, consist of the following tests:

- o Impulse Noise
- o Phase Jitter
- o Signal to C-Notched Noise Ratio
- o Intermodulation (Nonlinear) Distortion
- o Frequency Shift (Offset)
- o Envelope Delay Distortion
- o Dial Pulse Percent Break

## ACCESS SERVICE

#### 13. Additional Engineering, Additional Labor and Miscellaneous Services (Cont'd)

- 13.3 <u>Miscellaneous Services</u> (Cont'd)
  - 13.3.1 <u>Testing Services</u> (Cont'd)
    - (A) <u>Switched Access Service</u> (Cont'd)
      - (2) Additional Automatic Testing

Additional Automatic Testing (AAT) of Switched Access Services (Feature Groups B, C and D), is a service where the customer provides remote office test lines and 105 test lines with associated responders or their functional equivalent. The customer may order, at additional charges, gain-slope and C-notched noise testing and may order the routine tests (1004 Hz loss, C-Message Noise and Balance) on an as-needed or more than routine schedule.

The Telephone Company will provide an AAT report that lists the test results for each trunk tested. Trunk test failures requiring customer participation for trouble resolution will be provided to the customer on an as- occurs basis.

The Additional Tests, (i.e., gain slope, C- notched noise, 1004 Hz loss, C-message noise and balance) may be ordered by the customer at additional charges, 60 days prior to the start of the customer prescribed schedule. The rates for Additional Automatic Tests are as set forth in 17.4.4(B) following.

- 13. Additional Engineering, Additional Labor and Miscellaneous Services (Cont'd)
  - 13.3 <u>Miscellaneous Services</u> (Cont'd)
    - 13.3.1 <u>Testing Services</u> (Cont'd)
    - (A) <u>Switched Access Service</u> (Cont'd)
      - (3) Additional Manual Testing

Additional Manual Testing (AMT) of Switched Access Services (Feature Groups A, B, C, and D and Directory Access Service not routed through an access tandem), is a service where the Telephone Company provides a technician at its office(s) and the Telephone Company or customer provides a technician at the customer designated premises, with suitable test equipment to perform the required tests. Such additional tests will normally consist of gain-slope and C-notched noise testing. However, the Telephone Company will conduct any additional tests which the IC may request.

The Telephone Company will provide an AMT report listing the test results for each trunk tested. Trunk test failures requiring customer participation for trouble resolution will be provided to the customer on a per occurrence basis.

The Additional Manual Tests may be ordered by the customer at additional charges, 60 days prior to the start of the testing schedule as mutually agreed to by the customer and the Telephone Company.

The rates for Additional Manual Testing are as set forth in 17.4.4(C) following.

- 13. Additional Engineering, Additional Labor and Miscellaneous Services (Cont'd)
  - 13.3 <u>Miscellaneous Services</u> (Cont'd)
    - 13.3.1 <u>Testing Services</u> (Cont'd)
      - (A) <u>Switched Access Service</u> (Cont'd)
        - (4) <u>Obligations of the Customer</u>
          - (A) The customer shall provide the Remote Office Test Line priming data to the Telephone Company, as appropriate, to support routine testing as set forth in 6.2.4(B) preceding or AAT as set forth in 13.3.1(A)(2) preceding.
          - (B) The customer shall make the facilities to be tested available to the Telephone Company at times mutually agreed upon.

- 13. Additional Engineering, Additional Labor and Miscellaneous Services (Cont'd)
  - 13.3 <u>Miscellaneous Services</u> (Cont'd)
    - 13.3.1 Testing Services (Cont'd)
      - (B) <u>Special Access Service</u>

The Telephone Company will provide assistance in performing specific tests requested by the customer.

(1) Additional Cooperative Acceptance Testing

When a customer provides a technician at its premises or at an end user's premises, with suitable test equipment to perform the requested tests, the Telephone Company will provide a technician at its office for the purpose of conducting Additional Cooperative Acceptance Testing on Voice Grade Services. At the customer's request, the Telephone Company will provide a technician at the customer's premises or at the end user premises. These tests may, for example, consist of the following:

- Attenuation Distortion (i.e., frequency response)
- Intermodulation Distortion (i.e., harmonic distortion)
- Phase Jitter
- Impulse Noise
  - Envelope Delay Distortion
- Echo Control
- Frequency Shift

### 13. Additional Engineering, Additional Labor and Miscellaneous Services (Cont'd)

- 13.3 <u>Miscellaneous Services</u> (Cont'd)
  - 13.3.1 Testing Services (Cont'd)
    - (B) <u>Special Access Service</u> (Cont'd)
      - (2) Additional Manual Testing

The Telephone Company will provide a technician at its premises, and the Telephone Company or customer will provide a technician at the customer's designated premises with suitable test equipment to perform the requested tests.

(3) <u>Obligation of the Customer</u>

When the customer subscribes to Testing Service as set forth in this section, the customer shall make the facilities to be tested available to the Telephone Company at times mutually agreed upon.

(T)

- 13. Additional Engineering, Additional Labor and Miscellaneous Services (Cont'd)
  - 13.3 Miscellaneous Services (Cont'd)
    - 13.3.2 Maintenance of Service
      - (A) When a customer reports a trouble to the Telephone Company for clearance and no trouble is found in the Telephone Company's facilities, the customer shall be responsible for payment of a Maintenance of Service charge as set forth in 17.4.4(F) following for the period of time from when Telephone Company personnel are dispatched, at the request of the customer, to the customer designated premises to when the work is completed. Failure of Telephone Company personnel to find trouble in Telephone Company facilities will result in no charge if the trouble is actually in those facilities, but not discovered at the time.
      - (B) The customer shall be responsible for payment of a Maintenance of Service charge when the Telephone Company dispatches personnel to the customer designated premises, and the trouble is in equipment or communications systems provided by other than the Telephone Company or in detariffed CPE provided by the Telephone Company.

In either (A) or (B) preceding, no credit allowance will be applicable for the interruption involved if the Maintenance of Service Charge applies.

- 13.3.3 <u>Telecommunications Service Priority TSP</u>
  - (A) Priority installation and/or restoration of National Security Emergency Preparedness (NSEP) telecommunications services shall be provided in accordance with Part 64.401, Appendix A, of the Federal Communications Commission's (FCC's) Rules and Regulations.

In addition, TSP System service shall be provided in accordance with the guidelines set forth in "Telecommunications Service Priority (TSP) System for National Security Emergency Preparedness (NSEP) Service Vendor Handbook" (NCSH 3-1-2) dated July 9, 1990, and "Telecommunications Service Priority System for National Security Emergency Preparedness Service User Manual" (NCSM 3-1-1).

(x) Filed under authority of Special Permission No. 93-598 of the Federal Communications Commission.

(x)

(T)

# ACCESS SERVICE

### 13. Additional Engineering, Additional Labor and Miscellaneous Services (Cont'd)

- 13.3 <u>Miscellaneous Services</u> (Cont'd)
  - 13.3.3 Telecommunications Service Priority TSP (Cont'd)

The TSP System is a service, developed to meet the requirements of the Federal Government, as specified in the Service Vendor's Handbook and Service User's Manual which provides the regulatory, administrative and operational framework for the priority installation and/or restoration of NSEP telecommunications services. These include both Switched and Special Access Services. The TSP System applies only to NSEP telecommunications services, and requires and authorizes priority action by the Telephone Company providing such services.

For Switched Access Service, the TSP System's applicability is limited to those services which the Telephone Company can discreetly identify for priority provisioning and/or restoration.

(B) A Telecommunications Service Priority charge applies as set forth in 17.4.4 when a request to provide or change a Telecommunications Service Priority is received subsequent to the issuance of an Access Order to install the service.

Additionally, a Miscellaneous Service Order Charge as set forth in 17.4.1 will apply to Telecommunications Service Priority requests that are ordered subsequent to the initial installation of the associated access service.

A Telecommunications Service Priority charge does not apply when a Telecommunications Service Priority is discontinued or when ordered coincident with an Access Order to install or change service.

In addition, Additional Labor rates as set forth in 17.4.3 may be applicable when provisioning or restoring Switched or Special Access Services with Telecommunications Service Priority.

When the customer requests an audit or a reconciliation of the Telephone Company's Telecommunications Service Priority records, a Miscellaneous Service Order Charge as set forth in 17.4.1 (D) and Additional Labor rates as set forth in 17.4.3 are applicable.

(x) Filed under authority of Special Permission No. 93-598 of the Federal Communications Commission.

### 13. Additional Engineering, Additional Labor and Miscellaneous Services (Cont'd)

### 13.3 <u>Miscellaneous Services</u> (Cont'd)

### 13.3.4 Miscellaneous Equipment

(A) <u>Controller Arrangement</u>

This arrangement enables the customer to control up to 48 transfer functions at a Telephone Company central office via a remote keyboard terminal capable of either 300 or 1200 bps operation. Included as part of the Controller Arrangement is a dial-up data station located at the Telephone Company Central Office to provide access to the Controller Arrangement. This dial-up data station consists of a 212A DATAPHONE data set and an appropriate Telephone Company provided channel.

The Controller Arrangement must be located in the same Telephone Company central office as the transfer functions which it controls.

Charges for the Controller Arrangement are set forth in 17.4.4(H) following.

Effective: September 1, 1993

### 13. Additional Engineering, Additional Labor and Miscellaneous Services (Cont'd)

### 13.4 <u>Presubscription</u>

Pursuant to the Federal Communications Commission's Memorandum Opinion and Order, CC Docket No. 83-1145, Phase I, adopted May 31, 1985, and released June 12, 1985, the Allocation Plan, outlined in the Appendix B of this Order, will be available for inspection in the Public Reference Room of the Tariff Division at the Federal Communications Commission's Washington, D.C., location or may be obtained from the Commission's commercial contractor.

- (A) Presubscription is the process by which end user customers may select and designate to the Telephone Company an IC to access, without an access code, for interLATA calls. This IC is referred to as the end user's predesignated IC.
- (B) On the effective date of this tariff, all existing end users have access to interstate MTS/WATS. No later than 85 days prior to conversion to Feature Group D in a serving end office, the Telephone Company will notify end users of the availability of equal access in their particular area. The notification will include the names of all ICs wishing to participate in the presubscription process. This notification will be sent via U.S. Mail to each end user of record served by the end office to be converted.
- (C) End users may select one of the following options at no charge:
  - indicate a primary IC for all of its lines,
  - indicate a different IC for each of its lines.

Only one IC may be selected for each line or lines terminating in the same hunt group.

End users may designate that they do not want to presubscribe to any IC. The end user must arrange this designation by directly notifying the Telephone Company's business office. This choice will require the end user to dial an access code (10XXX or 101XXXX) for all interLATA calls.

After the end user's initial selection of a predesignated IC or the designation that they do not want to presubscribe to any IC, for any change in selection after conversion to Equal Access in the serving end office, a nonrecurring charge, as set forth in 13.4(J) following applies.

(C)

(T)

### 13. Additional Engineering, Additional Labor and Miscellaneous Services (Cont'd)

- 13.4 <u>Presubscription</u> (Cont'd)
  - (D) End users not responding to the initial notification will be sent a second notification for the selection of a predesignated IC no earlier than 40 days prior to or no later than 90 days after the conversion to Equal Access in a serving end office. This second notification will indicate the primary IC that has been assigned to them if they fail to respond to the second notification.

After the allocation process has been completed, end users assigned to an IC via the allocation process may change their IC one time within 6 months after conversion to Equal Access in the serving end office at no charge.

Following the six month period after conversion to Equal Access for any change in selection, a nonrecurring charge as set forth in 13.4(J) following, applies.

(E) When an end user indicates more than one IC selection on the return notification or returns an illegible return notification, the Telephone Company will contact the end user for clarification. If the end user indicates an IC selection on the return notification that does not match with information provided by an IC and both notifications indicate the same authorization date, the end user's notification takes precedence and the Telephone Company will process the end user's selection. In the event that two or more ICs provide to the Telephone Company notifications with the same authorization date and neither notification has been processed, the Telephone Company will contact the end user for clarification. A list of these end users in conflict must be sent to the affected IC by the Telephone Company.

In the event that two or more ICs have provided to the Telephone Company notifications with the same authorization date(s), and one IC notification has already been processed by the Telephone Company, those IC notifications not yet processed would be returned to the ICs.

(T)

### 13. Additional Engineering, Additional Labor and Miscellaneous Services (Cont'd)

- 13.4 <u>Presubscription (Cont'd)</u>
  - (F) New end users who are served by end offices equipped with Feature Group D will be asked to presubscribe to an IC at the time they place an order with the Telephone Company for Telephone Exchange Service. They may select either of the following options. There will be no charge for this initial selection.
    - designate a primary IC for all of its lines,
    - designate a different IC for each of its lines.

Only one IC may be selected for each individual line, or lines terminating in the same hunt group. Subsequent to the installation of Telephone Exchange Service and after the end user's initial selection of a predesignated IC, for any change in selection, a nonrecurring charge, as set forth in 13.4(J) following, applies.

(G) If the new end user fails to designate an IC as its predesignated IC prior to the date of installation of Telephone Exchange Service, the Telephone Company will (1) allocate the end user to an IC based upon current IC presubscription ratios, (2) require the end user to dial an access code (10XXX or 101XXXX) for all interLATA calls, or (3) block the end user from interLATA calling. The end user will be notified which option will be applied if they fail to presubscribe to an IC. An allocated or blocked end user may designate another, or initial, IC as its predesignated IC one time at no charge, if it is requested within six months after the installation of Telephone Exchange Service.

For any change in selection after 6 months from the installation of Telephone Exchange Service, a nonrecurring charge, as set forth in 13.4(J) following applies.

(T)

(C)

(T)

### 13. Additional Engineering, Additional Labor and Miscellaneous Services (Cont'd)

- 13.4 <u>Presubscription</u> (Cont'd)
  - (H) If an IC elects to discontinue its Feature Group D Service offering prior to or within 2 years of the conversion, the IC will notify the Telephone Company of the cancellation. The IC will also notify all end users which selected them that they are cancelling their service and that they should contact the Telephone Company to select a new primary IC. The IC will also inform the end user that it will pay the presubscription change charge. The cancelling IC will then be billed by the Telephone Company the nonrecurring charge set forth in Section 13.4(J) following for each end user for a period of two years from the discontinuance of Feature Group D service.
  - (I) If an IC elects to change or discontinue use of a Carrier Identification Code (CIC) for any reasons other than those set forth in (H) above, the IC will identify to the Telephone Company any affected end users and advise the Telephone Company of the new CIC to be assigned to these end users. If the CIC change involves a change of carrier for any end users, the IC will notify the affected end users of the change. The telephone company will change the predesignated carrier code of each end user identified by the IC to the new CIC and bill the IC the nonrecurring charge set forth in 13.4(J) following for each end user line or trunk that is changed.
  - (J) As specified above, a nonrecurring charge will apply for subsequent changes to the end user's selection of a predesignated IC (PIC), including the establishment or removal of a no PIC selection. The nonrecurring charge to process a PIC change request is bifurcated into four (4) separate nonrecurring charges and applies as follows:
    - (1) A nonrecurring charge, as set forth in Section 17.4.4(I)(1), following, applies when the PIC change request is submitted to the Telephone Company through manual methods.
    - (2) A nonrecurring charge, as set forth in Section 17.4.4(I)(2), following, applies when the PIC change request is submitted to the Telephone Company through electronic methods.
    - (3) A nonrecurring charge, as set forth in Section 17.4.4(I)(3), following, applies to the PIC change when a request submitted to the Telephone Company through manual methods requests a simultaneous change to both the interLATA PIC and intraLATA PIC selections.
    - (4) A nonrecurring charge, as set forth in Section 17.4.4(I)(4), following, applies to the PIC change when a request submitted to the Telephone Company through electronic methods requests a simultaneous change to both the interLATA PIC and intraLATA PIC selections.

Transmittal No. 111

(C) (C)

(T)

(N)

(N)

(T)

(N)

(N)

# ACCESS SERVICE

### 13. Additional Engineering, Additional Labor and Miscellaneous Services (Cont'd)

- 13.4 <u>Presubscription</u> (Cont'd)
  - (J) (Cont'd)

As used above, manual methods are (i) all personal interaction between an end user, or a person acting on behalf of the end user, and a Telephone Company employee and (ii) any facsimile or written submissions from an end user, or a person acting on behalf of the end user, to a Telephone Company service center. Electronic methods shall include all other methods. If a PIC change request utilizing an electronic method results in manual processing, the electronic nonrecurring charge shall apply upon completion of the request.

### 13. Additional Engineering, Additional Labor and Miscellaneous Services (Cont'd)

13.5

### 13.6 <u>Unauthorized Predesignated Interexchange Carrier (PIC) Change</u>

(T)

For purposes of this section, a subscriber is defined as:

- the party identified in the account records of the Telephone Company as responsible for payment of the telephone bill, or
- any adult person authorized by such party to change telecommunications services or to charge services to the account, or
- any person contractually or otherwise lawfully authorized to represent such party.

If an IC requests a PIC change on behalf of a subscriber and the subscriber subsequently denies requesting the change; the Telephone Company will:

- Notify both carriers involved in the unauthorized change allegation made by the subscriber. This notification must include the identity of both carriers.
- Direct the subscriber to the appropriate state regulatory agency or the Federal Communications Commission to file a complaint.
- Inform the subscriber that if he or she has not already paid charges to the unauthorized carrier, he or she is not required to pay for any charges incurred for the first 30 days after the unauthorized change.

13.7

13. <u>Additional Engineering, Additional Labor and Miscellaneous Services</u> (Cont'd)

13.7

(D)

## 13.8 Blocking Service

## 13.8.1 International Blocking Service

The Telephone Company will provide International Blocking Service to customers who obtain local exchange service from the Telephone Company under its general or local exchange tariffs and to customers who obtain Feature Group A Switched Access service under this

(x)

(x)

(C)

## ACCESS SERVICE

### 13. Additional Engineering, Additional Labor and Miscellaneous Services (Cont'd)

- 13.8 <u>Blocking Service</u> (Cont'd)
  - 13.8.1 <u>International Blocking Service</u> (Cont'd)

tariff. This service is only provided at appropriately equipped Telephone Company end offices. Those offices providing International Blocking Service are identified in NATIONAL EXCHANGE CARRIER ASSOCIATION, INC. TARIFF F.C.C. NO. 4.

On each line or trunk for which International Blocking Service is ordered, the Telephone Company will block all direct dialed international calls that use the call sequence of 011+ or 10XXX-011+ or 101XXX-011+. When capable, the Telephone Company will route the blocked calls to a recorded message.

An International Blocking Service charge as set forth in 17.4.4(K) following is applicable for each new or existing exchange line or trunk or Feature Group A Switched Access line to which International Blocking Service is added or removed. This charge does not apply when blocking is removed from an exchange line or trunk or Feature Group A Switched Access line at the same time that it is disconnected.

A Miscellaneous Service Order Charge as set forth in 17.4.1(D) will apply to orders adding or removing International Blocking Service that are placed subsequent to the initial installation of the associated exchange line(s) or trunk(s) or Feature Group A Switched Access line(s). This charge does not apply when blocking is removed from an exchange line or trunk or Feature Group A Switched Access line at the same time that it is disconnected.

(x) Filed under authority of Special Permission No. 93-598 of the Federal Communications Commission.

Effective: March 1, 1997

### 13. Additional Engineering, Additional Labor and Miscellaneous Services (Cont'd)

#### 13.8 <u>Blocking Service</u> (Cont'd)

#### 13.8.2 900 Blocking Service

The Telephone Company will provide 900 Blocking Service to customers who obtain local exchange service from the Telephone Company under its general or local exchange tariffs and to customers who obtain Feature Group A Switched Access service under this tariff. This service is only provided at appropriately equipped end offices. Those offices providing 900 Blocking Service are identified in NATIONAL EXCHANGE CARRIER ASSOCIATION, INC. TARIFF F.C.C. NO. 4.

On each line or trunk for which 900 Blocking Service is ordered, the Telephone Company will block all direct dialed calls placed to a 900 number. When capable, the Telephone Company will route the blocked calls to a recorded message.

A Blocking Service charge as set forth in 17.4.4(K) following is applicable when ordered by the end user customer with the following exceptions:

- Blocking access to 900 Service is offered to all subscribers at no charge from November 1, 1993 through December 31, 1993.
- Blocking access to 900 Service is offered to all subscribers at no charge at the time telephone service is established at a new number and for 60 days thereafter.

The Blocking Service charge is applied for each line, trunk, or Feature Group A Switched Access service to which 900 Blocking Service is added or removed. Requests by subscribers to remove 900 Blocking Service must be in writing. This charge does not apply when blocking is removed from an exchange line or trunk or Feature Group A Switched Access line at the same time that it is disconnected.  $(\mathbf{N})$ 

### 13. Additional Engineering, Additional Labor and Miscellaneous Services (Cont'd)

13.9 Billing Name and Address Service

### 13.9.1 General Description

- (A) Billing Name and Address (BNA) Service is the provision by the Telephone Company to an interstate service provider who is a customer of the Telephone Company of the complete billing name, street address, city or town, state and zip code for a telephone number assigned by the Telephone Company. An interstate telecommunications service provider is defined as an interexchange carrier, an operator service provider, an enhanced service provider or any other provider of interstate telecommunications services.
- (B) BNA Service is provided only for the purposes of allowing customers to bill their end users for telephone services provided by the customer, order entry and customer service information, fraud prevention, identification of end users who have moved to a new address, any purpose associated with equal access requirements, and information associated with Local Exchange Carrier (LEC) calling card calls, collect calls and third party calls. BNA information may not be resold or used for any other purpose including, but not limited to, marketing or merchandising activities.
- (C) BNA information associated with listed/published telephone numbers will be provided. Requests for BNA information associated with non-published and unlisted telephone numbers will be provided, unless the subscriber to a non-published or unlisted telephone number has affirmatively requested that its BNA not be disclosed.

(C)

(N)

(N)

(T)

(T)

(T)

 $(\mathbf{C})$ 

(C)

(T)

# ACCESS SERVICE

### 13. Additional Engineering, Additional Labor and Miscellaneous Services (Cont'd)

- 13.9 Billing Name and Address Service (Cont'd)
  - 13.9.2 <u>Undertaking of the Telephone Company</u>
    - (A) A standard format for the receipt of BNA requests and the provision of BNA information will be established by the Telephone Company.
    - (B) Standard response to BNA requests will be by First Class Mail. Standard format will be on paper.
    - (C) Where facilities are available, BNA will be provided in digitally encoded formats on digital data storage devices. Telephone Companies providing BNA in digitally encoded formats will make available one or more of the following digital data storage devices for transmission of the BNA data: magnetic tapes, compact discs (CDs), 3.5 inch floppy discs and/or Internet transmitted file. Individual Telephone Company availability of optional digital formats and transmission media are indicated in the Telephone Company's respective Section 17.4.4 rate section for BNA.
    - (D) Where facilities are available, the customer may request an optional specialized output format required to meet a specific customer need.
    - (E) The Telephone Company will make every effort to provide accurate and complete BNA data. The Telephone Company makes no warranties, expressed or implied, as to the accuracy or completeness of this information.
    - (F) The Telephone Company will not disclose BNA information to parties other than interstate telecommunications service providers as defined in 13.9.1(A), preceding, and their authorized billing agents. An authorized billing agent means a third party hired by a telecommunications service provider to perform billing and collection services for the telecommunications service provider. BNA disclosure is limited to those purposes as defined in 13.9.1(B), preceding.
    - (G) The Telephone Company reserves the right to request from an interstate service provider who has placed an order for BNA service, the source data upon which the interstate service provider has based the order. This request is made to ensure that the BNA information is to be used only for purposes as described in 13.9.1(B), preceding. The Telephone Company will not process the order until such time as the interstate service provider supplies the requested data .

### 13. Additional Engineering, Additional Labor and Miscellaneous Services (Cont'd)

13.9 <u>Billing Name and Address Service</u> (Cont'd)

### 13.9.3 Obligations of the Customer

- (A) The customer shall order BNA Service on a separate BNA Order. The order must identify both the customer's authorized representative and the address to which the information is to be sent.
- (B) The customer shall treat all BNA information as confidential. The customer shall insure that BNA information is used only for the purposes as described in 13.9.1(B), preceding.
- (C) The customer shall not publicize or represent to others that the Telephone Company jointly participates with the customer in the development of the customer's end user records it assembles through the use of BNA Service.
- (D) Upon requests, the customer will provide to the Telephone Company the source data upon which the customer has based an order from BNA service. The Telephone Company will not process the order until such time as the customer provides the requested data.

#### 13.9.4 <u>Rate Regulations</u>

- (A) For each order for BNA information received by the Telephone Company, a BNA Order Charge applies. In addition, a charge applies for each customer specific record provided. The BNA Order Charge and the Per Record Charge are specified in 17.4.4 following.
- (B) Where available, the customer may order the response in a digitally encoded format on a digital data storage device. For each type of digital data storage device that is available from a Telephone Company, an Optional Charge is specified in the respective Telephone Company's Section 17.4.4 BNA rate section. The Optional Charge for the digital data device is in addition to the BNA Order Charge and the BNA Record Charge.
- (C) Where available, the customer may order an output format other than a standard paper format or digital data device listed in Section 17.4.4 in order to meet a customer's specific requirement. This option is subject to an hourly programming charge as specified in 17.4.4 following and is in addition to the BNA Order Charge and the BNA Record Charge.

(C)

(C)

(S)(y)

(S)(y)

## ACCESS SERVICE

#### 13. Additional Engineering, Additional Labor and Miscellaneous Services (Cont'd)

#### 13.10 Originating Line Screening (OLS) Service

The Telephone Company will provide OLS Service to aggregators and other customers who obtain local exchange service from the Telephone Company under its general or local exchange tariff. OLS service enables customers to determine whether there are billing restrictions on exchange service lines from which a call originates. OLS service delivers codes on operator assisted calls made from aggregator locations to identify, calls originating from privately owned payphones, inmate locations, and hotels/motels, etc.

OLS Service is provided at no charge when ordered with the installation of new local exchange service. However, when an OLS code is added to an existing exchange service line, a charge is applied as set forth in 17.4.4(M). This charge is applied for each exchange service line to which an OLS code is assigned. The customer must specify the number of exchange service lines and each individual telephone number equipped.

A Miscellaneous Service Order Charge as set forth in 17.4.1(D) will apply to orders adding OLS codes that are placed subsequent to the initial installation of the associated exchange service line. This charge does not apply when OLS codes are removed from an exchange service line at the same time that the exchange service line is disconnected.

OLS codes may be delivered using Line Information Database (LIDB) or Flexible Automatic Number Identification (Flex ANI) technology. Those telephone companies delivering OLS codes using LIDB are identified in NATIONAL EXCHANGE CARRIER ASSOCIATION, INC. TARIFF F.C.C. NO. 4, as are those companies delivering OLS codes using Flex ANI.

- 13.11 <u>Nonchargeable Confirmation Services</u>
  - 13.11.1 Billed Number Screening (BNS)

At the request of the customer, the Telephone Company business office will confirm BNS codes associated with a line to which a call is to be billed.

13.11.2 Originating Line Screening (OLS)

At the request of the customer, the Telephone Company business office will confirm OLS codes associated with an exchange service line from which a call originates.

(y) All material coded with an "S" was originally filed under Transmittal No. 19 on January 8, 1997 to become effective on February 22, 1997.

#### 13. Additional Engineering, Additional Labor and Miscellaneous Services (Cont'd)

#### 13.12 Coin Supervision Additive Service

The Telephone Company will provide Coin Supervision Additive Service to Payphone Service Providers (PSPs) who order local exchange service lines for the provision of pay telephone service and where the pay telephone equipment connected to the local exchange service lines requires central office coin supervision capability. The local exchange service lines used for the provision of pay telephone service are obtained from and subject to the terms and conditions under the Telephone Company's general and/or local tariffs.

Coin Supervision Additive Service provides the capability of central office line equipment to pass signals and/or tones from an exchange service line to a trunk terminating at the PSP's operator service provider. These signals enable an operator service provider to recognize coin deposits and return coins to the pay telephone user. Coin Supervision Additive Service also permits a suitably equipped operator service provider to automatically ring back the originating exchange service line upon completion of a call.

A Coin Supervision Additive Service charge as set forth in 17.4.4(N) following is assessed monthly to the PSP for each exchange service line for which Coin Supervision Additive Service is provided.

#### 13.13 Central Office Blocking Service

Central Office Blocking With Operator Screening - Central office blocking with operator screening is offered to provide a choice of restrictions at the subscriber's option. These options will be available where line controlled public telephone service is provided on a usage rate service basis. Options are as follows:

Option 1 - Two-Way Service. Provides that third number and collect calls to Line Controlled Public Telephone Service are not allowed.

Option 2 - Two-Way Service. Provides screening information to the operator to prevent operator assisted sent-paid calls from being billed to the line. Further, third number and collect calls to Line Controlled Public Telephones are not allowed.

Option 3 - Two-Way Service. Provides central office blocking of seven digit local and 976 calls. Provides screening information to the operator to prevent operator assisted sent-paid calls from being billed to the lines. Further, third number and collect calls to Line Controlled Public Telephones are not allowed.

Option 4 - Two-Way Service. Provides central office blocking of 976 calls. Provides screening information to the operator to prevent operator-assisted sent-paid calls from being billed to the line. Further, third number and collect calls to Line Controlled Public Telephones are not allowed.

Option 5 - Two-Way Service. Provides central office blocking of sent-paid international calling upon certification by the payphone provider that the incidence of fraud in such calling is high. This service may be offered individually or in addition to either of the four options preceding.

(N)

#### 13. Additional Engineering, Additional Labor and Miscellaneous Services (Cont'd)

#### 13.14 Flexible Automatic Number Identification (Flex ANI)

The Telephone Company will provide Flex ANI Service to Payphone Service Providers (PSPs) who order tariffed local exchange service lines for the provision of pay telephone service. The local exchange service lines used for the provision of pay telephone service are obtained from and subject to the terms and conditions under the Telephone Company's general and/or local tariffs.

Flex ANI is a Common Switching Optional Feature that enhances the existing Automatic Number Identification (ANI) optional feature (described in 6.9.1 (F) preceding) by allowing FGD customers to receive additional information digits. Flex ANI provides additional information digits (described in 6.9.1 (AA) preceding). Flex ANI is available in suitably equipped end offices.

A monthly recurring charge, as set forth in 17.4.4(O) following, is associated with Flex ANI service. A Miscellaneous Service Order Charge as set forth in 17.4.1(D) will apply to orders for Flex ANI service placed subsequent to the initial installation of the associated exchange service line.

#### 13. Additional Engineering, Additional Labor and Miscellaneous Services (Cont'd)

#### 13.15 Local Number Portability

Where facilities permit, Local Number Portability (LNP) provides an end user of local exchange telecommunications service the ability to retain its existing local exchange service telephone number (TN) when changing from one telecommunications service provider to another, provided the end user remains at the same location. LNP also allows an end user the ability to complete calls to numbers that have been ported from one telecommunications service provider to another. LNP capability will be activated in Telephone Company end office or tandem switches based upon receipt of a request by another local exchange telecommunications carrier. The Telephone Company will identify its LNP capable serving wire centers in the NATIONAL EXCHANGE CARRIER ASSOCIATION, INC. TARIFF F.C.C. No. 4. The technical specifications for Local Number contained Portability are in Telcordia Technologies Technical Reference GR-2936-CORE.

### 13.15.1 LNP End User Service

(A) Description

either:

The LNP End User Charge applies to local exchange service end users, resellers of the Telephone Company's local exchange service, line side access customers, and purchasers of unbundled switch ports that are served by either:

- an LNP capable serving wire center or
- a non-LNP capable serving wire center that provides local exchange service through an Extended Area Service arrangement with

(M)(T)

(M)(T)

(C)

(C)

- one of the 100 largest metropolitan statistical areas, or
- an adjacent LNP capable local exchange carrier.

The LNP End User Charge recovers the Telephone Company's costs directly related to implementing and providing LNP.

(M) (T)

## ACCESS SERVICE

# 13. Additional Engineering, Additional Labor and Miscellaneous Services (Cont'd)

specified therein.

13.15	Local Number Portability (Cont'd)				
	13.15.1	LNP E	nd User Service (Cont'd)		
		(B)	Rate Regulations		
			The Telephone Company will bill a monthly LNP End User Charge as set forth in 17.4.4, following with the following exceptions:		
			<ul> <li>Each PBX trunk shall be assessed the equivalent of nine monthly LNP End User Charges as specified in 17.4.4, following.</li> <li>Each ISDN PRI arrangement shall be assessed the equivalen of five monthly LNP End User Charges as specified in 17.4.4, following.</li> <li>Lifeline end user customers shall not be assessed the LNP End User Charge.</li> </ul>	t	
			The Telephone Company will recover the LNP End User Charge for 60 month period beginning with the effective date of the rate as		

#### 13. Additional Engineering, Additional Labor and Miscellaneous Services (Cont'd)

### 13.15 Local Number Portability (Cont'd)

- 13.15.2 LNP Query Service
  - (A) <u>Description</u>

LNP Query Service uses Advanced Intelligent Network (AIN) technology and the Common Channel Signaling (CCS) network to query an LNP database to obtain network routing instructions before completion of a call. The LNP database contains all of the TNs within an NXX and the location routing number (LRN) of the switch serving each of those TNs when at least one of the TNs within the NXX has been transferred from one local exchange telecommunications service Provider to another. The LRN associates a unique NPA-NXX-XXXX routing number with each central office switch that has subscribers who have transferred their TNs.

Where more than one carrier is involved in completing the call, the carrier prior to the terminating carrier (i.e., the N-1 carrier) is responsible for querying an LNP database to obtain the LRN used in routing the call for a numer portable NXX code. When the N-1 carrier forwards a non-queried call to a Telephone Company end office or tandem switch and the NXX code has one or more transferred TNs, the Telephone Company's end office or tandem switch will suspend call processing and formulate and launch a query to an LNP database to secure the LRN of the transferred TN. When the LRN has been returned from an LNP database to the Telephone Company end office or tandem switch originating the query, call processing is resumed and the call is either processed in the Telephone Company's network or routed to the correct telecommunications service provider's network for completion to the called party. The Telephone Company will perform the query on behalf of the N-1 carrier (i.e., the LNP query service customer) that forwarded the call. The Telephone Company will bill the N-1 wireline or wireless telecommunications carrier a charge per query as specified in 17.4.4, following, regardless of whether the call is completed.

(M) (T)

(M) (T)

(M)(T)

## ACCESS SERVICE

### 13. Additional Engineering, Additional Labor and Miscellaneous Services (Cont'd)

### 13.15 Local Number Portability (Cont'd)

- 13.15.2 LNP Query Service
  - (A) <u>Description</u> (Cont'd)

An LNP Order Charge will apply on a per order basis for those customers that have ordered LNP Query Service as specified in Section 17.4.4, following. N-1 carriers who terminate non-queried traffic into the Telephone Company's network and have not placed an order for LNP Query Service will be assessed on a per account basis an LNP Billing Charge as specified in Section 17.4.4, following.

(B) <u>Limitations</u>

LNP Query Service is to be used only on a call-by-call basis for routing calls to number portable NXX codes and cannot be used for purposes other than those functions described herein.

### (C) <u>Network Management</u>

The Telephone Company will administer its network to ensure the provision of acceptable service levels to all customers of the LNP Query Service.

The Telephone Company reserves the right to block any LNP query traffic in a nondiscriminatory manner, where the processing of the LNP queries threatens to disrupt operation of its network and impair network reliability.

### 13. Additional Engineering, Additional Labor and Miscellaneous Services (Cont'd)

### 13.15 Local Number Portability (Cont'd)

### 13.15.2 LNP Query Service

(D) <u>Rate Regulations</u>

The LNP charge per query recovers the cost to query an LNP database on behalf of the N-1 carrier. The rate associated with an LNP query will be billed monthly, per query as set forth in 17.4.4, following, based on the recorded number of queries. The Telephone Company will develop monthly charges based on an average number of queries per month if actual query recordings are not available. For billing purposes, each month is considered to have thirty (30) days.

The LNP Order Charge and LNP Billing Charge recover the cost to establish the customer's LNP query account. The LNP Order Charge will be billed per order as set forth in 17.4.4, following, to those customers that have ordered LNP Query Service. The LNP Billing Charge will be applied per account as set forth in 17.4.4, following, to the N-1 carrier who terminates non-queried traffic into the Telephone Company's network and has not placed an order for LNP Query Service.

 $(\dot{M})(\dot{T})$ 

(M) (T)

#### 13. Additional Engineering, Additional Labor and Miscellaneous Services (Cont'd)

### 13.16 Access Recovery Charge

The Access Recovery Charge (ARC) recovers a portion of the Telephone Company's Eligible Recovery as defined in the Federal Communications Commission's Report and Order and Further Notice of Proposed Rulemaking in CC Docket Nos. 96-45 and 01-92; GN Docket No. 09-51; WC Docket Nos. 03-109, 05-337, 07-135 and 10-90; and WT Docket No. 10-208 (76 FR 78384, 76 FR 76623). The ARC will be billed by those Telephone Companies that have tariffed ARC rates in Section 17.4.4, following.

### 13.16.1 Description

Pursuant to 47 CFR 51.917(e), the Issuing Carriers indicating assessment of ARC charges in their respective rate sections at Section 17.4.4 have tariffed an ARC, on a per month basis, for each line other than lines of Lifeline Customers, assessed a primary residential, or single-line business end user common line charge, or a multi-line business end user common line charge assessed pursuant to 47 CFR § 69.104.

### 13.16.2 Rate Regulations

- (A) Except as specified below, the Telephone Company will bill an ARC each month as follows:
  - (1) For each line or trunk assessed a Residence End User Common Line (EUCL), as specified in Section 4.6.1 or 4.6.2, preceding, one (1) Residential ARC charge as set forth in Section 17.4.4, following, will apply.
  - (2) For each line or trunk assessed a Single Line Business EUCL, as specified in Section 4.6.4(A), preceding, one (1) Single Line Business ARC charge as set forth in Section 17.4.4, following, will apply.
  - For each line or trunk assessed a Multiline Business (MLB) EUCL, as specified in Section 4.6.4(B), preceding, one (1) Multiline Business ARC charge as set forth in Section 17.4.4, following, will apply.
  - (4) The Telephone Company's Residential (Res ARC), Single Line Business ARC (SLB ARC) and Multiline Business ARC (MLB ARC) rates are set forth in Section 17.4.4, following.

Transmittal No. 165

(N)

(Ŋ)

### 13. Additional Engineering, Additional Labor and Miscellaneous Services (Cont'd)

13.16 Access Recovery Charge (Cont'd)

13.16.2 <u>Rate Regulations</u> (Cont'd)

- (5) Each line used by a Payphone Service Provider obtaining service from the Company and for which each line used for Payphone Service is assessed a Multiline Business (MLB) EUCL as specified in Section 4.6.3 preceding, one (1) Multiline Business ARC charge as set forth in Section 17.4.4, following, will apply.
- (B) The minimum period for which an ARC is applicable to an end user is the same as that in the general and/or local exchange tariffs for the associated local exchange service line or trunk.
- (C) When an end user temporarily suspends its local exchange service that is associated with an ARC, one-half of the monthly ARC charge will be temporarily suspended for the time period the associated local exchange service is suspended.
- (D) <u>Proration of Charges</u>

When an end user discontinues the local exchange service which is associated with the ARC, terms and conditions for proration of charges are the same as set forth in the general and/or local exchange tariffs for the associated local exchange service.

- 13.16.3 Exceptions
  - (A) <u>Lifeline Customers</u>

Pursuant to Part 51.917(e)(6)(v) of the FCC's rules, the Residential ARC charge as set forth in Section 17.4.4, following, will not apply to lines qualifying for Lifeline support when a qualified low income residential subscriber obtains a Lifeline-supported service from the Telephone Company that is either: (1) a standalone local exchange service line or (2) a local exchange service line bundled with a broadband Internet access service.

Certain material formerly found on this page now appears on 1st Revised Page 13-33.

Transmittal No. 228

(N)

(N)

(M)

 $(\mathbf{M})$ 

(D)

(D)

# ACCESS SERVICE

### 13. Additional Engineering, Additional Labor and Miscellaneous Services (Cont'd)

13.16 Access Recovery Charge (Cont'd)

13.16.3 Exceptions (Cont'd)

### (B) Integrated Services Digital Network (ISDN) Services

(1) ISDN Basic Rate Interface (BRI)

When an end user is provided local exchange service under any general and/or local exchange service tariff(s) using an Integrated Services Digital Network (ISDN) Basic Rate Interface (BRI) arrangement, one (1) Residential or one (1) Single Line Business ARC charge as set forth in Section 17.4.4, following, applies to each ISDN BRI arrangement.

(2) ISDN Primary Rate Interface (PRI)

When an end user is provided local exchange service under any general and/or local exchange service tariff(s) using an Integrated Services Digital Network (ISDN) Primary Rate Interface (PRI) arrangement, five (5) Multiline Business ARC charges as set forth in Section 17.4.4, following, apply to each ISDN PRI arrangement.

(C) DS1 Channel Service

When an end user is provided local exchange service under any general and/or local exchange tariff(s) using a DS1 (1.544 Mbps) channel service where the customer provides the terminating channelization equipment, five (5) Multiline Business ARC charges as set forth in Section 17.4.4, following, apply to each DS1 channel service.

(D) Remote Call Forwarding

For each local exchange service provided as Remote Call Forwarding (RCF) residential or business service, under the general and/or local exchange service tariffs, the monthly ARC charge does not apply.

Certain material currently found on this page formerly appeared on 1st Revised Page 13-32.

14. <u>Reserved for Future Use</u>

### 15. Access Service Interfaces and Transmission Specifications

15.1 contains Switched Access Service Options (which are comprised of Interface Groups, Supervisory Signaling, Entry Switch Receive Level and Local Transport Termination) and Transmission Specifications. 15.2 describes Special Access Service Network Channel (NC) codes and Network Channel Interface (NCI) codes. 15.3 contains Interface Group, Premises Interface Code and Standard Transmission Specifications applicable to Directory Access Service.

#### 15.1 Switched Access Service

Ten Interface Groups are provided for terminating the Local Transport Entrance Facility at the customer's designated premises. Each Interface Group provides a specified premises interface (e.g., two-wire, four-wire, DS1, etc.). Where transmission facilities permit, and at the option of the customer, the Entrance Facility may be provided with optional features as set forth in 15.1.1 following.

As a result of the customer's access order and the type of Telephone Company transport facilities serving the customer designated premises, the need for signaling conversions or two-wire to four- wire conversions, or the need to terminate digital or high frequency facilities in channel bank equipment may require that Telephone Company equipment be placed at the customer designated premises. For example, if a voice frequency interface is ordered by the customer and the Telephone Company facilities serving the customer designated premises in order to provide the voice frequency interface ordered by the customer designated premises in order to provide the voice frequency interface ordered by the customer.

#### 15.1.1 Local Transport Interface Groups

Interface Groups are combinations of technical parameters which describe the Telephone Company handoff at the point of termination at the customer designated premises. The technical specifications concerning the available interface groups are set forth in (A) through (D) following.

- 15. <u>Access Service Interfaces and Transmission Specifications</u> (Cont'd)
  - 15.1 <u>Switched Access Service</u> (Cont'd)
    - 15.1.1 Local Transport Interface Groups (Cont'd)

Interface Group 1 is provided with Type C Transmission Specifications, as set forth in 15.1.2(C) following, and Interface Groups 2 through 10 are provided with Type A or B Transmission Specifications, as set forth respectively in 15.1.2(E) and (F) following, depending on the Feature Group and whether the Access Service is routed directly or through an access tandem. All Interface Groups are provided with Data Transmission Parameters.

Only certain premises interfaces are available at the customer designated premises. The premises interfaces associated with the Interface Groups may vary among Feature Groups.

(A) Interface Group 1

Interface Group 1, except as set forth in the following, provides two-wire voice frequency transmission at the point of termination at the customer designated premises. The interface is capable of transmission of voice and associated telephone signals within the frequency bandwidth of approximately 300 to 3000 Hz.

Interface Group 1 is not provided in association with FGC and FGD when the first point of switching is an access tandem. In addition, Interface Group 1 is not provided in association with FGB, FGC or FGD when the first point of switching provides only four-wire terminations.

### 15. Access Service Interfaces and Transmission Specifications (Cont'd)

- 15.1 Switched Access Service (Cont'd)
  - 15.1.1 Local Transport Interface Groups (Cont'd)
    - (A) <u>Interface Group 1</u> (Cont'd)

The transmission path between the point of termination at the customer designated premises and the customer's serving wire center point of (C)switching may be comprised of any form or configuration of plant capable of and typically used in the telecommunications industry for the transmission of voice and associated telephone signals within the frequency bandwidth of 300 to 3000 Hz.

The interface is provided with loop supervisory signaling. When the interface is associated with FGA, such signaling will be loop start or ground start signaling. When the interface is associated with FGB, FGC or FGD, such signaling, except for two-way calling which is E&M signaling, will be reverse battery signaling.

(B) Interface Group 2

Interface Group 2 provides four-wire voice frequency transmission at the point of termination at the customer designated premises. The interface is capable of transmission of voice and associated telephone signals within the frequency bandwidth of approximately 300 to 3000 Hz.

The transmission path between the point of termination at the customer designated premises and the customer's serving wire center may be comprised of any form or configuration of plant capable of and typically used in the telecommunications industry for the transmission of voice and associated telephone signals within the frequency bandwidth of approximately 300 to 3000 Hz.

- 15. <u>Access Service Interfaces and Transmission Specifications</u> (Cont'd)
  - 15.1 <u>Switched Access Service</u> (Cont'd)
    - 15.1.1 Local Transport Interface Groups (Cont'd)
      - (B) <u>Interface Group 2</u> (Cont'd)

The interface is provided with loop supervisory signaling. When the interface is associated with FGA, such signaling will be loop start or ground start signaling. When the interface is associated with FGB, FGC or FGD, such signaling, except for two-way calling which is E&M signaling, will be reverse battery signaling.

(C) Interface Groups 3 through 5

Interface Groups 3 through 5 provide analog transmission at the point of termination at the customer designated premises. The various interfaces are capable of transmitting electrical signals at the frequencies illustrated following, with the capability to channelize voice frequency transmission paths. Certain frequencies within the bandwidth of the Interface Groups are reserved for Telephone Company use, e.g., pilot and carrier group alarm tones. Before the first point of switching, the Telephone Company will provide multiplex equipment to derive the transmission paths of frequency bandwidth of approximately 300 to 3000 Hz.

The interfaces are provided with individual transmission path SF supervisory signaling.

Identific:	ce Group eation No. 3	Transmission Frequency Bandwidth 60-108kHz	Analog <u>Hierarchy Level</u> Group	Maximum No. Of Channelized Voice <u>Freg. Trans. Paths</u>
12	4	312-552 kHz	Supergroup	
60	5	564-3084 kHz	Mastergroup	600

### 15. Access Service Interfaces and Transmission Specifications (Cont'd)

15.1 <u>Switched Access Service</u> (Cont'd)

### 15.1.1 Local Transport Interface Groups (Cont'd)

(D) Interface Groups 6 through 10

Interface Groups 6 through 10 provide digital transmission at the point of termination at the customer designated premises. The various interfaces are capable of transmitting electrical signals at the nominal bit rates illustrated following, with the capability to channelize voice frequency transmission paths. Before the first point of switching, when analog switching utilizing analog terminations is provided, the Telephone Company will provide multiplex and channel bank equipment to derive transmission paths of a frequency bandwidth of approximately 300 to 3000 Hz. When digital switching or analog switching with digital carrier terminations is provided, the Telephone Company will provide digital switching or analog switching with digital carrier terminations is provided, the Telephone Company will provide a DS1 signal(s) in D3/D4 format .

The interfaces are provided with individual transmission path bit stream supervisory signaling.

Interface Group	Nominal Bit	Digital	Max. No. of Channnelized
Identification No.	Rate (Mbps)	Hierarchy Level	Voice Freq. Trans. Paths
6	1.544	DS1	24
7	3.152	DS1C	48
8	6.312	DS2	96
9	44.736	DS3	672
10	274.176	DS4	4032

- 15. Access Service Interfaces and Transmission Specifications (Cont'd)
  - 15.1 <u>Switched Access Service</u> (Cont'd)
    - 15.1.1 Local Transport Interface Groups (Cont'd)
      - (E) <u>Local Transport Optional Features</u>

Where transmission facilities permit, the Telephone Company will, at the option of the customer, provide the following features in association with Local Transport. An Access Order Charge as specified in 17.4.1(A) following is applicable on a per order basis when nonchargeable optional features are added subsequent to the installation of service.

- Customer Specified Entry Switch Receive Level

Customer Specified Entry Switch Receive Level allows the customer to specify the receive transmission level at the first point of switching. The range of transmission levels which may be specified is described in Technical Reference TR-NPL-000334. This feature is available with Interface Groups 2 through 10 for Feature Groups A and B.

Customer Specification of Local Transport Termination

Customer Specification of Local Transport Termination allows the customer to specify, for Feature Group B routed directly to an end office or access tandem, a four-wire termination of the Local Transport at the first point of switching in lieu of a Telephone Company selected two-wire termination. This option is available only when the Feature Group B arrangement is provided with Type B Transmission Specifications.

- <u>Supervisory Signaling</u>

Supervisory Signaling allows the customer to order an optional supervisory signaling arrangement for each transmission path provided where the transmission parameters permit, and where signaling conversion is required by the customer to meet its signaling capability.

(x) Filed under authority of Special Permission No. 93-598 of the Federal Communications Commission.

#### 15. Access Service Interfaces and Transmission Specifications (Cont'd)

- 15.1 <u>Switched Access Service</u> (Cont'd)
  - 15.1.1 Local Transport Interface Groups (Cont'd)
    - (E) <u>Local Transport Optional Features</u> (Cont'd)

The Interface Groups, as described in (A) through (D) preceding, represent industry standard arrangements. Where transmission parameters permit, the customer may select the following optional signaling arrangements in place of the signaling arrangements standardly associated with the Interface Groups.

- For Interface Groups 1 and 2 associated with FGB, FGC or FGD

DX Supervisory Signaling, E&M Type I Supervisory Signaling, E&M Type II Supervisory Signaling, or E&M Type III Supervisory Signaling

- For Interface Group 2 associated with FGB, FGC or FGD and in addition to the preceding

SF Supervisory Signaling, or Tandem Supervisory Signaling

For Interface Groups 3 through 5

Optional Supervisory Signaling Not Available

- For Interface Groups 6 through 10

These Interface Groups may, at the option of the customer, be provided with individual transmission path SF supervisory signaling where such signaling is available in Telephone Company central offices. Generally such signaling is available only where the first point of switching provides an analog (i.e., non-digital) interface to the transport termination.

These optional Supervisory Signaling arrangements are not available in combination with the SS7 optional feature as described in 6.8.2 (C)(2) preceding.

Additionally, in (F) following, there is a matrix of available Premises Interface Codes as a function of Interface Group, Telephone Company Switch Supervisory Signaling and Feature Group. (T)

(T)

#### 15. Access Service Interfaces and Transmission Specifications (Cont'd)

- 15.1 <u>Switched Access Service</u> (Cont'd)
  - 15.1.1 Local Transport Interface Groups (Cont'd)
    - (F) <u>Available Premises Interface Codes</u>

Following is a matrix showing premises interface codes which are available for each Interface Group. Their availability is a function of the Telephone Company switch supervisory signaling and Feature Group. For explanations of these codes, see the Parameter Codes and Options as set forth in 15.2.2(A) following.

Interface <u>Group</u>	Telephone Company Switch Supervisory Signaling	Premises Interface Code	<u>A</u>	<u>Feature</u> <u>B</u>	<u>Group</u> <u>C</u>	<u>D</u>
1	LO LO GO GO LO, GO LO, GO LO, GO LO, GO LO, GO LO, GO RV, EA, EB, EC RV, r>RV RV SS7	2LS2 2LS3 2GS2 2GS3 2DX3 4EA3-E 4EA3-M 6EB3-E 6EB3-M 2DX3 4EA3-E 4EA3-M 6EB3-E 6EB3-M 6EC3 2RV3-0 2RV3-T 2NO2	X X X X X X X X X X	X X X X X X X X	X X X X X X X X X X X X	X X X X X X X X X X X X
2	LO, GO LO, GO LO LO LO	4SF2 4SF3 4LS2 4LS3 6LS2	X X X X X X			

# 15. Access Service Interfaces and Transmission Specifications (Cont'd)

# 15.1 <u>Switched Access Service</u> (Cont'd)

# 15.1.1 Local Transport Interface Groups (Cont'd)

# (F) <u>Available Premises Interface Codes</u> (Cont'd)

Interface <u>Group</u> 2 (Cont'd)	Telephone Company <u>Switch Supervisory Signaling</u> GO GO LO,GO LO,GO LO,GO LO,GO LO,GO LO,GO	Premises <u>Interface Code</u> 4GS2 4GS3 6GS2 4DX2 4DX3 6EA2-E 6EA2-M 8EB2-E 8EB2-M 6EX2 P	A X X X X X X X X X X X X X X X	Feature <u>B</u>	Group <u>C</u>	D
	LO,GO RV,EA,EB,EC	6EX2-B 4SF2	Λ	Х	Х	Х
	RV,EA,EB,EC	4SF3		X	*7	**
	RV,EA,EB,EC	4DX2		X X	Х	Х
	RV,EA,EB,EC RV,EA,EB,EC	4DX3 6DX2		Х	Х	
	RV,EA,EB,EC	6EA2-E		Х	X	Х
	RV,EA,EB,EC	6EA2-M		X	X	X
	RV,EA,EB,EC	8EB2-E		X	X	X
	RV,EA,EB,EC	8EB2-M		X	X	X X
	EA,EB,EC	8EC2-M			Х	Х
	RV	4RV2-0		Х	Х	Х
	RV	4RV2-T		Х	Х	Х
	RV	4RV3-O		Х	Х	
	RV	4RV3-T		Х	Х	
	SS7	4NO2			Х	Х
3	LO,GO	4AH5-B	Х			
	RV,EA,EB,EC	4AH5-B		Х	Х	Х
	SS7	4AH5-B			Х	Х
4	LO,GO	4AH6-C	Х			
	RV,EA,EB,EC	4AH6-C		Х	Х	Х
	SS7	4AH6-C			Х	Х
5	LO,GO	4AH6-D	Х			
	RV,EA,EB,EC	4AH6-D		Х	Х	Х
	SS7	4AH6-D			Х	Х

# 15. <u>Access Service Interfaces and Transmission Specifications</u> (Cont'd)

# 15.1 <u>Switched Access Service</u> (Cont'd)

# 15.1.1 Local Transport Interface Groups (Cont'd)

#### (F) <u>Available Premises Interface Codes</u> (Cont'd)

Interface <u>Group</u>	Telephone Company Switch Supervisory Signaling	Premises Interface Code	A	Feature <u>B</u>	Group <u>C</u>	<u>D</u>
6	LO, GO LO, GO RV, EA, EB, EC RV, EA, EB, EC SS7	4DS9-15 4DS9-15L 4DS9-15 4DS9-15L 4DS9-15	X X	X X	X X X	X X X
7	LO, GO LO, GO RV, EA, EB, EC RV, EA, EB, EC SS7	4DS9-31 4DS9-31L 4DS9-31 4DS9-31L 4DS9-31	X X	X X	X X X	X X X
8	LO, GO LO, GO RV, EA, EB, EC RV, EA, EB, EC SS7	4DS0-63 4DS0-63L 4DS0-63 4DS0-63L 4DS0-63	X X	X X	X X X	X X X
9	LO, GO LO, GO RV, EA, EB, EC RV, EA, EB, EC SS7	4DS6-44 4DS6-44L 4DS6-44 4DS6-44L 4DS6-44	X X	X X	X X X	X X X
10	LO, GO LO, GO RV, EA, EB, EC RV, EA, EB, EC SS7	4DS6-27 4DS6-27L 4DS6-27 4DS6-27L 4DS6-27L	X X	X X	X X X	X X X

- 15. <u>Access Service Interfaces and Transmission Specifications</u> (Cont'd)
  - 15.1 <u>Switched Access Service</u> (Cont'd)
    - 15.1.2 Standard Transmission Specifications

Descriptions of the transmission specifications available with each Feature Group as a function of the Interface Group selected by the customer, are set forth in (A) through (D) following. Descriptions of each of the these Standard Transmission Specifications and the two Data Transmission Parameters mentioned are set forth respectively in (E) through (G) and 15.1.3(A) and (B) following:

(A) <u>Feature Group A</u>

FGA is provided with either Type B or Type C Transmission Specifications. The specifications for the associated parameters are guaranteed to the first point of switching. Type C Transmission Specifications are provided with Interface Group 1 and Type B is provided with Interface Groups 2 through 10. Type DB Data Transmission Parameters are provided with FGA to the first point of switching.

(B) <u>Feature Group B</u>

FGB is provided with either Type B or Type C Transmission Specifications. The specifications for the associated parameters are guaranteed to the end office when routed directly or to the first point of switching when routed via an access tandem. Type C Transmission Specifications are provided with Interface Group 1 and Type B is provided with Interface Groups 2 through 10. Type DB Data Transmission Parameters are provided with FGB to the first point of switching.

#### 15. Access Service Interfaces and Transmission Specifications (Cont'd)

#### 15.1 <u>Switched Access Service</u> (Cont'd)

#### 15.1.2 <u>Standard Transmission Specifications</u> (Cont'd)

(C) <u>Feature Group C</u>

FGC is provided with either Type B or Type C Transmission Specifications as follows:

- When routed directly to the end office either Type B or Type C is provided.
- When routed to an access tandem only Type B is provided.
- Type B or Type C is provided on the transmission path from the access tandem to the end office.

Type C Transmission Specifications are provided with Interface Group 1 when routed directly to an end office. Type B is provided with Interface Groups 2 through 10, whether routed directly to an end office or to an access tandem.

Type DB Data Transmission Parameters are provided with FGC for the transmission path between the customer designated premises and the end office when directly routed to the end office, and between the customer designated premises and the access tandem and between the access tandem and the end office when routed via an access tandem.

- 15. Access Service Interfaces and Transmission Specifications (Cont'd)
  - 15.1 <u>Switched Access Service</u> (Cont'd)

#### 15.1.2 <u>Standard Transmission Specifications</u> (Cont'd)

(D) Feature Group D

FGD is provided with either Type A, Type B or Type C Transmission Specifications as follows:

- When routed to the end office either Type B or C is provided.
- When routed to an access tandem only Type A is provided.
- Type A is provided on the transmission path from the access tandem to the end office.

Type C Transmission Specifications are provided with Interface Group 1. Type A and Type B Transmission Specifications are provided with Interface Groups 2 through 10.

Type DB Data Transmission Parameters are provided with FGD for the transmission path between the customer designated premises and the end office when directly routed to the end office. Type DA Data Transmission Parameters are provided for the transmission path between the customer designated premises and the access tandem and between the access tandem and the end office when routed via an access tandem.

(E) <u>Type A Transmission Specifications</u>

Type A Transmission Specifications is provided with the following parameters:

(1) <u>Loss Deviation</u>

The maximum Loss Deviation of the 1004 Hz loss relative to the Expected Measured Loss (EML) is  $\pm\,2.0~\text{dB}$ 

- 15. Access Service Interfaces and Transmission Specifications (Cont'd)
  - 15.1 <u>Switched Access Service</u> (Cont'd)
    - 15.1.2 <u>Standard Transmission Specifications</u> (Cont'd)
      - (E) <u>Type A Transmission Specifications</u> (Cont'd)
        - (2) <u>Attenuation Distortion</u>

The maximum Attenuation Distortion in the 404 to 2804 Hz frequency band relative to the loss at 1004 Hz is -1.0 dB to +3.0 dB.

(3) <u>C-Message Noise</u>

The maximum C-Message Noise for the transmission path at the route miles listed is less than or equal to:

C-Message Noise
32 dBrnCO 34 dBrnCO 37 dBrnCO 40 dBrnCO 42 dBrnCO

(4) C-Notch Noise

The maximum C-Notch Noise, utilizing a -16 dBmO holding tone, is less than or equal to 45 dBrnCO.

Effective: September 1, 1993

- 15. Access Service Interfaces and Transmission Specifications (Cont'd)
  - 15.1 <u>Switched Access Service</u> (Cont'd)
    - 15.1.2 <u>Standard Transmission Specifications</u> (Cont'd)
      - (E) <u>Type A Transmission Specifications</u> (Cont'd)
        - (5) <u>Echo Control</u>

Echo Control, identified as Equal Level Echo Path Loss, and expressed as Echo Return Loss and Singing Return Loss, is dependent on the routing, i.e., whether the service is routed directly from the customer's point of termination (POT) to the end office or via an access tandem. It is equal to or greater than the following:

	Echo Singir	ng
	<u>Return Loss</u>	<u>Return Loss</u>
POT to Access Tandem POT to End Office	21 dB	14 dB
- Direct	N/A	N/A
- Via Access Tandem	16 dB	11 dB

#### (6) <u>Standard Return Loss</u>

Standard Return Loss expressed as Echo Return Loss and Singing Return Loss on two-wire ports of a four-wire point of termination shall be equal to or greater than:

Echo Return Loss	Singing Return Loss		
5 dB	2.5 dB		

- 15. Access Service Interfaces and Transmission Specifications (Cont'd)
  - 15.1 <u>Switched Access Service</u> (Cont'd)
    - 15.1.2 <u>Standard Transmission Specifications</u> (Cont'd)
      - (F) <u>Type B Transmission Specifications</u>

Type B Transmission Specifications are provided with the following parameters:

(1) <u>Loss Deviation</u>

The maximum Loss Deviation of the 1004 Hz loss relative to the Expected Measured Loss (EML) is  $\pm$  2.5 dB.

(2) <u>Attenuation Distortion</u>

The maximum Attenuation Distortion in the 404 to 2804 Hz frequency band relative to loss at 1004 Hz is -2.0 dB to +4.0 dB.

(3) <u>C-Message Noise</u>

The maximum C-Message Noise for the transmission path at the route miles listed is less than or equal to:

	<u>C-Message</u>	
Route Miles	<u>Type B1</u>	<u>Type B2</u>
1	22 JD	25 JD
less than 50	32 dBrnCO	35 dBrnCO
51 to 100	33 dBrnCO	37 dBrnCO
101 to 200	35 dBrnCO	40 dBrnCO
201 to 400	37 dBrnCO	43 dBrnCO
401 to 1000	39 dBrnCO	45 dBrnCO

(4) <u>C-Notch Noise</u>

The maximum C-Notch Noise, utilizing a -16 dBm0 holding tone is less than or equal to 47 dBrnCO.

- \* For Feature Groups C and D only Type B2 will be provided. For FeatureGroups A and B, Type (x) B1 or B2 will be provided as set forth in Technical Reference TR-NPL-000334. (x)
- (x) Filed under authority of Special Permission No. 93-598 of the Federal Communications Commission.

- 15. Access Service Interfaces and Transmission Specifications (Cont'd)
  - 15.1 <u>Switched Access Service</u> (Cont'd)
    - 15.1.2 <u>Standard Transmission Specifications</u> (Cont'd)
      - (F) <u>Type B Transmission Specifications</u> (Cont'd)
        - (5) <u>Echo Control</u>

Echo Control, identified as Impedance Balance for FGA and FGB and Equal Level Echo Path Loss for FGC and FGD, and expressed as Echo Return Loss (ERL) and Singing Return Loss (SRL), is dependent on the routing, i.e., whether the service is routed directly from the customer's point of termination (POT) to the end office or via an access tandem. The ERL and SRL also differ by Feature Group, type of termination, and type of transmission path. They are greater than or equal to the following:

	Echo <u>Return Loss</u>	Singing <u>Return Loss</u>
POT to Access Tandem		
- Terminated in 4-Wire trunk	21 dB	14 dB
- Terminated in 2-Wire trunk	16 dB	11 dB
POT to End Office		
<ul> <li>Direct</li> <li>Via Access Tandem</li> </ul>	16 dB	11 dB
. For FGB access	8 dB	4 dB
. For FGC access (Effective 4-Wire trans- mission path at end office) . For FGC access (Effective 2-Wire trans- mission path	16 dB	11 dB
at end office)	13 dB	6 dB

- 15. Access Service Interfaces and Transmission Specifications (Cont'd)
  - 15.1 <u>Switched Access Service</u> (Cont'd)
    - 15.1.2 <u>Standard Transmission Specifications</u> (Cont'd)
      - (F) <u>Type B Transmission Specifications</u> (Cont'd)
        - (6) <u>Standard Return Loss</u>

Standard Return Loss, expressed as Echo Return Loss and Singing Return Loss, on two-wire ports of a four-wire point of termination shall be equal to or greater than:

Echo Return Loss	Singing Return Loss
5 dB	2.5 dB

(G) <u>Type C Transmission Specifications</u>

Type C Transmission Specifications are provided with the following parameters:

(1) Loss Deviation

The maximum Loss Deviation of the 1004 Hz loss relative to the Expected Measured Loss (EML) is  $\pm$  3.0 dB.

(2) <u>Attenuation Distortion</u>

The maximum Attenuation Distortion in the 404 to 2804 Hz frequency band relative to loss at 1004 Hz is -2.0 dB to +5.5 dB.

- 15. Access Service Interfaces and Transmission Specifications (Cont'd)
  - 15.1 <u>Switched Access Service</u> (Cont'd)
    - 15.1.2 <u>Standard Transmission Specifications</u> (Cont'd)
      - (G) <u>Type C Transmission Specifications</u> (Cont'd)
        - (3) <u>C-Message Noise</u>

The maximum C-Message Noise for the transmission path at the route miles listed is less than or equal to:

	C-Message N	loise*
Route Miles	Type C1	Type C2
less than 50	32 dBrnCO	38 dBrnCO
51 to 100	33 dBrnCO	39 dBrnCO
101 to 200	35 dBrnCO	41 dBrnCO
201 to 400	37 dBrnCO	43 dBrnCO
401 to 1000	39 dBrnCO	45 dBrnCO

(4) <u>C-Notch Noise</u>

The maximum C-Notch Noise, utilizing a -16 dBm0 holding tone is less than or equal to 47 dBrnCO.

- \* For Feature Groups C and D only Type C2 will be provided. For Feature Groups A and B, Type (x) C1 or C2 will be provided as set forth in Technical Reference TR-NPL-000334. (x)
- (x) Filed under authority of Special Permission No. 93-598 of the Federal Communications Commission.

Issued: July 16, 1993

Effective: September 1, 1993

- 15. Access Service Interfaces and Transmission Specifications (Cont'd)
  - 15.1 Switched Access Service (Cont'd)
    - 15.1.2 <u>Standard Transmission Specifications</u> (Cont'd)
      - (G) <u>Type C Transmission Specifications</u> (Cont'd)
        - (5) <u>Echo Control</u>

Echo Control, identified as Return Loss and expressed as Echo Return Loss and Singing Return Loss is dependent on the routing, i.e., whether the service is routed directly from the customer's point of termination (POT) to the end office or via an access tandem. It is equal to or greater than the following:

		Singing <u>Return Loss</u>
POT to Access Tandem	13 dB	6 dB
POT to End Office - Direct - Via Access Tandem	13 dB 8 dB (for FGB or	6 dB 4 dB ily)

#### 15.1.3 Data Transmission Parameters

Two types of Data Transmission Parameters, i.e., Type DA and Type DB, are provided for the Feature Group arrangements. Type DB is provided with Feature Groups A, B and C and also with Feature Group D when Feature Group D is directly routed to the end office. Type DA is only provided with Feature Group D and only when routed via an access tandem. Following are descriptions of each.

- (A) Data Transmission Parameters Type DA
  - (1) <u>Signal to C-Notched Noise Ratio</u>

The Signal to C-Notched Noise Ratio is equal to or greater than 33 dB.

- 15. Access Service Interfaces and Transmission Specifications (Cont'd)
  - 15.1 <u>Switched Access Service</u> (Cont'd)
    - 15.1.3 Data Transmission Parameters (Cont'd)
      - (A) <u>Data Transmission Parameters Type DA</u> (Cont'd)
        - (2) <u>Envelope Delay Distortion</u>

The maximum Envelope Delay Distortion for the frequency bands and route miles specified is:

#### 604 to 2804 Hz

less than 50 route miles	500 microseconds
equal to or greater than	
50 route miles	900 microseconds

#### 1004 to 2404 Hz

less than 50 route miles	200 microseconds
equal to or greater than	
50 route miles	400 microseconds

#### (3) <u>Impulse Noise Counts</u>

The Impulse Noise Counts exceeding a 65 dBrnCO threshold in 15 minutes is no more than 15 counts.

(4) <u>Intermodulation Distortion</u>

The Second Order (R2) and Third Order (R3) Intermodulation Distortion products are equal to or greater than:

Second Order (R2)	33 dB
Third Order (R3)	37 dB

## 15. Access Service Interfaces and Transmission Specifications (Cont'd)

- 15.1 <u>Switched Access Service</u> (Cont'd)
  - 15.1.3 Data Transmission Parameters (Cont'd)
    - (A) <u>Data Transmission Parameters Type DA</u> (Cont'd)
      - (5) <u>Phase Jitter</u>

The Phase Jitter over the 4-300 Hz frequency band is less than or equal to 5 peak-to-peak.

(6) <u>Frequency Shift</u>

The maximum Frequency Shift does not exceed -2 to +2 Hz.

- (B) <u>Data Transmission Parameters Type DB</u>
  - (1) <u>Signal to C-Notched Noise Ratio</u>

The Signal to C-Notched Noise Ratio is equal to or greater than (T) 30 dB.

(2) <u>Envelope Delay Distortion</u>

The maximum Envelope Delay Distortion for the frequency bands and route miles specified is:

#### 604 to 2804 Hz

less than 50 route miles	800 microseconds
equal to or greater than	
50 route miles	1000 microseconds

#### 1004 to 2404 Hz

less than 50 route miles	320 microseconds
equal to or greater than	
50 route miles	500 microseconds

- 15. Access Service Interfaces and Transmission Specifications (Cont'd)
  - 15.1 <u>Switched Access Service</u> (Cont'd)
    - 15.1.3 Data Transmission Parameters (Cont'd)
      - (B) <u>Data Transmission Parameters Type DB</u> (Cont'd)
        - (3) <u>Impulse Noise Counts</u>

The Impulse Noise Counts exceeding a 67 dBrnCO threshold in 15 minutes is no more than 15 counts.

(4) <u>Intermodulation Distortion</u>

The Second Order (R2) and Third Order (R3) Intermodulation Distortion products are equal to or greater than:

Second Order (R2)	31 dB
Third Order (R3)	34 dB

(5) <u>Phase Jitter</u>

The Phase Jitter over the 4-300 Hz frequency band is less than or equal to  $7^{\circ}$  peak-to-peak.

(6) <u>Frequency Shift</u>

The maximum Frequency Shift does not exceed -2 to +2 Hz.

Effective: September 1, 1993

#### 15. Access Service Interfaces and Transmission Specifications (Cont'd)

#### 15.2 Special Access Service

This section explains and lists the codes that the customer must specify when ordering Special Access Service. Switched Access, Entrance Facilities, and Voice Grade and High Capacity Direct Trunked Transport. These codes provide a standardized means to relate the services being ordered to Special Access Service offerings contained in Section 7 preceding.

When ordering, the type of Special Access Service or Switched Access Entrance Facility or Direct Trunked Transport is described by two code sets, the Network Channel (NC) code and the Network Channel Interface (NCI) codes. (C)

The Network Channel (NC) code consists of two elements. Element one is a Channel Service Code (character positions 1 and 2) that describes the channel service type in an abbreviated form. Element two is an Optional Feature Code (character positions 3 and 4) that identifies option codes available for each channel service code, such as C-conditioning or Improved Return Loss.

The Network Channel Interface (NCI) is used to identify interface specifications associated with a particular channel. This code describes the total wires, protocol, impedance, protocol options and transmission level point(s) reflecting physical and electrical characteristics between the Telephone Company and the customer.

On the following 3 pages are examples which explain the specific characters of the codes and which reference matrices and charts used in developing the codes. Included in the matrices are Service Designator (SD) codes which are used to identify variations of service within service types (e.g., TG1 = Telegraph). The SD and NC codes are displayed as components of the matrices designated as Technical Specifications packages in (A) through (G) following. Through the use of these matrices, SD codes may be converted to NC codes for service ordering purposes.

A chart is also provided in 15.2.2(A) following which contains information necessary to develop NCI codes.

Issued: September 1, 1993

Effective: December 1, 1993

Vice President-Operations 6315 Seabrook Road, Seabrook, Maryland 20706

(x)

## ACCESS SERVICE

#### 15. Access Service Interfaces and Transmission Specifications (Cont'd)

Special Access Service (Cont'd) 15.2

> Comprehensive lists of allowed Network Channel (NC) and Network Channel Interface (NCI) codes are contained in Special Report (x) SR-STS-000307. However, not all (C) (x) services contained in this Special (x) Report may be offered by the Telephone Company at this time.

Lastly, 15.2.2(C) following provides a list of compatible Network Channel Interfaces inasmuch as the Network Channel Interfaces associated with a given service need not always be the same, but all must be compatible.

Example No. 1: If the customer wishes to order a 4-wire voice grade circuit with 600 Ohms impedance, capable of data transmission, and with improved return loss, the customer might specify the following:

NC	NCI	<b>SECNCI</b>
LG-R	$\overline{04DB2}$	04DA2-S

NC Code:

LG =Voice Grade Channel Service, VG6

Improved Return Loss -R =

NCI Code:

04 =Number of physical wires at CDP

Data stream in VF frequency band at the customer designated DB =

main terminal location

600 Ohms impedance 2 =

SECNCI (Secondary NCI Code):

Number of physical wires at CDP 04 =

- Data stream in VG frequency at the customer designated DA =
- secondary terminal location
- 600 Ohms impedance 2 =
- S =Sealing current option for 4-wire transmission

In the above example the NCI (Network Channel Interface) code is the interface requested at the customer's POT (Point of Termination) and the SECNCI (Secondary Network Channel Interface) code represents the interface at the end office serving the End User.

Filed under authority of Special Permission No. 93-598 of the Federal Communications (x) Commission.

#### 15. <u>Access Service Interfaces and Transmission Specifications</u> (Cont'd)

15.2 <u>Special Access Service</u> (Cont'd)

<u>Example No. 2</u>: If the customer wishes to order a FX circuit to a station, with 600 Ohms impedance, loop start signaling, which is 4-wire at the CDP and 2-wire at the end-user, the customer might specify:

<u>NC</u>	NCI	<b>SECNCI</b>
LC	04LO2	02LS2

NC Code:

LC = Voice Grade Channel Service, VG2 -- = No Optional Features

NCI Code:

04 = Number of physical wires at CDP

LO = Loop start, loop signaling - open end

2 = 600 Ohms impedance

SECNCI (Secondary NCI Code):

02 = Number of physical wires at CDP

LS = Loop start signaling - closed end

2 = 600 Ohms impedance

<u>Example No. 3</u>: If the customer wishes to order a 1.544 Mbps Hi-cap facility with no channel options such as CO multiplexing, the customer might specify the following:

NC	NCI	SECNCI
HC	04DS9-15	04DS9-15

NC Code:

HC = High Capacity Channel Service, HC1 -- = No Optional Features

NCI, SECNCI Code:

- 04 = Number of physical wires at CDP
- DS = Digital hierarchy interface
- 9 = 100 Ohms impedance

15 = 1.544 Mbps ( $\hat{D}S1$ ) format

The preceding three examples use information contained in Special Report SR-STS-000307. (C)(x)

(x) Filed under authority of Special Permission No. 93-598 of the Federal Communications Commission.

## 15. Access Service Interfaces and Transmission Specifications (Cont'd)

15.2 Special Access Service (Cont'd)

## 15.2.1 Network Channel (NC) Codes

In order to determine the NC code appropriate for the service to be ordered, the type of Special Access Service the customer wishes must be identified. This identification is accomplished by a Service Designator (SD) code. The broad categories of Service Designator codes (e.g., VG, MT, TG, etc.) are set forth in Section 7 preceding. Variations within service type (e.g., VG1, MTC, TG2, etc.) are described in the various Technical Publications cited in (A) through (G) following.

Having determined the specific service type to be ordered and its SD code, and having used the appropriate Technical Publication, the customer should match the SD code to the NC code using the following matrices. Once the NC code has been determined, the Network Channel Interface (NCI) code may be developed using the information set forth in 15.2.2 following and the guidelines concerning specific parameters available for each service type as set forth in the specified Technical Publication.

## (A) <u>Technical Specifications Packages Metallic Service</u>

	Package						
SD Code NC Code	MTC* MQ	MT1 NT	MT2 NU	MT3 NV			
Parameter							
DC Resistance Between Conductors Loop Resistance Shunt Capacitance <u>Optional Features</u> and Functions	X X X	Х	Х	X X			
Three Premises Bridging Series Bridging	X X	Х	Х	X			
The technical specification	s are desci	ribed in Te	chnical R	eference			

(x) (x)

(T)

- \* All parameters are available within ranges selected by the customer where technically feasible.
- (x) Filed under authority of Special Permission No. 93-598 of the Federal Communications Commission.

TR-NPL-000336.

(x)

## ACCESS SERVICE

## 15. Access Service Interfaces and Transmission Specifications (Cont'd)

#### 15.2 Special Access Service (Cont'd)

## 15.2.1 <u>Network Channel (NC) Codes</u> (Cont'd)

## (B) <u>Technical Specifications Packages Telegraph Grade Service</u>

	Package				
SD Code NC Code	TGC* NO	TG1 NW	TG2 NY		
Parameter					
Telegraph Distortion	Х	Х	Х		
Optional Features and Functions					
Telegraph Bridging	Х	Х	Х		
The technical specification	is are desc				

The technical specifications are described in Technical Reference TR-NPL-000336.

- \* All parameters are available within ranges selected by the customer where technically feasible.
- (x) Filed under authority of Special Permission No. 93-598 of the Federal Communications Commission.

#### 15. Access Service Interfaces and Transmission Specifications (Cont'd)

#### 15.2 Special Access Service (Cont'd)

- 15.2.1 <u>Network Channel (NC) Codes</u> (Cont'd)
- (C) <u>Technical Specifications Packages Voice Grade Service</u>

					Pack	age V	G-							
SD Code	<u>C</u> *	<u>1</u>	<u>2</u> <u>LC</u>	<u>3</u> LD	<u>4</u> <u>LE</u>	<u>5</u>	<u>6</u>	<u>7</u>	<u>8</u>	<u>9</u>	10	<u>11</u>	12	W
NC Code	e <u>LQ</u>	<u>LB</u>	<u>LC</u>	LD	<u>LE</u>	LF	LG	LH	LJ	LK	LN	LP	<u>LR</u>	<u>SE</u>
Parameter														
Attenuation														
Distortion	Х	Х	Х	Х	Х	Х	Х	Х	Х	Х	Х	Х	Х	Х
C-Message														
Noise	Х	Х	Х	Х	Х	Х	Х	Х	Х	Х	Х	Х	Х	Х
Echo Control	Х	Х	Х	Х		Х		Х	Х			Х	Х	Х
Envelope Delay										••	••		••	
Distortion	Х						Х	Х	Х	Х	Х	Х	Х	Х
Frequency	v						v	v	v	v	v	v	v	v
Shift Impulse Noise	X					Х	X X	X X	X X	X X	X X	X X	X X	X X
Intermodulation						Λ	Λ	Λ	Λ	Λ	Λ	Λ	Λ	Λ
Distortion	X							Х	Х	Х	Х	Х		Х
Loss Deviation		Х	Х	Х	Х	Х	Х	X	X	X	X	X	Х	X
Phase Hits, Gai		11	11			11	11	11	11			11		
Hits, and														
Dropouts	Х													
Phase Jitter	Х							Х	Х	Х	Х	Х		Х
Signal-to-C														
Message Nois	e					Х								
Signal-to-C														
Notch Noise	Х				Х		Х	Х	Х	Х	Х	Х	Х	Х

The technical specifications for these parameters (except for dropouts, phase hits, and gain hits) are described in Technical References TR-NPL-000334 and TR-TSY-000335. The technical specifications for dropouts, phase hits, and gain hits are described in Technical Reference PUB 41004, Table 4.

(x)

 $(\mathbf{x})$ 

\* The desired parameters are selected by the customer from the list of available parameters.

(x) Filed under authority of Special Permission No. 93-598 of the Federal Communications Commission.

Issued:	July	16,	1993	

# 15. <u>Access Service Interfaces and Transmission Specifications</u> (Cont'd)

# 15.2 Special Access Service (Cont'd)

- 15.2.1 <u>Network Channel (NC) Codes</u> (Cont'd)
  - (C) <u>Technical Specifications Packages Voice Grade Service</u> (Cont'd)

					Pack	age V	G-							
SD Code NC Code	<u>C</u> * LQ	<u>1</u> LB	<u>2</u> <u>LC</u>	<u>3</u> LD	<u>4</u> <u>LE</u>	<u>5</u> LF	<u>6</u> LG	<u>7</u> <u>LH</u>	<u>8</u> LJ	<u>9</u> LK	<u>10</u> LN	<u>11</u> LP	<u>12</u> <u>LR</u>	$\frac{W}{SE}$
Optional Feature and Functions	<u>s</u>													
Central Office Bridging														
Capability Central Office	Х		Х			Х	Х				Х	Х	Х	
Multiplexing Conditioning:	Х						Х							
. C-Type . Improved	Х					Х	Х	Х	Х	Х	Х			
Attenuation Distortion . Improved	Х					X	X	X	Х	Х	Х			
Envelope Delay Distorti . Sealing	on	Х				X	X	Х	Х	Х	Х			
Current . Data Capability	X y X					X	X X	X						
. Telephoto Capability Customer Specifi	X ied											Х		
Premises Receiv Level			Х	Х			Х	Х	Х					
Improved Return for Effective		5	Λ	Λ			Λ	Λ	Λ					
Four-Wire Transmission For Effective	Х	Х	Х	Х	Х	Х	Х	Х	Х	Х	Х	Х	Х	
Two-Wire Transmission	Х		Х	Х				Х						
Improved Two-V Voice Transmiss														Х
PPSN Interface Arrangement	Х									Х				
Selective Signali Arrangement	ng X		Х			Х	Х				Х	Х	Х	
Signaling Capabi Transfer		Х	X	Х	Х			Х	Х	Х				
Arrangement	Х	Х	Х	Х	Х	Х	Х	Х	Х	Х	Х	Х	Х	

## 15. Access Service Interfaces and Transmission Specifications (Cont'd)

#### 15.2 Special Access Service (Cont'd)

#### 15.2.1 <u>Network Channel (NC) Codes</u> (Cont'd)

(D) <u>Technical Specifications Packages Program Audio Service</u>

			Pac	ckage	
SD Code NC Code	<u>APC*</u> <u>PQ</u>	AP1 PE	AP2 PF	AP3 PJ	<u>AP4</u> <u>PK</u>
Parameter					
Actual Measured Loss	X X	Х	Х	Х	Х
Amplitude Tracking Crosstalk	X	Х	Х	Х	Х
Distortion Tracking Gain/Frequency	Х				
Distortion	X	Х	Х	Х	Х
Group Delay Noise	X X	х	х	Х	X
Phrase Tracking	X				
Short-Term Gain Stability	Х				
Short-Term Loss	Х				
Total Distortion	Х	Х	Х	Х	Х
Optional Features and Functions					
Central Office Bridging					
Capability	X	X	X	X	Х
Gain Conditioning Stereo	X X	Х	Х	Х	X X

The technical specifications are described in Technical Reference TR-NPL-000337 and associated Addendum .

(x) (x)

\* The desired parameters are selected by the customer from the list of available parameters.

(x) Filed under authority of Special Permission No. 93-598 of the Federal Communications Commission.

- 15. <u>Access Service Interfaces and Transmission Specifications</u> (Cont'd)
  - 15.2 Special Access Service (Cont'd)
    - 15.2.1 Network Channel (NC) Codes (Cont'd)

#### (E) <u>Technical Specifications Packages Video Service</u>

SD Code NC Code	TVC* TQ	Package TV1 TV	TV2 TW
Video Parameters			
Insertion Gain	Х	Х	Х
Field-Time Distortion	Х	Х	Х
Line-Time Distortion	Х	Х	Х
Short-Time Distortion	Х	Х	Х
Chrominance-Luminance Gain			
Inequality	Х	Х	Х
Chrominance-Luminance Delay			
Inequality	Х	Х	Х
Amplitude/Frequency Characteristic	Х	Х	Х
Luminance Non-Linear Distortion	Х	Х	Х
Chrominance Non-Linear Gain			
Distortion	Х	Х	Х
Chrominance Non-Linear Phase			
Distortion	Х	Х	Х
Transient Synchronizing Signal			
Non-Linearty	Х	Х	Х
Dynamic Gain Distortion			
- Picture Signal	Х	Х	Х
- Synchronizing Signal	Х	Х	Х
Differential Gain	Х	Х	Х
Differential Phase	Х	Х	Х
Chrominance-Luminance Intermodulation	Х	Х	Х

\* The desired parameters are selected by the customer from the list of available parameters.

## 15. <u>Access Service Interfaces and Transmission Specifications</u> (Cont'd)

#### 15.2 Special Access Service (Cont'd)

#### 15.2.1 <u>Network Channel (NC) Codes</u> (Cont'd)

#### (E) <u>Technical Specifications Packages Video Service</u> (Cont'd)

SD Code NC Code	TVC* TQ	Package TV1 TV	TV2 TW
<u>Audio Channel Parameters</u> <u>Associated with Video Service</u>			
Insertion Gain Amplitude/Frequency Characteristic Total Harmonic Distortion & Noise Maximum Steady-State Test Levels Gain Differential Between Channels Phase Differential Between Channels Crosstalk Audio-To-Video Time Differential	X X X X X X X X X X	X X X X X X X X X	X X X X X X

The technical specifications are described in Technical Reference TR-NPL-000338 .

(x)

\* The desired parameters are selected by the customer from the list of available parameters.

(x) Filed under authority of Special Permission No. 93-598 of the Federal Communications Commission.

(x)

## ACCESS SERVICE

#### 15. Access Service Interfaces and Transmission Specifications (Cont'd)

#### 15.2 Special Access Service (Cont'd)

## 15.2.1 <u>Network Channel (NC) Codes</u> (Cont'd)

#### (F) <u>Technical Specifications Packages Digital Data Service</u>

			Pac	ckage			
SD Code NC Code	<u>D1</u> <u>XA</u>	D2 XB	<u>D3</u> XG	<u>D4</u> <u>XH</u>	<u>D5</u> XE	<u>D6</u> YN	
Parameter/Hubbed							
Error-Free Seconds	Х	Х	Х	Х	Х	Х	
Optional Features and Functions/Hubbed							
Central Office Bridging Capability	X	X	X	Х	X	Х	
PPSN Interface Transfer Arrangement	Х	Х	Х	Х	Х	Х	
7 mangement	2 <b>x</b>	2 <b>x</b>	<b>4 X</b>	2 <b>x</b>	2 <b>x</b>	2 <b>x</b>	
Transfer Arrangement	Х	Х	Х	Х	Х	Х	

The Telephone Company will provide a channel capable of meeting a monthly average performance equal to or greater than 99.875% error-free seconds (if provided through a Digital Data hub) while the channel is in service, if it is measured through a CSU equivalent which is designed, manufactured, and maintained to conform with the specifications contained in Technical Reference PUB 62310.

Optional Features and Functions/Non-Hubbed			(N)
Public Packet Data Arrangement	Х	Х	(N)
Voltages which are compatible with D	igital Data Serv	ice are delineated in	(x)

Voltages which are compatible with Digital Data Service are delineated in Technical Reference TR-NWT-000341. (T) (x)

(x) Filed under authority of Special Permission No. 93-598 of the Federal Communications Commission.

15. Access Service Interfaces and Transmission Specifications (Cont'd)

#### 15.2 Special Access Service (Cont'd)

#### 15.2.1 <u>Network Channel (NC) Codes</u> (Cont'd)

(G) <u>Technical Specifications Packages High Capacity Service</u>

			Package		
SD Code NC Code	HC0 HS	<u>HC1</u> <u>HC</u>	HC1C HC HD HE		HC4 HG
Parameters					
Error-Free Seconds		Х			
Optional Features and Functions					
Automatic Loop Transfer			Х		
Central Office Multiplexing: DS4 to DS1 DS3 to DS1 DS2 to DS1 DS1C to DS1 DS1 to Voice DS1 to DS0 DS0 to Subrate* Transfer Arrangement Clear Channel Capability	Х	X X X X	x x	Х	Х

A channel with technical specifications package HC1 will be capable of an error-free second performance of 98.75% over a continuous 24 hour period as measured at the 1.544 Mbps rate through a CSU equivalent which is designed, manufactured, and maintained to conform with the specifications contained in Technical Reference PUB 62411.

(x)

- \* Available only on a channel of 1.544 Mbps facility to a Telephone Company Hub.
- (x) Filed under authority of Special Permission No. 93-598 of the Federal Communications Commission.

(N)

(N)

## ACCESS SERVICE

- 15. Access Service Interfaces and Transmission Specifications (Cont'd)
  - 15.2 Special Access Service (Cont'd)

#### 15.2.1 Network Channel (NC) Codes (Cont'd)

(H) <u>Technical Specifications Packages Synchronous Optical Channel Service</u>

-	Pacl	kage
SD Code <sup>(1)</sup> NC Code <sup>(2)</sup>	OC3 OB	OC12 OD
Parameters		
Error-Free Seconds	Х	Х
Optional Features and Functions		
Customer Premises Multiplexing: OC12 to OC3 OC12 to OC3c OC12 to DS3 OC12 to DS1 OC3 to STS-1 OC3 to DS3 OC3 to DS1	X X X	X X X X
Central Office Multiplexing: OC12 to OC3 OC12 to OC3c OC3 to DS3 OC3 to DS1	X X	X X

Technical specifications are delineated in Technical Reference GR-253-CORE, GR-1374-CORE, ANSI T1.102-1993 and ANSI T1.105-1995.

<sup>(1)</sup>SD = Service Designation Code <sup>(2)</sup>NC = Network Channel Code

Issued: March 12, 2004

- 15. <u>Access Service Interfaces and Transmission Specifications</u> (Cont'd)
  - 15.2 Special Access Service (Cont'd)
    - 15.2.2 <u>Network Channel Interface (NCI) Codes</u>

The electrical interface with the Telephone Company for Special Access Services, is defined by an interface code. There are interface codes for both the customer designated premises and the point of termination. Three examples of NCI codes are found in 15.2 preceeding.

# 15. <u>Access Service Interfaces and Transmission Specifications</u> (Cont'd)

15.2 <u>Special Access Service</u> (Cont'd)

## 15.2.2 <u>Network Channel Interface (NCI) Codes</u> (Cont'd)

(A) <u>Parameter Codes and Options</u>

#### Parameter

Code	<b>Option</b>	Definition	
AB- AC-		accepts 20 Hz ringing signal at customer's point of termination accepts 20 Hz ringing signal at customer's end user's point of termination	
AH-	- B - C	analog high capacity interface 60 kHz to 108 kHz (12 channels) 312 kHz to 552 kHz (60 channels)	
CT - CS -	- D	564 kHz to 3084 kHz (600 channels) Centrex Tie Trunk Termination digital hierarchy interface at Digital Cross Connect System (DCS)	
	- 15	1.544 Mbps (DS1) ANSI Extended Superframe (ESF) Format and B8ZS Clear Channel Capability	
	- 15A	1.544 Mbps (DS1) Superframe (SF) format	(T)
	- 15B	1.544 Mbps (DS1) Superframe (SF) format and B8ZS Clear Channel Capability	
	- 15K	1.544 Mbps (DS1) Extended Superframe (ESF)	
DA -		data stream in VF frequency band at customer's end user's point of termination	
DB -		data stream in VF frequency band at customer's point of termination	
	- 10	VF for TG1 and TG2	
	- 43	VF for 43 Telegraph Carrier type signals, TG1 and TG2	
DC -		direct current or voltage	
	- 1	monitoring interface with series RC combination (McCulloh format)	
	- 2	Telephone Company energized alarm channel	
	- 3	Metallic facilities (DC continuity) for direct current/low	
	frequency cor	ntrol signals or slow speed data (30 baud)	
DD -		DATAPHONE Select-A-Station (and TABS) interface at customer's point of termination	
DE -		DATAPHONE Select-A-Station (and TABS) interface at the customer's end user's point of termination	

- 15. <u>Access Service Interfaces and Transmission Specifications</u> (Cont'd)
  - 15.2 Special Access Service (Cont'd)
    - 15.2.2 <u>Network Channel Interface (NCI) Codes</u> (Cont'd)
      - (A) <u>Parameter Codes and Options</u> (Cont'd)

#### Parameter (Cont'd)

Code	<u>Option</u>	Definition
<u>Code</u> DS -	Option - 15 - 15E - 15F - 15G - 15H - 15J - 15K - 15L - 27 - 27L - 31 - 31L - 44 - 44L - 63 - 63L - 24 - 48 - 19 - 56 - 96 - 64 - A - B - C - 1KN - 1SN - AN - BN	Definitiondigital hierarchy interface1.544 Mbps (DS1) format per PUB 62411 plus D48-bit PCM encoded in one 64 kbps of the DS1 signal8-bit PCM encoded in three 64 kbps of the DS1 signal1.544 Mbps format per PUB 624111.544 Mbps format per PUB 62411 plus extended framing format1.544 Mbps format per PUB 62411 plus extended framing format1.544 Mbps format per PUB 62411 plus extended framing format1.544 Mbps (DS1) with SF signaling 
DV	- DN	1.544 Mbps Superframe (SF) Format with B8ZS Clear Channel (T) Capability without line power
DX - DY -		duplex signaling interface at customer's point of termination duplex signaling interface at customer's end user's point of termination

- 15. <u>Access Service Interfaces and Transmission Specifications</u> (Cont'd)
  - 15.2 Special Access Service (Cont'd)
    - 15.2.2 <u>Network Channel Interface (NCI) Codes</u> (Cont'd)
      - (A) <u>Parameter Codes and Options</u> (Cont'd)

# Parameter (Cont'd)

Code	<u>Option</u>	Definition
EA -	Е	Type I E&M Lead Signaling. Customer at POT or customer's end user at POT originates on E Lead.
EA -	М	Type I E&M Lead Signaling. Customer at POT or customer's end user at POT originates on M Lead.
EB -	E	Type II E&M Lead Signaling. Customer at POT or customer's end user at POT originates on E Lead.
EB -	Μ	Type II E&M Lead Signaling. Customer at POT or customer's end user at POT originates on M Lead.
EC -		Type III E&M signaling at customer POT
EX -	A	tandem channel unit signaling for loop start or ground start and customer supplies open end (dial tone, etc.) functions.
EX -	В	tandem channel unit signaling for loop start or ground start and customer supplies closed end (dial pulsing, etc.) functions.
GO -		ground start loop signaling - open end function by customer or customer's end user
GS -		ground start loop signaling - closed end function by customer or customer's end user
IA -		E.I.A. (25 pin RS-232)
LA -		end user loop start loop signaling - Type A OPS registered port open end
LB -		end user loop start loop signaling - Type B OPS registered port open end
LC -		end user loop start loop signaling - Type C OPS registered port open end
LO -		loop start loop signaling - open end function by customer or customer's end user
LR -	Company pro	20 Hz automatic ringdown interface at customer with Telephone ovided PLAR
LS -		loop start loop signaling - closed end function by customer or customer's end user
NO -		no signaling interface, transmission only

- 15. <u>Access Service Interfaces and Transmission Specifications</u> (Cont'd)
  - 15.2 <u>Special Access Service</u> (Cont'd)
    - 15.2.2 <u>Network Channel Interface (NCI) Codes</u> (Cont'd)
      - (A) <u>Parameter Codes and Options</u> (Cont'd)

Parameter (Cont'd)

Code	<u>Option</u>	Definition	
PG - PR RV	- 1 - 3 - 5 - 8 - - 0 - T	program transmission - no dc signaling nominal frequency from 50 to 15000 Hz nominal frequency from 200 to 3500 Hz nominal frequency from 100 to 5000 Hz nominal frequency from 50 to 8000 Hz protective relaying* reverse battery signaling, one way operation, originate by customer reverse battery signaling, one way operation, terminate function	(T)
	SF -	by customer or customer's end user single frequency signaling with VF band at either customer POT end user POT telephotograph interface	
TV -	TT - - 2 - 3 - 6 - 1 - 2 - 5 - 15	telegraph/teletypewriter interface at either customer POT or customer's end user POT 20.0 milliamperes 3.0 milliamperes 62.5 milliamperes television interface combined (diplexed) video and one audio signal combined (diplexed) video and two audio signals video plus one (or two) audio 5 kHz signal(s) or one (or two) two wire video plus one (or two) audio 15 kHz signal(s)	

\*

Available only for the transmission of audio tone protective relaying signals used in the protection of electric power systems during fault conditions.

- 15. Access Service Interfaces and Transmission Specifications (Cont'd)
  - 15.2 Special Access Service (Cont'd)

## 15.2.2 <u>Network Channel Interface (NCI) Codes</u> (Cont'd)

(B) <u>Impedance</u>

The nominal reference impedance with which the channel will be terminated for the purpose of evaluating transmission performance:

Value (ohms)	Code(s)
110	0
150	1
600	2
900	3+
135	5
75	6
124	7
Variable	8
100	9

(x) Filed under authority of Special Permission No. 93-598 of the Federal Communications Commission.

Issued: July 16, 1993

(x)

(x)

<sup>+</sup> For those interface codes with a 4-wire transmission path at the customer designated POT, rather than a standard 900 ohm impedance the code (3) denotes a customer provided transmission equipment termination. Such terminations were provided to customers in accordance with the F.C.C. Docket No. 20099 Settlement Agreement.

- 15. <u>Access Service Interfaces and Transmission Specifications</u> (Cont'd)
  - 15.2 Special Access Service (Cont'd)
    - 15.2.2 <u>Network Channel Interface (NCI) Codes</u> (Cont'd)
      - (C) <u>Compatible Network Channel Interfaces</u>

The following tables show the Network Channel Interface codes (NCIs) which are compatible:

(1) <u>Metall</u>	i <u>c</u>		
Compatible	CIs		
2DC8-1	2DC8-2		
2DC8-3	2DC8-3		
4DS8- 4DS8-	2DC8-1 2DC8-2		
(2) <u>Telegra</u>	aph Grade		
Compatible	CIs	Compatible	CIs
2DB2-10	10IA8 2TT2-2 4TT2-2	4DB2-10	10IA8 2TT2-2 4TT2-2
2DB2-43*	10IA8 2TT2-2 2TT2-6 4TT2-2	4DB2-43*	10IA8 2TT2-6 4TT2-2
2TT2-2	2TT2-2	4DS8-	10IA8 2TT2-2 2TT2-6
2TT2-3	2TT2-2 4TT2-2		4TT2-2 4TT2-6
2TT2-6	2TT2-6	4TT2-2	4TT2-2
	4TT2-6	4TT2-6	2TT2-6

\* Supplemental Channel Assignment information required.

- 15. <u>Access Service Interfaces and Transmission Specifications</u> (Cont'd)
  - 15.2 Special Access Service (Cont'd)
    - 15.2.2 <u>Network Channel Interface (NCI) Codes</u> (Cont'd)
      - (C) <u>Compatible Network Channel Interfaces</u> (Cont'd)

(3) <u>Voi</u>	ce Grade				
Compatible	CIs	Compatible	CIs	Compatib	le CIs
2AB2	2AC2	2DB2	2DA2	2LR2	2LR2
2AB3	2AC2	2DB3	2DA2	2LR3	2LR2
2CT3	2DY2 4DS8 4DX2 4DX3 4DY2	2DX3	2LA2 2LB2 2LC2 2LO3 2LS2	2LS	2GS 2LS 4GS 4LS
	4EA2-E 4EA2-M		2LS3	2LS2	2LA2 2LB2
	4SF2 4SF3	2GO2	2GS2 2GS3		2LC2
	6DX2 6DY2 6DY3 6EA2-E	2GO3	2GS2 2GS3	2LS3	2LA2 2LB2 2LC2
	6EA2-M 6EB2-E 6EB2-M	2GS	2GS 2LS 4GS	2NO2	2DA2 2NO2
	6EB3-E 8EB2-E		4LS	2NO3	2NO2 2PR2
	8EB2-M 8EC2 9DY2	2L02	2LS2 2LS3	2TF3	2TF2
	9DY3 9EA2 9EA3	2L03	2LS2 2LS3		

- 15. <u>Access Service Interfaces and Transmission Specifications</u> (Cont'd)
  - 15.2 Special Access Service (Cont'd)
    - 15.2.2 <u>Network Channel Interface (NCI) Codes</u> (Cont'd)
      - (C) <u>Compatible Network Channel Interfaces</u> (Cont'd)
        - (3) <u>Voice Grade</u> (Cont'd)

<u>Compatibl</u>	e CIs	Compatible	CIs	Compatible	CIs
4AB2 4AB2 4AC2 4SF2	2AC2				
4AB3 4AC2 4SF2	2AC2				
4AC2 4AC2	2AC2				
		4DS8-	2AC2 2DA2 2DY2 2GO2	4DS8-	4DG2 4LR2 4LS2 4NO2
4DA2	4DA2		2GO3	2GS2	4PR2 4RV2-T
4DB2	2DA2 2NO2 2PR2 4DA2 4DB2 4NO2 4PR2 6DA2		2GS3 2LA2 2LB2 2LC2 2LO2 2LO3 2LR2 2LS2 2LS3	2032	4SF2 4SF3 4TF2 6DA2 6DY2 6DY3 6EA2-E 6EA2-M 6EB2-E
4DD3	2DE2 4DE2		2NO2 2PR2 2RV2-T 2TF2 4AC2 4DA2 4DA2 4DA2 4DX2 4DX3 4DY2 4EA2-E 4EA2-M		6EB2-M 6GS2 6LS2 8EB2-E 8EB2-M 9DY2 9DY3 9EA2 9EA3

# 15. Access Service Interfaces and Transmission Specifications (Cont'd)

15.2 <u>Special Access Service</u> (Cont'd)

## 15.2.2 <u>Network Channel Interface (NCI) Codes</u> (Cont'd)

- (C) <u>Compatible Network Channel Interfaces</u> (Cont'd)
  - (3) <u>Voice Grade</u> (Cont'd)

<u>Compatible</u>	e CIs	Compatible	CIs	Compatible	CIs
4DX2	2DY2 2LA2 2LB2 2LC2 2LC2 2LC3 2LS3 2RV2-T 4DX2 4DY2 4EA2-E 4EA2-M 4LS2 4RV2-T 4SF2 4SF3 6DY2 6DY3 6EA2-E 6EA2-M 6EB2-E 6EB2-M	4DX2 4DX3	CIS           8EB2-E           8EB2-M           9DY2           9DY3           9EA2           9EA3           2DY2           2LA2           2LB2           2LC2           2LS3           2RV2-T           4DX2           4EA2-E           4EA2-E           4EA2-M           4LS2           4RV2-T	4DX3 4DY2	6DY2 6DY3 6EA2-E 6EA2-M 6EB2-E 6EB2-M 6LS2 8EB2-M 9DY2 9DY3 9EA2 9EA3 2DY2 4DY2
	6LS2		4SF2 4SF3		

(T)

- 15. <u>Access Service Interfaces and Transmission Specifications</u> (Cont'd)
  - 15.2 Special Access Service (Cont'd)
    - 15.2.2 <u>Network Channel Interface (NCI) Codes</u> (Cont'd)
      - (C) <u>Compatible Network Channel Interfaces</u> (Cont'd)
        - (3) V<u>oice Grade</u> (Cont'd)

<u>Compatibl</u>	e CIs	Compatible	CIs	Compatible	CIs
4EA2-E	2DY2 4DY2 4EA2-E 4EA2-M 4SF2 6DY2 6DY3 6EB2-E 6EB2-M 8EB2-E 8EB2-M	4EA3-E	2DY2 4DY2 4EA2-E 4EA2-M 4SF2 6DY2 6DY3 6EA2-E 6EA2-M 6EB2-E 6EB2-M	4GO2 4GO3	2GO2 2GO3 2GS2 2GS3 4GS2 4SF2 6GS2 2GO2 2GS2 2GS2 2GS3
4EA2-M	9DY2 9DY3 2DY2 4DY2		8EB2-M 8EB2-E 8EB2-M 9DY2 9DY3 9EA2		4GS2 4SF2 6GS2
	4EA2-M 4SF2 6DY2 6DY3 6EB2-E 6EB2-M 8EB2-E 8EB2-M 9DY2 9DY3		9EA3	4GS	2GS 2LS 4GS 4LS

- 15. Access Service Interfaces and Transmission Specifications (Cont'd)
  - 15.2 Special Access Service (Cont'd)
    - 15.2.2 <u>Network Channel Interface (NCI) Codes</u> (Cont'd)
      - (C) <u>Compatible Network Channel Interfaces</u> (Cont'd)
        - (3) <u>Voice Grade</u> (Cont'd)

<u>Compatibl</u>	e CIs	Compatible	CIs	Compatible	CIs
4LO2	2LS2 2LS3 4LS2 4SF2 6LS2	4LS3	2LA2 2LB2 2LC2 2LO2 2LO3 4SF2	4SF2	2LO3 2LR2 2LS2 2LS3 2RV2-T 4AC2
4LO3	2LS2 2LS3 4LS2 4SF2 6LS2	4NO2	2DA2 2DE2 2NO2 4DA2 4DE2		4DY2 4LS2 4RV2-T 4SF2 6DY2 6DY3
4LR2	2LR2 4LR2 4SF2	40.1/2 0	4NO2 6DA2		6GS2 9DY2 9DY3
4LR3	2LR2 4LR2 4SF2	4RV2-0	2RV2-T 4RV2-T 4SF2	4SF3	2DY2 2GO3 2GS2 2GS3
4LS	2GS 2LS 4GS 4LS	4SF2	2AC2 2DY2 2GS2 2GS3 2LA2		2LA2 2LB2 2LC2 2LC3 2LR2
4LS2	2LA2 2LB2 2LC2 2LO2 2LO3		2LA2 2LB2 2LC2		2LN2

- 15. <u>Access Service Interfaces and Transmission Specifications</u> (Cont'd)
  - 15.2 Special Access Service (Cont'd)
    - 15.2.2 <u>Network Channel Interface (NCI) Codes</u> (Cont'd)
      - (C) <u>Compatible Network Channel Interfaces</u> (Cont'd)
        - (3) <u>Voice Grade</u> (Cont'd)

<u>Compatil</u>	ole CIs	Compatible	CIs	Compatible	CIs
4SF3	2LS2 2LS3 2RV2-T	6DA	4DA2 6DA2	6DY32	DY2 4DY2 6DY2
	4DY2 4EA2-E	6DX2	2DY2 4DY2		6DY3
	4EA2-M 4GS2		4ЕА2-Е	6EA2-E	2AC2
	4LR2		4EA2-M		2DY2
	4LS2		4SF2		2LA2
	4RV2-T		6DY2		2LB2
	4SF2		6DY3		2LC2
	4SF3		6EA2-E		2LO3
	6DY2		6EA2-M		2LS2
	6DY3		6EB2-E		2LS3
	6EB2-E		6EB2-M		2RV2-T
	6EB2-M		8EB2-E 8EB2-M		4AC2
	6GS2 6LS2		8EB2-M 9DY2		4DY2 4EA2-E
	0LS2 9DY2		9DY2 9DY3		4EA2-E 4EA2-M
	9D12 9DY3		9D13 9EA2		4EA2-M 4LS2
	9EA2		9EA2		4RV2-T
	9EA3		)LNS		4SF2
	)LINS	6DY2	2DY2		4SF3
4TF2	2TF2	0012	4DY2		6DY2
• • • •	4TF2		6DY2		6DY3
	· <b>-</b>				6ЕА2-Е
					6EA2-M

- 15. <u>Access Service Interfaces and Transmission Specifications</u> (Cont'd)
  - 15.2 Special Access Service (Cont'd)
    - 15.2.2 <u>Network Channel Interface (NCI) Codes</u> (Cont'd)
      - (C) <u>Compatible Network Channel Interfaces</u> (Cont'd)
        - (3) <u>Voice Grade</u> (Cont'd)

<u>Compatible</u>	e CIs	Compatible	CIs	<u>Compatible</u>	<u>CIs</u>
6EA2-E	6EB2-E 6EB2-M 6LS2 8EB2-E 8EB2-M 9DY2 9DY38	6EA2-M	6DY2 6DY3 6EA2-M 6EB2-E 6EB2-M 6LS2 EB2-E 8EB2-M	6EB3-E	2DY2 4DY2 4EA2-E 4EA2-M 4SF2 6DY2 6DY3 6EA2-E
6EA2-M	2AC2 2DY2 2LA2 2LB2 2LC2 2LO3 2LS2 2LS3 2RV2-T 4AC2 4DY2 4EA2-E 4EA2-M 4LS2 4RV2-T 4SF2 4SF3	6EB2-E 6EB2-M	9DY2 9DY3 2DY2 4DY2 4SF2 6DY2 6DY3 6EB2-E 6EB2-M 9DY2 9DY3 2DY2 4DY2 4DY2 4SF2 6DY2 6DY2 6DY2 6DY3	6EX2-A	6EA2-M 8EB2-E 8EB2-M 9DY2 9DY3 9EA2 9EA3 2GS2 2GS3 2LS2 2LS3 4GS2 4LS2 4SF2 6GS2 6LS2
	4SF3		0212		6LS2

- 15. Access Service Interfaces and Transmission Specifications (Cont'd)
  - 15.2 Special Access Service (Cont'd)
    - 15.2.2 <u>Network Channel Interface (NCI) Codes</u> (Cont'd)
      - (C) <u>Compatible Network Channel Interfaces</u> (Cont'd)
        - (3) <u>Voice Grade</u> (Cont'd)

<u>Compatib</u>	le CIs	Compatible	CIs	Compatible	CIs
6EX2-B	2GO3 2LA2 2LB2 2LC2 2LO2 2LO3 2LR2 4LR2 4SF2	8EB2-E	2AC2 2DY2 2LA2 2LB2 2LC2 2LO3 2LS2 2LS3 2RV2-T	8EB2-M	2AC2 2DY2 2LA2 2LB2 2LC2 2LO3 2LS2 2LS3 2RV2-T
6GO2	2GO2 2GS2 2GS3 4GS2 4SF2 6GS2		4AC2 4DY2 4LS2 4RV2-T 4SF2 4SF3 6DY2 6DY3		4AC2 4DY2 4LS2 4RV2-T 4SF2 4SF3 6DY2 6DY3
6LO2	2LS2 2LS3 4LS2 4SF2 6LS2		6EB2-E 6EB2-M 6LS2 8EB2-E 8EB2-M 9DY2		6EB2-E 6EB2-M 6LS2 8EB2-M 9DY2 9DY3
6LS2	2LA2 2LB2 2LC2 2LO2 2LO3 4SF2		9DY3		<i>,</i> <b>,</b> ,,,,,,,,,,,,,,,,,,,,,,,,,,,,,,,,,,

# 15 .Access Service Interfaces and Transmission Specifications (Cont'd)

# 15.2 Special Access Service (Cont'd)

# 15.2.2 <u>Network Channel Interface (NCI) Codes</u> (Cont'd)

## (C) <u>Compatible Network Channel Interfaces</u> (Cont'd)

(3) <u>Voice Grade</u> (Cont'd)

$\begin{array}{cccccccccccccccccccccccccccccccccccc$	<u>Compatible</u>	e CIs	Compatible	CIs	Compatible	CIs
9EA3	8EC2	4DY2 4EA2-E 4EA2-M 4SF2 6DY2 6DY3 6EA2-E 6EA2-M 6EB2-E 6EB2-M 8EB2-E 8EB2-M 9DY2 9DY3 9EA2	9DY3	4DY2 6DY2 6DY3 9DY2 2DY2 4DY2 6DY2 6DY3 9DY2 9DY3 2DY2 4DY2 4DY2 4EA2-E 4EA2-M 6DY2 6DY3 6EA2-E 6EA2-M 6EB2-E 6EB2-M 8EB2-E 8EB2-M 9DY2 9DY3 9EA2	9EA3	4DY2 4EA2-E 4EA2-M 6DY2 6DY3 6EA2-E 6EA2-M 6EB2-E 6EB2-M 8EB2-E 8EB2-M 9DY2 9DY3

15. <u>Access Service Interfaces and Transmission Specifications</u> (Cont'd)

(4)

- 15.2 Special Access Service (Cont'd)
  - 15.2.2 <u>Network Channel Interface (NCI) Codes</u> (Cont'd)
    - (C) <u>Compatible Network Channel Interfaces</u> (Cont'd)

Program Aud	lio		
Compatible	CIs	Compatible	CIs
2PG2-1	2PG1-1 2PG2-1	4DS8-15E	2PG1-3 2PG2-3
2PG2-3	2PG1-3 2PG2-3	4DS8-15F	2PG1-5 2PG2-5
2PG2-5	2PG1-5 2PG2-5	4DS8-15G	2PG1-8 2PG2-8
2PG2-8	2PG1-8 2PG2-8	4DA8-15H	2PG1-1 2PG2-1

15. Access Service Interfaces and Transmission Specifications (Cont'd)

(5)

- 15.2 Special Access Service (Cont'd)
  - 15.2.2 <u>Network Channel Interface (NCI) Codes</u> (Cont'd)
    - (C) <u>Compatible Network Channel Interfaces</u> (Cont'd)

Video			
Compatible	CIs	Compatible	CIs
2TV6-1	4TV6-15 4TV7-15	4TV7-5	4TV6-5 4TV7-5
2TV6-2	6TV6-15 6TV7-15	4TV7-15	4TV6-15 4TV7-15
2TV7-1	4TV6-15 4TV7-15	6TV6-5	6TV6-5 6TV7-5
2TV7-2	6TV6-15 6TV7-15	6TV6-15	6TV6-15 6TV7-15
4TV6-5	4TV6-5 4TV7-5	6TV7-5	6TV6-5 6TV7-5
4TV6-15	4TV6-15 4TV7-15	6TV7-15	6TV6-15 6TV7-15

- 15. Access Service Interfaces and Transmission Specifications (Cont'd)
  - 15.2 Special Access Service (Cont'd)
    - 15.2.2 <u>Network Channel Interface (NCI) Codes</u> (Cont'd)
      - (C) <u>Compatible Network Channel Interfaces</u> (Cont'd)

(6) <u>Di</u>	gital Data				
Compatible	e CIs	<u>Compatib</u>	le CIs	Compatible	CIs
4DS8-15 4DU5-24	4DS8-15+	- 4DU5-24	4DU5-24	6DU5-24	6DU5-24
4DU5-24	4DU5-48	4DU5-48	4DU5-48	6DU5-48	6DU5-48
4D05-36	4DU5-96	4DU5-96	4DU5-96	6DU5-56	6DU5-56
6DU5-24	6DU5-48	4DU8-56	4DU5-56	6DU5-96	6DU5-96

+ Available only as a cross connect of two digital channels at appropriate digital speeds at a Telephone Company hub.

#### 15. Access Service Interfaces and Transmission Specifications (Cont'd)

Special Access Service (Cont'd) 15.2

## 15.2.2 <u>Network Channel Interface (NCI) Codes</u> (Cont'd)

#### (C) Compatible Network Channel Interfaces (Cont'd)

(7) High Capacity

Compatible	CIs	<u>Compatible</u>	CIs
4DS0-63	4DS0-63 4DU8-A,B or C 6DU8-A,B or C	4DS8-15J	4DU8-A 6DU8-A
4DS6-27	4DS6-27 4DU8-A,B or C 6DU8-A,B or C	4DS8-15K	4DU8-B 4DU8-C 6DU8-B 6DU8-C
4DS6-44	4DS6-44 4DU8-A,B or C 6DU8-A,B or C	4DS8-31	4DS8-31 4DU8-A,B or C 6DU8-A,B or C
4DS8-15	4DS8-15+ 4DU8-B 6DU8-8	4DU8-A,B or C	4DU8-A,B or C
<u>Synchronous O</u>	ptical Channel Service	<u>ce</u>	

# (8)

	Compatible	CIs	Compatible	CIs
	4DS9-1S 4DS9-1K	4DU9-1S 4DU9-1K	02S0F-A 02S0F-B 02S0F-C 02S0F-D 02S0F-E 02S0F-F	02S0F-A 02S0F-B 02S0F-C 02S0F-D 02S0F-E 02S0F-F
(9)	Synchronous Dig	itial Hierarchy Servi	<u>ce</u>	
	Compatible	NC Codes	Compatible	NCIs
			02S0F.X	04S0F.X

Available only as a cross connect of two individual channels of 1.544 Mbps facilities at a Telephone Company hub. +

Transmittal No. 225

(N)

## 16. <u>Public Packet Data Network</u>

Public Packet Data Networks utilize separate data networks, comprised of switching and transmission facilities. The networks provide for the transfer of data provided by a customer in a frame format. The data is separated into discrete segments for transmission through the public packet data network.

## 16.1 Frame Relay Access Service

Telephone Companies providing Frame Relay Access Service under this Section are indicated in the following table.

Carrier	SAC	Stand -ard Ports	Chan- nelized End User Port	FRIC * FRAC	PVCs	DLCI	DSL Access Con- nection	Term Dis- counts
Bluffton Telephone Company, LLC (SC)	240512	X		X	X			X
Fort Mill Telephone Co. d/b/a Comporium Communications (SC)	240521	X	X		X	X		
Hargray Telephone Company, LLC (SC)	240523	X		X	X			X
Lancaster Telephone Co. d/b/a	240521	V	V		v	V		
Comporium Communications (SC)	240531	X	X		X	X		
Comporium, Inc. (SC)	240542	Х	Х		Х	Х		
ITS Telecommunications Systems, LLC	210331	X	X		X	X		

## 16. <u>Public Packet Data Network</u> (Cont'd)

16.1 Frame Relay Access Service (Cont'd)

Telephone Companies providing Frame Relay Access Service under this Section are indicated in the following table. (Cont'd)

Carrier	SAC	Stand -ard Ports	Chan- nelized End User Port	FRIC * FRAC	PVCs	DLCI	DSL Access Con- nection	Term Dis- counts	
									(D)
									(D)
Livingston Telephone Company	442107	Х	Х	Х	Х			Х	

(D)

### 16. <u>Public Packet Data Network</u> (Cont'd)

16.1 <u>Frame Relay Access Service</u> (Cont'd)

Telephone Companies providing Frame Relay Access Service under this Section are indicated in the following table. (Cont'd)

Carrier	SAC	Stand -ard Ports	Chan- nelized End User Port	FRIC * FRAC	PVCs	DLCI	DSL Access Con- nection	Term Dis- counts	
									(
									(

(D)

## 16. <u>Public Packet Data Network</u> (Cont'd)

## 16.1 <u>Frame Relay Access Service</u> (Cont'd)

Telephone Companies providing Frame Relay Access Service under this Section are indicated in the following table. (Cont'd)

Carrier	SAC	Stand -ard Ports	Chan- nelized End User Port	FRIC * FRAC	PVCs	DLCI	DSL Access Con- nection	Term Dis- counts
Bixby Telephone Company	431969	Х	Х	Х	Х		Х	Х

(D) (D)

## 16. <u>Public Packet Data Network</u> (Cont'd)

# 16.1 <u>Frame Relay Access Service</u> (Cont'd)

Telephone Companies providing Frame Relay Access Service under this Section are indicated in the following table. (Cont'd)

Carrier	SAC	Stand- ard Ports	Chan- nelized End User Port	FRIC * FRAC	PVCs	DLCI	DSL Access Con- nection	Term Dis- counts	
									(D)
									(D)

(D)

## 16. <u>Public Packet Data Network</u> (Cont'd)

# 16.1 <u>Frame Relay Access Service</u> (Cont'd)

Telephone Companies providing Frame Relay Access Service under this Section are indicated in the following table. (Cont'd)

Carrier	SAC	Stand -ard Ports	Chan- nelized End User Port	FRIC * FRAC	PVCs	DLCI	DSL Access Con- nection	Term Dis- counts

(D)

#### 16. Public Packet Data Network (Cont'd)

16.1 Frame Relay Access Service (Cont'd)

Telephone Companies providing Frame Relay Access Service under this Section are indicated in the following table. (Cont'd)

Carrier	SAC	Stand -ard Ports	Chan- nelized End User Port	FRIC * FRAC	PVCs	DLCI	DSL Access Con- nection	Term Dis- counts	
Hancock Rural Telephone Corporation d/b/a NineStar Connect	320775	X	X	X	X			Х	
Totah Communications, Inc.	432030	X	X	X	X				
Totah Communications, Inc.	412030	Х	Х	Х	X				
Arkwest Communications, Inc.	401734	Х	X	X	X			Х	
									(D)

#### 16. Public Packet Data Network (Cont'd)

Frame Relay Access Service (Cont'd) 16.1

Telephone Companies providing Frame Relay Access Service under this Section are indicated in the following table. (Cont'd)

Carrier	SAC	Stand -ard Ports	Chan- nelized End User Port	FRIC * FRAC	PVCs	DLCI	DSL Access Con- nection	Term Dis- counts	
Eastex Telephone Cooperative, Inc.	442068	Х	X	X	X			Х	
Highland Telephone Cooperative	190237	X	X	X	X			Х	
Mark Twain Rural Telephone Company	421914	x	X	x	X			Х	
Twin Lakes Telephone Cooperative Corp.	290579	Х	Х	х	х			Х	
									(D (D
									(D
									(D

### 16. <u>Public Packet Data Network</u> (Cont'd)

16.1 Frame Relay Access Service (Cont'd)

Telephone Companies providing Frame Relay Access Service under this Section are indicated in the following table. (Cont'd)

Carrier	SAC	Stand -ard Ports	Chan- nelized End User Port	FRIC * FRAC	PVCs	DLCI	DSL Access Con- nection	Term Dis- counts	
									(D
									(D

### 16. <u>Public Packet Data Network</u> (Cont'd)

16.1 Frame Relay Access Service (Cont'd)

Telephone Companies providing Frame Relay Access Service under this Section are indicated in the following table. (Cont'd)

Carrier	SAC	Stand -ard Ports	Chan- nelized End User Port	FRIC * FRAC	PVCs	DLCI	DSL Access Con- nection	Term Dis- counts	
									(D
									(D

(D)

#### 16. Public Packet Data Network (Cont'd)

Frame Relay Access Service (Cont'd) 16.1

Telephone Companies providing Frame Relay Access Service under this Section are indicated in the following table. (Cont'd)

Carrier	SAC	Stand -ard Ports	Chan- nelized End User Port	FRIC * FRAC	PVCs	DLCI	DSL Access Con- nection	Term Dis- counts	
									(D
									(D)

(D)

### 16. <u>Public Packet Data Network</u> (Cont'd)

16.1 Frame Relay Access Service (Cont'd)

Telephone Companies providing Frame Relay Access Service under this Section are indicated in the following table. (Cont'd)

Carrier	SAC	Stand -ard Ports	Chan- nelized End User Port	FRIC * FRAC	PVCs	DLCI	DSL Access Con- nection	Term Dis- counts	
									(D)
									(D)

(D)

### 16. <u>Public Packet Data Network</u> (Cont'd)

16.1 Frame Relay Access Service (Cont'd)

Telephone Companies providing Frame Relay Access Service under this Section are indicated in the following table. (Cont'd)

Carrier	SAC	Stand -ard Ports	Chan- nelized End User Port	FRIC * FRAC	PVCs	DLCI	DSL Access Con- nection	Term Dis- counts
Foothills Rural Telephone Coop. Corp., Inc.	260406			Х	Х			
Union Springs Telephone Company	250322			Х	Х			
Community Telephone Company	442061			Х	Х			
Wilkes Telephone Membership Corporation	230510			Х	Х			

Transmittal No. 250

(N)

#### 16. <u>Public Packet Data Network</u> (Cont'd)

- 16.1 Frame Relay Access Service (Cont'd)
  - 16.1.1 General
    - (A) <u>General</u>

Frame Relay Access Service (FRAS) is a medium-speed, connectionoriented packet-switched data service that allows for the interconnection of Local Area Networks (LANs) or other compatible end user customer premises equipment for the purpose of connecting to an access customer's interstate network. The terminal equipment accumulates the customer data and puts it into a frame relay format suitable for transmission over the FRAS network. This terminal equipment must conform to American National Standards Institute and Committee Consultat de International Telegraphique et Telephonique (CCITT) standards.

FRAS permits customers to share network bandwidth for data transmissions.

Rates and charges for FRAS are set forth in 17.4 following. The (T) application of rates for FRAS is described in 16.1.2 following.

In addition to the regulations and charges specified in this section, the general regulations and charges specified in other sections of this tariff apply as appropriate.

(B) <u>Service Description</u>

FRAS is a transport service that facilitates the exchange of variable length information units (frames) between customer connections. Frames travel a fixed path through the network with an address that specifies the permanent virtual connection. Addresses are read by the network processor and the frames are relayed to the preassigned destination.

(M)

(M)

Material currently on this page formerly appeared on 2nd Revised Page 16-1.

### 16. <u>Public Packet Data Network</u> (Cont'd)

16.1 Frame Relay Access Service (Cont'd)

16.1.1 General (Cont'd)

(B) <u>Service Description</u> (Cont'd)

The service includes: the End User Port, either Standard or Channelized, (also referred to as the User Network Interface (UNI)) connection, the Access Customer Port (also referred to as the Network-to-Network interface (NNI)) connection, and Permanent Virtual Connections (PVC) which have associated Committed Information Rates (CIRs). A special access facility (ordered out of Section 7 preceding) is used to connect to the frame relay switch. In addition to the foregoing services, the Telephone Company may also provide Frame Relay Access Connection arrangements described at Section 16.1.1(E) following, and Frame Relay Inter-Network Connection arrangements described at Section 16.1.1(F) following.

The Standard End User Port connection permits FRAS compatible end user customer premises equipment (CPE) to originate or terminate an interstate access service. Connections between end user customer premises equipment and the telephone company frame relay switch may be available at speeds of 56.0 kbps, 64.0 kbps, 1.544 Mbps, or 44.736 Mbps. The Channelized End User Port allows an end user to purchase FRAS at speeds of 56.0/64.0 kbps expandable, in addition to speeds greater than 64.0 kbps and up to 1.544 Mbps. Each End User Port connection requires the identification of a corresponding terminating port connection(s).

The Access Customer Port connection connects the telephone company frame relay switch and the access customer's network. The facility connecting an access customer network to the telephone company frame relay switch may be offered at 1.544 Mbps or 44.736 Mbps as indicated in the Telephone Company's FRAS rates at Section 17.4.8 following.

Connections are provided via Channel Terminations (see Section 7 Special Access Digital Data and High Capacity Services preceding). All regulations, rates and charges as specified in Section 7 will apply in addition to the rates and charges associated with FRAS.

All End User Port connections must be in conformance with American National Standards Institute (ANSI) standards T1.606-1990, T1.606 Addendum 1-1991, T1.606a-1992, T1.617, Annex D-1992. All Access Customer Port connections must be in conformance with ANSI standards T1.606b-1993 and Bellcore Technical Reference TR-TSV-001370, Issued: May 1993.

(C)

- 16. <u>Public Packet Data Network</u> (Cont'd)
  - 16.1 Frame Relay Access Service (Cont'd)
    - 16.1.1 General (Cont'd)
      - (B) <u>Service Description</u> (Cont'd)

PVCs are software defined, end-to-end, bi-directional communications paths that are established and dis-established via the access service order process. While no physical circuits are dedicated, the two network addresses (one from each port connection) are connected electronically to form a PVC.

There are two types of PVCs available. The standard PVC establishes a communications path between two ports on the same frame relay switch. The extended PVC establishes a communications path between two ports on two interconnected telephone company frame relay switches.

At the time service is ordered the number of PVCs will be identified along with their Committed Information Rates. CIR is the bit rate at which the FRAM network commits to transfer data. Committed Information Rates provide for frame relay switch throughput at designated speeds. (See 16.1.2 (A) (3) following.) This information is required for network routing purposes.

(C) Ordering Options and Conditions

Frame Relay Access Service is ordered under the Access Order provisions set forth in Section 5 preceding. Also included in that section are other charges which may be associated with ordering FRAS (e.g., Service Date Charge Charges, Cancellation Charges, etc.).

A minimum of two FRAS port connections are required for data to be transported between customer designated premises.

- 16. <u>Public Packet Data Network</u> (Cont'd)
  - 16.1 <u>Frame Relay Access Service</u> (Cont'd)
    - 16.1.1 <u>General</u> (Cont'd)
      - (C) <u>Ordering Options and Conditions</u> (Cont'd)

When placing an order for FRAS the customer must specify:

- The number of Permanent Virtual Connections (PVCs) required;
- the location of the ports for each PVC;
- the Committed Information Rates (CIRs) that will be associated with each PVC;
- that the traffic consists of more than ten percent interstate traffic.

The port connecting the special access facility to the telephone company frame relay switch must be ordered and provided at the same speed as the special access facility.

When connecting to the port of another customer, the ordering customer must obtain authorization from the other customer.

When an extended PVC is ordered, the customer is responsible for placing the order with all telephone companies involved.

(D) <u>Acceptance Testing</u>

At no additional charge, the Telephone Company will, at the customer's request, cooperatively test at the time of installation.

(E) <u>Service Description for Frame Relay Access Connection (FRAC)</u>

As an alternative to providing a FRAS connection between the customer designated premises (CDP) and the frame relay switch through a combination of an End User Port and Special Access Digital Data or High Capacity transport, the Telephone Company may provide the FRAS connection by a Frame Relay Access Connection (FRAC). The FRAC combines a frame relay compatible 56.0 kbps, 64.0 kbps, 1.544 Mbps or 44.736 Mbps digital transport facility with an End User Port on a frame relay switch. The FRAC includes the Telephone

- 16. <u>Public Packet Data Network</u> (Cont'd)
  - 16.1 Frame Relay Access Service (Cont'd)
    - 16.1.1 General (Cont'd)
      - (E) <u>Service Description for Frame Relay Access Connection (FRAC)</u>

Company facility between the CDP and the customer's serving wire center, the interoffice transport (if applicable) between the customer's serving wire center and a Telephone Company wire center equipped with a frame relay switch, and a Standard End User Port. The Standard End User Port is described at Section 16.1.1(B) preceding.

Telephone Companies offering FRAS under a FRAC arrangement are indicated by inclusion of a FRAC rate in Section 17.4.8 following.

#### (F) <u>Service Description for Frame Relay Inter-Network Connection (FRIC)</u>

As an alternative to providing a FRAS network to network connection between the Telephone Company's frame relay switch and the CDP through a combination of an Access Customer Port and Special Access High Capacity transport, the Telephone Company may provide the FRAS network to network connection by a Frame Relay Inter-network Connection (FRIC). The FRIC combines a frame relay compatible 1.544 Mbps or 44.736 Mbps digital transport facility with a port on a frame relay switch. The FRIC includes the Telephone Company facility between the customer designated premises (CDP) and the customer's serving wire center, the interoffice transport (if applicable) between the customer's Telephone Company serving wire center and a Telephone Company wire center equipped with a frame relay switch, and the Access Customer Port. The Access Customer Port is described at Section 16.1.1(B)preceding. The FRIC is offered at speeds of 1.544 Mbps or 44.736 Mbps.

A FRIC is not available for connection to customer frame relay networks that are not located within the Telephone Company's service area. Customers with frame relay networks located outside the Telephone Company's service area must separately order a FRAS Access Customer Port and Special Access High Capacity Channel transport in addition to any required PVC or FRAC services.

Telephone Companies offering FRAS under a FRIC arrangement are indicated by inclusion of a FRAC rate in Section 17.4.8 following.

Effective: June 1, 2002

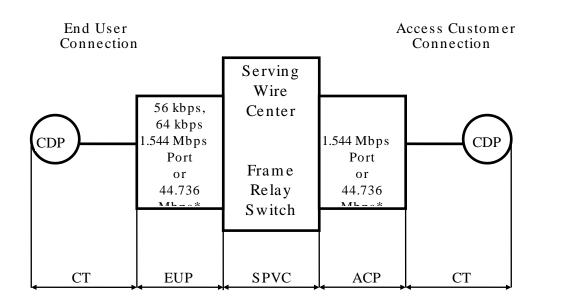
### 16. <u>Public Packet Data Network</u> (Cont'd)

- 16.1 <u>Frame Relay Access Service</u> (Cont'd)
  - 16.1.2 Rate Regulations

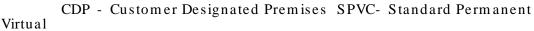
This section contains the specific regulations governing the rates and charges that apply for Frame Relay Access Service.

(A) <u>Rate Categories</u>

The following diagrams depict a generic view of the components of FRAS and the manner in which the components are combined to provide Frame Relay Access Service and Interconnected Frame Relay Access Service.



Frame Relay Access Service



CT - Channel Termination EUP - End User Port Connection ACP - Access Customer Port (C)

(C)

(C)

(C)

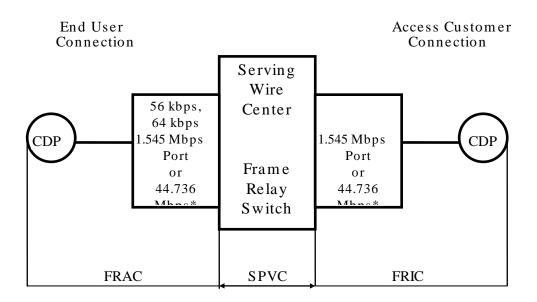
(N)

<sup>\* 44.736</sup> Data speed availability is subject to individual Telephone Company offerings as indicated in Section 17.4.8 following.

- 16. <u>Public Packet Data Network</u> (Cont'd)
  - 16.1 Frame Relay Access Service (Cont'd)
    - 16.1.2 Rate Regulations

## Frame Relay Access Service

For Telephone Companies with Frame Relay Access Connection (FRAC) and Frame Relay Inter-network Connection (FRIC) rate elements (access customer located in Telephone Company service area)



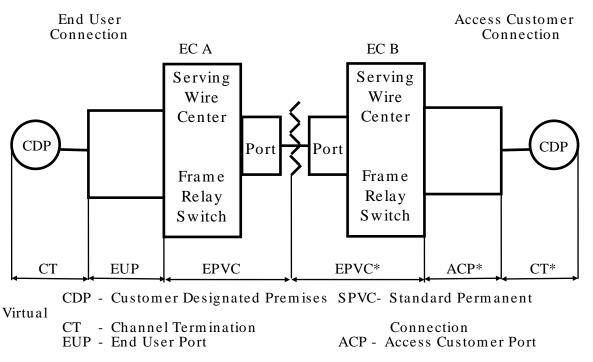
 CDP - Customer Designated Premises SPVC - Standard Permanent Virtual Connection
 FRAC - Frame Relay Access Connection FRIC - Frame Relay Inter-Network Connection

\* 44.736 Data speed availability is subject to individual Telephone Company offerings as indicated in Section 17.4.8 following.

(N)

- 16. <u>Public Packet Data Network</u> (Cont'd)
  - 16.1 Frame Relay Access Service (Cont'd)
    - 16.1.2 <u>Rate Regulations</u> (Cont'd)
      - (A) <u>Rate Categories</u> (Cont'd)

# Interconnected Frame Relay Access Service



\* The application of these charges by EC B is dependent upon EC B's access tariff.

Frame Relay Access Service is available at designated wire center locations only.

(1) End User Port - Standard

The Standard End User Port is the physical location in the telephone switching office where the special access facility of the customer connects to the FRAS Network. It receives the data frame from the end user customer's Local Area Network or other compatible CPE device and verifies that the end user connection and the corresponding access customer connection are valid before relaying the frame to the destination end point.

- 16. <u>Public Packet Data Network</u> (Cont'd)
  - 16.1 Frame Relay Access Service (Cont'd)
    - 16.1.2 <u>Rate Regulations</u> (Cont'd)
      - (A) <u>Rate Categories</u> (Cont'd)
        - (1) <u>End User Port Standard</u> (Cont'd)

The Standard End User Port consists of either a 56.0 kbps, 64.0 kbps, or a 1.544 Mbps port interface connection. The port connecting the special access facility to the telephone company frame relay switch must be ordered and provided at the same speed as the special access facility. (See 7.9 and 7.10 preceding.) When a term discount is applied to a special access DS1 facility connecting to a 1.544 port on a frame relay switch, the discount on the port will be equivalent to the discount on the special access DS1 facility. Section 7.2.8(A) preceding specifies the conditions under which a term discount is applicable.

(2) End User Port – Channelized

The Channelized End User Port allows an end user to purchase Frame Relay Access Service at speeds of 56/64 expandable, in addition to speeds greater than 64 kbps and up to 1.544 Mbps. Full DS1 connectivity between the customer designated premises (CDP) and the frame relay switch is required. End users must purchase a dedicated DS1 special access facility from their CDP to a Digital Access Cross-Connect System (DACS) at their serving wire center to access the channelized connection. The Channelized End User Port configuration connects the DACS located at the end user's serving wire center with a DS1 port on the Frame Relay Switch. The channelized DS1 facility from the end user's serving wire center to the frame relay switch is a direct connection between the frame relay switch and the serving wire center DACS and is available only for the provisioning of frame relay service.

End user customers can purchase a non-expandable Channelized End User Port available at speeds of 56 and 64 kbps. The end user must purchase a dedicated 56/64 kbps loop to a DS1 to a voice multiplexor at the serving wire center for each 56/64 kbps channelized port connection.

The Channelized End User Port element is available only for use with Frame Relay Access Service and where sufficient facilities exist to provide the service. In addition, pricing and provisioning of frame relay services provided jointly with other companies will be dependent upon other company's DS1 prices and their agreement to provide channelized transport in their or other companies operating areas.

- 16. <u>Public Packet Data Network</u> (Cont'd)
  - 16.1 <u>Frame Relay Access Service</u> (Cont'd)
    - 16.1.2 <u>Rate Regulations</u> (Cont'd)
      - (A) <u>Rate Categories</u> (Cont'd)
        - (3) <u>Access Customer Port</u>

The Access Customer Port is the physical location in the telephone company switching offices where the access customer's special access facility connects to the telephone company's FRAS network. It specifies how a frame relay switch sends and receives data from a frame relay access customer's network. The Access Customer Port is offered at a speed of 1.544 Mbps. The port connecting the special access facility to the telephone company frame relay switch must be ordered and provided at the same speed as the special access facility. (See 7.9 and 7.10 preceding.) Section 7.2.8(A) preceding specifies the conditions under which a term discount is applicable.

(4) <u>Permanent Virtual Connection (PVC)</u>

A PVC is a software defined communications path between two port connections within the FRAS network.

Each PVC is provisioned with a customer selected Committed Information Rate. The CIR is a transmission speed specified by the customer. CIRs range from 8 kbps to 768 kbps. The telephone company will provide switch capacity to permit the customer to transmit information with guaranteed delivery at the specified CIR. Transmissions at a rate above the subscribed CIR will be marked "Discard Eligible" (DE), and, should network congestion occur, are subject to being dropped by the network. If CIR is set equal to zero, then all frames will be marked DE. The CIR value selected cannot exceed the maximum transportation speed of the port at either end of the PVC.

Customers will be permitted to order multiple PVCs on a given port subject to switch limitations. Customers anticipating nonsimultaneous transmission may order CIRs assigned to these multiple PVCs, the sum of which may theoretically exceed the actual throughput of the port. However, when simultaneous transmission of multiple PVCs occurs, the total of the transmission rate (CIRs) may not exceed the actual throughput of the port.

There are two types of PVCs available. The standard PVC establishes a communications path between the End User Port and the Access Customer Port on the same frame relay switch. The extended PVC establishes a communications path between the End User Port on a telephone company's frame relay switch and an Access Customer Port on another interconnected telephone company's frame relay switch.

Certain material currently found on this page formerly appeared on Original Page 16-7

(M)

(C)

(C)

(C)

(C) (M)

- 16. <u>Public Packet Data Network</u> (Cont'd)
  - 16.1 Frame Relay Access Service (Cont'd)
    - 16.1.2 <u>Rate Regulations</u> (Cont'd)
      - (A) <u>Rate Categories</u> (Cont'd)
        - (5) Frame Relay Access Connection (FRAC)

The Frame Relay Access Connection (FRAC) rate element recovers the costs associated with the communication path between the end user's premises and the Telephone Company wire center equipped with a frame relay switch. The FRAC includes the physical transmission facility between the customer designated premises (CDP) and the customer's serving wire center, the interoffice transport (if applicable) between the customer's serving wire center and a wire center equipped with a frame relay switch, and the end user port on the Telephone Company's frame relay switch.

One FRAC charge applies per CDP at which the FRAS connection is terminated. This applies even if the CDP and the frame relay switch are collocated in a Telephone Company building.

Telephone Companies offering FRAS under a FRAC arrangement are indicated by inclusion of a FRAC rate in Section 17.4.8 following. Telephone Companies offering FRAS under a FRAC arrangement will assess a single monthly FRAC charge in lieu of separate charges for a Standard End User Port charge under Section 16.1.2(A)(1) preceding and Special Access Digital Data or High Capacity Service under, respectively, Sections 7.9 and 7.10 preceding.

- 16. <u>Public Packet Data Network</u> (Cont'd)
  - 16.1 Frame Relay Access Service (Cont'd)
    - 16.1.2 <u>Rate Regulations</u> (Cont'd)
      - (A) <u>Rate Categories</u> (Cont'd)
        - (6) Frame Relay Inter-network Connection (FRIC)

The Frame Relay Inter-network Connection (FRIC) rate element recovers the costs associated with the communication path for a network-to-network connection between the customer designated premises (CDP) and the Telephone Company wire center equipped with a frame relay switch. The FRIC includes the physical transmission facility between the CDP and the customer's serving wire center, the interoffice transport (if applicable) between the customer's serving wire center and a wire center equipped with a frame relay switch, and the Access Customer Port on the CDP at which the FRAS connection is terminated. This applies even if the CDP and the frame relay switch are collocated in a Telephone Company building.

A FRIC is not available for connection to customer frame relay networks that are not located within the Telephone Company's service area. Customers with frame relay networks located outside the Telephone Company's service area must separately order a FRAS Access Customer Port and Special Access High Capacity Channel transport in addition to any required PVC or FRAC services.

Telephone Companies offering FRAS under a FRIC arrangement are indicated by inclusion of a FRAC rate in Section 17.4.8 following.

- 16. <u>Public Packet Data Network</u> (Cont'd)
  - 16.1 Frame Relay Access Service (Cont'd)
    - 16.1.2 <u>Rate Regulations</u> (Cont'd)
      - (B) <u>Types of Rates and Charges</u>

There are two types of rates and charges. They are monthly rates and nonrecurring charges. The rates and charges are described as follows:

(1) <u>Monthly Rates</u>

Monthly rates are recurring rates that apply each month or fraction thereof that a FRAS is provided. For billing purposes, each month is considered to have 30 days.

#### (2) <u>Nonrecurring Charges</u>

Nonrecurring charges are one-time charges that apply for specific work activity (i.e., installation or change to an existing service). The types of nonrecurring charges that apply for FRAS are: installation of service and service rearrangements. These charges are in addition to the Access Order Charges as specified in 17.4.1 following:

(a) <u>Installation of Service</u>

Nonrecurring charges apply for the installation of PVCs.

(N)

- 16. <u>Public Packet Data Network</u> (Cont'd)
  - 16.1 Frame Relay Access Service (Cont'd)
    - 16.1.2 <u>Rate Regulations</u> (Cont'd)
      - (B) <u>Types of Rates and Charges</u> (Cont'd)
        - (2) <u>Nonrecurring Charges</u> (Cont'd)
          - (b) <u>Service Rearrangements</u>

Service Rearrangements are changes to existing (installed) service.

A PVC Rearrangement Charge will be applied whenever a change is made to the CIR of an existing PVC after initial port installation and/or a change is made to the termination port destination of the PVC.

Administrative changes will be made without charge(s) to the customer. Administrative changes are as follows:

- Change of customer name,
- Change of customer or customer's end user premises address when the change of address is not a result of physical relocation of equipment,
- Change in billing data (name, address, or contact name or telephone number),
- Change of agency authorization,
- Change of customer circuit identification,
- Change of billing account number,
- Change of customer or customer's end user contact name or telephone number, and
- Change of jurisdiction.

(N)

- 16. <u>Public Packet Data Network</u> (Cont'd)
  - 16.1 Frame Relay Access Service (Cont'd)
    - 16.1.2 <u>Rate Regulations</u> (Cont'd)
      - (C) <u>Minimum Period</u>

The minimum period for FRAS is one month and the full monthly rate will apply to the first month. Adjustments for quantities of services established or discontinued in any billing period beyond the minimum period are as set forth in 2.4.1(F). The minimum period for the Frame Relay Service 1.544 Mbps port are as set forth in 2.4.2 and 5.5.1.

(D) <u>Optional Features</u>

The Optional Features rate category provides for optional features which may be added to FRAS in order to improve its quality or utility to meet specific communications requirements.

(1) Data Link Channel Identifiers (DLCI)

This Feature provides for the assignment of DLCIs per end user or access customer port connection. One DLCI is required per end user or access customer port. When any two DLCIs are mapped together, a PVC can be created. An initial DLCI is included with each end user or access customer port. An additional charge applies for every DLCI after the first one for each type of port.

#### 16. <u>Public Packet Data Network</u> (Cont'd)

16.1 Frame Relay Access Service (Cont'd)

#### 16.1.3 Optional Rate Plans

A Term Discount plan is available for Frame Relay Access Service (FRAS). The Term Discount applies to the Frame Relay Access Connection (FRAC) and Frame Relay Inter-network Connection (FRIC) charges. The End User Port, Inter-network Customer Port charges, and Permanent Virtual Connections (PVCs) are not eligible for a Term Discount. Under the Term Discount plan, the current monthly rates for eligible services are reduced by a fixed percentage. The amount of the discount percentage differs based on the length of the service commitment period selected by the customer. The Term Discount percentages for FRAS are as set forth in 17.4.8 following.

The Term Discount Optional Rate Plan is only available for those Telephone Companies indicating the Term Discounts within their FRAS rate section in Section 17.4.8 following.

The minimum service period on a month-to-month basis is one month. Under an Optional Rate Plan, the minimum service period is twelve months.

(A) <u>Term Discounts</u>

FRAS may be ordered at the customer's option on a month-to-month basis or for Term Discount periods of 36 months (3 years) or 60 months (5 years).

The minimum service period for all Term Discount plans is twelve months. The customer must specify the length of the service commitment period at the time the service is ordered.

For customers that subscribe to the Term Discount plan for 36 or 60 months, the Term Discount percentage as set forth in 17.4.8 following will be frozen from Company initiated decreases for the entire discount period at the percent in effect at the beginning of the Term Discount period.

(N)

#### 16. <u>Public Packet Data Network</u> (Cont'd)

16.1 Frame Relay Access Service (Cont'd)

#### 16.1.3 Optional Rate Plans

(A) <u>Term Discounts</u> (Cont'd)

If a Term Discount Percentage increase occurs during the term of an existing Term Discount plan, the increased percentage will be applied automatically to the remainder of the current Term Discount period.

At the end of the Term Discount period, the customer may convert to month-to-month service or subscribe to a new Term Discount plan. If the customer does not make a choice by the end of the discount period, the rates will automatically convert to month-to-month service rates.

To be included in a Term Discount plan, all eligible FRAS rate elements must be ordered for the same commitment term (i.e., all 36 months or all 60 months) and with the same service date. When additional capacity is subsequently added, it will be available only on a month-to-month basis unless the discount period of the entire service is upgraded.

As long as the number of FRAS connections included in a Term Discount plan remains constant, customer requests to install and disconnect FRAS connections, including changes affecting different wire centers and/or customer designated premises, will not change the current Term Discount period or the minimum service period, and Discontinuance of Service charges as set forth in (3) following will not apply.

(1) <u>Upgrades in Term Discounts</u>

Services provided under month-to-month rates or Term Discount rates may be upgraded to a Term Discount plan at any time without incurring FRAS nonrecurring charges or discontinuance charges for existing services. The new Term Discount plan must meet or exceed the service term of the plan being upgraded. For example, a service with a 36 month commitment period may be upgraded to a new 36 month or 60 month service period. The monthly rates will be those that are in effect at the time the service is upgraded. A new minimum service period applies to all FRAS that is upgraded.

- 16. <u>Public Packet Data Network</u> (Cont'd)
  - 16.1 Frame Relay Access Service (Cont'd)
    - 16.1.3 Optional Rate Plans
      - (A) <u>Term Discounts</u> (Cont'd)
        - (2) <u>Upgrades in Capacity</u>

If the customer chooses to upgrade a service under the Term Discount plan to a higher capacity (e.g., from 56.0 kbps to 64.0 kbps or from 56.0 kbps or 64.0 kbps to 1.544 Mbps), discontinuance charges will not apply, provided all the following conditions are met:

- the customer's order for the disconnect of the existing service and the installation of the new service are received at the same time and specifically reference the application of upgrade in capacity,
- the customer's disconnect order for the existing service must reference the service installation order,
- the new service has a total capacity greater than the total capacity of the service being discontinued and,
- the new Term Discount period meets or exceeds the Term Discount period being discontinued.

A new minimum service period applies to all upgrades. A Frame Relay Access Connection nonrecurring charge for an equivalent capacity of the existing services being upgraded to the higher speed service will not be assessed. FRAC nonrecurring charges will not apply to the upgraded lower speed services placed on the higher speed service if requested at the same time as the upgrade request. Nonrecurring charges will apply for capacity that exceeds the existing equivalent capacity.

## 16. <u>Public Packet Data Network</u> (Cont'd)

16.1 <u>Frame Relay Access Service</u> (Cont'd)

16.1.3 Optional Rate Plans

- (A) <u>Term Discounts</u> (Cont'd)
  - (2) <u>Upgrades in Capacity</u> (Cont'd)

Discontinuance charges will not apply should the customer choose to upgrade either a portion of or the entire FRAS under the Term Discount plan and move the service to a new customer location(s) within the same state and LATA where service is (C) provided by the Telephone Company.

(3) <u>Discontinuance of Service</u>

If the customer chooses to disconnect all or a portion of the service prior to the expiration of the Term Discount period, discontinuance charges will apply to the portion of the service being discontinued.

Should the customer choose to discontinue a Term Discount plan prior to the completion of the Optional Rate Plan (ORP) (C) minimum service period, discontinuance charges will apply. Discontinuance charges equal to one-hundred percent of the total undiscounted monthly rates, less any amounts previously paid, will apply for the ORP minimum service period. Additionally, discontinuance charges of fifteen percent of the total undiscounted monthly charges will apply to the remaining portion of the unsatisfied term commitment period. (C)

For a 36 month (3 year) term commitment, the unsatisfied term (N) commitment period is 24 months (36 months minus the 12 month ORP minimum service period). For a 60 month (5 year) term commitment, the unsatisfied term commitment period is 48 months (60 months minus the 12 month ORP minimum service period). For example, a customer chooses to discontinue a 1.544 Mbps (N)

Certain material previously found on this page now appears on Original Page 16-11.4.1.

- 16. <u>Public Packet Data Network</u> (Cont'd)
  - 16.1 Frame Relay Access Service (Cont'd)

16.1.3 Optional Rate Plans

- (A) <u>Term Discounts</u> (Cont'd)
  - (3) <u>Discontinuance of Service</u> (Cont'd)

Frame Relay Access Connection in month 10 of a 36 month term <sup>(N)</sup> commitment period. The discontinuance charges for disconnecting prior to the completion of the ORP minimum service period and before the end of the term commitment period would be:

(the undiscounted 1.544 Mbps monthly rates) (12)-(10 months payment received)

Plus

(.15) x (24 months) x (the undiscounted 1.544 Mbps monthly rates)

Should the customer choose to discontinue service ordered under a Term Discount plan after the ORP minimum service period but before the completion of the discount period, discontinuance charges will apply. Discontinuance charges of fifteen percent of the total undiscounted monthly charges will apply to the remaining portion of the discount period. For example, a customer has a 1.544 Mbps Frame Relay Access Connection which it chooses to discontinue after 33 months into a 60-month service term. The discounted monthly rates for that service.

(M)

(Ń)

Certain material currently found on this page previously appeared on Original Page 16-11.4.

#### 16. <u>Public Packet Data Network</u> (Cont'd)

#### 16.2 <u>Asymmetrical Digital Subscriber Line (ADSL) Service</u>

The Telephone Companies listed below offer Asymmetric Digital Subscriber Line (ADSL) Access Services under the provisions specified in this section as indicated on one or more of the following pricing arrangements: 1) non-discounted month-to-month rates (non-Discount Pricing Arrangement or non-DPA), 2) Term and Volume Plan (TVP) Pricing under Section 16.2.2(E), or 3) Discount Pricing Arrangement (DPA) pricing under Section 16.2.3.

Telephone Company	<u>Non-</u> DPA	<u>Section</u> <u>16.2.2(E)</u> <u>TVP</u>	Section <u>16.2.3</u> <u>DPA</u>
Mt. Horeb Telephone Company	Х		

(D)

#### 16. <u>Public Packet Data Network</u> (Cont'd)

#### 16.2 <u>Asymmetrical Digital Subscriber Line (ADSL) Service</u>

- 16.2.1 General Description
  - (A) <u>Basic Service Description</u>
    - (1) Asymmetrical Digital Subscriber Line (ADSL) Service is an access data technology service offered at various downstream (Down) and upstream (Up) speeds. The "Up" speed represents transmission speed in kilobits per second (Kbps), from the point of demarcation at the customer's designated premises to the Telephone Company's ADSL connection point; while the "Down" speed represents transmission speed in Kbps or Mbps from the Telephone Company's ADSL connection point to the point of demarcation at the customer's designated premises. Actual speed may be affected by loop distance and other factors.
    - (2) The ADSL Service may require a splitter at both the customer's designated premises and the Telephone Company's serving wire center to split the traffic between data and voice. The customer is responsible for providing and maintaining the splitter at the customer designated premises.
    - (3) ADSL Access Service is available as two service options, i.e., ADSL Voice-Data and ADSL Data-Only.
      - (a) The ADSL Voice-Data option provides transmission of data signals at peak data transmission speeds of 1 Mbps upstream and 8 Mbps downstream using the Telephone Company's existing local exchange service line. This option may be used for simultaneous voice and data communications.
      - (b) The ADSL Data-Only option provides transmission of data signals at peak transmission speeds of 1 Mbps upstream and 8 Mbps downstream using the Telephone Company's existing local exchange copper facilities. This option does not provide the ability to transmit voice communications.
  - (B) <u>Service Provisioning</u>

ADSL Service is provisioned over existing Telephone Company copper facilities and transported to the Telephone Company's backbone network. ADSL Service provides a connection from the customer's designated location (CDL) to the ADSL Connection Point.

Transmittal No. 174

(C)

(C)

(C)

(C)

| | (C) (x)

(C)(x)

(x) Filed under authority of Special Permission No. 06-002 of the Federal Communications Commission to reinstate currently effective material and to withdraw revisions filed under Transmittal 112 without becoming effective.

Issued: January 6, 2006

Effective: January 7, 2006

 $(\mathbf{C})(\mathbf{x})$ 

## ACCESS SERVICE

#### 16. <u>Public Packet Data Network</u> (Cont'd)

## 16.2 <u>Asymmetrical Digital Subscriber Line (ADSL) Service</u> (Cont'd)

#### 16.2.1 General Description (Cont'd)

(B) <u>Service Provisioning</u> (Cont'd)

Access from the Telephone Company's ADSL Connection Point will be provided via High Capacity Special Access Service and/or Frame Relay Access Service, where facilities permit. High Capacity Special Access Service is available in Section 7.10 preceding. Frame Relay Access Service is available in Section 16.1 preceding. If a customer utilizes Special Access Service or Frame Relay Access Service pursuant to sections 7.10 or 16.1 preceding, the associated rates and charges for such facilities shall apply in addition to the rates and charges associated with the ADSL rate element.

The Telephone Company will qualify the local exchange service loop between the customer's designated premises and the serving wire center. The purpose of qualification is to determine the availability and suitability of existing Telephone Company facilities to provide the service, and to determine if Loop Conditioning is required to support ADSL Service. The Telephone Company will not provision this service on facilities which are not suitable for ADSL.

The Telephone Company does not undertake to originate data, but offers the use of its ADSL service, where available, to customers for the purpose of transporting data originated by the customer or a third party.

All customers will be served from the nearest suitably equipped end office. Information pertaining to end offices equipped to provide ADSL Service is set forth in the National Exchange Carrier Association, Inc. (NECA) Tariff F.C.C. No. 4. ADSL Service will be provided subject to the availability and limitations of the Telephone Company wire centers and outside plant facilities. ADSL service is only available where technical capabilities permit such facility distance and type of physical plant.

(C) <u>Responsibility of the Telephone Company</u>

The Telephone Company will provision and maintain ADSL Service for the customer up to and including the Network Interface Device (NID) or the protector. The Telephone Company will advise the customer of the customer premises equipment (CPE) necessary to support ADSL Service that the customer will need to purchase.

(x) Filed under authority of Special Permission No. 06-002 of the Federal Communications Commission to reinstate currently effective material and to withdraw revisions filed under Transmittal 112 without becoming effective.

Issued: January 6, 2006

Effective: January 7, 2006

#### 16. <u>Public Packet Data Network</u> (Cont'd)

- 16.2 <u>Asymmetrical Digital Subscriber Line (ADSL) Service</u> (Cont'd)
  - 16.2.1 General Description (Cont'd)
    - (D) <u>Rights of The Telephone Company</u>

ADSL Access Service will be provided over existing Telephone Company local exchange service lines. Rates and regulations for ADSL Access Service are in addition to any rates and regulations that apply for the associated local exchange service line provided under the terms and conditions in the Telephone Company's general and/or local exchange service tariffs. The Telephone Company will automatically disconnect ADSL Access Service when the associated local exchange service line is disconnected for any reason.

The Telephone Company will not provision ADSL service if the Telephone Company has reasonably determined that (a) it is not technically feasible over existing facilities or (b) it will cause interference problems within the Telephone Company's network or other facilities.

During the Telephone Company's network maintenance and software update period, it may be necessary to temporarily place the ADSL central office equipment out of service. The Telephone Company reserves the right to temporarily interrupt ADSL Service at other times in emergency situations.

(E) <u>Responsibility of the Customer</u>

The customer is responsible for providing the Telephone Company with the necessary information to provision ADSL Access Service (e.g., customer name, telephone number and premises address; billing name and address when different from the customer name and premise address; its Internet Protocol (IP) address; and the contact name and telephone number of the telecommunications service provider with which the customer's ADSL Access Service will interconnect).

The customer is responsible for providing compatible customer premises equipment (CPE) that is used for connection to ADSL Service.

The ISP/NSP customer is responsible for providing the Telephone Company with the necessary information (e.g., Data Link Connection Identifier(s), and/or Internet Protocol) to provision the ADSL Service.

The ISP/NSP customer will obtain the appropriate authorization to allow the Telephone Company to provision ADSL Service over the customer's end user's existing telephone exchange service line.

Where required, the ISP/NSP customer will be responsible for obtaining permission from its subscriber(s) for the Telephone Company's agents or employees to enter the customer's Designated premises at a mutually agreed upon time for the purpose of installing, inspecting, repairing, or upon termination of the service, removing the service components of the Telephone Company.

The ISP/NSP customer will deal directly with its end user customers with respect to all matters pertaining to the service provided, including marketing, sales, ordering, installation, maintenance, trouble reporting, repair, billing and collections.

(x) Filed under authority of Special Permission No. 06-002 of the Federal Communications Commission to reinstate currently effective material and to withdraw revisions filed under Transmittal 112 without becoming effective.

(C)(x)

#### 16. <u>Public Packet Data Network</u> (Cont'd)

#### 16.2 <u>Asymmetrical Digital Subscriber Line (ADSL) Service</u> (Cont'd)

#### 16.2.2 Rate Regulations

(A) <u>Rate Elements</u>

There are three types of rates and charges applicable to ADSL Service.(C)These are a monthly rate, a nonrecurring charge and a network(N)reconfiguration charge.(N)

The monthly rate applies each month or fraction thereof for each local exchange service line equipped with ADSL Service.

A nonrecurring charge applies per local exchange service line for the installation of ADSL Service.

A DSL Network Reconfiguration Charge applies when the ADSL Access Service customer's telecommunications service provider requests the Telephone Company to modify the Telephone Company's network to: 1) accommodate a change in the ADSL Access Service customer's existing IP address or 2) limit the data speed delivered over the customer's existing ADSL Access Service line. A nonrecurring charge applies for each request per ADSL Access Service line. The Telephone Company will bill the DSL Network Reconfiguration Charge to the ADSL Access Service customer's telecommunications service provider.

All changes to existing ADSL Access Service (including but not limited to change of telecommunications service provider), other than changes involving DSL network reconfigurations and administrative activities, will be treated as a discontinuance of the existing service and an installation of a new service. A nonrecurring installation charge will apply per ADSL Access Service line for this work activity.

Rates and charges for ADSL Service are set forth in 17.4.8 following.

(C)

(C)

(C)

## ACCESS SERVICE

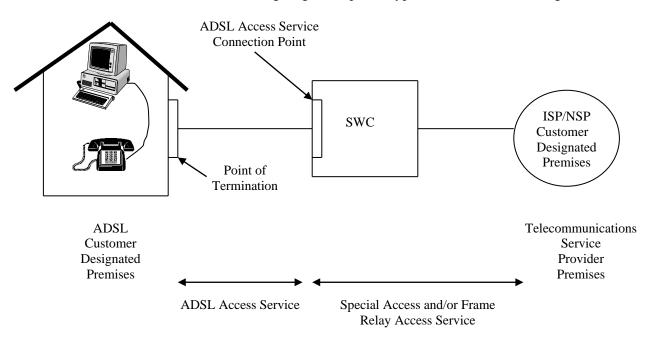
## 16. <u>Public Packet Data Network</u> (Cont'd)

- 16.2 <u>Asymmetrical Digital Subscriber Line (ADSL) Service</u> (Cont'd)
  - 16.2.2 Rate Regulations (Cont'd)
    - (B) <u>Rate Application</u>

ADSL Service is based on differing volume levels of ADSL connections per Section 17.4.8, following.

The rates applicable to ADSL Service provided under an ADSL Term and Volume Plan (ADSL-TVP) arrangement are specified in 17.4.8, following.

The following diagram depicts a typical ADSL Service configuration:



## (C) <u>Minimum Period</u>

The minimum period for which ADSL Access Service is provided to a customer and for which charges are applicable is one month.

## 16. <u>Public Packet Data Network</u> (Cont'd)

- 16.2 <u>Asymmetrical Digital Subscriber Line (ADSL) Service</u> (Cont'd)
  - 16.2.2 Rate Regulations (Cont'd)
    - (D) <u>Moves</u>

A move involves a change in the physical location of one of the following:

- The Point of Termination at the customer designated premises
- The customer's designated premises

The provisions for moves of ADSL Access Service are the same as those described in Section 7.2.3, preceding, except that an Access Order Charge will not apply.

- (E) <u>Term and Volume Plan (TVP)</u>
  - (1) <u>Description</u>

The terms and conditions specified herein are applicable to ADSL Service and are in addition to other regulations as specified in this tariff.

The ADSL Term and Volume Plan (TVP) will allow customers discounted access rates based upon the volume and term commitment. Rates will be based upon the TVP selected by the customer.

Term plans of one (1), two (2) and three (3) years may be available to all customers at applicable rates set forth in the tariff regardless of when the subscription is made for a ADSL Service TVP arrangement. The customer must designate on the order the type of payment plan selected.

The minimum volume commitment of the TVP selected must be met within twelve (12) months after the TVP is initiated.

- 16. <u>Public Packet Data Network</u> (Cont'd)
  - 16.2 <u>Asymmetrical Digital Subscriber Line (ADSL) Service</u> (Cont'd)
    - 16.2.2 Rate Regulations (Cont'd)
      - (E) <u>Term and Volume Plan (TVP)</u> (Cont'd)
        - (2) <u>Rate Application</u>

Upon expiration of a TVP period, the customer may choose a new TVP period, convert to month-to-month or terminate service. The month-to-month rates will be those rates that are in effect at the time of conversion. If the customer fails to make a choice by the end of the TVP period, the ADSL Service will continue billing at the existing term and volume commitment level rates and a new TVP period will begin based on previously effective term and volume commitment. All terms and conditions, including Termination Liabilities will apply to the new TVP period.

Conversion to a month-to-month or different TVP period will require the customer to submit a change order. Conversion of existing TVP service to a different TVP period will be allowed without application of any nonrecurring charges.

(3) <u>Changes in Length of TVP Period</u>

The customer may elect to convert to a new TVP period subject to the following conditions:

- (a) Credit will not be given toward the new payment period for payments made under the original TVP arrangement.
- (b) Nonrecurring charges will not be reapplied for existing service(s).
- (c) If the new TVP period is shorter in length than the time remaining under the existing TVP, the change to the new TVP period constitutes a discontinuance of the existing TVP service and termination liability charges apply.

(N)

#### 16. <u>Public Packet Data Network</u> (Cont'd)

- 16.2 <u>Asymmetrical Digital Subscriber Line (ADSL) Service</u> (Cont'd)
  - 16.2.2 Rate Regulations (Cont'd)
    - (E) <u>Term and Volume Plan (TVP)</u> (Cont'd)
      - (4) <u>Rate Changes</u>

The customer may terminate the TVP without penalty or liability should the rates increase during the term of the existing TVP, with the exception of rate changes that may occur as a result of FCC presubscription for rate increases.

(5) <u>Annual Review</u>

Each customer's TVP will be reviewed annually. The customer will be notified as to the status of the TVP if the in-service quantity of ADSL Services falls below the minimum volume commitment. An allowance of up to 3% will be considered as still having met the volume commitment. Where the customer has less than the volume commitment quantity for a specified discount, charges will be assessed.

If the total number of ADSL Services in service qualifies the customer for a different TVP rate, the customer will have the option of increasing the commitment quantity for the remainder of the plan.

(6) <u>TVP Conditions</u>

After enrolling in the plan, the customer may delete or add ADSL Services rated at the specified term period/threshold level rate at any time during the plan.

(D) | (D)

#### 16. <u>Public Packet Data Network</u> (Cont'd)

- 16.2 <u>Asymmetrical Digital Subscriber Line (ADSL) Service</u> (Cont'd)
  - 16.2.2 <u>Rate Regulations</u> (Cont'd)
    - (E) <u>Term and Volume Plan (TVP)</u> (Cont'd)
      - (7) <u>Shortfall Charges for Failing To Meet Commitment</u>

At the annual review, if the total volume in service does not meet the volume commitment, a payment equal to the difference between the TVP rate and the highest rate that would have been charged for services not under the TVP plan plus 10% will be assessed. The payment will be calculated using the prorated ADSL Service aggregation quantity at the time of the review. The customer may choose to increase the volume commitment within 30 days after enrollment to the TVP and continue the TVP arrangement or choose to be billed on a going forward basis under either a different TVP or under the month-to-month rates. If after 30 days, the TVP volume levels are not met, the TVP will be automatically changed to the standard month-to-month rates.

#### (8) <u>Termination Liability</u>

When a TVP service is discontinued prior to the end of the commitment period, termination liability charges will apply, as set forth below, based on the remainder of the TVP period in effect at the time of disconnect.

<u>One Year TVP</u> – Prorated payment based on the ADSL Service Level Package mix times the number of remaining months of the first year's recurring charges.

<u>Two Year TVP</u> – Prorated payment based on the ADSL Service Level Package mix times the number of remaining months of the first and second year's recurring charges.

<u>Three Year TVP</u> – Prorated payment based on the ADSL Service Level Package mix times the number of remaining months of the first, second and third year's recurring charges.

#### 16. <u>Public Packet Data Network</u> (Cont'd)

- 16.2 <u>Asymmetrical Digital Subscriber Line (ADSL) Service</u> (Cont'd)
  - 16.2.3 ADSL Service Discount Pricing Arrangement
    - (A) <u>General</u>

The telecommunications services offered under an ADSL Access Services Discount Pricing Arrangement (DPA) are provided at wholesale rates to the customer under the conditions listed below.

- The customer purchases ADSL Service as described in Section 16.2.1, preceding, for the purpose of combining these telecommunications services with its own information service(s) to create a new retail service for sale to its end user customer(s).
- (2) In addition to the obligations specified in Section 16.2.1(E), preceding, the customer assumes the following obligations:
  - (a) The customer will deal directly with its end user customers with respect to all matters pertaining to the service provided, including marketing, sales, ordering, installation, maintenance, trouble reporting, repair, billing and collections. The customer will not direct its end users to contact the Telephone Company for any aspect of the service the customer provides.
  - (b) The customer will submit orders for ADSL Access Service to the Telephone Company in a format and manner designated by the Telephone Company.
  - (c) The customer will obtain the appropriate authorization to allow the Telephone Company to provision ADSL Access Service over the customer's end user's existing telephone exchange service line.

(N)

#### 16. <u>Public Packet Data Network</u> (Cont'd)

16.2 <u>Asymmetrical Digital Subscriber Line (ADSL) Service</u> (Cont'd)

## 16.2.3 ADSL Service Discount Pricing Arrangement (Cont'd)

(A) <u>General</u> (Cont'd)

When the customer purchases ADSL Service under the ADSL Service DPA, the rates and charges specified for a Telephone Company for the ADSL Service DPA will apply. The ADSL Service DPA is only available from those Telephone Companies with rates indicated for ADSL Service DPA in Section 17.4.8 following.

Services provided under the ADSL Service DPA are available under a Monthly Plan at the rates and charges specified in Section 17.4.8, following, or under an ADSL Service DPA Term Plan described in Section 16.2.3(B) following, at the rates and charges specified in Section 17.4.8, following.)

A monthly charge applies for each ADSL Service line covered under the DPA. A nonrecurring charge applies for the installation of each ADSL Service line under the DPA. A DSL Network Reconfiguration Charge as described at Section 16.2.2(a) preceding would apply for each requested reconfiguration for each ADSL Service line covered under the DPA.

The Telephone Company will bill the customer an Access Order Charge, per order, to convert an in-service ADSL Service line originally purchased under the provisions specified in Section 16.2.2, preceding, to the DSL Access Services DPA, provided the customer obtains written authorization from its end user authorizing such conversion, where necessary. Per-line nonrecurring charges specified in Section 17.4.8, following, do not apply to conversion of in-service ADSL lines to a DPA.

(N)

## 16. <u>Public Packet Data Network</u> (Cont'd)

- 16.2 <u>Asymmetrical Digital Subscriber Line (ADSL) Service</u> (Cont'd)
  - 16.2.3 ADSL Service Discount Pricing Arrangement (Cont'd)
    - (B) ADSL Service DPA Term Plan
      - (1) <u>Description</u>

The ADSL Service DPA Term Plan provides the customer with reduced rates based on the length of the customer's term commitment and its selected pricing option. The ADSL Service DPA Term Plan is available for the terms and pricing options specified in Section 17.4.8. The Telephone Company will establish an ADSL Service DPA Term Plan for each Serving Wire Center (SWC) based on the customer's order notifying the Telephone Company which ADSL-equipped SWC(s) the customer wants included in the plan(s) and its selected term commitment and pricing option for each SWC. An Access Order Charge applies for each order to establish the initial ADSL Service DPA Term Plan(s).

When the customer subscribes to an ADSL Service DPA Term Plan, all in-service ADSL Access Service lines provided out of and subsequently installed at the included SWC will be billed the rates and charges specified in Section 17.4.8, following, for the length of the term commitment. In addition to the applicable ADSL Line Charges, the customer will be billed a recurring monthly ADSL Service DPA Term Plan Charge for each SWC included in an ADSL Service DPA Term Plan, as specified in Section 17.4.8, following, based on its selected pricing option.

If the Telephone Company decreases the rates specified in Section 17.4.8, following, during the term of a commitment period, the decreased rates will automatically be applied for the remainder of the current commitment period.

- 16. <u>Public Packet Data Network</u> (Cont'd)
  - 16.2 <u>Asymmetrical Digital Subscriber Line (ADSL) Service</u> (Cont'd)
    - 16.2.3 ADSL Service Discount Pricing Arrangement (Cont'd)
      - (B) <u>ADSL Service DPA Term Plan</u> (Cont'd)
        - (1) <u>Description</u> (Cont'd)

At the end of the ADSL Service DPA Term Plan, the customer may elect to establish a new ADSL Service DPA Term Plan commitment, convert to the rates available under the Monthly Plan, or discontinue service. If the customer does not make an election by the end of the ADSL Service DPA Term Plan, the rates for all ADSL Service lines will automatically be converted to the rates available under the Monthly Plan specified in Section 17.4.8, following. An Access Order Charge will not apply to any election made by the customer at the end of the ADSL Service DPA Term Plan.

An ADSL Service DPA Term Plan is subject to payment for early termination as described in Section 16.2.3(B)(4), following.

(2) Upgrades in ADSL Service DPA Term Plan

A customer may terminate an ADSL Service DPA Term Plan without the application of a termination liability charge when the customer replaces its original ADSL Service DPA Term Plan commitment with a new ADSL Service DPA Term Plan commitment provided the length and pricing option of the new ADSL Service DPA Term Plan commitment is equal to or greater than the length and pricing option of the original ADSL Service DPA Term Plan commitment. An Access Order Charge will not apply when the customer replaces an existing ADSL Service DPA Term Plan with a new ADSL Service DPA Term Plan commitment under this provision.

(N)

- 16. <u>Public Packet Data Network</u> (Cont'd)
  - 16.2 <u>Asymmetrical Digital Subscriber Line (ADSL) Service</u> (Cont'd)
    - 16.2.3 ADSL Service Discount Pricing Arrangement (Cont'd)
      - (B) <u>ADSL Service DPA Term Plan</u> (Cont'd)
        - 3) <u>Termination without Liability</u>

A customer may terminate an ADSL Service DPA Term Plan without the application of a termination liability charge if the Telephone Company increases the ADSL Service DPA Term Plan monthly rates described in Section 17.4.8, following, during the term of the existing commitment. The customer has 90 days following such rate increase to notify the Telephone Company in writing of its intent to terminate its ADSL Service DPA Term Plan under this section; otherwise, the increased rates will apply for the remainder of the commitment period.

(4) <u>Termination with Liability</u>

If the customer elects to terminate its ADSL Service DPA Term Plan(s) prior to the end of the commitment period for any reason other than specified in (2) or (3), preceding, a termination liability charge will apply. For each ADSL Service DPA Term Plan terminated prior to the end of the commitment period, the Telephone Company will bill the customer a charge equal to the monthly ADSL Service DPA Term Plan Charge for its selected pricing option as specified in Section 17.4.8, following, multiplied by the number of months remaining in the commitment period.

ADSL Service DPA Monthly Plan rates as described in Section 17.4.8, following, will apply to all in-service ADSL Lines following the early termination of an ADSL Service DPA Term Plan.

(N)

## 16. <u>Public Packet Data Network</u> (Cont'd)

## 16.3 <u>Symmetrical Digital Subscriber Line Access Service</u>

Telephone Companies providing SDSL Service under this Section are indicated in the following table.

Telephone Company	

(D)

(D)

## 16.3.1 <u>General</u>

Symmetrical Digital Subscriber Line (SDSL) Access Service provides the customer the ability to transmit data to (upstream rate) and receive data from (downstream rate) a DSL Access Service Connection Point at the same speed using the Telephone Company's existing local exchange copper facilities. A DSL Access Service Connection Point is an interconnection point designated by the Telephone Company that aggregates data traffic from and to Telephone Company SDSL-equipped Serving Wire Centers (SWCs). The DSL Access Service Connection Point may be located within the operating territory of the Telephone Company or in the operating territory of another telephone company, provided both telephone companies agree to such an arrangement.

At the DSL Access Service Connection Point, the customer's SDSL Access Service must be connected to a telecommunications service provider's customer designated premise using the Telephone Company's Special Access Services when the Connection Point is located within the Telephone Company's operating territory. When the Connection Point is located in the operating territory of another telephone company, the customer's SDSL Access Service must be connected to a telecommunications service provider's customer designated premises using equivalent access services provided by that telephone company.

SDSL Access Service is available as two service options, i.e., SDSL Voice-Data and SDSL Data-Only.

- (A) The SDSL Voice-Data option provides transmission of data signals at a peak data transmission speed of up to 1.544 Mbps using the Telephone Company's existing local exchange service line. This option may be used for simultaneous voice and data communications.
- (B) The SDSL Data-Only option provides transmission of data signals at a peak transmission speed of up to 1.544 Mbps using the Telephone Company's existing local exchange copper facilities. This option does not provide the ability to transmit voice communications.

Transmittal No. 132

Issued: August 17, 2007

(N)

## ACCESS SERVICE

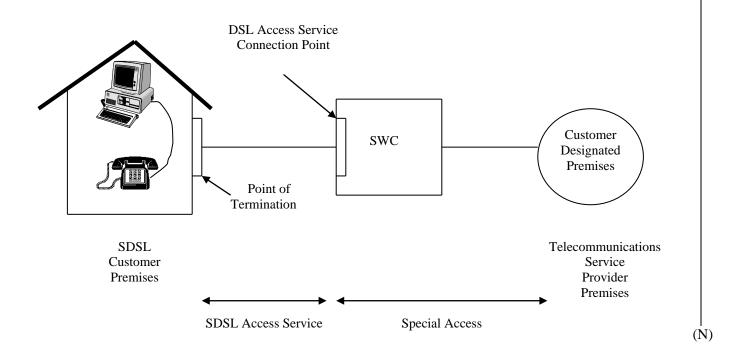
#### 16. <u>Public Packet Data Network</u> (Cont'd)

#### 16.3 <u>Symmetrical Digital Subscriber Line Access Service</u> (Cont'd)

16.3.1 General (Cont'd)

A generic view of how SDSL Access Service would be interconnected with a telecommunications service provider's network is depicted in the figure following. In this example, the customer's SDSL-equipped serving wire center is designated as a DSL Access Service Connection Point. The customer orders SDSL Access Service pursuant to the provisions specified in this section. The SDSL Access Service customer's telecommunications service provider orders Special Access Service pursuant to the provisions specified in Section 7.10 preceding to connect its customer designated premises to the DSL Access Service Connection Point.

#### SDSL ACCESS SERVICE



#### 16. <u>Public Packet Data Network</u> (Cont'd)

#### 16.3 <u>Symmetrical Digital Subscriber Line Access Service</u> (Cont'd)

#### 16.3.2 Limitations

SDSL Access Service is available as two service options as described above. Peak speeds are not guaranteed by the Telephone Company due to factors that may affect the actual speeds delivered, including the SDSL Access Service customer's distance from the Telephone Company Serving Wire Center, condition of the existing copper facilities, and limitations in the telecommunications service provider's network design.

The Telephone Company does not provide customer premises equipment (CPE) in conjunction with the SDSL Access Service offering.

SDSL Access Service may not be used in conjunction with multi-point Special Access Service configurations as described in 7.1.3, preceding.

SDSL Access Service will be furnished where suitable facilities exist as determined by the Telephone Company. The Telephone Company will identify its SDSL-equipped Serving Wire Centers and DSL Access Service Connection Points in the NATIONAL EXCHANGE CARRIER ASSOCIATION, INC. Tariff F.C.C. No. 4.

SDSL Access Service will be provided over existing Telephone Company local exchange service facilities. When the customer orders the SDSL Voice-Data option, the rates and regulations for SDSL Access Service are in addition to any rates and regulations that apply for the associated local exchange service line provided under the terms and conditions in the Telephone Company's general and/or local exchange service tariffs. The Telephone Company will automatically disconnect the SDSL Access Service Voice-Data option when the associated local exchange service line is disconnected for any reason.

Rates and regulations for Special Access Service will apply for the access service(s) provided between the telecommunications service provider's customer designated premises and the DSL Access Service Connection Point, as described in Section 7.10 preceding.

(N)

#### 16. <u>Public Packet Data Network</u> (Cont'd)

#### 16.3 <u>Symmetrical Digital Subscriber Line Access Service</u> (Cont'd)

#### 16.3.3 <u>Undertaking of the Telephone Company</u>

The Telephone Company will provide SDSL Access Service at the rates and charges set forth in 17.4 as follows:

- (A) The Telephone Company will determine if the associated local exchange service line or copper facilities are suitable for use with the SDSL Access Service option ordered by the customer. Service will not be provided on facilities that the Telephone Company determines are not suitable for SDSL Access Service or on facilities that produce interference with other services provided by the Telephone Company.
- (B) The Telephone Company, after determining if the facilities are suitable for SDSL Access Service, will notify the customer if the customer's CPE is compatible with the equipment deployed in the Telephone Company's Serving Wire Center and if any additional CPE is necessary to support SDSL Access Service.
- (C) The Telephone Company will provision and maintain SDSL Access Service from the DSL Connection Point to the Point of Termination at the SDSL Access Service customer's premises.

#### 16.3.4 Obligations of the Customer

In addition to the regulations described in other sections of this tariff, the following provisions apply to SDSL Access Service:

- (A) The customer is responsible for providing the Telephone Company with the necessary information to provision SDSL Access Service (e.g., customer name, telephone number and premises address; billing name and address when different from the customer name and premises address; customer contact name and telephone number and the contact name and telephone number of the telecommunications service provider with which the customer's SDSL Access Service will interconnect).
- (B) The customer is responsible for providing and maintaining all required customer provided equipment (CPE), which is compatible with SDSL Access Service.
- (C) The ISP/NSP customer will obtain the appropriate authorization to allow the Telephone Company to provision SDSL Voice-Data Access Service over the customer's end user's existing telephone exchange service line.
- (D) The ISP/NSP customer will deal directly with its end user customers with respect to all matters pertaining to the service provided, including marketing, sales, ordering, installation, maintenance, trouble reporting, repair, billing and collections.

(N)

#### 16. <u>Public Packet Data Network</u> (Cont'd)

#### 16.3 <u>Symmetrical Digital Subscriber Line Access Service</u> (Cont'd)

#### 16.3.5 Rate Regulations

This section contains the regulations governing the rates and charges that apply for SDSL Access Service. Regulations governing the rates and charges for the Special Access Services provided under tariff used in conjunction with SDSL Access Service are as specified in Section 7.10 preceding.

(A) <u>Minimum Period</u>

The minimum period for which SDSL Access Service is provided to a customer and for which charges are applicable is one month.

(B) <u>Moves</u>

A move involves a change in the physical location of one of the following:

- The Point of Termination at the SDSL Access Service customer designated premises
- The SDSL Access Service customer designated premises

The provisions for moves of SDSL Access Service are the same as those described in 7.2.3, preceding, except that an Access Order Charge will not apply to move orders for the SDSL Access Service Voice-Data option.

(C) <u>Temporary Suspension of Service</u>

When the associated local exchange service line over which the SDSL Voice-Data option is provided is temporarily suspended, the SDSL Access Service and one-half of the SDSL Line Charge monthly rate will be temporarily suspended for the time period that the associated local exchange service is suspended.

#### 16. <u>Public Packet Data Network</u> (Cont'd)

#### 16.3 <u>Symmetrical Digital Subscriber Line Access Service</u> (Cont'd)

#### 16.3.5 Rate Regulations (Cont'd)

(D) <u>Rate Categories</u>

There are three types of rates and charges applicable to SDSL Access Service. These are a monthly rate, a nonrecurring charge and a network reconfiguration charge.

The monthly rate applies each month or fraction thereof for each SDSL Voice-Data option and SDSL Data-Only option ordered by the customer.

A nonrecurring charge applies for each SDSL Voice-Data and SDSL Data-Only option ordered by the customer for the installation of SDSL Access Service.

A DSL Network Reconfiguration Charge applies when the SDSL Access Service customer's telecommunications service provider requests the Telephone Company to modify the Telephone Company's network to: 1) accommodate a change in the SDSL Access Service customer's existing IP address or 2) limit the data speed delivered over the customer's existing SDSL Access Service line. A nonrecurring charge applies for each request per SDSL Access Service line. The Telephone Company will bill the DSL Network Reconfiguration Charge to the SDSL Access Service customer's telecommunications service provider.

All changes to existing SDSL Access Service (including but not limited to change of service option, change of service level speed and/or change of telecommunications service provider), other than changes involving DSL network reconfigurations and administrative activities, will be treated as a discontinuance of the existing service and an installation of a new service. A nonrecurring installation charge will apply per SDSL Access Service line for this work activity.

Rates and charges for SDSL Access Service are as set forth in 17.4.8 following.

(N)

## 16. <u>Public Packet Data Network</u> (Cont'd)

## 16.4 <u>Ethernet Transport Service</u>

# Telephone Companies providing Ethernet Transport Service (ETS) under this Section are indicated in the following table.

<u>Telephone Company</u>	<u>Study</u> <u>Area</u> <u>Code</u>	Provides ETS without Meet Point Interface	Provides ETS with Meet Point Interface	ETS Term Discount Plan	<u>VLAN</u> <u>Service</u>
TDS Telecom Companies-Group A <sup>(1)</sup>		Х		Х	
Camden Tel. and Telegraph Company, Inc. d/b/a TDS Telecom <sup>(1)</sup>	220351	Х		Х	
Mt. Vernon Telephone Company d/b/a TDS Telecom <sup>(1)</sup>	330917	Х		Х	
Oklahoma Communication Systems, LLC d/b/a TDS Telecom <sup>(1)</sup>	431984	Х		Х	
Tellico Telephone Company, IncTennessee d/b/a TDS Telecom <sup>(1)</sup>	290575	Х		Х	
Chesnee Telephone Company, Inc. d/b/a Chesnee Communications	240515	Х			
Farmers Telephone Cooperative, Inc.	240520		Х	Х	Х
Gearheart Communications Company, Inc. d/b/a Coalfields Telephone Company	260408	Х			
Millington Telephone Company d/b/a Ritter Communications	290571	Х			
Skyline Telephone Membership Corporation	230501	X		Х	
Livingston Telephone Company	442107	Х		Х	

(1) TDS Telecom Companies - Group A rates for four issuing carriers are pooled and listed under "TDS Telecom Companies-Group A" in Section 17.

## 16. <u>Public Packet Data Network</u> (Cont'd)

## 16.4 <u>Ethernet Transport Service</u> (Cont'd)

Telephone Companies providing Ethernet Transport Service (ETS) under this Section are indicated in the following table.

Telephone Company	<u>Study</u> <u>Area</u> <u>Code</u>	Provides ETS without <u>Meet</u> Point Interface	Provides ETS with Meet Point Interface	ETS Term Discount Plan	<u>VLAN</u> Service
TDS Telecom Companies-Group B <sup>(1)</sup>					
Arvig Telephone Company d/b/a TDS Telecom <sup>(1)</sup>	361350	Х		Х	
Badger Telecom, LLC d/b/a TDS Telecom <sup>(1)</sup>	330844	Х		Х	
Blue Ridge Telephone Company d/b/a TDS Telecom <sup>(1)</sup>	220346	Х		Х	
Bridge Water Telephone Company d/b/a TDS Telecom <sup>(1)</sup>	361362	Х		Х	
Central State Telephone Company, LLC d/b/a TDS Telecom <sup>(1)</sup>	330859	Х		Х	
Humphreys County Telephone Company-Concord d/b/a TDS Telecom <sup>(1)</sup>	290559	Х		Х	
Mid-Plains Telephone Company, LLC d/b/a TDS Telecom <sup>(1)</sup>	330881	Х		Х	
Mid-State Telephone Company d/b/a TDS Telecom <sup>(1)</sup>	361433	Х		Х	

(1) TDS Telecom Companies - Group B Public Packet Data Network rates for 15 issuing carriers are pooled and listed under "TDS Telecom Companies-Group B" in Section 17.

Transmittal No. 255

(C)

# 16. <u>Public Packet Data Network</u> (Cont'd)

# 16.4 <u>Ethernet Transport Service</u> (Cont'd)

Telephone Companies providing Ethernet Transport Service (ETS) under this Section are indicated in the following table.

indicated in the following tubi						-
Telephone Company	<u>Study</u> <u>Area</u> <u>Code</u>	Provides ETS without Meet Point Interface	Provides ETS with Meet Point Interface	ETS Term Discount Plan	<u>VLAN</u> <u>Service</u>	
TDS Telecom Companies-Group B <sup>(1)</sup>						
Nelson-Ball Ground Telephone Company d/b/a TDS Telecom <sup>(1)</sup>	220375	Х		Х		
Quincy Telephone Company d/b/a TDS Telecom <sup>(1)</sup>	210338	Х		Х		
Quincy Telephone Company d/b/a TDS Telecom <sup>(1)</sup>	220338	Х		Х		
Stockbridge & Sherwood Telephone Company d/b/a TDS Telecom <sup>(1)</sup>	330954	Х		Х		
Strasburg Telephone Company d/b/a TDS Telecom <sup>(1)</sup>	462207	Х		Х		
Tellico Telephone Company, Inc. d/b/a TDS Telecom <sup>(1)</sup>	290578	Х		Х		
UTELCO, LLC d/b/a TDS Telecom <sup>(1)</sup>	330963	Х		Х		
Bixby Telephone Company	431969	Х				
Ellijay Telephone Company	220360	Х				
						(D)
						(D)

(1) TDS Telecom Companies - Group B Public Packet Data Network rates for 15 issuing carriers are pooled and listed under "TDS Telecom Companies-Group B" in Section 17.

# 16. <u>Public Packet Data Network</u> (Cont'd)

# 16.4 <u>Ethernet Transport Service</u> (Cont'd)

# Telephone Companies providing Ethernet Transport Service (ETS) under this Section are indicated in the following table.

	•••				
Telephone Company	<u>Study</u> <u>Area</u> <u>Code</u>	Provides ETS without Meet Point Interface	Provides ETS with Meet Point Interface	ETS Term Discount Plan	<u>VLAN</u> <u>Service</u>
TDS Telecom Companies-Group C <sup>(1)</sup>					
Butler Telephone Company, Inc. d/b/a TDS Telecom <sup>(1)</sup>	250284	Х		Х	
Communications Corporation of Indiana d/b/a TDS Telecom <sup>(1)</sup>	320776	Х		Х	
Kearsarge Telephone Company d/b/a TDS Telecom <sup>(1)</sup>	120045	Х		Х	
MCTA, Inc. d/b/a TDS Telecom <sup>(1)</sup>	123321	Х		Х	
Merrimack County Telephone Company d/b/a TDS Telecom <sup>(1)</sup>	120047	Х		Х	
Peoples Telephone Company, Inc. d/b/a TDS Telecom <sup>(1)</sup>	250314	Х		Х	
Somerset Telephone Company d/b/a TDS Telecom <sup>(1)</sup>	100024	Х		Х	
Southwestern Telephone Company d/b/a TDS Telecom <sup>(1)</sup>	452174	Х		Х	
Williston Telephone Company d/b/a TDS Telecom <sup>(1)</sup>	240551	Х		Х	
TDS Telecom Companies-Group D <sup>(2)</sup>					
Amelia Telephone Corporation d/b/a TDS Telecom <sup>(2)</sup>	190217	Х		Х	
Arizona Telephone Company d/b/a TDS Telecom <sup>(2)</sup>	452171	Х		Х	
Delta County Tele-Comm, Inc. d/b/a TDS Telecom <sup>(2)</sup>	462184	Х		Х	

(1) TDS Telecom Companies-Group C Special Access rates for 9 issuing carriers are pooled and listed under "TDS Telecom Companies-Group C" in Section 17.

(2) TDS Telecom Companies-Group D Special Access rates for 12 issuing carriers are pooled and listed under "TDS Telecom Companies-Group D" in Section 17

Transmittal No. 190

(N)

# 16. <u>Public Packet Data Network</u> (Cont'd)

# 16.4 <u>Ethernet Transport Service</u> (Cont'd)

Telephone Companies providing Ethernet Transport Service (ETS) under this Section are indicated in the following table.

indicated in the following tues	-					-
Telephone Company	<u>Study</u> <u>Area</u> <u>Code</u>	Provides <u>ETS</u> without <u>Meet</u> Point Interface	Provides ETS with Meet Point Interface	ETS Term Discount Plan	<u>VLAN</u> <u>Service</u>	
TDS Telecom Companies-Group D (Cont'd) <sup>(1)</sup>						
Leslie County Telephone Company d/b/a TDS Telecom <sup>(1)</sup>	260411	X		X		
Midway Telephone Company, LLC d/b/a TDS Telecom <sup>(1)</sup>	330909	Х		Х		_
Riverside Telecom, LLC, LLC d/b/a TDS Telecom <sup>(1)</sup>	330943	X		X		_
Tipton Telephone Company, Inc. d/b/a TDS Telecom <sup>(1)</sup>	320829	X		X		
Tri-County Telephone Company, Inc. d/b/a TDS Telecom <sup>(1)</sup>	320830	X		X		
Union Telephone Company d/b/a TDS Telecom <sup>(1)</sup>	120049	X		X		
Virginia Telephone Company d/b/a TDS Telecom <sup>(1)</sup>	190253	X		X		
Waunakee Telephone Company, LLC d/b/a TDS Telecom <sup>(1)</sup>	330968	X		X		
Wilton Telephone Company, Inc. d/b/a TDS Telecom <sup>(1)</sup>	120050	X		X		
						(D)
						-
Etex Telephone Cooperative, Inc.	442070	X		X		

(1) TDS Telecom Companies-Group D Special Access rates for 12 issuing carriers are pooled and listed under "TDS Telecom Companies-Group D" in Section 17.

# 16. <u>Public Packet Data Network</u> (Cont'd)

16.4 <u>Ethernet Transport Service</u> (Cont'd)

# Telephone Companies providing Ethernet Transport Service (ETS) under this Section are indicated in the following table.

Telephone CompanyStudy Area CodeProvides ETS without Meet Point InterfaceProvides ETS with Meet Discour Discour PlanHancock Rural Telephone Corporation d/b/a NineStar Connect320775XXPiedmont Rural Telephone Cooperative, Inc.240538XXStar Telephone Membership Corp.230502XXTotah Communications, Inc.432030XXTotah Communications, Inc.412030XXImage: Star Telephone Inc.Image: Star Telephone Inc.X			
NineStar Connect320773MMPiedmont Rural Telephone Cooperative, Inc.240538XXStar Telephone Membership Corp.230502XXTotah Communications, Inc.432030XX	elephone Company	Study     ETS       Area     without       Meet     Meet	LAN prvice
Star Telephone Membership Corp.     230502     X     X       Totah Communications, Inc.     432030     X     X		320775 X X	
Totah Communications, Inc.     432030     X     X	iedmont Rural Telephone Cooperativ	240538 X X	
	tar Telephone Membership Corp.	230502 X X	
		432030 X X	
Arkwest Communications, Inc. 401734 X X	rkwest Communications, Inc.	401734 X X	
Chazy & Westport Telephone Corporation     150079     X     X	hazy & Westport Telephone Corpora	150079 X X	

# 16. <u>Public Packet Data Network</u> (Cont'd)

# 16.4 <u>Ethernet Transport Service</u> (Cont'd)

Telephone Companies providing Ethernet Transport Service (ETS) under this Section are indicated in the following table.

indicated in the following tab	ole.					_
Telephone Company	<u>Study</u> <u>Area</u> <u>Code</u>	Provides ETS without <u>Meet</u> Point Interface	Provides ETS with Meet Point Interface	ETS Term Discount Plan	<u>VLAN</u> <u>Service</u>	
						(
Eastex Telephone Cooperative, Inc.	442068	Х		X		
Fremont Telcom Co. D/B/A Blackfoot Communications	472222	Х		X		
Grand River Mutual Telephone Company-IA	351888	X		X		
Grand River Mutual Telephone Company-MO	421888	X		X		
Highland Telephone Cooperative	190237	Х		X		
Industry Telephone Company	442093	Х		X		
Mark Twain Rural Telephone Company	421914	Х		X		
Mid-Plains Rural Tel. Coop., Inc.	442112	Х				
Pineland Telephone Cooperative, Inc.	220377	Х		Х		
Twin Lakes Telephone Cooperative Corp.	290579	Х		X		
Wilkes Telephone & Electric Company, Inc.	220394	Х		X		
						(D)
						(D)

#### 16. <u>Public Packet Data Network</u> (Cont'd)

16.4 <u>Ethernet Transport Service</u> (Cont'd)

Telephone Companies providing Ethernet Transport Service (ETS) under this Section are indicated in the following table.

<u>Telephone Company</u>	<u>Study</u> <u>Area</u> <u>Code</u>	Provides <u>ETS</u> without <u>Meet</u> Point Interface	Provides ETS with Meet Point Interface	ETS Term Discount Plan	<u>VLAN</u> <u>Service</u>	
						(D)
						(D)
						(D)
						(D)
						(D)
						(D)
						(D)
						(D)
						(D)
						(D)
Tri-County Telephone Company, Inc.	401726	Х		Х		

#### 16. <u>Public Packet Data Network</u> (Cont'd)

# 16.4 <u>Ethernet Transport Service</u> (Cont'd)

Telephone Companies providing Ethernet Transport Service (ETS) under this Section are indicated in the following table.

						-
Telephone Company	<u>Study</u> <u>Area</u> <u>Code</u>	Provides ETS without Meet Point Interface	Provides ETS with Meet Point Interface	ETS Term Discount Plan	<u>VLAN</u> <u>Service</u>	
TDS Telecom Companies-Group E <sup>(1)</sup>		X		X		(Ŋ)
Communication Corporation of Michigan <sup>(1)</sup>	310672	Х		X		
Deposit Telephone Company, Inc.(1)	150098	Х		Х		
Hampden Telephone Company(1)	100010	X		X		
Hartland and St. Albans Telephone Company(1)	100011	X		X		
Hornitos Telephone Co. <sup>(1)</sup>	542322	X		X		
Ludlow Telephone Company <sup>(1)</sup>	140058	Х		X		
McClellanville Telephone Company, Inc. <sup>(1)</sup>	240533	Х		Х		
New Castle Telephone Company <sup>(1)</sup>	193029	X		X		
Port Byron Telephone Company <sup>(1)</sup>	150118	X		X		
Southeast Mississippi Telephone Company, Inc. <sup>(1)</sup>	283301	X		X		
St. Stephen Telephone Company <sup>(1)</sup>	240544	X		X		
Sugar Valley Telephone Company <sup>(1)</sup>	170206	X		X		
Vernon Telephone Company, Inc. <sup>(1)</sup>	150133	X		X		
Warren Telephone Company <sup>(1)</sup>	100031	Х		X		
Winterhaven Telephone Company <sup>(1)</sup>	542323	Х		Х		

(1) TDS Telecom Companies-Group E rates for four issuing carriers are pooled and listed under "TDS Telecom Companies-Group E" in Section 17.

Transmittal No. 208

(N)

#### 16. Public Packet Data Network (Cont'd)

#### Ethernet Transport Service (Cont'd) 16.4

Telephone Companies providing Ethernet Transport Service (ETS) under this Section are indicated in the following table.

maleated in the following t						
Telephone Company	<u>Study</u> <u>Area</u> <u>Code</u>	Provides ETS without Meet Point Interface	Provides ETS with Meet Point Interface	ETS Term Discount Plan	<u>VLAN</u> <u>Service</u>	
TDS Telecom Companies-Group F <sup>(1)</sup>		X		X		(Ņ
Asotin Telephone Company (OR) <sup>(1)</sup>	532404	X		X		
Asotin Telephone Company (WA) <sup>(1)</sup>	522404	X		X		
Calhoun City Telephone Company, Inc. <sup>(1)</sup>	280448	X		X		
Chatham Telephone Company <sup>(1)</sup>	310685	X		X		
Communications Corporation of Southern Indiana <sup>(1)</sup>	320809	Х		X		
Dickeyville Telephone, LLC <sup>(1)</sup>	330875	Х		X		
EastCoast Telecom of Wisconsin, LLC <sup>(1)</sup>	330914	Х		X		
Edwards Telephone Company, Inc. (1)	150092	Х		X		
Home Telephone Company, Inc. (1)	320778	X		X		
Humphreys County Telephone Company <sup>(1)</sup>	290566	X		X		
Mid-America Telephone, Inc. (1)	432010	X		X		
Myrtle Telephone Company, Inc. <sup>(1)</sup>	287449	X		X		
Potlatch Telephone Company <sup>(1)</sup>	472230	X		X		
Shiawassee Telephone Company <sup>(1)</sup>	310726	X		X		
Tenney Telephone Company, LLC <sup>(1)</sup>	330958	Х		X		
The Farmers Telephone Company, LLC <sup>(1)</sup>	330880	Х		X		
Wolverine Telephone Company <sup>(1)</sup>	310738	Х		X		
(1) TDS Telecom Companies-Group F rates for Companies-Group F" in Section 17.	four issuing car Transmitt	riers are poole al No. 208	d and listed un	ider "TDS Tele	com	]

Issued: June 16, 2017

#### 16. <u>Public Packet Data Network</u> (Cont'd)

# 16.4 <u>Ethernet Transport Service</u> (Cont'd)

Telephone Companies providing Ethernet Transport Service (ETS) under this Section are indicated in the following table.

indicated in the following tubi						-
Telephone Company	<u>Study</u> <u>Area</u> <u>Code</u>	Provides <u>ETS</u> without <u>Meet</u> Point Interface	Provides ETS with Meet Point Interface	ETS Term Discount Plan	<u>VLAN</u> <u>Service</u>	
TDS Telecom Companies-Group G <sup>(1)</sup>		Х		X		(N)
Arcadia Telephone Company <sup>(1)</sup>	300585	Х		X		
Black Earth Telephone Company, LLC <sup>(1)</sup>	330849	X		X		
Bonduel Telephone Company, LLC <sup>(1)</sup>	330851	X		X		
Burlington, Brighton and Wheatland Telephone Company <sup>(1)</sup>	330856	Х		X		
Camden Telephone Company, Inc. <sup>(1)</sup>	320744	Х		X		
Cobbosseecontee Telephone Company <sup>(1)</sup>	100005	Х		X		
Continental Telephone Company <sup>(1)</sup>	300607	Х		X		
Grantland Telecom, LLC <sup>(1)</sup>	330930	Х		X		
Happy Valley Telephone Company <sup>(1)</sup>	542321	Х		X		
Island Telephone Company <sup>(1)</sup>	310677	Х		X		
Lewis River Telephone Company, Inc. <sup>(1)</sup>	522427	Х		X		
Lewisport Telephone Company <sup>(1)</sup>	260412	Х		X		
Little Miami Communications Corporation <sup>(1)</sup>	300613	Х		X		
Mahanoy and Mahantango Telephone Company <sup>(1)</sup>	170183	Х		X		
McDaniel Telephone Company <sup>(1)</sup>	522430	Х		Х		

(1) TDS Telecom Companies-Group G rates for four issuing carriers are pooled and listed under "TDS Telecom Companies-Group G" in Section 17.

Transmittal No. 208

(N)

# 16. <u>Public Packet Data Network</u> (Cont'd)

16.4 <u>Ethernet Transport Service</u> (Cont'd)

# Telephone Companies providing Ethernet Transport Service (ETS) under this Section are indicated in the following table.

	0.				
<u>Telephone Company</u>	<u>Study</u> <u>Area</u> <u>Code</u>	<u>Provides</u> <u>ETS</u> <u>without</u> <u>Meet</u> <u>Point</u> <u>Interface</u>	Provides <u>ETS</u> with <u>Meet</u> Point Interface	ETS Term Discount Plan	<u>VLAN</u> <u>Service</u>
TDS Telecom Companies-Group G <sup>(1)</sup> (Cont'd)		Х		Х	
Mosinee Telephone Company LLC <sup>(1)</sup>	330915	Х		Х	
Northfield Telephone Company <sup>(1)</sup>	140061	Х		Х	
Oakwood Telephone Company <sup>(1)</sup>	300645	Х		Х	
Vernon Telephone Company, Inc Oriskany Falls <sup>(1)</sup>	150114	Х		Х	
Perkinsville Telephone Company, Inc. <sup>(1)</sup>	140062	Х		X	
Salem Telephone Company <sup>(1)</sup>	260417	Х		Х	
Scandinavia Telephone Company, LLC <sup>(1)</sup>	330945	Х		Х	
Southeast Telephone Co. of Wisconsin, LLC <sup>(1)</sup>	330952	Х		Х	
The Home Telephone Company of Pittsboro, Inc. <sup>(1)</sup>	320777	Х		Х	
The Island Telephone Company <sup>(1)</sup>	100007	Х		Х	
The Merchant and Farmers Telephone Company <sup>(1)</sup>	320788	Х		Х	
The State Long Distance Telephone Company, LLC <sup>(1)</sup>	330955	Х		Х	
The West Penobscot Telephone and Telegraph Company <sup>(1)</sup>	100034	Х		Х	
Township Telephone Company, Inc. <sup>(1)</sup>	150129	Х		Х	
Winsted Telephone Company <sup>(1)</sup>	361507	Х		Х	

(1) TDS Telecom Companies-Group G rates for four issuing carriers are pooled and listed under "TDS Telecom Companies-Group G" in Section 17.

# 16. <u>Public Packet Data Network</u> (Cont'd)

16.4 <u>Ethernet Transport Service</u> (Cont'd)

Telephone Companies providing Ethernet Transport Service (ETS) under this Section are indicated in the following table.

ule.					-
<u>Study</u> <u>Area</u> <u>Code</u>	Provides ETS without Meet Point Interface	Provides ETS with Meet Point Interface	ETS Term Discount Plan	<u>VLAN</u> <u>Service</u>	
371517	X		X		
371524	X		X		
371542	X		X		
371586	Х		X		_
663800	X		X		
442159	X		X		
					(D)
					(D)
240539	X				
442135	X		X		
	Study Area Code           371517           371524           371542           371586           663800           442159           240539	Study Area CodeProvides ETS without Meet Point Interface371517X371517X371524X371542X371586X371586X663800X442159X11240539X	Study Area CodeProvides ETS without Meet Point InterfaceProvides ETS with Meet Point Interface371517X371517X371524X371542X371586X663800X442159X442159X240539X	Study Area CodeProvides ETS without Meet Point InterfaceProvides ETS with Meet Point InterfaceETS Term Discount Plan371517XX371517XX371524XX371542XX371586XX663800XX442159XX1II1II1II240539XI	Study Area CodeProvides ETS without Meet Point InterfaceProvides ETS with Meet Point InterfaceETS Term Discount Discount PlanVLAN Service371517XXX371517XXX371524XXX371542XXX371586XXX663800XXX442159XXX1111240539X11

# 16. <u>Public Packet Data Network</u> (Cont'd)

# 16.4 <u>Ethernet Transport Service</u> (Cont'd)

Telephone Companies providing Ethernet Transport Service (ETS) under this Section are indicated in the following table. (Cont'd)

Telephone Company	<u>Study</u> <u>Area</u> <u>Code</u>	Provides ETS without <u>Meet</u> Point Interface	Provides ETS with <u>Meet</u> Point Interface	ETS Term Discount Plan	<u>VLAN</u> Service
TEC Companies - Alabama					
National Telephone of Alabama, Inc.	250286	X		X	
Roanoke Tel. Co., Inc.	250317	X		X	
TEC Companies - Mississippi					
Bay Springs Telephone Company, Inc.	280446	X		X	
TEC Companies - Tennessee					
Crockett Tel. Co., Inc.	290561	X		X	
Peoples Telephone Company	290576	X		X	
West Tennessee Tel. Co., Inc.	290583	X		X	
Seneca Telephone Company	421945	X		X	
Goodman Telephone Company	421886	X		X	
Ozark Telephone Company	421866	X		X	

Transmittal No. 242

(D)

# 16. <u>Public Packet Data Network</u> (Cont'd)

16.4 <u>Ethernet Transport Service</u> (Cont'd)

Telephone Companies providing Ethernet Transport Service (ETS) under this Section are indicated in the following table. (Cont'd)

Telephone Company	<u>Study Area</u> Code	Provides <u>ETS</u> without <u>Meet</u> Point Interface	Provides ETS with <u>Meet</u> Point Interface	ETS Term Discount Plan	<u>VLAN</u> <u>Service</u>	
American Broadband – Louisiana						
Cameron Telephone Company	270425	X		X		
Elizabeth Telephone Company	270430	X		X		
American Broadband - Missouri						
KLM Telephone Company	421900	X		X		
Holway Telephone Company	421929	X		X		
ITS Telecommunications Systems, LLC	210331	X		X		(C)
						-
						-
						-
						-
						-
Foothills Rural Telephone Coop. Corp., Inc.	260406	X		X		
Union Springs Telephone Company	250322	X		X		
Community Telephone Company	442061	X		X		
Wilkes Telephone Membership Corporation	230510	X		X		

Transmittal No. 255

Issued: December 15, 2023

#### 16. <u>Public Packet Data Network</u> (Cont'd)

# 16.4 <u>Ethernet Transport Service</u>

Telephone Companies providing Ethernet Transport Service (ETS) under this Section are indicated in the following table. (Cont'd)

		ETS Term Discount Plan Options		
Telephone Company	<u>Study Area</u> <u>Code</u>	<u>ETS</u> <u>Volume</u> <u>Discount</u> <u>Plan</u>	ETS <u>Fixed Rate</u> <u>Option</u>	
TDS Telecom Companies-Group A <sup>(1)</sup>		Х	Х	
Camden Tel. and Telegraph Company, Inc. d/b/a TDS Telecom <sup>(1)</sup>	220351	Х	Х	
Mt. Vernon Telephone Company d/b/a TDS Telecom <sup>(1)</sup>	330917	Х	Х	
Oklahoma Communication Systems, LLC d/b/a TDS Telecom <sup>(1)</sup>	431984	Х	Х	
Tellico Telephone Company, Inc Tennessee d/b/a TDS Telecom <sup>(1)</sup>	290575	Х	Х	
Chesnee Telephone Company, Inc. d/b/a Chesnee Communications	240515			
Farmers Telephone Cooperative, Inc.	240520	X*		
Gearheart Communications Company, Inc. d/b/a Coalfields Telephone Company	260408			
Millington Telephone Company d/b/a Ritter Communications	290571			
Skyline Telephone Membership Corporation	230501			
Livingston Telephone Company	442107	Х		

(1) TDS Telecom Companies-Group A rates for four issuing carriers are pooled and listed under "TDS Telecom Companies-Group A" in Section 17.

\* Company offers ETS Alternative Volume Discount Plan.

# 16. <u>Public Packet Data Network</u> (Cont'd)

# 16.4 <u>Ethernet Transport Service</u> (Cont'd)

Telephone Companies providing Ethernet Transport Service (ETS) under this Section are indicated in the following table. (Cont'd)

		ETS Term Discount Plan Options		
Telephone Company	<u>Study Area</u> <u>Code</u>	<u>ETS</u> <u>Volume</u> <u>Discount</u> <u>Plan</u>	ETS <u>Fixed Rate</u> Option	
TDS Telecom Companies-Group B <sup>(1)</sup>				
Arvig Telephone Company d/b/a TDS Telecom <sup>(1)</sup>	361350	Х		
Badger Telecom, LLC d/b/a TDS Telecom <sup>(1)</sup>	330844	Х		
Blue Ridge Telephone Company d/b/a TDS Telecom <sup>(1)</sup>	220346	Х		
Bridge Water Telephone Company d/b/a TDS Telecom <sup>(1)</sup>	361362	Х		
Central State Telephone Company, LLC d/b/a TDS Telecom <sup>(1)</sup>	330859	Х		
Humphreys County Telephone Company- Concord d/b/a TDS Telecom <sup>(1)</sup>	290559	Х		
Mid-Plains Telephone Company, LLC d/b/a TDS Telecom <sup>(1)</sup>	330881	Х		
Mid-State Telephone Company d/b/a TDS Telecom <sup>(1)</sup>	361433	Х		

(1) TDS Telecom Companies-Group B Public Packet Data Network rates for 15 issuing carriers are pooled and listed under "TDS Telecom Companies-Group B" in Section 17.

Transmittal No. 255

Effective: January 1, 2024

(C) (C)

# 16. <u>Public Packet Data Network</u> (Cont'd)

# 16.4 <u>Ethernet Transport Service</u> (Cont'd)

Telephone Companies providing Ethernet Transport Service (ETS) under this Section are indicated in the following table. (Cont'd)

		ETS Term Discount Plan Options		
Telephone Company	<u>Study Area</u> <u>Code</u>	<u>ETS</u> <u>Volume</u> <u>Discount</u> <u>Plan</u>	<u>ETS</u> <u>Fixed Rate</u> <u>Option</u>	
TDS Telecom Companies-Group B <sup>(1)</sup>				
Nelson-Ball Ground Telephone Company d/b/a TDS Telecom <sup>(1)</sup>	220375	Х		
Quincy Telephone Company d/b/a TDS Telecom <sup>(1)</sup>	210338	Х		
Quincy Telephone Company d/b/a TDS Telecom <sup>(1)</sup>	220338	Х		
Stockbridge & Sherwood Telephone Company d/b/a TDS Telecom <sup>(1)</sup>	330954	Х		
Strasburg Telephone Company d/b/a TDS Telecom <sup>(1)</sup>	462207	Х		
Tellico Telephone Company, Inc. d/b/a TDS Telecom <sup>(1)</sup>	290578	Х		
UTELCO, LLC d/b/a TDS Telecom <sup>(1)</sup>	330963	Х		
Bixby Telephone Company	431969			
Ellijay Telephone Company	220360			

(1) TDS Telecom Companies-Group B Public Packet Data Network rates for 15 issuing carriers are pooled and listed under "TDS Telecom Companies-Group B" in Section 17.

Transmittal No. 244

(D) (D)

# 16. <u>Public Packet Data Network</u> (Cont'd)

# 16.4 <u>Ethernet Transport Service</u> (Cont'd)

Telephone Companies providing Ethernet Transport Service (ETS) under this Section are indicated in the following table. (Cont'd)

			Discount Plan ions	
Telephone Company	<u>Study Area</u> <u>Code</u>	<u>ETS</u> <u>Volume</u> <u>Discount</u> <u>Plan</u>	ETS <u>Fixed Rate</u> Option	
TDS Telecom Companies-Group C <sup>(1)</sup>				(1
Butler Telephone Company, Inc. d/b/a TDS Telecom <sup>(1)</sup>	250284	Х		
Communications Corporation of Indiana d/b/a TDS Telecom <sup>(1)</sup>	320776	Х		
Kearsarge Telephone Company d/b/a TDS Telecom <sup>(1)</sup>	120045	Х		
MCTA, Inc. d/b/a TDS Telecom <sup>(1)</sup>	123321	Х		
Merrimack County Telephone Company d/b/a TDS Telecom <sup>(1)</sup>	120047	Х		
Peoples Telephone Company, Inc. d/b/a TDS Telecom <sup>(1)</sup>	250314	Х		
Somerset Telephone Company d/b/a TDS Telecom <sup>(1)</sup>	100024	Х		
Southwestern Telephone Company d/b/a TDS Telecom <sup>(1)</sup>	452174	Х		
Williston Telephone Company d/b/a TDS Telecom <sup>(1)</sup>	240551	Х		
TDS Telecom Companies-Group D <sup>(2)</sup>				
Amelia Telephone Corporation d/b/a TDS Telecom <sup>(2)</sup>	190217	Х		
Arizona Telephone Company d/b/a TDS Telecom <sup>(2)</sup>	452171	Х		
Delta County Tele-Comm, Inc. d/b/a TDS Telecom <sup>(2)</sup>	462184	Х		

(1) TDS Telecom Companies-Group C Public Packet Data Network rates for 9 issuing carriers are pooled and listed under "TDS Telecom Companies-Group C" in Section 17.

(2) TDS Telecom Companies-Group D Public Packet Data Network rates for 12 issuing carriers are pooled and listed under "TDS Telecom Companies-Group D" in Section 17. (N)

# 16. <u>Public Packet Data Network</u> (Cont'd)

# 16.4 <u>Ethernet Transport Service</u> (Cont'd)

Telephone Companies providing Ethernet Transport Service (ETS) under this Section are indicated in the following table. (Cont'd)

		ETS Term D Opt	
Telephone Company	<u>Study Area</u> <u>Code</u>	<u>ETS</u> <u>Volume</u> <u>Discount</u> <u>Plan</u>	ETS <u>Fixed Rate</u> Option
TDS Telecom Companies-Group D (Cont'd) <sup>(1)</sup>			
Leslie County Telephone Company d/b/a TDS Telecom <sup>(1)</sup>	260411	Х	
Midway Telephone Company, LLC d/b/a TDS Telecom <sup>(1)</sup>	330909	Х	
Riverside Telecom, LLC, LLC d/b/a TDS Telecom <sup>(1)</sup>	330943	Х	
Tipton Telephone Company, Inc. d/b/a TDS Telecom <sup>(1)</sup>	320829	Х	
Tri-County Telephone Company, Inc. d/b/a TDS Telecom <sup>(1)</sup>	320830	Х	
Union Telephone Company d/b/a TDS Telecom <sup>(1)</sup>	120049	Х	
Virginia Telephone Company d/b/a TDS Telecom <sup>(1)</sup>	190253	Х	
Waunakee Telephone Company, LLC d/b/a TDS Telecom <sup>(1)</sup>	330968	Х	
Wilton Telephone Company, Inc. d/b/a TDS Telecom <sup>(1)</sup>	120050	Х	
Etex Telephone Cooperative, Inc.	442070	Х	

(D)

(1) TDS Telecom Companies-Group D Public Packet Data Network rates for 12 issuing carriers are pooled and listed under "TDS Telecom Companies-Group D" in Section 17.

# 16. <u>Public Packet Data Network</u> (Cont'd)

# 16.4 <u>Ethernet Transport Service</u> (Cont'd)

Telephone Companies providing Ethernet Transport Service (ETS) under this Section are indicated in the following table. (Cont'd)

		ETS Term D Opt	Discount Plan ions	
Telephone Company	Study Area Code	<u>ETS</u> <u>Volume</u> <u>Discount</u> <u>Plan</u>	ETS Fixed Rate Option	
Hancock Rural Telephone Corporation d/b/a NineStar Connect	320775	Х		
Piedmont Rural Telephone Cooperative, Inc.	240538	Х		(D)
Star Telephone Membership Corp.	230502	X		
Totah Communications, Inc.	432030	X		
Totah Communications, Inc.	412030	X		
		X		
Arkwest Communications, Inc.	401734	<u> </u>		
Chazy & Westport Telephone Corporation	150079	Х		

# 16. <u>Public Packet Data Network</u> (Cont'd)

# 16.4 <u>Ethernet Transport Service</u> (Cont'd)

Telephone Companies providing Ethernet Transport Service (ETS) under this Section are indicated in the following table. (Cont'd)

			Discount Plan ions	
Telephone Company	<u>Study Area</u> <u>Code</u>	<u>ETS</u> <u>Volume</u> <u>Discount</u> <u>Plan</u>	ETS Fixed Rate Option	
Eastex Telephone Cooperative, Inc.	442068	Х		
Grand River Mutual Telephone Company-IA	351888	Х		
Grand River Mutual Telephone Company-MO	421888	Х		
Highland Telephone Cooperative	190237	Х		
Industry Telephone Company	442093	Х		
Mark Twain Rural Telephone Company	421914	Х		
Mid-Plains Rural Tel. Coop., Inc.	442112			
Pineland Telephone Cooperative, Inc.	220377	Х		
Twin Lakes Telephone Cooperative Corp.	290579	X*		
Wilkes Telephone & Electric Company, Inc.	220394	Х		

\*Company offers ETS Alternative Volume Discount Plan.

#### 16. <u>Public Packet Data Network</u> (Cont'd)

# 16.4 <u>Ethernet Transport Service</u> (Cont'd)

Telephone Companies providing Ethernet Transport Service (ETS) under this Section are indicated in the following table. (Cont'd)

		<u>Opt</u>	Discount Plan ions
Telephone Company	Study Area Code	<u>ETS</u> <u>Volume</u> <u>Discount</u> <u>Plan</u>	<u>ETS</u> <u>Fixed Rate</u> <u>Option</u>
Tri-County Telephone Company, Inc.	401726	Х	

# 16. <u>Public Packet Data Network</u> (Cont'd)

#### 16.4 <u>Ethernet Transport Service</u> (Cont'd)

# Telephone Companies providing Ethernet Transport Service (ETS) under this Section are indicated in the following table. (Cont'd)

			Discount Plan ions	
Telephone Company	Study Area Code	<u>ETS</u> <u>Volume</u> <u>Discount</u> <u>Plan</u>	<u>ETS</u> <u>Fixed Rate</u> <u>Option</u>	
TDS Telecom Companies-Group E <sup>(1)</sup>		Х		(N)
Communication Corporation of Michigan <sup>(1)</sup>	310672	Х		
Deposit Telephone Company, Inc. <sup>(1)</sup>	150098	Х		
Hampden Telephone Company <sup>(1)</sup>	100010	Х		
Hartland and St. Albans Telephone Company <sup>(1)</sup>	100011	Х		
Hornitos Telephone Co. <sup>(1)</sup>	542322	Х		
Ludlow Telephone Company <sup>(1)</sup>	140058	Х		
McClellanville Telephone Company, Inc. <sup>(1)</sup>	240533	Х		
New Castle Telephone Company <sup>(1)</sup>	193029	Х		
Port Byron Telephone Company <sup>(1)</sup>	150118	Х		
Southeast Mississippi Telephone Company, Inc. <sup>(1)</sup>	283301	Х		
St. Stephen Telephone Company <sup>(1)</sup>	240544	Х		
Sugar Valley Telephone Company <sup>(1)</sup>	170206	Х		
Vernon Telephone Company, Inc. <sup>(1)</sup>	150133	Х		
Warren Telephone Company <sup>(1)</sup>	100031	Х		
Winterhaven Telephone Company <sup>(1)</sup>	542323	Х		

(1) TDS Telecom Companies-Group E rates for four issuing carriers are pooled and listed under "TDS Telecom Companies-Group E" in Section 17.

(N)

# 16. <u>Public Packet Data Network</u> (Cont'd)

#### 16.4 <u>Ethernet Transport Service</u> (Cont'd)

Telephone Companies providing Ethernet Transport Service (ETS) under this Section are indicated in the following table. (Cont'd)

			Discount Plan ions	
Telephone Company	Study Area Code	<u>ETS</u> <u>Volume</u> <u>Discount</u> <u>Plan</u>	ETS Fixed Rate Option	
TDS Telecom Companies-Group F <sup>(1)</sup>		X		(N)
Asotin Telephone Company (OR) <sup>(1)</sup>	532404	Х		
Asotin Telephone Company (WA) <sup>(1)</sup>	522404	Х		
Calhoun City Telephone Company, Inc. <sup>(1)</sup>	280448	Х		
Chatham Telephone Company <sup>(1)</sup>	310685	X		
Communications Corporation of Southern Indiana <sup>(1)</sup>	320809	X		
Dickeyville Telephone, LLC <sup>(1)</sup>	330875	Х		
EastCoast Telecom of Wisconsin, LLC <sup>(1)</sup>	330914	Х		
Edwards Telephone Company, Inc. <sup>(1)</sup>	150092	Х		
Home Telephone Company, Inc. <sup>(1)</sup>	320778	Х		
Humphreys County Telephone Company <sup>(1)</sup>	290566	Х		
Mid-America Telephone, Inc. <sup>(1)</sup>	432010	Х		
Myrtle Telephone Company, Inc. <sup>(1)</sup>	287449	Х		
Potlatch Telephone Company <sup>(1)</sup>	472230	Х		
Shiawassee Telephone Company <sup>(1)</sup>	310726	Х		
Tenney Telephone Company, LLC <sup>(1)</sup>	330958	Х		
The Farmers Telephone Company, LLC <sup>(1)</sup>	330880	Х		
Wolverine Telephone Company <sup>(1)</sup>	310738	Х		

(1) TDS Telecom Companies-Group F rates for four issuing carriers are pooled and listed under "TDS Telecom Companies-Group F" in Section 17.

(N)

# 16. <u>Public Packet Data Network</u> (Cont'd)

# 16.4 <u>Ethernet Transport Service</u> (Cont'd)

Telephone Companies providing Ethernet Transport Service (ETS) under this Section are indicated in the following table. (Cont'd)

			Discount Plan ions	
Telephone Company	<u>Study Area</u> <u>Code</u>	<u>ETS</u> <u>Volume</u> <u>Discount</u> <u>Plan</u>	<u>ETS</u> <u>Fixed Rate</u> <u>Option</u>	
TDS Telecom Companies-Group G <sup>(1)</sup>		Х		(N)
Arcadia Telephone Company <sup>(1)</sup>	300585	Х		
Black Earth Telephone Company, LLC <sup>(1)</sup>	330849	Х		
Bonduel Telephone Company, LLC <sup>(1)</sup>	330851	Х		
Burlington, Brighton and Wheatland Telephone Company <sup>(1)</sup>	330856	Х		
Camden Telephone Company, Inc. <sup>(1)</sup>	320744	Х		
Cobbosseecontee Telephone Company <sup>(1)</sup>	100005	Х		
Continental Telephone Company <sup>(1)</sup>	300607	Х		
Grantland Telecom, LLC <sup>(1)</sup>	330930	Х		
Happy Valley Telephone Company <sup>(1)</sup>	542321	Х		
Island Telephone Company <sup>(1)</sup>	310677	Х		
Lewis River Telephone Company, Inc. <sup>(1)</sup>	522427	Х		
Lewisport Telephone Company <sup>(1)</sup>	260412	Х		
Little Miami Communications Corporation <sup>(1)</sup>	300613	Х		
Mahanoy and Mahantango Telephone Company <sup>(1)</sup>	170183	Х		
McDaniel Telephone Company <sup>(1)</sup>	522430	Х		

(1) TDS Telecom Companies-Group G rates for four issuing carriers are pooled and listed under "TDS Telecom Companies-Group G" in Section 17.

(Ń)

#### 16. <u>Public Packet Data Network</u> (Cont'd)

# 16.4 <u>Ethernet Transport Service</u> (Cont'd)

Telephone Companies providing Ethernet Transport Service (ETS) under this Section are indicated in the following table. (Cont'd)

		ETS Term Discount Plan Options		
Telephone Company	<u>Study Area</u> <u>Code</u>	<u>ETS</u> <u>Volume</u> <u>Discount</u> <u>Plan</u>	ETS Fixed Rate Option	
TDS Telecom Companies-Group G <sup>(1)</sup> (Cont'd)		Х		
Mosinee Telephone Company LLC <sup>(1)</sup>	330915	Х		
Northfield Telephone Company <sup>(1)</sup>	140061	Х		
Oakwood Telephone Company <sup>(1)</sup>	300645	Х		
Vernon Telephone Company, Inc Oriskany Falls <sup>(1)</sup>	150114	Х		
Perkinsville Telephone Company, Inc. <sup>(1)</sup>	140062	Х		
Salem Telephone Company <sup>(1)</sup>	260417	Х		
Scandinavia Telephone Company, LLC <sup>(1)</sup>	330945	Х		
Southeast Telephone Co. of Wisconsin, LLC <sup>(1)</sup>	330952	Х		
The Home Telephone Company of Pittsboro, Inc. <sup>(1)</sup>	320777	Х		
The Island Telephone Company <sup>(1)</sup>	100007	Х		
The Merchant and Farmers Telephone Company <sup>(1)</sup>	320788	Х		
The State Long Distance Telephone Company, LLC <sup>(1)</sup>	330955	Х		
The West Penobscot Telephone and Telegraph Company <sup>(1)</sup>	100034	Х		
Township Telephone Company, Inc. <sup>(1)</sup>	150129	Х		
Winsted Telephone Company <sup>(1)</sup>	361507	Х		

(1) TDS Telecom Companies-Group G rates for four issuing carriers are pooled and listed under "TDS Telecom Companies-Group G" in Section 17.

Transmittal No. 214

(T)

#### 16. <u>Public Packet Data Network</u> (Cont'd)

# 16.4 <u>Ethernet Transport Service</u> (Cont'd)

Telephone Companies providing Ethernet Transport Service (ETS) under this Section are indicated in the following table. (Cont'd)

		ETS Term Discount Plan Options	
<u>Telephone Company</u>	Study Area Code	<u>ETS</u> <u>Volume</u> <u>Discount</u> <u>Plan</u>	<u>ETS</u> <u>Fixed Rate</u> <u>Option</u>
American Broadband Nebraska		Х	
Arlington Telephone Company	371517	Х	
The Blair Telephone Company	371524	Х	
Eastern Nebraska Telephone Company	371542	Х	
Rock County Telephone Company	371586	Х	
TeleGuam Holdings, LLC	663800	X*	
Valley Telephone Cooperative, Inc.	442159	Х	
PBT Telecom, Inc.	240539		
Southwest Texas Telephone Company	442135	Х	

\*Company offers ETS Alternative Volume Discount Plan

Transmittal No. 244

(D) (D)

# 16. <u>Public Packet Data Network</u> (Cont'd)

16.4 <u>Ethernet Transport Service</u> (Cont'd)

Telephone Companies providing Ethernet Transport Service (ETS) under this Section are indicated in the following table. (Cont'd)

		ETS Term Discount Plan Options	
Telephone Company	Study Area Code	<u>ETS</u> <u>Volume</u> <u>Discount</u> <u>Plan</u>	<u>ETS</u> <u>Fixed Rate</u> <u>Option</u>
TEC Companies - Alabama			
National Telephone of Alabama, Inc.	250286	Х	
Roanoke Tel. Co., Inc.	250317	Х	
TEC Companies - Mississippi			
Bay Springs Telephone Company, Inc.	280446	Х	
TEC Companies - Tennessee			
Crockett Tel. Co., Inc.	290561	Х	
Peoples Telephone Company	290576	Х	
West Tennessee Tel. Co., Inc.	290583	Х	
Seneca Telephone Company	421945	Х	
Goodman Telephone Company	421886	Х	
Ozark Telephone Company	421866	Х	

(D)

Transmittal No. 242

Effective: April 1, 2022

# 16. <u>Public Packet Data Network</u> (Cont'd)

16.4 <u>Ethernet Transport Service</u> (Cont'd)

Telephone Companies providing Ethernet Transport Service (ETS) under this Section are indicated in the following table. (Cont'd)

		ETS Term Discount Plan Options	
Telephone Company	<u>Study Area</u> <u>Code</u>	<u>ETS</u> <u>Volume</u> <u>Discount</u> <u>Plan</u>	<u>ETS</u> <u>Fixed Rate</u> <u>Option</u>
American Broadband – Louisiana			
Cameron Telephone Company	270425	Х	
Elizabeth Telephone Company	270430	Х	
American Broadband - Missouri			
KLM Telephone Company	421900	Х	
Holway Telephone Company	421929	Х	
ITS Telecommunications Systems, LLC	210331	Х	
Foothills Rural Telephone Coop. Corp., Inc.	260406	Х	
Union Springs Telephone Company	250322	Х	
Community Telephone Company	442061	Х	
Wilkes Telephone Membership Corporation	230510	Х	

(C)

# 16. <u>Public Packet Data Network</u> (Cont'd)

16.4 <u>Ethernet Transport Service</u> (Cont'd)

# 16.4.1 General

Ethernet Transport Service (ETS) is a high speed data transport service that provides end-to-end transmission using Ethernet packet technology at transport speeds ranging from 2 Mbps to 100 Gbps, where available. Capacities offered by issuing carriers may include one or more of these capacities as indicated in the offerings listed in each issuing carrier's company-specific rate section. ETS is ideal for transport of broadband multimedia traffic (i.e., voice, data and video) using variable length Ethernet packets with the ability to interconnect multiple locations using the Telephone Company's ETS network. Ethernet packets generated by Ethernet-compatible customer premises equipment (CPE) are transmitted using available capacity on shared transmission paths through the Telephone Company's ETS network to a pre-specified destination. The ETS customer may use ETS to: (1) interconnect customer designated premises (CDPs) served by the Telephone Company's ETS network, (2) interconnect with its local area network (LAN) to the Telephone Company's ETS network and/or (3) interconnect its CDPs to an Ethernet network located outside of the Telephone Company's serving territory.

# 16.4.2 <u>Service Description</u>

ETS is provided using a combination of ETS Channel Terminations (ETS CTs), ETS Ports, ETS Ethernet Virtual Connections (ETS EVCs), and ETS Extended Ethernet Virtual Connections (ETS E-EVCs) and ETS Interconnected Ethernet Virtual Connections (ETS I-EVCs). As described below, ETS may be used in conjunction with Special Access High Capacity DS3 and Synchronous Optical Channel Service OC3 and OC12 Services as specified in Section 7, preceding, and with DSL Access Services as specified in Section 8, preceding. An ETS Port is required to provide the interface in to the Telephone Company's ETS network. ETS EVCs establish a shared transmission path between any two ETS Ports on the Telephone Company's ETS network. ETS E-EVCs may be ordered to connect the Telephone Company's ETS network to an adjacent telephone company's Ethernet network.

Transmittal No. 227

Issued: October 17, 2019

Effective: November 1, 2019

#### 16. <u>Public Packet Data Network</u> (Cont'd)

16.4 <u>Ethernet Transport Service</u> (Cont'd)

#### 16.4.2 <u>Service Description</u> (Cont'd)

The transmission quality of ETS is not guaranteed and is offered to ETS customers at a best effort level. The Telephone Company will attempt to deliver all Ethernet packets received; however, network congestion may result in a loss of Ethernet packets. Transmission speeds using copper facilities may be affected by distance from the Telephone Company central office and other technical limitations in the Telephone Company's copper network and are also not guaranteed.

Service is provided, where available, between CDPs and designated Telephone Company Serving Wire Centers (SWCs). ETS will be furnished where suitable facilities exist as determined by the Telephone Company. The Telephone Company will identify its ETS-equipped Serving Wire Centers (SWCs) in the NATIONAL EXCHANGE CARRIER ASSOCIATION, INC.Tariff F.C.C. No. 4.

Rates and charges for ETS are specified in Section 17, following. The application of rates and charges for ETS is described later in this section.

# 16.4.3 Obligation of the Customer

In addition to the regulations described in other sections of this tariff, the following provisions apply to ETS:

- (A) The ETS customer is responsible for providing the Telephone Company with the necessary information to provision ETS as specified in Section 5.2 Ordering Requirements, preceding.
- (B) The ETS customer is responsible for providing and maintaining all required customer premises equipment (CPE), which is compatible with ETS and complies with the standards specified in Technical Reference IEEE Standard 802.3, Part 3.

(N)

(Ņ)

Transmittal No. 129

Issued: June 15, 2007

(T)

# ACCESS SERVICE

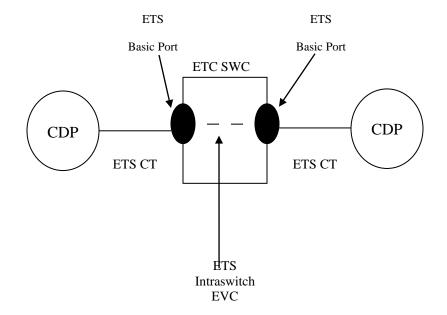
# 16. <u>Public Packet Data Network</u> (Cont'd)

#### 16.4 <u>Ethernet Transport Service</u> (Cont'd)

#### 16.4.4 Rate Regulations

This section contains the regulations governing the rates and charges that apply for ETS. Regulations govern in the rates and charges for Special Access and DSL Access Services provided under this tariff used in conjunction with ETS are as specified in Sections 7 and 8, preceding. The following diagrams depict generic views of the elements of ETS. In the first figure, the ETS customer's CDPs are served by a single ETS SWC.ETS EVCs ordered between two ETS Ports in the same SWC are classified as ETS Intraswitch EVCs. The ETS customer orders the applicable ETS elements from the Telephone Company pursuant to the provisions specified in this section.





Transmittal No. 159

Effective: October 1, 2011

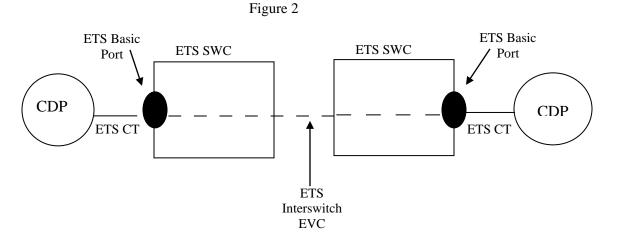
(Ņ)

# ACCESS SERVICE

# 16. <u>Public Packet Data Network</u> (Cont'd)

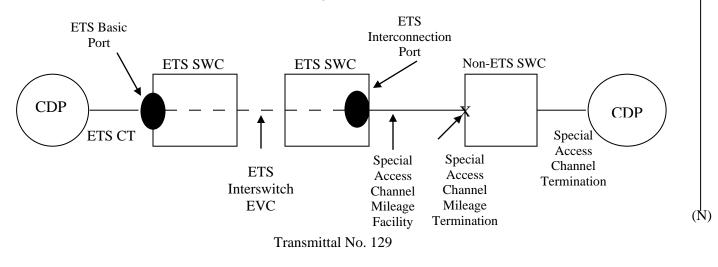
- 16.4 Ethernet Transport Service (Cont'd)
  - 16.4.4 Rate Regulations (Cont'd)

In the second figure, the ETS customer's CDPs are served by different ETS SWCs. ETS EVCs ordered between two ETS Ports in different SWCs are classified as ETS Interswitch EVCs. The ETS customer orders the applicable ETS elements from the Telephone Company pursuant to the provisions specified in this section.



In the third figure, one of the ETS customer's CDPs is served by a non-ETS SWC. The ETS customer orders the applicable ETS elements from the Telephone Company pursuant to the provisions specified in this section and the applicable Special Access facilities pursuant to the provisions specified in Section 7, preceding.





Issued: June 15, 2007

Effective: June 30, 2007

(Ņ)

# ACCESS SERVICE

#### 16. <u>Public Packet Data Network</u> (Cont'd)

16.4 <u>Ethernet Transport Service</u> (Cont'd)

16.4.4 <u>Rate Regulations</u> (Cont'd)

In the fourth figure, a multipoint configuration is depicted where the customer chose to order Special Access Service to an ETS SWC. The ETS customer orders the applicable ETS elements from the Telephone Company pursuant to the provisions specified in this section and the applicable Special Access facilities pursuant to the provisions specified in Section 7, preceding.

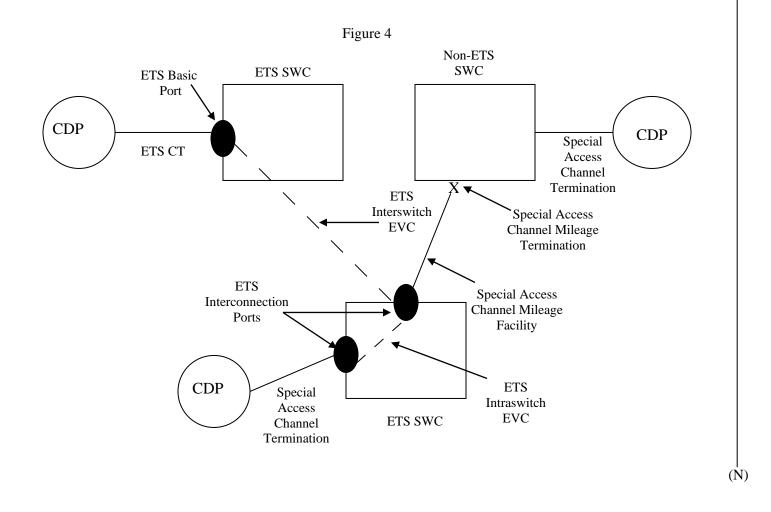
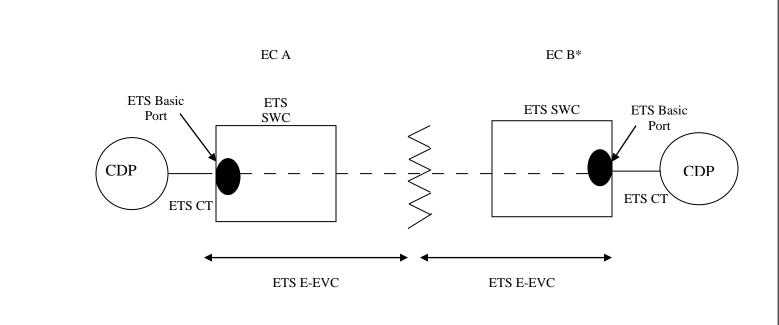


Figure 5

#### 16. <u>Public Packet Data Network</u> (Cont'd)

- 16.4 <u>Ethernet Transport Service</u> (Cont'd)
  - 16.4.4 <u>Rate Regulations</u> (Cont'd)

In the fifth figure, one of the ETS customer's CDPs is served by an adjacent telephone company's Ethernet network. The ETS customer orders the applicable ETS elements from the Telephone Company pursuant to the provisions specified in this section. In addition the ETS customer will order the applicable Ethernet service elements from the adjacent telephone company. The application of rates by the adjacent telephone company will be based on the access tariff of the adjacent company.



\* The application of charges for EC B will depend on its access tariff.

Transmittal No. 129

(Ņ)

(Ņ)

(N)

# ACCESS SERVICE

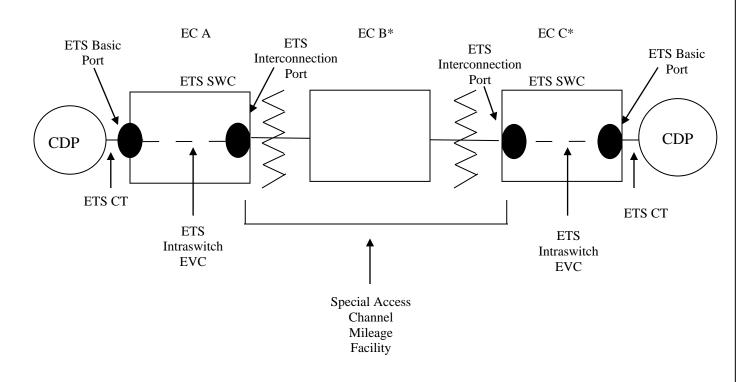
#### 16. <u>Public Packet Data Network</u> (Cont'd)

#### 16.4 <u>Ethernet Transport Service</u> (Cont'd)

16.4.4 Rate Regulations (Cont'd)

In the sixth figure, one of the ETS customer's CDPs is served by a non-adjacent telephone company's Ethernet network. The ETS customer orders the applicable ETS elements from the Telephone Company pursuant to the provisions specified in this section and applicable Special Access facilities pursuant to the provisions specified in Section 7, preceding. In addition, the ETS customer will order the applicable special access service and Ethernet service elements from the interconnecting telephone companies.

Figure 6



\* The application of charges for EC B and C will depend on their respective access tariffs.

(C)

# ACCESS SERVICE

#### 16. <u>Public Packet Data Network</u> (Cont'd)

16.4 <u>Ethernet Transport Service</u> (Cont'd)

16.4.4 <u>Rate Regulations</u> (Cont'd)

The various ETS Service Elements are described below:

- (A) <u>Rate Categories</u>
  - (1) <u>ETS Channel Terminations (CTs)</u>

An ETS CT provides the transport facility between the customer's designated premises and an ETS Basic Port at the Telephone Company's ETS SWC.

ETS CTs are available at bandwidth speeds ranging from 2 Mbps to 100 Gbps, where available. The ETS customer orders the type of ETS CT it needs based on its bandwidth requirements. Bandwidth speeds of 50 Mbps and above require use of a fiber loop facility, where such fiber facilities exist. ETS CTs are available only from suitably equipped ETS SWCs for connection to ETS Basic Ports.

A Special Access High Capacity DS3 or Synchronous Optical Channel Service OC3 or OC12 Channel Termination may also be used to connect a CDP to the Telephone Company's ETS SWC for connection to an ETS Interconnection Port. The provisions for Special Access Channel Terminations are specified in Section 7, preceding.

Monthly and nonrecurring charges apply for each ETS CT ordered. The monthly rate is based upon the bandwidth capacity ordered and whether the CDP is located within 300 feet of the ETS SWC or more than 300 feet from the ETS SWC. Rates and charges are specified in Section 17, following.

Transmittal No. 227

Issued: October 17, 2019

Effective: November 1, 2019

- 16. <u>Public Packet Data Network</u> (Cont'd)
  - 16.4 <u>Ethernet Transport Service</u> (Cont'd)

16.4.4 <u>Rate Regulations</u> (Cont'd)

- (A) <u>Rate Categories</u> (Cont'd)
  - (2) ETS Ports

ETS Ports provide the interface at the Telephone Company's ETS SWC for data traffic to and from the customer premises equipment as well as for connecting the Telephone Company's ETS network with the Ethernet network of another telephone company. An ETS Port receives Ethernet packets from the ETS customer's Ethernet-compatible CPE, validates the addressing parameters contained in the packet headers, and transmits the packets into the ETS network. The ETS Port also receives Ethernet packets from the Telephone Company's ETS network or from an Ethernet network located outside of the Telephone Company's serving territory, validates the addressing parameters contained in the packet headers, and transmits the packets to the pre-designated CDP.

There are two types of ETS Ports available, i.e., ETS Basic Ports and ETS Interconnection Ports.

(N)

(Ņ)

(C)

# ACCESS SERVICE

- 16. <u>Public Packet Data Network</u> (Cont'd)
  - 16.4 <u>Ethernet Transport Service</u> (Cont'd)

16.4.4 Rate Regulations (Cont'd)

- (A) <u>Rate Categories</u> (Cont'd)
  - (2) <u>ETS Ports</u> (Cont'd)
    - (a) ETS Basic Ports provide the interface to the Telephone Company's ETS network and do not include the required transport facility between the CDP and the Telephone Company's ETS SWC.

ETS Basic Ports are available with bandwidth speeds ranging from 2 Mbps to 100 Gbps, where available. Required transport to the ETS Basic Port is provided using an ETS CT as described above. Each ETS Basic Port must be associated with a minimum of one ETS EVC, one ETS E-EVC, one ETS I-EVC or one optional DSL Access Service Connection function. An ETS Basic Port may be associated with more than one ETS EVC or ETS E-EVC or ETS I-EVC. The bandwidth speed of an ETS Basic Port must be equal to or greater than the bandwidth speed of the associated ETS CT. The bandwidth speed of an optional DSL Access Service Connection function must be equal to the band width speed of the associated ETS Basic Port.

(b) ETS Interconnection Ports also provide the interface to the Telephone Company's ETS network and do not include the required transport facility between the CDP and the Telephone Company's ETS SWC. Used in conjunction with Special Access DS3, OC3 and/or OC12 Services, ETS Interconnection Ports permit the ETS customer to: 1) connect a CDP served by an ETS or non-ETS SWC to the Telephone Company's ETS network or 2) interconnect the Telephone Company's ETS network to an Ethernet network located in the serving territory of a non-adjacent telephone company.

#### 16. <u>Public Packet Data Network</u> (Cont'd)

- 16.4 <u>Ethernet Transport Service</u> (Cont'd)
  - 16.4.4 <u>Rate Regulations</u> (Cont'd)
    - (A) <u>Rate Categories</u> (Cont'd)
      - (2) <u>ETS Ports</u> (Cont'd)

ETS Interconnection Ports are available at bandwidth speeds of 44.736 Mbps (DS3), 155.52 Mbps (OC3) and 622.08 Mbps (OC12).

Required transport to the ETS Interconnection Port is provided using Special Access DS3, OC3 and/or OC12 Service facilities as described in Section 7, preceding. Each ETS Interconnection Port must be associated with a minimum of one ETS EVC, one ETS E-EVC, one ETS I-EVC, or one optional DSL Access Service Connection function. An ETS Interconnection Port may be associated with more than one ETS EVC, ETS E-EVC or ETS I-EVC. The bandwidth speed of an ETS Interconnection Port must be equal to the bandwidth speed of the associated Special Access Service Channel Termination. The bandwidth speed of an optional DSL Access Service Connection function must be equal to the bandwidth speed of the associated ETS Interconnection Port.

Monthly and nonrecurring charges apply for each ETS Port ordered. The monthly recurring charge is determined by the capacity and type of ETS Port ordered. Rates and charges are specified in Section 17, following.

- 16. <u>Public Packet Data Network</u> (Cont'd)
  - 16.4 <u>Ethernet Transport Service</u> (Cont'd)

16.4.4 <u>Rate Regulations</u> (Cont'd)

- (A) <u>Rate Categories</u> (Cont'd)
  - (3) <u>ETS Ethernet Virtual Connections (ETS EVCs)</u>

ETS EVCs are logical associations established by the Telephone Company across a shared transmission path that allow the ETS customer to transmit packets between any two ETS Ports located on the Telephone Company's ETS network. ETS EVCs are available in bandwidth amounts ranging from 2 Mbps to 100 Gbps, where available. The Telephone Company will establish ETS EVCs based upon the bandwidth capacity specified by the ETS customer on its Access Order. When ETS EVCs are ordered between two ETS Ports in the same SWC, the ETS customer will be charged the ETS Intraswitch EVC rate. When ETS EVCs are ordered between ETS Ports that are in different SWCs within the Telephone Company's serving territory, the ETS customer will be billed the ETS Interswitch EVC rate.

(C)

- 16. <u>Public Packet Data Network</u> (Cont'd)
  - 16.4 <u>Ethernet Transport Service</u> (Cont'd)
    - 16.4.4 <u>Rate Regulations</u> (Cont'd)
      - (A) <u>Rate Categories</u> (Cont'd)
        - (3) <u>ETS Ethernet Virtual Connections (ETS EVCs)</u> (Cont'd)

An ETS customer may choose to order one or more Class of Service (CoS) levels on an existing ETS EVC or when ordering a new ETS EVC.

A CoS level provides priority routing of the ETS customer's traffic through the Telephone Company's network. When the customer orders a CoS level, the Telephone Company will configure its network equipment to recognize and transmit customer traffic according to the user priority value(s) populated by the ETS customer's CPE.

A CoS level is available for use only on an ETS customer's ETS Intraswitch or Interswitch EVC when provided between two ETS Basic Ports located within the Telephone Company's serving territory. The CoS levels available for use with ETS are as described below:

- Real Time Class of Service/Quality of Service (RT CoS/QoS) supports applications that require minimal delay and low latency to facilitate steady data flow of user information through the ETS network. Examples of applications requiring a RT CoS/QoS level may include voice, high quality video, and circuit emulation for higher speed special access services. When ordered by the ETS customer, the Telephone Company's network will transport the customer's traffic across its network to meet the frame delay, inter frame delay variation and frame loss ratio parameters specified in the following Technical References:
  - IEEE Standard 802.1D-2004, Sections 7, 9, 17 and Annex G provided the customer's CPE populates the user priority value field with a value of 6 and
  - Implementation Agreement MEF 23.1, January 2012, Table 7, Label H, Regional Performance Tier.

(Ń)

(N)

Transmittal No. 178

Issued: March 17, 2014

- 16. <u>Public Packet Data Network</u> (Cont'd)
  - 16.4 <u>Ethernet Transport Service</u> (Cont'd)
    - 16.4.4 <u>Rate Regulations</u> (Cont'd)
      - (A) <u>Rate Categories</u> (Cont'd)
        - (3) <u>ETS Ethernet Virtual Connections (ETS EVCs)</u> (Cont'd)

When the ETS customer's CPE populates its packets with a user priority value of 6, the Telephone Company will provide the highest level of priority routing through its network of those packets up to the RT CoS/QoS level bandwidth capacity ordered before routing any of the ETS customer's other packets received with a user priority value of less than 6.

When one or more of the RT CoS/QoS performance criteria specified in the Technical References listed above is not met, the customer reports the performance failure to the Telephone Company and the performance failure does not result in a service interruption of the customer's ETS, the following provisions will apply in lieu of the credit allowance provisions for service interruptions specified in Section 2.4.4, preceding.

- No credit will be applied for the performance failure when the Telephone Company restores the customer's service to the required RT CoS/QoS performance criteria levels within four hours after receipt of the trouble report from the customer or when the Telephone Company determines during its trouble investigation that the customer's equipment caused the performance failure.
- When the Telephone Company fails to restore the customer's service to the required RT CoS/QoS performance criteria levels within four hours after receipt of the trouble report and the trouble is found to be in the Telephone Company's network, the Telephone Company will provide the customer with a service credit equal to 144/1440 of the undiscounted monthly charges for the impacted ETS EVC(s) and associated RT CoS/QoS level(s) for the initial four hour period and for each subsequent fractional four hour period until the performance failure is resolved. The total service credits due under this provision during a single billing month may not exceed the total undiscounted monthly charges for the impacted ETS EVC(s) and associated RT CoS/QoS level(s).

Transmittal No. 178

(Ň)

(N)

- 16. <u>Public Packet Data Network</u> (Cont'd)
  - 16.4 <u>Ethernet Transport Service</u> (Cont'd)
    - 16.4.4 <u>Rate Regulations</u> (Cont'd)
      - (A) <u>Rate Categories</u> (Cont'd)

•

- (3) <u>ETS Ethernet Virtual Connections (ETS EVCs)</u> (Cont'd)
  - Near Real Time CoS (NRT CoS) supports applications for which the data flow requires low delay variance and can tolerate some latency in ETS packet transmissions. Examples of applications requiring a NRT CoS level may include priority business applications, multimedia transmissions and streaming video services. When ordered by the ETS customer, the Telephone Company's network will transport traffic as described in IEEE 802.1D-2004, Sections 7, 9, 17 and Annex G provided the ETS customer's CPE populates the user priority value field with a value of 3, 4 or 5. When the ETS customer's CPE populates its packets with a user priority value of 5, 4, or 3, the Telephone Company will provide priority routing through its network of those packets up to the NRT CoS level bandwidth capacity ordered before routing any of the ETS customer's other packets received with a user priority value of less than 3. Unless otherwise requested by the customer and agreed upon by the Telephone Company, NRT CoS level priority routing provides that: 1) packets received with a user priority value of 5 will receive higher priority routing through the Telephone Company's network than packets received with user priority values of 4 or 3 and 2) packets received with a user priority value of 4 will receive higher priority routing through the Telephone Company's network than packets received with a user priority value of 3.

(N)

(N)

(N)

(Ń)

# ACCESS SERVICE

- 16. <u>Public Packet Data Network</u> (Cont'd)
  - 16.4 <u>Ethernet Transport Service</u> (Cont'd)
    - 16.4.4 <u>Rate Regulations</u> (Cont'd)
      - (A) <u>Rate Categories</u> (Cont'd)
        - (3) <u>ETS Ethernet Virtual Connections (ETS EVCs)</u> (Cont'd)

When an ETS customer orders a CoS, it must specify the CoS level(s) needed, the total bandwidth capacity for each CoS level and the associated ETS EVC(s). The ETS customer may order a CoS level to be established at the same time as the associated ETS Intraswitch or Interswitch EVC is established. The ETS customer may also order a CoS level to be added to an existing associated ETS Intraswitch or Interswitch EVC.

An ETS customer may order multiple CoS levels for use on the same ETS EVC. The total bandwidth capacity ordered for all CoS levels associated with a single ETS EVC cannot exceed the bandwidth capacity of the ETS EVC. For example, an ETS customer with a 500 Mbps ETS Interswitch EVC between two 500 Mbps ETS Basic Ports could order 300 Mbps of NRT CoS and 200 Mbps of RT CoS/QoS.

The ETS customer's traffic will receive priority routing treatment up to the available bandwidth capacity of the CoS level ordered. Any ETS customer traffic received by the Telephone Company's network beyond the available bandwidth capacity of the CoS level(s) ordered will be transported by the Telephone Company's network at best effort.

Transmittal No. 178

Issued: March 17, 2014

Effective: April 1, 2014

- 16. <u>Public Packet Data Network</u> (Cont'd)
  - 16.4 <u>Ethernet Transport Service</u> (Cont'd)
    - 16.4.4 <u>Rate Regulations</u> (Cont'd)
      - (A) <u>Rate Categories</u> (Cont'd)
        - (3) <u>ETS Ethernet Virtual Connections (ETS EVCs)</u> (Cont'd)

If an ETS customer orders a CoS level with a bandwidth capacity that is less than the total bandwidth capacity of the associated ETS EVC, the remaining non-assigned capacity will be transported by the Telephone Company's network at best effort. For example, an ETS customer with a 100 Mbps ETS Interswitch EVC between two 100 Mbps ETS Basic Ports orders 70 Mbps of NRT CoS. If the ETS customer's CPE populates the user priority value field with a value of 3 and transmits at the full capacity of the ETS EVC, the Telephone Company's network would transport 70 Mbps of the ETS customer's traffic using NRT CoS routing treatment and the remaining non-assigned 30 Mbps at best effort.

The total bandwidth capacity of all CoS levels associated with one or more ETS EVCs connected to the same ETS Basic Port may not exceed the total bandwidth capacity available on that ETS Basic Port.

When a CoS level has been established on an associated ETS EVC and the user priority value field is populated with a value that is equal to or less than the CoS level ordered, the Telephone Company's network will transport the ETS customer's traffic using the user priority value populated. For example, if an ETS customer has a 250 Mbps ETS Intraswitch EVC, orders 100 Mbps of RT CoS/QoS (i.e., associated with user priority value of 6) and transmits 250 Mbps of traffic with a user priority value of 3 populated (i.e., NRT CoS), the Telephone Company's network would transport 100 Mbps of the ETS customer's traffic using NRT CoS routing treatment and the remaining non-assigned 150 Mbps at best effort.

(N)

(N)

Transmittal No. 178

Effective: April 1, 2014

- 16. <u>Public Packet Data Network</u> (Cont'd)
  - 16.4 <u>Ethernet Transport Service</u> (Cont'd)
    - 16.4.4 <u>Rate Regulations</u> (Cont'd)
      - (A) <u>Rate Categories</u> (Cont'd)
        - (3) <u>ETS Ethernet Virtual Connections (ETS EVCs)</u> (Cont'd)

When a CoS level has been established on an associated ETS EVC and the user priority value field is populated with a value greater than the CoS level ordered, the Telephone Company's network will transport the ETS customer's traffic using the user priority value of the CoS level ordered. For example, if an ETS customer has a 250 Mbps ETS Intraswitch EVC, orders 100 Mbps of NRT CoS (i.e., associated with user priority value 3, 4 or 5) and transmits 250 Mbps of traffic with a user priority value of 6 populated (i.e., RT CoS/QoS), the Telephone Company's network would transport 100 Mbps of the ETS customer's traffic using NRT CoS routing treatment and the remaining nonassigned 150 Mbps at best effort.

When a CoS level has been established on an associated ETS EVC and the user priority value field is not populated, the Telephone Company's network will transport the ETS customer's traffic at best effort.

When a CoS level has not been ordered for use on an associated ETS EVC, the Telephone Company's network will transport the ETS customer's traffic that transits the ETS EVC at best effort.

Monthly and nonrecurring charges apply for each ETS EVC ordered. The monthly recurring charge is based upon the bandwidth capacity ordered and whether the associated ETS Ports are located within one SWC (Intraswitch) or between different SWCs (Interswitch). Rates and charges are specified in Section 17, following.

(N)

(M)

(M)

Certain material currently on this page formerly appeared on 4th Revised Page 16-38.

Transmittal No. 178

Issued: March 17, 2014

Effective: April 1, 2014

- 16. <u>Public Packet Data Network</u> (Cont'd)
  - 16.4 <u>Ethernet Transport Service</u> (Cont'd)
    - 16.4.4 <u>Rate Regulations</u> (Cont'd)
      - (A) <u>Rate Categories</u> (Cont'd)
        - (3) <u>ETS Ethernet Virtual Connections (ETS EVCs)</u> (Cont'd)

A monthly recurring charge applies based on the total bandwidth capacity of each CoS level ordered and the type (i.e., Intraswitch or Interswitch) and bandwidth capacity of the associated ETS EVC. The monthly recurring charge is calculated by multiplying the applicable per megabit rate for the specified CoS level, which is based upon the type (i.e., Intraswitch or Interswitch) and bandwidth capacity of the associated ETS EVC, by the number of megabits ordered. Rates are specified in Section 17 following.

As an example, an ETS customer with a single 100 Mbps ETS Interswitch EVC between two 100 Mbps ETS Basic Ports orders a total of 30 Mbps of NRT CoS. The monthly charge would be calculated by multiplying the per megabit rate for the NRT CoS level for the associated 100 Mbps ETS Interswitch EVC by 30. The monthly recurring charge for the CoS level in this example would apply in addition to the monthly recurring charges for the 100 Mbps ETS Interswitch EVC and two 100 Mbps Basic Ports.

(Ń)

(N)

- 16. <u>Public Packet Data Network</u> (Cont'd)
  - 16.4 <u>Ethernet Transport Service</u> (Cont'd)
    - 16.4.4 <u>Rate Regulations</u> (Cont'd)
      - (A) <u>Rate Categories</u> (Cont'd)
        - (3) <u>ETS Ethernet Virtual Connections (ETS EVCs)</u> (Cont'd)

An Access Order Charge applies to establish the initial CoS level on an existing ETS EVC. Only one Access Order Charge would apply to establish multiple CoS levels on an existing ETS EVC with no existing CoS level on the same access order. An Access Order Charge does not apply to make CoS level changes on an existing ETS EVC that has at least one CoS level already established.

The ETS Design Change Charge will apply per ETS EVC, as described in Section 16.4.4(B)(2)(d), below, when an ETS customer elects to make one or more of the following changes on an existing ETS EVC that has at least one CoS level already established: (1) changing the bandwidth capacity of an existing CoS level; adding an additional CoS level; replacing one type of CoS level with another type of CoS level; or (4) removing an existing CoS level from the associated ETS EVC.

(Ń)

(N)

- 16. <u>Public Packet Data Network</u> (Cont'd)
  - 16.4 <u>Ethernet Transport Service</u> (Cont'd)

16.4.4 <u>Rate Regulations</u> (Cont'd)

- (A) <u>Rate Categories</u> (Cont'd)
  - (4) <u>ETS Extended Ethernet Virtual Connections</u> (ETS E-EVCs)

ETS E-EVCs are logical associations established by the Telephone Company across a shared transmission path that allow the ETS customer to transmit packets to and receive packets from an ETS Port located in the Telephone Company's ETS network to another telephone company's Ethernet network located in an adjacent serving territory. ETS E-EVCs can be established between two ETS Basic Ports, between two ETS Interconnection Ports or between an ETS Basic Port and an ETS Interconnection Port. ETS E-EVCs are available in bandwidth amounts ranging from 2 Mbps to 100 Gbps, where available. The Telephone Company will establish ETS E-EVCs based upon the bandwidth capacity specified by the ETS customer on its Access Order.

Monthly and nonrecurring charges apply for each ETS E-EVC ordered. The ETS E-EVC monthly recurring charge is based upon the bandwidth capacity of the ETS E-EVC ordered. Rates and charges are specified in Section 17, following.

Transmittal No. 227

Issued: October 17, 2019

#### 16. <u>Public Packet Data Network</u> (Cont'd)

16.4 <u>Ethernet Transport Service</u> (Cont'd)

16.4.4 <u>Rate Regulations</u> (Cont'd)

- (A) <u>Rate Categories</u> (Cont'd)
  - (5) <u>ETS Interconnected Ethernet Virtual Connections (ETS</u> <u>I-EVCS)</u>

ETS I-EVCs are logical associations established by the Telephone Company across a shared transmission path that allow the ETS customer to transmit packets to and receive packets from an ETS Port located in the Telephone Company's ETS network to another telephone company's Ethernet network located in a non-adjacent serving territory. ETS I-EVCs can only be used when the airline distance between the ETS SWCs serving the ETS customer's CDPs is seventy-five miles or less. When the airline distance is greater than seventy-five miles, the ETS customer will use a combination of ETS elements and Special Access Service elements as depicted in Figure 6, above, to connect to its CDP in the non-adjacent serving territory. The Telephone Company will determine the airline distance between the ETS SWCs using the V&H Coordinates method, as described in the NATIONAL EXCHANGE CARRIER ASSOCIATION. INC. TARIFF F.C.C. NO. 4.

ETS I-EVCs can be established between two ETS Basic Ports, between two ETS Interconnection Ports or between an ETS Basic Port and an ETS Interconnection Port. ETS I-EVCs are available in bandwidth amounts ranging from 2 Mbps to 100 Gbps, where available. The Telephone Company will establish ETS I-EVCs based upon the bandwidth capacity specified by the ETS customer on its Access Order.

Monthly and nonrecurring charges apply for each ETS I-EVC based upon the bandwidth capacity ordered by the ETS customer and whether the airline distance between the ETS SWCs serving the ETS customer's CDPs is: 1) less than or equal to fifty miles or 2) between fifty-one and seventy-five miles. Rates and charges are specified in Section 17.4.8, following.

Transmittal No. 227

Issued: October 17, 2019

(C)

- 16. <u>Public Packet Data Network</u> (Cont'd)
  - 16.4 <u>Ethernet Transport Service</u> (Cont'd)

16.4.4 <u>Rate Regulations</u> (Cont'd)

- (A) <u>Rate Categories</u> (Cont'd)
  - (6) <u>Optional Features and Functions</u>
    - (a) <u>DSL Access Service Connections</u>

Where available, ETS Basic or Interconnection Ports may be equipped with the DSL Access Service Connection function. The function provides for the interconnection of ETS with ADSL Access Service as described in Section 8.1, preceding, provided by the Telephone Company under this tariff. The function also provides for the interconnection of ETS with a wireline broadband Internet transmission service provided on a non-tariffed, common carrier basis. This optional function allows the ETS customer to receive ADSL and/or wireline broadband Internet transmission service data traffic from and transmit ADSL and/or wireline broadband Internet transmission service data traffic to its end user customers.

The speed of the DSL Access Service Connection function ordered by the ETS customer must equal the speed of the associated ETS Port.

As described in Section 8.1, preceding, the DSL Access Service Connection Point may be located within the serving territory of the Telephone Company, or in the serving territory of another telephone company when used in conjunction with ETS.

(T)

# ACCESS SERVICE

#### 16. <u>Public Packet Data Network</u> (Cont'd)

16.4 <u>Ethernet Transport Service</u> (Cont'd)

16.4.4 <u>Rate Regulations</u> (Cont'd)

- (A) <u>Rate Categories</u> (Cont'd)
  - (6) <u>Optional Features and Functions (Cont'd)</u>
    - (a) <u>DSL Access Service Connections (Cont'd)</u>

The availability of the DSL Access Service Connection function is designated by the Telephone Company in the NATIONAL EXCHANGE CARRIER ASSOCIATION, INC. Tariff F.C.C. No. 4.

A nonrecurring charge applies per port to equip the ETS Port with the DSL Access Service Connection function. Rates and charges are specified in Section 17, following.

(T)

# ACCESS SERVICE

- 16. <u>Public Packet Data Network</u> (Cont'd)
  - 16.4 <u>Ethernet Transport Service</u> (Cont'd)

16.4.4 <u>Rate Regulations</u> (Cont'd)

- (A) <u>Rate Categories</u> (Cont'd)
  - (6) <u>Optional Features and Functions (Cont'd)</u>
    - (a) <u>DSL Access Service Connections (Cont'd)</u>
      - Where suitable facilities exist, an ETS (i) customer that requires the ability to send high speed multimedia transmissions may also order an ETS Multi-Media Virtual Circuit Channel (ETS MM-VCC) between its CDP and the premises of its end user customer, provided such end user customer's premises is equipped with ADSL Access Service provided by the Telephone Company under this tariff as described in Section 8.1, preceding. ETS MM-VCCs are only available when the ETS customer's CDP, the ETS customer's end user premises and the Telephone Company's DSL Access Service Connection Point SWC are all located within the serving territory of the Telephone Company. ETS M-VCCs do not increase the bandwidth capacity of ETS CTs, ETS Ports, ETS EVCs and/or Special Access Service Channel Terminations used by the ETS customer to connect its CDP to the DSL Access Service Connection Point SWC.

- 16. <u>Public Packet Data Network</u> (Cont'd)
  - 16.4 <u>Ethernet Transport Service</u> (Cont'd)

16.4.4 <u>Rate Regulations</u> (Cont'd)

- (A) <u>Rate Categories</u> (Cont'd)
  - (6) <u>Optional Features and Functions (Cont'd)</u>
    - (a) <u>DSL Access Service Connections (Cont'd)</u>

Transmission speed across the ETS MM-VCC is not guaranteed and maybe affected by factors that affect the actual speeds delivered, including the ADSL Access Service customer's distance from the Telephone Company SWC, condition of the facilities, and any capacity limitations in the ETS customer's network design.

At each premises to which the ETS customer wants to transmit multimedia content using an ETS MM-VCC, the ETS customer must specify on its Access Order its end user customer's premises location and the total number of 10 Mbps bandwidth capacity increments required to that location. For example, an ETS customer requires an additional 40 Mbps of bandwidth capacity to one of its end user customers. On its Access Order to the Telephone Company, the ETS customer would specify the end user customer premises address and order one ETS MM-VCC made up of four 10 Mbps increments.

Transmittal No. 178

(T)

- 16. <u>Public Packet Data Network</u> (Cont'd)
  - 16.4 <u>Ethernet Transport Service</u> (Cont'd)

16.4.4 <u>Rate Regulations</u> (Cont'd)

- (A) <u>Rate Categories</u> (Cont'd)
  - (6) <u>Optional Features and Functions (Cont'd)</u>
    - (a) <u>DSL Access Service Connections (Cont'd)</u>

In the above example, the Telephone Company would bill the ETS customer for one ETS MM-VCC nonrecurring charge specified in Section 17, following, and one Access Order Charge specified in Section 17.4.1(A), following. The monthly recurring rate for this ETS MM-VCC would be calculated at four times the 10 Mbps increment rate specified in Section 17, following.

Monthly and nonrecurring charges apply to each ETS MM-VCC established by the Telephone Company. As specified in Section 5.4.1, preceding, an Access Order Charge does not apply to establish an ETS MM-VCC. The ETS customer may order multiple ETS MM-VCCs to multiple end users' locations on a single Access Order. The applicable nonrecurring charge for each ETS MM-VCC established would apply. The ETS MM-VCC charges apply in addition to the nonrecurring charge for equipping the ETS Port with the DSL Access Service Connection function. Rates and charges are specified in Section 17 following.

(C) (C)

(C)

- 16. <u>Public Packet Data Network</u> (Cont'd)
  - 16.4 <u>Ethernet Transport Service</u> (Cont'd)
    - 16.4.4 <u>Rate Regulations</u> (Cont'd)
      - (A) <u>Rate Categories</u> (Cont'd)
        - (6) <u>Optional Features and Functions (Cont'd)</u>
          - (a) <u>DSL Access Service Connections (Cont'd)</u>

The Telephone Company will waive the ETS MM-VCC monthly rate specified in Section 17, following, when the local exchange telephone service, ADSL Access Service and ETS MM-VCC are provided from the same serving wire center where the Telephone Company has located its DSL Access Service Connection Point. The ETS MM-VCC nonrecurring charge specified will apply.

When an ETS customer elects to change the bandwidth capacity of an existing ETS MM-VCC or to remove an existing ETS MM-VCC from its associated ADSL Access Service line, the ETS MM-VCC nonrecurring charge specified in Section 17, following, will not apply. In lieu of such charge, the ETS Design Change Charge will apply, as specified in Section 17, following.

When an ETS customer disconnects an ETS MM-VCC and the associated ADSL Access Service line at the same time, neither the ETS MM-VCC non recurring charge nor the ETS Design Charge Charge will apply.

(M)

(T)

Certain material formerly on this page currently appears on 2nd Revised Page 16-40.5.1.

Transmittal No. 178

Issued: March 17, 2014

- 16. <u>Public Packet Data Network</u> (Cont'd)
  - 16.4 <u>Ethernet Transport Service</u> (Cont'd)
    - 16.4.4 Rate Regulations (Cont'd)
      - (A) <u>Rate Categories</u> (Cont'd)
        - (6) <u>Optional Features and Functions (Cont'd)</u>
          - (a) <u>DSL Access Service Connections</u> (Cont'd)

Where suitable facilities exist, an ETS customer that requires the ability to transmit and receive low speed data using virtual local area network tagged frames may also order an ETS Low Bit Rate Virtual Circuit Channel (ETS LBR-VCC) between its CDP and the premises of its end user customer, provided such end user customer's premises is equipped with ADSL Access Service provided by the Telephone Company under this tariff as described in Section 8.1, preceding. This optional function allows the customer to transmit and receive tagged frames which were formatted by the customer's CPE in conformance with the standards specified in Technical Reference, IEEE Std 802.10 – 2018, Sections 5 through 12 and Annexes E and G. ETS LBR-VCCs are only available when the ETS customer's CDP, the ETS customer's end user premises and the Telephone Company's DSL Access Service Connection Point SWC are all located within the serving territory of the Telephone Company. ETS LBR-VCCs do not increase the bandwidth capacity of ETS CTs, ETS Ports, ETS EVCs and/or Special Access Service Channel Terminations, Channel Mileage Facility and Channel Mileage Terminations used by the ETS customer to connect its CDP to the DSL Access Service Connection Point SWC.

- 16. <u>Public Packet Data Network</u> (Cont'd)
  - 16.4 <u>Ethernet Transport Service</u> (Cont'd)
    - 16.4.4 <u>Rate Regulations</u> (Cont'd)
      - (A) <u>Rate Categories</u> (Cont'd)
        - (6) <u>Optional Features and Functions (Cont'd)</u>
          - (a) <u>DSL Access Service Connections (Cont'd)</u>

Transmission speed across the ETS LBR-VCC is not guaranteed and may be affected by factors that affect the actual speeds delivered, including the ADSL or SDSL Access Service customer's distance from the Telephone Company SWC, condition of the facilities, and any capacity limitations in the ETS customer's network design.

At each premises to which the ETS customer wants to transmit and receive low speed data using an ETS LBR-VCC, the ETS customer must specify on its Access Order its end user customer's premises location and the total number of 64 kbps bandwidth capacity increments required to that location. For example, an ETS customer requires an additional 128 kbps of bandwidth capacity to one of its end user customers. On its Access Order to the Telephone Company, the ETS customer would specify the end user customer premises address and order one ETS LBR-VCC made up of two 64 kbps increments.

In the above example, the Company would bill the ETS customer for one ETS LBR-VCC nonrecurring charge and one Access Order Charge. The monthly recurring rate for this ETS LBR-VCC would be calculated at two times the 64 kbps increment rate.

- 16. <u>Public Packet Data Network</u> (Cont'd)
  - 16.4 <u>Ethernet Transport Service</u> (Cont'd)
    - 16.4.4 <u>Rate Regulations</u> (Cont'd)
      - (A) <u>Rate Categories</u> (Cont'd)
        - (6) Optional Features and Functions (Cont'd)
          - (a) <u>DSL Access Service Connections (Cont'd)</u>

Monthly and nonrecurring charges apply to each ETS LBR-VCC established by the Telephone Company in addition to any applicable Access Order Charges specified in Section 5.4.1, preceding. The ETS customer may order multiple ETS LBR-VCCs to multiple end users' locations on a single Access Order, in which case only one Access Order Charge would apply for that order in addition to the applicable nonrecurring charge for each ETS LBR-VCC established. The ETS LBR-VCC charges apply in addition to the nonrecurring charge for equipping the ETS Port with the DSL Access Service Connection function. Rates and charges specified in Section 17 following.

When an ETS customer elects to change the bandwidth capacity of an existing ETS LBR-VCC or to remove an existing ETS LBR-VCC from its associated ADSL or SDSL Access Service line, the ETS LBR-VCC nonrecurring charge will not apply. In lieu of such charge, the ETS Design Change Charge will apply, as described in (d), below.

When an ETS customer disconnects an ETS LBR-VCC and the associated ADSL or SDSL Access Service line at the same time, neither the ETS LBR-VCC nonrecurring charge nor the ETS Design Charge Charge will apply. (N)

- 16. <u>Public Packet Data Network</u> (Cont'd)
  - 16.4 <u>Ethernet Transport Service</u> (Cont'd)
    - 16.4.4 <u>Rate Regulations</u> (Cont'd)
      - (A) <u>Rate Categories</u> (Cont'd)
        - (6) <u>Optional Features and Functions (Cont'd)</u>
          - (b) <u>VLAN Service</u>

In connection with ETS, the Telephone Company offers Virtual Local Area Network (VLAN) service through use of Virtual Private Networks (VPN) functions.

A virtual LAN, commonly known as a VLAN, is a group of hosts with a common set of requirements that communicate as if they were attached to the same broadcast domain, regardless of their physical location. A VLAN has the same attributes as a physical LAN, but it allows for end stations to be grouped together even if they are not located on the same network switch. Network reconfiguration can be done through software instead of physically relocating devices.

Customers subscribing to a VLAN arrangement may order configuration by the Company of VLAN service through use of ETS with the VLAN Aggregation feature. VLAN Aggregation provides multiple LAN connectivity across a common physical connection through use of Virtual Private Network (VPN) functions. This feature supports customer aggregation of traffic from multiple remote customer locations. This aggregated traffic can be transported back to a central location and across a common ETS Service interface. VLAN Aggregation utilizes IEEE 802.1Q VLAN Tagging procedures. There are two charges associated with VLAN provisioning, a VLAN Service Establishment Charge and a VLAN Monthly Service Charge.

(c) <u>VLAN Service Establishment Charge</u>

The VLAN Service Establishment Charge is a nonrecurring charge and applies to each individual VLAN provisioned. VLAN Service Establishment Charges apply to the following:

Certain material currently on this page formerly appeared on 1st Revised Page 16-40.5.

Transmittal No. 178

Issued: March 17, 2014

(T)

 $(\mathbf{M})$ 

(M)

- 16. <u>Public Packet Data Network</u> (Cont'd)
  - 16.4 <u>Ethernet Transport Service</u> (Cont'd)
    - 16.4.4 <u>Rate Regulations</u> (Cont'd)
      - (A) <u>Rate Categories</u> (Cont'd)
        - (6) <u>Optional Features and Functions (Cont'd)</u>

# (c) <u>VLAN Service Establishment Charge (Cont'd)</u> (T)

- i. establishment of a VLAN connection for a Telephone Company provided ETS EVC to another Telephone Company provided ETS EVC;
- ii. establishment of a VLAN connection for a Telephone Company provided ETS EVC to an EVC provided by another carrier to an end user outside of the service area of the Telephone Company

A separate Service Establishment Charge applies for each VLAN added to an EVC.

(d) <u>VLAN Monthly Service Charge</u>

The VLAN Monthly Service Charge is a monthly recurring charge and applies to each individual VLAN provisioned. VLAN Monthly Service Charges apply to the following:

- i. where the Telephone Company provides both EVCs comprising a VLAN connection, a single Monthly Service Charge applies to the customer ordering the VLAN Service.
- ii. where the Telephone Company provides only one of the EVCs for a ETS VLAN connection, with another carrier providing the other EVC, a single Monthly Service Charge applies to the Telphone Company customer.

(T)

(T)

- 16. <u>Public Packet Data Network</u> (Cont'd)
  - 16.4 <u>Ethernet Transport Service</u> (Cont'd)
    - 16.4.4 <u>Rate Regulations</u> (Cont'd)
      - (A) <u>Rate Categories</u> (Cont'd)
        - (6) <u>Optional Features and Functions (Cont'd)</u>
          - (e) <u>ETS Port Protection</u>

Where suitable facilities exist, an ETS customer that requires stand-by capability between an ETS Basic Port at the Telephone Company's ETS SWC and its CDP may order the ETS Port Protection feature.

This feature establishes a stand-by ETS Basic Port, associated stand-by ETS CT and dedicated capacity to be activated should a failure occur in the Primary ETS Basic Port at the Telephone Company's ETS SWC or associated ETS CT between the CDP and the ETS SWC. The ETS switch will automatically redirect the ETS customer's traffic to the stand-by ETS Basic Port and associated stand-by ETS CT as well as to any EVC(s) (i.e., Intraswitch, Interswitch, Extended and/or Interconnected), assigned CoS levels, and, if applicable, the DSL Access Service Connection function, ETS MM-VCCs and ETS LBR-VCCs associated with the Primary ETS Basic Port. When ordered by the ETS customer, the Telephone Company's network will redirect traffic as described in IEEE 802.1D-2004, Section 17.

For purposes of this section, the Primary ETS Basic Port is the ETS Basic Port on which the customer orders the establishment of the ETS Port Protection feature. The stand-by ETS Basic Port provides the same functionality and bandwidth capacity as the Primary ETS Basic Port. The stand-by ETS CT provides the same functionality and bandwidth capacity as the associated ETS CT for the Primary ETS Basic Port.

(N)

(N)

- 16. <u>Public Packet Data Network</u> (Cont'd)
  - 16.4 <u>Ethernet Transport Service</u> (Cont'd)
    - 16.4.4 <u>Rate Regulations</u> (Cont'd)
      - (A) <u>Rate Categories</u> (Cont'd)
        - (6) <u>Optional Features and Functions (Cont'd)</u>
          - (e) <u>ETS Port Protection</u> (Cont'd)

In addition to any applicable Access Order Charges specified in Section 5.4.1, preceding, monthly and nonrecurring charges apply for each ETS Port Protection feature established on an existing or new Primary ETS Basic Port. The monthly and nonrecurring charges are based upon the bandwidth capacity of the Primary ETS Basic Port and whether the CDP is located within 300 feet of the ETS SWC or more than 300 feet from the ETS SWC.

Rates and charges are specified in Section 17.4.8 following.

The ETS customer specifies on the order the Primary ETS Basic Port on which the ETS Port Protection feature is to be established. An Access Order Charge, per order, applies to establish the ETS Port Protection feature. When the ETS customer orders the ETS Port Protection feature at the same time as it orders the associated Primary ETS Basic Port, the Access Order Charge will not apply. The ETS customer may order the ETS Port Protection feature for multiple Primary ETS Basic Ports on a single Access Order, in which case only one Access Order Charge would apply for that order in addition to the applicable ETS Port Protection nonrecurring charge for each feature established on each Primary ETS Basic Port.

(N)

(N)

(N)

(N)

# ACCESS SERVICE

- 16. <u>Public Packet Data Network</u> (Cont'd)
  - 16.4 <u>Ethernet Transport Service</u> (Cont'd)
    - 16.4.4 <u>Rate Regulations</u> (Cont'd)
      - (A) <u>Rate Categories</u> (Cont'd)
        - (6) <u>Optional Features and Functions (Cont'd)</u>
          - (e) <u>ETS Port Protection</u> (Cont'd)

The ETS Port Protection feature will automatically be discontinued when the associated Primary ETS Basic Port is disconnected. Neither the ETS Port Protection nonrecurring charge nor the Access Order Charge applies for the discontinuance of the ETS Port Protection feature.

When the ETS customer elects to increase the bandwidth capacity on an existing ETS Basic Port equipped with the ETS Port Protection feature, the ETS Design Change Charge, as described in Section 16.4.4(B)(2)(d), following, will apply per ETS Port Protection feature in lieu of the ETS Port Protection nonrecurring charge.

# 16. <u>Public Packet Data Network</u> (Cont'd)

- 16.4 <u>Ethernet Transport Service</u> (Cont'd)
  - 16.4.4 <u>Rate Regulations</u> (Cont'd)
    - (A) <u>Rate Categories</u> (Cont'd)
      - (6) <u>Optional Features and Functions (Cont'd)</u>
        - (f) ETS Bandwidth Add-On (ETS BAO)

Where suitable facilities exist, an ETS customer that requires additional bandwidth capacity may order the ETS Bandwidth Add-On (ETS BAO) feature. This optional feature enables the ETS customer to order additional bandwidth capacity in 10 Mbps or 500 Mbps increments to be added to ETS Basic Ports, ETS CTs, ETS EVCs, ETS E-EVCs and ETS I-EVCs.

(C)

(N)

(N)

(C)

(C)

The ETS BAO 10 Mbps increment is available for speed options of 50 Mbps, 100 Mbps, 200 Mbps, 250 Mbps, 300 Mbps, 400 Mbps, 500 Mbps 600 Mbps, 700 Mbps, 750 Mbps, 800 Mbps, and 900 Mbps. The maximum speed possible using 10 Mbps increments is 1 Gbps.

The ETS BAO 500 Mbps increment is available for speed options of 1 Gbps, 2.5 Gbps, and 5 Gbps. The maximum speed possible using 500 Mbps increments is 10 Gbps.

The ETS BAO feature is only available on the above listed ETS rate elements and speed options when provided within the serving territory of the Telephone Company.

For each ETS BAO feature, the ETS customer may order one 10 Mbps increment, one 500 Mbps increment, multiple 10 Mbps increments or multiple 500 Mbps increments. The ETS BAO feature may be added to an eligible ETS rate element at the same time the underlying ETS rate element is initially installed or subsequently added to an existing ETS rate element. An ETS BAO feature would be ordered for each eligible ETS rate element and speed option combination based upon the ETS customer's bandwidth needs.

#### 16. <u>Public Packet Data Network</u> (Cont'd)

- 16.4 <u>Ethernet Transport Service</u> (Cont'd)
  - 16.4.4 <u>Rate Regulations</u> (Cont'd)
    - (A) <u>Rate Categories</u> (Cont'd)
      - (6) <u>Optional Features and Functions (Cont'd)</u>
        - (f) <u>ETS Bandwidth Add-On (ETS BAO)</u> (Cont'd)

When an ETS BAO feature is added at the same time as the underlying ETS rate element is initially installed, an Access Order Charge and nonrecurring charge associated with the underlying ETS rate element would apply. When an ETS BAO feature is subsequently added to an existing ETS rate element, an ETS Design Change Charge would apply per ETS BAO feature established by the Telephone Company as described in Section 16.4.4(B)(2)(d), below.

When ordering an ETS BAO feature, the ETS customer must specify on its Access Order: 1) each eligible ETS rate element and speed option combination to be supplemented using the ETS BAO feature and 2) the total number of 10 Mbps or 500 Mbps increments to be included in each ETS BAO feature. For example, an ETS customer requires an additional 20 Mbps of bandwidth capacity on its existing 50 Mbps ETS Interswitch EVC. On its Access Order to the Telephone Company, the ETS customer would identify the ETS Basic Ports between which the existing 50 Mbps ETS Interswitch EVC exists and order one ETS BAO feature made up of two 10 Mbps increments for that ETS EVC.

# 16. <u>Public Packet Data Network</u> (Cont'd)

- 16.4 <u>Ethernet Transport Service</u> (Cont'd)
  - 16.4.4 <u>Rate Regulations</u> (Cont'd)
    - (A) <u>Rate Categories</u> (Cont'd)
      - (6) Optional Features and Functions (Cont'd)
        - (f) <u>ETS Bandwidth Add-On (ETS BAO)</u> (Cont'd)

In addition to the applicable monthly charge for the underlying ETS rate element, a monthly charge applies for each ETS BAO feature established by the Telephone Company. The monthly charge is based upon the total number of 10 Mbps or 500 Mbps increments included in (C) each ETS BAO feature ordered by the ETS customer. For example, an ETS customer orders two ETS BAO features to provide an additional 1 Gbps of bandwidth (Ç) capacity on its existing 1 Gbps ETS Basic Port and associated 1 Gbps ETS CT. In addition to the monthly (Ċ) charges for the underlying 1 Gbps ETS Basic Port and associated 1 Gbps ETS CT, the Telephone Company would bill the ETS customer one ETS BAO feature monthly charge equal to two times the 500 Mbps (C) increment ETS BAO feature ETS Basic Port rate and a (C) second ETS BAO feature monthly charge equal to two times the 500 Mbps increment ETS BAO feature ETS (C) CT rate. The ETS customer would also be billed two ETS Design Change Charges for the two ETS BAO features established by the Telephone Company since the two ETS BAO features were being added to existing ETS rate elements.

#### 16. <u>Public Packet Data Network</u> (Cont'd)

16.4 <u>Ethernet Transport Service</u> (Cont'd)

16.4.4 <u>Rate Regulations</u> (Cont'd)

- (A) <u>Rate Categories</u> (Cont'd)
  - (6) <u>Optional Features and Functions (Cont'd)</u>
    - (f) <u>ETS Bandwidth Add-On (ETS BAO)</u> (Cont'd)

When an ETS customer adds an ETS BAO feature to an eligible ETS Basic Port equipped with the DSL Access Service Connection function and/or ETS Port Protection feature, the bandwidth capacity of the associated DSL Access Service Connection function and/or ETS Port Protection feature will be automatically supplemented by the bandwidth capacity ordered in the ETS BAO feature added to the underlying ETS Basic Port. The Telephone Company will only bill the ETS customer for the ETS BAO feature associated with the underlying ETS Basic Port.

As specified in Section 16.4.5 and 16.4.6, following, the ETS BAO feature is eligible for an ETS Term Discount Plan or ETS Port Term Discount Plan discount when the CD ETS BAO feature's underlying ETS rate element is associated with a committed ETS Port. Bandwidth capacity added to an eligible ETS Basic Port committed under the ETS Term Discount Plan or ETS Port Term (CD) Discount Plan using the ETS BAO feature does not (CD) change the ETS customer's term plan commitment on the originally committed ETS Basic Port.

(N)

(N)

# ACCESS SERVICE

- 16. <u>Public Packet Data Network</u> (Cont'd)
  - 16.4 <u>Ethernet Transport Service</u> (Cont'd)
    - 16.4.4 <u>Rate Regulations</u> (Cont'd)
      - (A) <u>Rate Categories</u> (Cont'd)
        - (6) <u>Optional Features and Functions (Cont'd)</u>

#### (f) <u>ETS Bandwidth Add-On (ETS BAO)</u> (Cont'd)

When an ETS customer elects to change the bandwidth capacity of an existing ETS BAO feature or remove an existing ETS BAO feature from its underlying ETS rate element, an ETS Design Change Charge will apply, as described in Section 16.4.4(B)(2)(d), below. When an ETS customer disconnects an underlying ETS rate element equipped with an ETS BAO feature, the ETS BAO feature is automatically disconnected and neither an Access Order Charge nor an ETS Design Change Charge will apply for the disconnected ETS rate elements.

Rates and charges are specified in Section 17, following.

(T)

# ACCESS SERVICE

- 16. <u>Public Packet Data Network</u> (Cont'd)
  - 16.4 <u>Ethernet Transport Service</u> (Cont'd)
    - 16.4.4 <u>Rate Regulations</u> (Cont'd)
      - (A) <u>Rate Categories</u> (Cont'd)
        - (7) <u>ETS Meet Point Interface (ETS-MPI)</u>

The ETS Meet Point Interface (ETS-MPI) rate element is for a standard Ethernet defined interface between the SWC Ethernet switch and a customer location outside the Telephone Company's serving area. Customers located in the serving area of an adjacent telephone company may order an ETS-MPI from the Telephone Company for connection to the Ethernet facilities ordered by the customer from a telephone company with a serving area adjacent to that of the Telephone Company at the meet point between the two telephone companies. Interstate interexchange carriers may order an ETS-MPI for connection to Ethernet facilities ordered by the interexchange carrier from a telephone company with a serving area adjacent to that of the Telephone Company. ETS-MPIs will be billed by the Telephone Company subject to the Meet Point Billing provisions of Section 2.4.7(B) preceding. Standard Ethernet signaling protocols provided by the Telephone Company shall apply to the interface. The ETS-MPI rate element includes termination at the network side of the Telephone Company Ethernet switch and the Telephone Company's portion of the facilities up to the meet point.

An ETS-MPI comprises two elements:

ETS- MPI Channel Mileage Facility

**ETS-MPI** Channel Mileage Termination

The customer can connect multiple ETS Ports provided by the Telephone Company within its local exchange service area provided that the aggregate capacity of the ETS Ports does not exceed the capacity of the ETS-MPI ordered by the customer. Interface capability will be provided by the Telephone Company as part of the ETS-MPI Channel Termination.

#### 16. <u>Public Packet Data Network</u> (Cont'd)

16.4 <u>Ethernet Transport Service</u> (Cont'd)

16.4.4 <u>Rate Regulations</u> (Cont'd)

(B) <u>Types of Rates and Charges</u>

There are two types of rates and charges. They are monthly rates and nonrecurring charges. The rates and charges are described below:

(1) <u>Monthly Rates</u>

Monthly rates are recurring rates that apply each month or fraction thereof when an ETS service element is provided. For billing purposes, each month is considered to have 30 days.

(2) <u>Nonrecurring Charges</u>

Nonrecurring charges are one-time charges that apply for specific work activity (i.e., installation or change to an existing service). The types of nonrecurring charges that apply for ETS are installation of service, service rearrangements, moves and design changes.

Except as specified below, these charges are in addition to the Access Order Charge as specified in Section 17.4.1, following.

(a) <u>Installation of Service</u>

Nonrecurring charges apply for installation of ETS CTs, ETS Ports, ETS EVCs, ETS E-EVCs, ETS I-EVCs and ETS Optional Features and Functions ordered by the ETS customer.

(b) <u>Service Rearrangements</u>

Service rearrangements are changes to existing (i.e., installed) services, which may be administrative only in nature as set forth below or, that involve an actual physical change to the service.

Transmittal No. 178

Issued: March 17, 2014

(C)

- 16. <u>Public Packet Data Network</u> (Cont'd)
  - 16.4 <u>Ethernet Transport Service</u> (Cont'd)

16.4.4 <u>Rate Regulations</u> (Cont'd)

- (B) <u>Types of Rates and Charges</u> (Cont'd)
  - (2) <u>Nonrecurring Charges</u> (Cont'd)
    - (b) <u>Service Rearrangements</u> (Cont'd)

When the ETS customer elects to replace an existing ETS Port or ETS CT with a new ETS Port or ETS CT with a lower bandwidth capacity element than the existing ETS element being replaced, the request will be considered a discontinuance of service for the former capacity and start of service for the new capacity. Associated nonrecurring (i.e., installation) charges will apply, including any nonrecurring charges for optional features, and functions, if applicable. New minimum period requirements will be established for the new ETS elements. The ETS customer will also remain responsible for satisfying all outstanding minimum period charges for the discontinued ETS elements.

When the ETS customer elects to replace an existing ETS Port or ETS CT with a new ETS (**C**) Port or ETS CT with a higher bandwidth capacity element than the existing ETS element being replaced, the ETS Design Change Charge described in (d), below, will apply per new ETS Element. New minimum period requirements (C) will be established for the higher capacity ETS elements. Any outstanding minimum period (C) charges associated with the lower capacity ETS elements that would otherwise be applicable as (C) described in this paragraph will be waived. Nonrecurring charges will also be waived.

(C)

(C)

(C)

- 16. <u>Public Packet Data Network</u> (Cont'd)
  - 16.4 <u>Ethernet Transport Service</u> (Cont'd)

16.4.4 <u>Rate Regulations</u> (Cont'd)

#### (B) <u>Types of Rates and Charges</u> (Cont'd)

- (2) <u>Nonrecurring Charges</u> (Cont'd)
  - (b) <u>Service Rearrangements</u> (Cont'd)

When the ETS customer elects to replace an existing ETS Basic Port equipped with the ETS Port Protection feature with a new ETS Basic Port equipped with the ETS Port Protection feature with a higher bandwidth capacity than the existing ETS Basic Port being replaced, an ETS Design Change Charge as described in (d), below, will apply for the new ETS Basic Port as described in the preceding paragraph and a second ETS Design Change Charge will apply per ETS Basic Port Protection feature in lieu of the ETS Port Protection nonrecurring charge.

For example, if an ETS customer elected to replace its existing 50 Mbps ETS CT and 50 Mbps ETS Basic Port equipped with the ETS Port Protection feature with a new 100 Mbps ETS CT and 100 Mbps ETS Basic Port Protection feature, three ETS Design Change Charges would apply. (N)

(N)

(C)

 $(\mathbf{C})$ 

(N)

(Ń)

# ACCESS SERVICE

#### 16. <u>Public Packet Data Network</u> (Cont'd)

16.4 <u>Ethernet Transport Service</u> (Cont'd)

## 16.4.4 <u>Rate Regulations</u> (Cont'd)

- (B) <u>Types of Rates and Charges</u> (Cont'd)
  - (2) <u>Nonrecurring Charges</u> (Cont'd)
    - (b) <u>Service Rearrangements</u> (Cont'd)

When the ETS customer elects to change the bandwidth capacity on existing ETS EVCs, ETS E-EVCs, ETS I-EVCs, ETS MM-VCCs, and/or ETS LBR-VCCs (i.e., the customer requests an increase or decrease incapacity), the ETS Design Change Charge described in (d), below, will apply per ETS element changed.

When the ETS customer elects to remove existing ETS EVCs, ETS E-EVCs, or ETS I-EVCs the ETS Design Change Charge described in (d), below, will apply per ETS EVC, ETS E-EVC or ETS I-EVCs removed.

When the ETS customer elects to remove an existing ETS MM-VCC from its associated ADSL Access Service line, the ETS Design Change Charge described in (d), below, will apply per ETS MM-VCC removed.

The ETS Design Change Charge will apply per ETS EVC, as described in (d), below, when an ETS customer elects to make one or more of the following changes on an existing ETS EVC that has at least one CoS level already established: (1) changing the bandwidth capacity of an existing CoS level; (2) adding an additional CoS level; (3) replacing one type of CoS level with another type of CoS level; or (4) removing an existing CoS level from the associated ETS EVC. Only one ETS Design Change Charge will apply when more than one of the above changes is made to the same associated ETS EVC at the same time on the same access order.

When the ETS customer elects to remove an existing ETS LBR-VCC from its associated ADSL or SDSL Access Service line, the ETS Design Change Charge described in (d), below, will apply per ETS LBR-VCC removed.

- 16. <u>Public Packet Data Network</u> (Cont'd)
  - 16.4 <u>Ethernet Transport Service</u> (Cont'd)
    - 16.4.4 <u>Rate Regulations</u> (Cont'd)
      - (B) <u>Types of Rates and Charges</u> (Cont'd)
        - (2) <u>Nonrecurring Charges (Cont'd)</u>
          - (b) <u>Service Rearrangements</u> (Cont'd)

When the ETS customer elects to install an ETS BAO feature on an existing qualifying ETS Basic Port, ETS CT, ETS EVC, ETS E-EVC and/or ETS I-EVC as described in Section 16.4.4(A)(6)(f), preceding, the ETS Design Change Charge as described in (d), below, will apply per ETS BAO feature established.

When the ETS customer elects to increase or decrease the bandwidth capacity on an existing ETS BAO feature associated with an underlying ETS Basic Port, ETS CT, ETS EVC, ETS E-EVC and/or ETS I-EVC, the ETS Design Change Charge as described in (d), below, will apply per ETS BAO feature changed.

When the ETS customer elects to remove an existing ETS BAO feature from its underlying ETS Basic Port, ETS CT, ETS EVC, ETS E-EVC and/or ETS I-EVC, the ETS Design Change Charge as described in (d), below, will apply per ETS BAO feature removed. (N)

(N)

- 16. <u>Public Packet Data Network</u> (Cont'd)
  - 16.4 <u>Ethernet Transport Service</u> (Cont'd)
    - 16.4.4 <u>Rate Regulations</u> (Cont'd)
      - (B) <u>Types of Rates and Charges</u> (Cont'd)
        - (2) <u>Nonrecurring Charges</u> (Cont'd)
          - (b) <u>Service Rearrangements</u> (Cont'd)

Administrative changes will be made without charge(s) to the ETS customer. Administrative changes are as follows:

- Change of customer name.
- Change of customer or customer's end user premises address when the change of address is not a result of physical relocation of equipment,
- Change in billing data (name, address, or contact name or telephone number),
- Change of agency authorization,
- Change of customer circuit identification,
- Change of billing account number,
- Change of customer or customer's end user contact name or telephone number, and
- Change of jurisdiction

(N)

(N)

- 16. <u>Public Packet Data Network</u> (Cont'd)
  - 16.4 <u>Ethernet Transport Service</u> (Cont'd)

16.4.4 <u>Rate Regulations</u> (Cont'd)

- (B) <u>Types of Rates and Charges</u> (Cont'd)
  - (2) <u>Nonrecurring Charges</u> (Cont'd)
    - (c) <u>Moves</u>

A move involves a change in the physical location of one of the following:

- The point of Termination at the customer's premises
- The Customer's premises

The charges for moving ETS elements are dependent on whether the move is to a different location within the same building, to a different building within the same SWC, or to a different building in a different SWC. The charges specified below apply in addition to any applicable charges for moving any applicable Special Access Services as specified in Section 7.2.3, preceding.

(i) <u>Moves Within the Same Building</u>

ETS Basic and Interconnection Ports, ETS EVCs, ETS E-EVCs and ETS I-EVCs are not impacted when an ETS customer moves its Point of Termination to a different building. The charge for moving an ETS CT within the same building will be an amount equal to one half of the nonrecurring (i.e., installation) charge for the ETS CT. There will be no change in the minimum period requirements.

(C) (C)

- 16. <u>Public Packet Data Network</u> (Cont'd)
  - 16.4 <u>Ethernet Transport Service</u> (Cont'd)

16.4.4 <u>Rate Regulations</u> (Cont'd)

- (B) <u>Types of Rates and Charges</u> (Cont'd)
  - (2) <u>Nonrecurring Charges</u> (Cont'd)
    - (c) <u>Moves (Cont'd)</u>
      - (ii) <u>Moves to a Different Building Within</u> The same SWC

ETS Basic and Interconnection Ports, ETS EVCs, ETS E-EVCs and ETS I-EVCs are not impacted when an ETS customer moves its Point of Termination to a different building within the same SWC. The move of an ETS CT will be treated as a discontinuance and start of service. Associated nonrecurring (i.e., installation) charges will apply. New minimum period requirements will be established for the new services. The ETS customer will also remain responsible for satisfying all outstanding minimum period charges for the discontinued service.

(iii) <u>Moves to a Different Building in a</u> <u>Different SWC</u>

> A move to a different building in a different SWC will be treated as a discontinuance and start of service of all associated ETS elements. Associated nonrecurring (i.e., installation) charges will apply, including the ETS Port Protection feature nonrecurring charge, if applicable. New minimum period requirements will be established for the new services. The ETS customer will also remain responsible for satisfying all outstanding minimum period charges for the discontinued service.

Transmittal No. 193

(C)

Issued: November 3, 2015

(C)

(C)

(N)

(Ń)

# ACCESS SERVICE

## 16. <u>Public Packet Data Network</u> (Cont'd)

16.4 <u>Ethernet Transport Service</u> (Cont'd)

## 16.4.4 <u>Rate Regulations</u> (Cont'd)

- (B) <u>Types of Rates and Charges</u> (Cont'd)
  - (2) <u>Nonrecurring Charges</u> (Cont'd)
    - (d) ETS Design Changes

As described in (b), above, the ETS Design Change Charge specified in Section 17, following, will apply when the ETS customer elects to: (1) replace an existing ETS EVC, ETS E-EVC, ETS I-EVC, ETS MM-VCC, and/or ETS LBR-VCC with a new higher or lower bandwidth capacity ETS EVC, ETS E-EVC, ETS I-EVC, ETS MM-VCC, and/or ETS LBR-VCC, respectively; (2) remove existing ETS EVCs, ETS E-EVCs, or ETS I-EVCs (3) remove an existing ETS MM-VCC from its associated ADSL Access Service Line (4) remove an existing ETS LBR-VCC from its associated ADSL Access Service Line; (5) replace an existing ETS Port or ETS CT with a new ETS Port or ETS CT with a higher bandwidth capacity element than the existing ETS element being replaced; (6) add an ETS BAO feature to an existing ETS Basic Port, ETS CT, ETS EVC, ETS E-EVC and/or ETS I-EVC; (7) increase or decrease the bandwidth capacity on an existing ETS BAO feature associated with an underlying ETS Basic Port, ETS CT, ETS EVC, ETS E-EVC and/or ETS I-EVC; or (8) remove an existing ETS BAO feature from its underlying ETS Basic Port, ETS CT, ETS EVC, ETS E-EVC and/or ETS I-EVC.

When applicable, the ETS Design Change Charge applies in lieu of the ETS EVC, ETS E-EVC, ETS I-EVC, ETS MM-VCC or ETS LBR-VCC nonrecurring charge. The Access Order Charge will not apply when the ETS Design Change Charge is applicable.

Certain material previously found on this page now appears on Original Page 16-40-12.0.

## 16. <u>Public Packet Data Network</u> (Cont'd)

16.4 <u>Ethernet Transport Service</u> (Cont'd)

## 16.4.4 <u>Rate Regulations</u> (Cont'd)

- (B) <u>Types of Rates and Charges</u> (Cont'd)
  - (2) <u>Nonrecurring Charges</u> (Cont'd)
    - (d) <u>ETS Design Changes</u> (Cont'd)

The ETS Design Change Charge will apply per ETS EVC when the ETS customer elects to: (1) change the bandwidth capacity of an existing CoS level; (2) add an additional CoS level with another type of CoS level; or (4) remove an existing CoS level from the associated ETS EVC. Only one ETS Design Change Charge will apply when more than one of the above changes is made to the same associated ETS EVC at the same time on the same access order.

## (C) <u>Minimum Periods</u>

The minimum period for ETS service elements provided to an ETS customer and for which charges are applicable is:

- Twelve months for ETS Basic Ports and ETS Interconnection Ports, ETS Channel Terminations, and
- One month for all other ETS elements.
- (1) Minimum Period Exception

The minimum service period for ETS is 1 month for the following issuing carriers:

- Chesnee Telephone Company, Inc. d/b/a Chesnee Communications
- Citizens Telephone Company d/b/a Comporium Communications
- PBT Telecom, Inc.

(N)

(Ń)

#### 16. <u>Public Packet Data Network</u> (Cont'd)

#### 16.4 <u>Ethernet Transport Service</u> (Cont'd)

#### 16.4.4 <u>Rate Regulations</u> (Cont'd)

(D) <u>Mixed Use</u>

Mixed use refers to a rate applicable when the customer orders Ethernet Transport Service between its CDP and an ETSequipped SWC when the same customer also orders a portion of the available bandwidth capacity on its ETS Basic Port at that SWC as Ethernet Switched Access Local Transport (ESALT).

Mixed use is only available at SWCs designated by the Telephone Company in NATIONAL EXCHANGE CARRIER ASSOCIATION, INC. Tariff F.C.C. No. 4 as being both ETS and ESALT equipped.

Where suitable facilities exist, mixed use arrangements are available when provided by the Telephone Company within its serving territory and when jointly provided by the Telephone Company with another telephone company in an adjacent or non-adjacent serving territory as described for ESALT in Section 6.1, preceding.

Mixed use arrangements are not available when the customer uses ETS Interconnection Ports and associated Special Access Services. Mixed use arrangements are also not available when jointly provided with another telephone company in a nonadjacent serving territory where the number of miles between the ETS SWC serving the customer's CDP and the ESALT SWC is greater than 75 airline miles. (N)

- 16. <u>Public Packet Data Network</u> (Cont'd)
  - 16.4 <u>Ethernet Transport Service</u> (Cont'd)
    - 16.4.4 <u>Rate Regulations</u> (Cont'd)
      - (D) <u>Mixed Use</u> (Cont'd)

The initial facilities between the CDP and ETS equipped SWC will be ordered, provided and rated as ETS (e.g., including where applicable based on its configuration, ETS Basic Ports, ETS Channel Terminations, ETS EVCs, optional features, etc.). The nonrecurring charges that apply when these components are installed will be the nonrecurring charges associated with the applicable ETS rate elements as specified in Section 17.4.8, following.

Rating as ETS will continue until such time as the customer places an order to activate a portion of the available ETS bandwidth capacity for use as ESALT. It is at this point the ETS facilities between the CDP and ETS-equipped SWC become mixed use subject to the following provisions.

As specified in Section 6.1, preceding, ESALT is available in increments of 2 Mbps, 10 Mbps and 50 Mbps. As each 2 Mbps, 10 Mbps or 50 Mbps increment of capacity on the customer's ETS Basic Port is activated for use as ESALT, the monthly rates for the applicable ETS rate elements for the shared mixed use facilities between the ETS/ESALT SWC and the CDP, excluding the monthly rate for the ETS Port Protection feature, will be reduced by a factor reflecting the capacity used for ESALT divided by the total capacity available on the mixed use facilities. The monthly rates for the ETS Port Protection feature and for other non-shared ETS rate elements used between the ETS/ESALT SWC and other locations will not be reduced by this adjustment factor.

 $(\mathbf{N})$ 

(N)

#### 16. <u>Public Packet Data Network</u> (Cont'd)

- 16.4 <u>Ethernet Transport Service</u> (Cont'd)
  - 16.4.4 <u>Rate Regulations</u> (Cont'd)
    - (D) <u>Mixed Use</u> (Cont'd)

For example, the customer orders 10 Mbps on its existing 100 Mbps ETS Basic Port, 100 Mbps ETS Channel Termination and ETS Port Protection feature activated for use as ESALT at the ETS/ESALT SWC serving the CDP. In this example, the adjustment factor used would be 10% (i.e., 10 Mbps/100 Mbps), which would be applied to the undiscounted monthly rates for the 100 Mbps ETS Basic Port and the 100 Mbps ETS Channel Termination. This adjustment factor would not be applied to the monthly rate for the ETS Port Protection feature or to any other non-shared ETS rate elements ordered by the customer to connect to other locations.

If the ETS monthly charges for the shared mixed use facilities are subject to an ETS Term Discount Plan or ETS Port Term Discount Plan discount as set forth in Section 16.4.5 and Section 16.4.6, following, the ETS monthly charges for the shared ETS facilities will be reduced to reflect mixed use before any ETS Term Discount Plan or ETS Port Term Discount Plan discount is applied.

Switched Access Service rates and charges, as set forth in Section 17.2, following, will apply for each 2 Mbps, 10 Mbps or 50 Mbps increment of capacity on the customer's ETS Basic Port activated for use as ESALT. The Switched Access Service monthly rates for the ESALT components activated on shared mixed use ETS facilities will not be reduced to reflect mixed use and are not subject to any ETS Term Discount Plan or ETS Port Term Discount Plan discount.

(C) (C)

(N)

(N)

## ACCESS SERVICE

- 16. <u>Public Packet Data Network</u> (Cont'd)
  - 16.4 <u>Ethernet Transport Service</u> (Cont'd)
    - 16.4.4 <u>Rate Regulations</u> (Cont'd)
      - (D) <u>Mixed Use</u> (Cont'd)

When the customer orders the activation of capacity of its existing ETS for use as ESALT, the customer must provide the information specified in Section 5.2.1(F), preceding, on its order. In addition to the applicable ESALT nonrecurring charges for the service components ordered, an Access Order Charge will apply per order. The customer may order multiple increments of capacity for use as ESALT on the same access order, in which case only one Access Order Charge will apply.

When the customer orders both ETS and ESALT installed at the same ETS/ESALT SWC at the same time, the Telephone Company will waive the Access Order Charge and associated ESALT nonrecurring charges that would otherwise apply for the service components ordered on the ESALT order provided the customer's ESALT and ETS orders cross reference each other. An Access Order Charge and associated ETS nonrecurring charges will apply for the service components ordered on the ETS order.

# 16. <u>Public Packet Data Network</u> (Cont'd)

## 16.4 <u>Ethernet Transport Service</u> (Cont'd)

## 16.4.5 ETS Term Discount Plan

An optional term discount plan is available for Ethernet Transport Service (ETS). Under the ETS Term Discount Plan (ETS TDP), the monthly rates for eligible ETS service elements are reduced by a fixed percentage. The amount of the discount percentage differs based on the length of the term commitment period selected by the ETS customer.

ETS may be ordered at the customer's option on a month-tomonth basis or, under a single term commitment period of either 36 months or 60 months as described herein, or under one or more individual ETS Port Term Discount Plans (ETS PTDPs) as described in Section 16.4.6, following. The customer must notify the Telephone Company in writing of the length of its selected term commitment period. For purposes of this plan, all ETS Basic and ETS Interconnection Ports included in a customer's ETS Term Discount Plan are referred to as committed ETS Ports. To be included in an ETS Term Discount Plan, all committed ETS Ports within the Telephone Company's operating territory must be ordered for the same term commitment period (i.e., all 36 months or all 60 months) and remain in-service at the same bandwidth capacity throughout the entire term commitment period. ETS Ports installed after the establishment of the customer's ETS Term Discount Plan may be ordered on a month-to-month basis, added as additional committed ETS Ports to a customer's existing term commitment period as described in (A), below, or ordered under individual ETS PDTPs as described in Section 16.4.6, following.

Access Order Charges as described in Section 5.4.1, preceding, do not apply to establish a new or make any changes to an existing ETS Term Discount Plan.

(C)

(C)

(C)

(C) (C)

(C) (C) (C)

#### 16. Public Packet Data Network (Cont'd)

- 16.4 Ethernet Transport Service (Cont'd)
  - 16.4.5 ETS Term Discount Plan (Cont'd)

The monthly rates and term discount percentages for ETS service elements are set forth in Section 17, following. The ETS Term Discount Plan is only available from those Telephone Companies listed in the table at Section 16.4, preceding.

The term discount percentage for the customer's selected term commitment period applies to all committed ETS Ports provided within the Telephone Company's operating territory. The term discount percentage also applies to the following eligible ETS elements when these elements are provided within the Telephone Company's operating territory and associated with a committed ETS Port: 1) ETS Channel Terminations (ETS CTs); 2) ETS Ethernet Virtual Connections (ETS EVCs) and associated Class of Service (CoS) levels where applicable; 3) ETS Extended Ethernet Virtual Connections (ETS E-EVCs); 4) ETS-Interconnected Ethernet Virtual Connections (ETS I-EVCs); and 5) ETS MultiMedia Virtual Circuit Channels (ETS MM-VCCs); 6) ETS Low Bit Rate Virtual Circuit Channels (ETS LBR-VCCs); 7) ETS VLAN Service; 8) the ETS Bandwidth Add-On (ETS BAO) feature and 9) the ETS Port Protection feature. Since there are no bandwidth or in-service requirements for ETS CTs, ETS EVCs, ETS E-EVCs, ETS I-EVCs, ETS MM-VCCs, ETS LBR-VCCs, ETS VLAN Services, ETS BAO features and ETS Port Protection features associated with committed ETS Ports under the ETS Term Discount Plan, customer ordered disconnects of or changes to the number or bandwidth capacities for these elements do not affect the customer's ETS Term Discount Plan.

When an eligible ETS element (i.e., ETS EVCs and associated CoS levels, ETS (N)E-EVCs, ETS I-EVCs, and the ETS BAO) is ordered between a committed ETS TDP Port and a committed ETS Port Term Discount Plan (ETS PTDP) Port that have different term commitment lengths (e.g., an ETS TDP Port committed for 60 months and an ETS PTDP Port committed for 36 months), the Telephone Company will apply the discount percentage associated with the longer term commitment length (in this example the 60 month commitment) to such eligible (N) ETS element.

- 16. <u>Public Packet Data Network</u> (Cont'd)
  - 16.4 <u>Ethernet Transport Service</u> (Cont'd)
    - 16.4.5 ETS Term Discount Plan (Cont'd)

The ETS TDP term discount percentage does not apply to: 1) ETS Ports ordered on a month-to-month basis or committed under an ETS PTDP term commitment; 2) ETS CTs, ETS EVCs and associated CoS levels, where applicable, ETS E-EVCs, ETS I-EVCs, ETS MM-VCCs, ETS LBR-VCCs, ETS BAO features, ETS VLAN Service and ETS Port Protection features that are not associated with a committed ETS TDP Port; 3) ETS nonrecurring charges; 4) special access services connected to an ETS Interconnection Port.

Except as specified in (A)-(C), below, discontinuance charges will apply when the customer fails to satisfy the term commitment period or the in-service requirements for its committed ETS Ports.

The term discount percentage set forth in Section 17, following, will not be subject to Telephone Company initiated decreases during the customer's selected term commitment period.

If a term discount percentage increase occurs during the term of an existing ETS Term Discount Plan, the increased percentage will be applied automatically for the remainder of the customer's existing term commitment period.

At the end of the term commitment period, the customer may subscribe to a new ETS Term Discount Plan commitment period provided the customer had not previously subscribed to an ETS PTDP, subscribe to individual ETS PTDPs as described in Section 16.4.6, following or revert to the undiscounted monthly rates and nonrecurring charges specified in Section 17, following. If the customer does not notify the Telephone Company in writing of its choice by the end of its existing term commitment period, the Telephone Company will automatically convert the customer's ETS billing to the undiscounted monthly rates and nonrecurring charges specified in Section 17, following. An Access Order Charge will not apply when a customer at the end of its existing term commitment period subscribes to a replacement ETS Term Discount Plan or reverts to month-to-month rates.

Transmittal No. 231

(T)

#### 16. <u>Public Packet Data Network</u> (Cont'd)

16.4 <u>Ethernet Transport Service</u> (Cont'd)

#### 16.4.5 ETS Term Discount Plan (Cont'd)

(A) ETS Port Additions

An ETS Term Discount Plan customer will choose one of the following options when ordering a new ETS Port during its existing term commitment period:

- Add the new ETS Port to its existing ETS Term
   Discount Plan provided the customer commits to retain (T) the newly installed ETS Port in-service at the same bandwidth capacity for the remainder of the existing term commitment period. The term commitment period of the customer's existing ETS Term Discount Plan will continue uninterrupted.
- (2) Order the new ETS Port on a month-to-month basis. No term discount percentage would apply to the newly installed ETS Port. The term commitment period of the customer's existing ETS Term Discount Plan will continue uninterrupted.
- (3) Add the new ETS Port under a new individual ETS PTDP as described in Section 16.4.6, following.
- (4) Replace the existing ETS Term Discount Plan in its entirety with a new ETS Term Discount Plan as described in (C), below, provided the customer had not previously subscribed to an ETS PTDP.

## 16. <u>Public Packet Data Network</u> (Cont'd)

- 16.4 <u>Ethernet Transport Service</u> (Cont'd)
  - 16.4.5 ETS Term Discount Plan (Cont'd)

An ETS Term Discount Plan customer will choose one of the following options when replacing a committed ETS Port during its existing term commitment period:

- (B) <u>Committed ETS Port Replacements</u>
  - (1)An ETS Term Discount Plan customer may disconnect a committed ETS Port before the end of its existing term commitment period and replace it with one or more newly installed committed ETS Port(s) under its existing ETS TDP term commitment without the application of a discontinuance charge as described in (D), below, provided: 1) the bandwidth capacity of the replacement committed ETS Port(s) is equal to or greater than the bandwidth capacity of the disconnected committed ETS Port; 2) the customer commits to retain the replacement committed ETS Port(s) in service at the same bandwidth capacity for the remainder of the existing term commitment period; and 3) the customer's orders for the disconnect of the originally committed ETS Port and installation of the replacement committed ETS Port(s) are submitted to the Telephone Company at the same time and include cross references as described in Section 5.2.8(B), preceding.

# 16. <u>Public Packet Data Network</u> (Cont'd)

16.4 <u>Ethernet Transport Service</u> (Cont'd)

16.4.5 <u>ETS Term Discount Plan</u> (Cont'd)

(B) <u>Committed ETS Port Replacements</u> (Cont'd)

If the bandwidth capacity of the newly installed committed ETS Port(s) is less than the bandwidth capacity of the disconnected committed ETS Port, the disconnected committed ETS Port will be subject to a discontinuance charge as described in (D), below. The newly installed port(s) can be added as a committed ETS Port to the existing term commitment period or ordered on a month-to-month basis as described in (A), above.

(D)

(D)

(2) An ETS Term Discount Plan customer may disconnect a committed ETS TDP Port before the end of its existing term commitment period and replace it with a newly installed committed ETS PTDP Port under a new 36 or 60 month individual ETS PTDP commitment as described in Section 16.4.6, following. The newly committed replacement ETS PTDP Port may be at any available bandwidth capacity and any location within the Telephone Company 's operating territory. The Telephone Company will waive any ETS TDP discontinuance charge as described in (D), below, and any unsatisfied minimum service period charge as described in Section 16.4.4(C), preceding, that may otherwise be applicable provided

## 16. <u>Public Packet Data Network</u> (Cont'd)

16.4 <u>Ethernet Transport Service</u> (Cont'd)

## 16.4.5 <u>ETS Term Discount Plan</u> (Cont'd)

(B) <u>Committed ETS Port Replacements</u> (Cont'd)

the customer's orders for the disconnect of the originally (N) committed ETS TDP Port under its ETS TDP term commitment and installation of the newly committed replacement ETS PTDP Port under its new ETS PTDP term commitment are submitted to the Telephone Company at the same time and include cross references as described in Section 5.2.8(C), preceding.

After a committed ETS TDP Port has been disconnected and replaced with a committed ETS PTDP Port any committed ETS Ports remaining in the customer's ETS TDP term commitment may: (1) remain in-service under the ETS TDP until the end of the term commitment period, (2) be disconnected at any time during the ETS TDP term commitment period, or (3) be converted to undiscounted monthly rates and nonrecurring charges.

Once a customer subscribes to an ETS PTDP, it is no longer eligible to subscribe to a new ETS TDP once its existing ETS TDP term commitment period expires.

(3) An ETS Term Discount Plan customer may transfer an in-service committed ETS Port before the end of its existing term commitment period to a new 36 or 60 month individual ETS Port Term Discount Plan. The transferred committed ETS PDTP Port will remain inservice at the same bandwidth capacity and same location as the previously committed ETS TDP Port.

> An Access Order Charge will not apply to the customer's order for the transfer of the in-service committed ETS TDP Port to an individual ETS PTDP term commitment. The Telephone Company will waive any ETS TDP discontinuance charge as described in (D), below, and any unsatisfied minimum service charge as described in Section 16.4.4(C), preceding, that may otherwise be applicable.

Transmittal No. 215

(N)

# 16. <u>Public Packet Data Network</u> (Cont'd)

16.4 <u>Ethernet Transport Service</u> (Cont'd)

## 16.4.5 ETS Term Discount Plan (Cont'd)

(C) ETS Term Discount Plan Replacements

An ETS Term Discount Plan customer will choose one of the following options when replacing its existing ETS TDP during its existing term commitment period:

(1)The customer may replace an existing ETS Term Discount Plan in its entirety with a new ETS Term Discount Plan without the application of a discontinuance charge as described in (D), below, provided: 1) the term commitment period of the new ETS Term Discount Plan meets or exceeds the number of months remaining in the customer's existing ETS term commitment period and 2) the bandwidth capacity of the committed ETS Ports under the new ETS Term Discount Plan meets or exceeds the bandwidth capacity of the committed ETS Ports in the customer's existing ETS term commitment period. The term discount percentage applicable for the replacement ETS Term Discount Plan will apply on a going forward basis based on the customer's written request to establish a new ETS Term Discount Plan commitment period under this provision.

> For example, a customer with an existing 36 month term commitment period and 50 Mbps of bandwidth capacity for its committed ETS Ports can replace that term commitment in its entirety with a new 36 month or 60 month term commitment period at any time during the existing term commitment period without the application of a discontinuance charge provided the bandwidth capacity of the customer's committed ETS Ports under the new term commitment period is at least 50 Mbps.

Transmittal No. 215

(N)

(T)

(T)

## ACCESS SERVICE

#### 16. <u>Public Packet Data Network</u> (Cont'd)

16.4 <u>Ethernet Transport Service</u> (Cont'd)

## 16.4.5 ETS Term Discount Plan (Cont'd)

(C) <u>ETS Term Discount Plan Replacements</u> (Cont'd)

When the term commitment period of a replacement ETS Term Discount Plan does not meet or exceed the number of months remaining in the customer's existing ETS Term Discount Plan commitment period, a discontinuance charge as described in (D), below, will apply.

When the term commitment period of the new ETS Term Discount Plan meets or exceeds the number of months remaining in the customer's existing ETS term commitment period, but the bandwidth capacity of the customer's committed ETS Ports under the new term commitment period is less than the bandwidth capacity of the committed ETS Ports under the customer's existing term commitment period, the following provisions will apply.

(a) When the total monthly undiscounted charges for the number and type of committed ETS Ports to be included in the customer's replacement ETS Term Discount Plan is equal to or greater than the total monthly undiscounted charges for the number and type of committed ETS Ports included in the customer's existing ETS Term Discount Plan, the customer will be permitted to replace its existing ETS Term Discount Plan without the application of either a discontinuance charge as described in (D), below, or a commitment shortfall charge as described in (b), below.

## 16. <u>Public Packet Data Network</u> (Cont'd)

16.4 <u>Ethernet Transport Service</u> (Cont'd)

## 16.4.5 ETS Term Discount Plan (Cont'd)

(b)

- (C) <u>ETS Term Discount Plan Replacements</u> (Cont'd)
  - When the total monthly undiscounted charges for the number and type of committed ETS Ports to be included in the customer's replacement ETS Term Discount Plan is less than the total monthly undiscounted charges for the number and type of committed ETS Ports included in the customer's existing ETS Term Discount Plan, the customer will be permitted to replace its existing ETS Term Discount Plan under this provision, however, a commitment shortfall charge will apply. The commitment shortfall charge will apply in lieu of a discontinuance charge as described in (D), below, and will be calculated as follows:

<u>Step 1</u>: Determine the difference between the total monthly undiscounted charges for the number and type of committed ETS Ports included in the customer's existing ETS Term Discount Plan and the total monthly undiscounted charges for the number and type of committed ETS Ports to be included in the customer's replacement ETS Term Discount Plan.

# 16. <u>Public Packet Data Network</u> (Cont'd)

16.4 <u>Ethernet Transport Service</u> (Cont'd)

## 16.4.5 ETS Term Discount Plan (Cont'd)

(C) <u>ETS Term Discount Plan Replacements</u> (Cont'd)

(D)

<u>Step 2</u>: Multiply the result from Step 1 by 35%.

<u>Step 3</u>: Multiply the result from Step 2 times the number of months remaining in the existing term commitment period.

For example, a customer elects to replace its existing 36 month ETS Term Discount Plan in its entirety in the 22nd month of the existing term commitment period with a new 36 month ETS Term Discount Plan. The existing term plan commitment includes a total bandwidth capacity requirement of 300 Mbps for the customer's six 50 Mbps committed ETS Basic Ports. In the replacement ETS Term Discount Plan, the customer will only be including two 100 Mbps committed ETS Basic Ports for a total bandwidth capacity of 200 Mbps. Although the customer satisfies the term commitment length replacement requirement with the new ETS Term Discount Plan, it does not satisfy the bandwidth capacity replacement requirement and the total monthly undiscounted charges under the new term commitment period are less than the total monthly undiscounted charges under the existing term commitment period.

#### 16. <u>Public Packet Data Network</u> (Cont'd)

16.4 <u>Ethernet Transport Service</u> (Cont'd)

## 16.4.5 ETS Term Discount Plan (Cont'd)

(C) <u>ETS Term Discount Plan Replacements</u> (Cont'd)

(D)

(N)

(N)

Using illustrative undiscounted monthly rates of \$275.00 for a 50 Mbps ETS Basic Port and \$330.00 for a 100 Mbps ETS Basic Port, the Telephone Company would bill the customer a commitment shortfall charge totaling \$4,851.00 based on:

<u>Step 1</u>: \$1,650.00(i.e., \$275.00 x 6 ports) -\$660.00 (i.e., \$330.00 x 2 ports) = \$990.00

<u>Step 2</u>:  $$990.00 \times 35\% = $346.50$ 

<u>Step 3</u>:  $$346.50 \times 14 \text{ months} = $4,851.00$ 

(2) The customer may discontinue its existing ETS TDP in its entirety at any time during the term commitment period and replace it with one or more individual ETS PTDPs under new 36 and/or 60 month term commitment periods as described in Section 16.4.6, following. The replacement committed ETS PTDP Ports may be at any available bandwidth capacity and any location within the Telephone Company's operating territory. Any committed ETS TDP Ports not transferred to individual ETS PTDPs will be disconnected. The Telephone Company will waive any ETS TDP discontinuance charges as described in (D), below, and any unsatisfied minimum service period charges as described in Section 16.4.4(C), preceding, that may otherwise be applicable provided the customer's orders for the discontinuance of the ETS TDP (including the disposition of each committed ETS TDP Port) and the replacement ETS PTDPs are submitted to the Telephone Company at the same time and include cross references as described in Section 5.2.8(D), preceding.

> Once the customer replaces its existing ETS TDP with one or more replacement ETS PTDPs, it is no longer eligible to subscribe to a new ETS TDP.

Certain material formerly found on this page now appears on Original Page 16-40.23.1.

(M)

# ACCESS SERVICE

# 16. <u>Public Packet Data Network</u> (Cont'd)

## 16.4 <u>Ethernet Transport Service</u> (Cont'd)

# 16.4.5 ETS Term Discount Plan (Cont'd)

## (D) <u>Discontinuance Charges</u>

Except as provided for in (B) and (C), above, discontinuance charges will apply when: 1) the customer disconnects a committed ETS Port prior to the end of the term commitment period; 2) the customer disconnects a committed ETS Port prior to the end of the term commitment period and the replacement committed ETS Port(s) does not satisfy the requirements specified in (B), above; 3) the customer discontinues an existing ETS Term Discount Plan in its entirety prior to the end of the term commitment period; or 4) the customer replaces an existing ETS Term Discount Plan with a new ETS Term Discount Plan or (C) one or more individual ETS Port Term Discount Plans that does (C) not satisfy the requirements specified in (C), above. (M)

Certain material currently on this page previously appeared on 2nd Revised Page 16-40.23.

(T)

# ACCESS SERVICE

## 16. <u>Public Packet Data Network</u> (Cont'd)

## 16.4 <u>Ethernet Transport Service</u> (Cont'd)

16.4.5 <u>ETS Term Discount Plan</u> (Cont'd)	(	Т	• • )	)
-----------------------------------------------	---	---	----------	---

(D) <u>Discontinuance Charges</u> (Cont'd)

The discontinuance charge will be equal to 35% of the total undiscounted monthly rate for each committed ETS Port included in the customer's ETS Term Discount Plan for each month remaining in the unsatisfied term commitment period. Minimum service period charges as specified in Section 16.4.4(C), preceding, would also apply, if applicable.

The following examples illustrate how the Telephone Company will calculate the applicable discontinuance charge.

## Example 1

A customer discontinues its existing ETS Term Discount Plan in its entirety in the 20th month of a 36 month term commitment period. The customer included three 100 Mbps committed ETS Basic Ports when it established its initial term plan commitment.

Using an illustrative undiscounted monthly rate of \$330.00 for a 100 Mbps ETS Basic Port, the Telephone Company would bill the customer a term plan discontinuance charge totaling \$5,544.00 (i.e., \$330.00 x 35% x 3 ports x 16 months).

(T)

# ACCESS SERVICE

# 16. <u>Public Packet Data Network</u> (Cont'd)

## 16.4 <u>Ethernet Transport Service</u> (Cont'd)

16.4.5 <u>ETS Term Discount Plan</u> (Cont'd)	(T)
-----------------------------------------------	-----

(D) <u>Discontinuance Charges</u> (Cont'd)

## Example 2

A customer disconnects one of the four 50 Mbps committed ETS Basic Ports included in its ETS Term Discount Plan in the 39th month of a 60 month term commitment period. The customer included all four of these ports when it established its initial term plan commitment.

Using an illustrative undiscounted monthly rate of \$275.00 for a 50 Mbps ETS Basic Port, the Telephone Company would bill the customer a port discontinuance charge totaling \$2,021.25 (i.e., \$275.00 x 35% x 21 months).

## 16. <u>Public Packet Data Network</u> (Cont'd)

## 16.4 <u>Ethernet Transport Service</u> (Cont'd)

#### 16.4.5 ETS Term Discount Plan (Cont'd)

## (E) ETS Volume Discount Plan

The ETS Volume Discount Plan (ETS VDP) is an optional pricing plan that provides the ETS Term Discount Plan customer with an additional discount applied against the monthly charges for its in-service committed ETS Basic and Interconnection Ports when the customer has at least five committed ETS Ports inservice within the Telephone Company's operating territory.

In order to subscribe to and retain the ETS VDP, the customer must have an ETS Term Discount Plan commitment with the Telephone Company. The ETS Term Discount Plan customer must notify the Telephone Company in writing it wants to establish an ETS VDP. The customer may request an ETS VDP at the same time as it establishes its ETS Term Discount Plan commitment or at any time prior to the expiration of an existing ETS Term Discount Plan. The ETS VDP will continue for the balance of the customer's ETS Term Discount Plan commitment.

Each month on the bill date, the Telephone Company will determine the number of the customer's committed ETS Basic and Interconnection Ports in-service under the customer's ETS TDP term commitment. If that number falls below five, the customer will not be eligible for the ETS VDP discount that month. When the number of committed ETS Basic and Interconnection Ports in-service is at least five, the ETS VDP discount will be applied for that month to all committed ETS TDP Ports in service. When applicable, the ETS VDP discount will be applied after the ETS TDP term discount is applied.

(C) (C)

(C)

(Ċ)

#### 16. <u>Public Packet Data Network</u> (Cont'd)

- 16.4 <u>Ethernet Transport Service</u> (Cont'd)
  - 16.4.5 <u>ETS Term Discount Plan</u> (Cont'd)
    - (E) <u>ETS Volume Discount Plan</u>

The ETS VDP discount does not apply to: (1) ETS Ports ordered on a month-to-month basis or committed under an ETS PTDP term commitment (i.e., non-committed ETS TDP Ports), (2) any other ETS monthly charges, (3) any ETS nonrecurring charges, or (4) any monthly or nonrecurring charges for special access services connected to a committed ETS Interconnection Port.

Access Order Charges as described in Section 5.4.1, preceding, do not apply to establish a new ETS VDP or to terminate an existing ETS VDP.

The ETS VDP discount is specified in Section 17, following.

(F) ETS Alternative Volume Discount Plan

The following Telephone Companies offer the ETS Alternative Volume Discount Plan (ETS Alternative VDP):

TeleGuam Holdings, LLC Farmers Telephone Cooperative, Inc. (SC) Twin Lakes Telephone Cooperative Corp.

(N)

The ETS Alternative VDP is an optional pricing plan that provides the ETS Term Discount Plan customer with an additional discount applied against the monthly charges for its in-service committed ETS Basic and Interconnection Ports and all other monthly ETS rates and charges associated with those Ports when the customer has the minimum committed ETS Ports in-service as indicated at Section 17 following within the Telephone Company's operating territory.

(N)

(N)

# ACCESS SERVICE

#### 16. <u>Public Packet Data Network</u> (Cont'd)

#### 16.4 <u>Ethernet Transport Service</u> (Cont'd)

#### 16.4.5 ETS Term Discount Plan (Cont'd)

## (F) <u>ETS Alternative Volume Discount Plan</u> (Cont'd)

In order to subscribe to and retain the ETS Alternative VDP, the customer must have an ETS Term Discount Plan commitment with the Telephone Company. The ETS Term Discount Plan customer must notify the Telephone Company in writing it wants to establish an ETS Alternative VDP. The customer may request an ETS Alternative VDP at the same time as it establishes its ETS Term Discount Plan commitment or at any time prior to the expiration of an existing ETS Term Discount Plan. The ETS Alternative VDP will continue for the balance of the customer's ETS Term Discount Plan commitment.

Each month on the bill date, the Telephone Company will determine the number of the customer's committed ETS Basic and Interconnection Ports in-service under the customer's ETS TDP term commitment. If that number falls below 16, the customer will not be eligible for the ETS Alternative VDP discount that month. When the number of committed ETS Basic and Interconnection Ports in-service is at least 16, the ETS Alternative VDP discount will be applied for that month to all committed ETS TDP Ports in service and for all other monthly ETS rates and charges associated with those Ports. When applicable, the ETS Alternative VDP discount will be applied after the ETS TDP term discount is applied.

Transmittal No. 217

Issued: August 17, 2018

#### 16. <u>Public Packet Data Network</u> (Cont'd)

## 16.4 <u>Ethernet Transport Service</u> (Cont'd)

## 16.4.5 ETS Term Discount Plan (Cont'd)

(F) <u>ETS Alternative Volume Discount Plan</u> (Cont'd)

(Ŋ)

The ETS Alternative VDP discount applies to all committed ETS Ports provided within the Telephone Company's operating territory, as well as to monthly rates and charges for all ETS elements associated with committed ETS Ports: 1) ETS Channel Terminations (ETS CTs); 2) ETS Ethernet Virtual Connections (ETS EVCs) and associated Class of Service (CoS) levels where applicable; 3) ETS Extended Ethernet Virtual Connections (ETS E-EVCs); 4) ETS-Interconnected Ethernet Virtual Connections (ETS I-EVCs); and 5) ETS MultiMedia Virtual Circuit Channels (ETS MM-VCCs); 6) ETS Low Bit Rate Virtual Circuit Channels (ETS LBR-VCCs); 7) ETS VLAN Service; 8) the ETS Bandwidth Add-On (ETS BAO) feature and 9) the ETS Port Protection feature.

The ETS Alternative VDP discount does not apply to: (1) ETS Ports ordered on a month-to-month basis or committed under an ETS PTDP term commitment (i.e., non-committed ETS TDP Ports), (2) any ETS nonrecurring charges, or (3) any monthly or nonrecurring charges for special access services connected to a committed ETS Interconnection Port.

Access Order Charges as described in Section 5.4.1, preceding, do not apply to establish a new ETS Alternative VDP or to terminate an existing ETS Alternative VDP.

The ETS Alternative VDP discount is specified in Section 17, following.

(N)

## 16. <u>Public Packet Data Network</u> (Cont'd)

#### 16.4 <u>Ethernet Transport Service</u> (Cont'd)

## 16.4.6 ETS Port Term Discount Plan

An optional term discount plan is available for Ethernet Transport Service (ETS). Under the ETS Port Term Discount Plan, the monthly rates for eligible ETS service elements are reduced by a fixed percentage. The amount of the discount percentage differs based on the length of the term commitment period selected by the ETS customer.

ETS may be ordered at the ETS customer's option on an undiscounted month-tomonth basis, under a single ETS Term Discount Plan (ETS TDP) as described in Section 16.4.5, preceding, or under individual ETS Port Term Discount Plans (ETS PTDPs) as described herein.

Each individual ETS PTDP is associated with a single ETS PTDP Port provided within the Telephone Company's operating territory for the selected 36 or 60 month term commitment period. An ETS Basic or Interconnection Port included in an ETS PTDP is referred to as a committed ETS Port. The monthly rate for the committed ETS Port is reduced by a fixed percentage. The amount of the percentage discount differs based on the term commitment length selected by the ETS customer for that ETS PTDP term commitment.

The ETS customer may subscribe to an unlimited number of ETS PTDPs. When placing an order for a committed ETS PTDP Port, the customer must specify in writing the length of the selected ETS PTDP term commitment. A committed ETS PTDP Port must remain in-service throughout the entire term commitment period of the associated ETS PTDP.

The monthly rates for the committed ETS PTDP Port and associated eligible ETS elements are set forth in Section 17, following.

(N)

(N)

#### 16. <u>Public Packet Data Network</u> (Cont'd)

16.4 <u>Ethernet Transport Service</u> (Cont'd)

## 16.4.6 ETS Port Term Discount Plan (Cont'd)

The term discount percentage for the customer selected term commitment period applies to the committed ETS Port and the following associated eligible ETS elements when provided within the Telephone Company's operating territory: 1) ETS Channel Terminations (ETS CTs); 2) ETS Ethernet Virtual Connections (ETS EVCs) and associated Class of Service (CoS) levels, where applicable; 3) ETS Extended Ethernet Virtual Connections (ETS E-EVCs); 4) ETS Interconnected Ethernet Virtual Connections (ETS I-EVCs); 5) ETS MultiMedia Virtual Circuit Channels (ETS MM-VCCs); 6) ETS Low Bit Rate Virtual Circuit Channels (ETS LBR-VCCs); 7) the ETS Bandwidth Add-On (ETS BAO) feature; and 8) the ETS Port Protection feature. Customer ordered additions, disconnects or changes to the number of and/or bandwidth capacities for ETS CTs, ETS EVCs, ETS E-EVCs, ETS I-EVCs, ETS MM-VCCs, ETS LBR-VCCs, ETS BAO features and ETS Port Protection features associated with a committed ETS Port may be made at any time during the term commitment period and do not affect the customer's ETS PTDP.

The ETS PTDP term discount percentage does not apply to: 1) an ETS Port ordered on a month-to-month basis or committed under an ETS TDP term commitment; 2) ETS CTs, ETS EVCs and associated CoS levels, where applicable, ETS E-EVCs, ETS I-EVCs, ETS MM-VCCs, ETS LBR-VCCs, ETS BAO features, and ETS Port Protection features that are not associated with a committed ETS PTDP Port; 3) ETS nonrecurring charges; and 4) special access services connected to an ETS Interconnection Port.

When an eligible ETS element (i.e., ETS EVCs and associated CoS levels, ETS E-EVCs, ETS I-EVCs, ETS MM-VCCs, ETS LBR-VCCs, and the ETS BAO) is ordered between two committed ETS PTDP Ports or between a committed ETS TDP Port and a committed ETS PTDP Port that have different term commitment lengths (e.g., one Port is committed for 36 months and the other Port is committed for 60 months), the Telephone Company will apply the discount percentage associated with the longer term commitment length (i.e., 60 months) to such eligible ETS element.

(N)

(N)

## 16. <u>Public Packet Data Network</u> (Cont'd)

16.4 <u>Ethernet Transport Service</u> (Cont'd)

## 16.4.6 ETS Port Term Discount Plan (Cont'd)

The term discount percentage set forth in Section 17, following, will not be subject to Telephone Company initiated decreases during the customer's selected term commitment period. If a term discount percentage increase occurs during the term commitment period, the increased percentage will be applied automatically for the remainder of the customer's existing term commitment period.

At the end of each ETS PTDP term commitment period, the customer may subscribe to a new ETS PTDP or revert to the undiscounted monthly rates and nonrecurring charges specified in Section 17, following. If the customer does not notify the Telephone Company in writing of its choice by the end of its existing term commitment period, the Telephone Company will automatically convert the customer's ETS billing to the undiscounted monthly rates and nonrecurring charges specified in Section 17, following. A customer is not eligible to subscribe to a new ETS TDP once it has subscribed to one or more individual ETS PTDPs.

An Access Order Charge as described in Section 5.4.1, preceding, does not apply to establish a new or make any changes to an existing ETS PTDP or when at the end of its existing term commitment period, the customer subscribes to a new ETS PTDP or reverts to undiscounted monthly rates and nonrecurring charges specified in Section 17, following

Except as specified in (A)–(B), below, discontinuance charges will apply when the customer fails to satisfy the term commitment period.

(N)

#### 16. <u>Public Packet Data Network</u> (Cont'd)

16.4 <u>Ethernet Transport Service</u> (Cont'd)

#### 16.4.6 ETS Port Term Discount Plan (Cont'd)

#### (A) <u>Committed ETS PTDP Port Replacement</u>

At any time during the current term commitment period the customer may disconnect an existing committed ETS PTDP Port and replace it with a newly installed committed ETS PTDP Port at any available bandwidth capacity and any location within the Telephone Company's operating territory. The current term commitment period remains uninterrupted. For example, during the 20th month of a 36 month term commitment period, the ETS customer places orders to disconnect its existing 100 Mbps committed ETS PTDP Port and install a new 50 Mbps committed ETS PTDP Port. The newly committed 50 Mbps replacement ETS PTDP Port must remain in service for the remainder of the original 36 month ETS PTDP term commitment period.

The Telephone Company will waive the discontinuance charge as described in (C), below, and any unsatisfied minimum service period charge as described in Section 16.4.4(C), preceding, that may otherwise be applicable provided the customer's orders for the disconnection of the existing committed ETS PTDP Port and installation of the newly committed replacement ETS PTDP Port are submitted to the Telephone Company at the same time and include cross references as described in Section 5.2.8(E), preceding.

(N)

(N)

(Ņ)

(N)

# ACCESS SERVICE

#### 16. <u>Public Packet Data Network</u> (Cont'd)

16.4 <u>Ethernet Transport Service</u> (Cont'd)

#### 16.4.6 ETS Port Term Discount Plan (Cont'd)

(B) <u>ETS PTDP Replacement</u>

At any time during the term commitment period the customer may replace an existing ETS PTDP with a new 36 or 60 month ETS PTDP commitment for an ETS PTDP Port at any available bandwidth capacity and any location within the Telephone Company's operating territory. For example, an existing ETS PTDP may be replaced in the 22nd month of a 60 month term commitment period with a new replacement ETS PTDP for 36 months. The term discount percentage applicable for the replacement ETS PTDP will apply on a going forward basis. The customer's written request to establish a new replacement ETS PTDP should indicate the new 36 or 60 month term commitment period and the selected bandwidth capacity and location within the Telephone Company's operating territory for the newly committed replacement ETS PTDP Port. The Telephone Company will waive the discontinuance charge as described in (C), below, and any unsatisfied minimum service period charge as specified in Section 16.4.4(C), preceding, that may otherwise be applicable.

(N)

(N)

## ACCESS SERVICE

- 16. <u>Public Packet Data Network</u> (Cont'd)
  - 16.4 <u>Ethernet Transport Service</u> (Cont'd)

#### 16.4.6 ETS Port Term Discount Plan (Cont'd)

(C) <u>Discontinuance Charges</u>

Except as provided for in (A)–(B), above, a discontinuance charge will apply when a customer disconnects a committed ETS Port prior to the end of its ETS PTDP term commitment period. The discontinuance charge will be equal to 35% of the total undiscounted monthly rate for the committed ETS Port for each month remaining in the unsatisfied term commitment period. For example, a customer discontinues its 100 Mbps ETS Basic Port in the 20th month of a 36 month term commitment period. Using an illustrative undiscounted monthly rate of \$330 for a 100 Mbps ETS Basic Port, the Telephone Company will bill the customer a port discontinuance charge of \$1,848 (i.e., \$330.00 x 35% x 16 months). A minimum service period charge as specified in Section 16.4.4(C), preceding, would also apply, if applicable.

#### (D) <u>ETS PTDP Volume Discount Plan</u>

The ETS PTDP Volume Discount Plan (ETS PTDP VDP) is an optional pricing plan that provides the ETS PTDP customer with an additional discount applied against the monthly charges for its committed ETS Basic and Interconnection Ports when the customer has at least five committed ETS PTDP Ports in-service within the Telephone Company's operating territory on the first of each month. At the same time it subscribes to its ETS PTDP or any time thereafter, the customer may notify the Telephone Company in writing it wants to establish an ETS PTDP VDP.

#### 16. <u>Public Packet Data Network</u> (Cont'd)

16.4 <u>Ethernet Transport Service</u> (Cont'd)

#### 16.4.6 ETS Port Term Discount Plan (Cont'd)

(D) <u>ETS PTDP Volume Discount Plan</u> (Cont'd)

On the 1st of each month, the Telephone Company will determine the number of committed ETS Basic and Interconnection Ports in-service under the customer's individual ETS PTDPs. If five or more committed ETS PTDP Ports are in-service on that date, the ETS PTDP VDP discount will be applied for that month to all committed ETS PTDP Ports in-service. If the customer does not have at least five committed ETS PTDP Ports in-service on the first of the month, it will not be eligible for the ETS PTDP VDP discount for that particular month. When applicable, the ETS PTDP VDP discount will be applied after the ETS PTDP term discount is applied.

The ETS PTDP VDP discount does not apply to: (1) ETS Ports ordered on a month-to-month basis or committed under an ETS TDP term commitment (i.e., non-committed ETS PTDP Ports), (2) any other ETS monthly charges, (3) any ETS nonrecurring charges, or (4) any monthly or nonrecurring charges for special access services connected to a committed ETS Interconnection Port. Access Order Charges as described in Section 5.4.1, preceding, do not apply to establish a new ETS PTDP VDP or to terminate an existing ETS PTDP VDP.

The ETS PTDP VDP discount is specified in Section 17, following.

(N)

(N)

#### 16. <u>Public Packet Data Network</u> (Cont'd)

16.4 <u>Ethernet Transport Service</u> (Cont'd)

#### 16.4.6 ETS Port Term Discount Plan (Cont'd)

(E) <u>ETS PTDP Alternative Volume Discount Plan</u>

The following Telephone Companies offer the ETS PTDP Alternative Volume Discount Plan (ETS PTDP Alternative VDP):

TeleGuam Holdings, LLC

The ETS PTDP Alternative VDP is an optional pricing plan that provides the ETS PTDP customer with an additional discount applied against the monthly charges for its committed ETS Basic and Interconnection Ports when the customer has at least 16 committed ETS PTDP Ports in-service within the Telephone Company's operating territory on the first of each month. At the same time it subscribes to its ETS PTDP or any time thereafter, the customer may notify the Telephone Company in writing it wants to establish an ETS PTDP Alternative VDP.

On the 1st of each month, the Telephone Company will determine the number of committed ETS Basic and Interconnection Ports in-service under the customer's individual ETS PTDPs. If 16 or more committed ETS PTDP Ports are in-service on that date, the ETS PTDP Alternative VDP discount will be applied for that month to all committed ETS PTDP Ports in-service and for all other monthly ETS rates and charges associated with those Ports. If the customer does not have at least 16 committed ETS PTDP Ports in-service on the first of the month, it will not be eligible for the ETS PTDP Alternative VDP discount for that particular month. When applicable, the ETS PTDP Alternative VDP discount is applied.

(N)

(N)

#### 16. <u>Public Packet Data Network</u> (Cont'd)

16.4 <u>Ethernet Transport Service</u> (Cont'd)

#### 16.4.6 ETS Port Term Discount Plan (Cont'd)

#### (E) <u>ETS PTDP Alternative Volume Discount Plan</u> (Cont'd)

The ETS PTDP Alternative VDP applies to all committed ETS Ports provided within the Telephone Company's operating territory, as well as to monthly rates and charges for all ETS elements associated with committed ETS Ports: 1) ETS Channel Terminations (ETS CTs); 2) ETS Ethernet Virtual Connections (ETS EVCs) and associated Class of Service (CoS) levels where applicable; 3) ETS Extended Ethernet Virtual Connections (ETS E-EVCs); 4) ETS-Interconnected Ethernet Virtual Connections (ETS I-EVCs); and 5) ETS MultiMedia Virtual Circuit Channels (ETS MM-VCCs); 6) ETS Low Bit Rate Virtual Circuit Channels (ETS LBR-VCCs); 7) ETS VLAN Service; 8) the ETS Bandwidth Add-On (ETS BAO) feature and 9) the ETS Port Protection feature.

The ETS PTDP Alternative VDP discount does not apply to: (1) ETS Ports ordered on a month-to-month basis or committed under an ETS TDP term commitment (i.e., non-committed ETS PTDP Ports), (2) any ETS nonrecurring charges, or (3) any monthly or nonrecurring charges for special access services connected to a committed ETS Interconnection Port. Access Order Charges as described in Section 5.4.1, preceding, do not apply to establish a new ETS PTDP Alternative VDP or to terminate an existing ETS PTDP Alternative VDP.

The ETS PTDP Alternative VDP discount is specified in Section 17, following.

(N)

(N)

(T)

## ACCESS SERVICE

## 16. <u>Public Packet Data Network</u> (Cont'd)

## 16.4 <u>Ethernet Transport Service</u> (Cont'd)

## 16.4.7 ETS Fixed Rate Option

Where offered, the ETS Fixed Rate Option (ETS FRO) provides the ETS Term Discount Plan customer with stabilized rates that will apply to the customer's ETS service elements throughout the length of the customer's selected ETS Term Discount Plan commitment period.

When the customer subscribes to an ETS FRO, the stabilized rates for the ETS service elements included under an ETS FRO plan will not be subject to any Telephone Company initiated rate increases and decreases during the customer's selected term commitment period.

The ETS FRO is only available from those Telephone Companies listed in the table at Section 16.4, preceding, which offer the ETS FRO during the availability window specified in Section 17, following.

The ETS FRO is only available when the customer establishes a new 36 month or 60 month ETS Term Discount Plan commitment with the Telephone Company. An existing ETS Term Discount Plan customer wishing to subscribe to an available ETS FRO may replace its existing term plan commitment with a new 36 month or 60 month ETS Term Discount Plan commitment. If applicable, minimum period charges, commitment shortfall charges, and/or term plan discontinuance charges as described in (C) and (D), above, would apply to the customer's ETS Term Discount Plan being replaced, and would be calculated using the monthly rates specified in Section 17, following.

(T)

## ACCESS SERVICE

## 16. <u>Public Packet Data Network</u> (Cont'd)

#### 16.4 <u>Ethernet Transport Service</u> (Cont'd)

## 16.4.7 ETS Fixed Rate Option (Cont'd)

In order to subscribe to an available ETS FRO, the customer must notify the Telephone Company in writing during the time period specified in that ETS FRO plan that it wishes to establish a new 36 month or 60 month ETS Term Discount Plan with ETS FRO stabilized rates.

The stabilized rates specified in Section 17, following, for an available ETS FRO apply in lieu of the non-stabilized rates specified in Section 17, following. The ETS FRO stabilized rates will apply to the customer's ETS service elements only during the 36 month or 60 month commitment period established by the customer at the time it subscribes to the ETS FRO plan.

Except as provided herein, all other provisions related to the ETS Term Discount Plan as specified in Section 16.4.5 apply to an ETS Term Discount Plan customer that subscribes to an ETS FRO plan.

An ETS Term Discount Plan customer with ETS FRO stabilized rates may replace or discontinue its ETS Term Discount Plan at any time during its selected term commitment period subject to the provisions described in (C) and (D), above. If applicable, minimum period charges, commitment shortfall charges, and/or term plan discontinuance charges as described in (C) and (D), above, apply and would be calculated using the monthly rates specified in the ETS FRO plan to which the customer subscribed.

(T)

## ACCESS SERVICE

## 16. <u>Public Packet Data Network</u> (Cont'd)

## 16.4 <u>Ethernet Transport Service</u> (Cont'd)

## 16.4.7 ETS Fixed Rate Option (Cont'd)

An ETS Term Discount Plan customer with ETS FRO stabilized rates may not renew or extend its ETS FRO plan subscription beyond the end of the term commitment period selected at the time it subscribed to the ETS FRO plan. At the end of the customer's term commitment period, an ETS Term Discount Plan customer with ETS FRO stabilized rates may choose to:

- subscribe to a new ETS Term Discount Plan commitment period with the monthly rates and nonrecurring charges specified in Section 17, following;
- subscribe to a new ETS Term Discount Plan commitment period with ETS FRO stabilized rates, if an alternative ETS FRO plan is available at that time, as specified in Section 17, following; or
- revert to the undiscounted monthly rates and nonrecurring charges specified in Sections 17, following.

If the customer does not notify the Telephone Company in writing of its choice by the end of its existing term commitment period, the Telephone Company will automatically convert the customer's ETS billing for current and future ETS service elements to the undiscounted monthly rates and nonrecurring charges specified in Section 17, following.

(T)

# ACCESS SERVICE

## 16. <u>Public Packet Data Network</u> (Cont'd)

16.4 <u>Ethernet Transport Service</u> (Cont'd)

16.4.7	ETS Fixed Rate Option (Cont'd)	
10.1.7	<u>HIDI mea rate option</u> (cont a)	

An Access Order Charge does not apply to establish a new or discontinue an existing ETS FRO. An Access Order Charge also does not apply when at the end of the customer's ETS Term Discount Plan the customer subscribes to a new ETS Term Discount Plan or reverts to billing using the undiscounted monthly rates and nonrecurring charges specified in Section 17, following.

## 16. <u>Public Packet Data Network</u> (Cont'd)

## 16.5 <u>Metro Ethernet Service (Metro Ethernet)</u>

#### Metro Ethernet Provider Table

Telephone Companies providing individual Metro Ethernet Service (Metro Ethernet) under this Section are indicated in the following table.

Company	Comporium, Inc.	Fort Mill Telephone Company d/b/a Comporium Communications	Lancaster Telephone Company d/b/a Comporium Communications
Study Area Code	240542	240521	240531
2 Mbps CDPI	Х	Х	Х
10 Mbps CDPI	Х	Х	Х
20 Mbps CDPI	Х	Х	Х
50 Mbps CDPI	Х	X	Х
100 Mbps CDPI	Х	Х	Х
250 Mbps CDPI	Х	X	Х
500 Mbps CDPI	Х	X	Х
750 Mbps CDPI	Х	Х	Х
1 GIG E CDPI	Х	Х	Х
2 GIG E CDPI	Х	X	Х
5 GIG E CDPI	Х	X	Х
10 GIG E CDPI	Х	Х	Х
2 Mbps ISPI	Х	X	Х
10 Mbps ISPI	Х	Х	Х
20 Mbps ISPI	Х	Х	Х
50 Mbps ISPI	Х	Х	Х
100 Mbps ISPI	Х	Х	Х
250 Mbps ISPI	Х	Х	Х
500 Mbps ISPI	Х	Х	Х
750 Mbps ISPI	Х	Х	Х
1 GIG E ISPI	Х	Х	Х
2 IG E ISPI	Х	Х	Х
5 GIG E ISPI	Х	Х	Х
10 GIG E ISPI	Х	Х	Х

Issued: March 17, 2022

Transmittal No. 242 President 7852 Walker Drive, Greenbelt, Maryland 20770 Effective: April 1, 2022

## 16. <u>Public Packet Data Network</u> (Cont'd)

## 16.5 <u>Metro Ethernet Service (Metro Ethernet)</u> (Cont'd)

Metro Ethernet Provider Table (Cont'd)

Company	Comporium, Inc.	Fort Mill Telephone Company d/b/a Comporium Communications	Lancaster Telephone Company d/b/a Comporium Communications
Study Area Code	240542	240521	240531
2 Mbps MPI	Х	Х	Х
10 Mbps MPI	Х	Х	Х
20 Mbps MPI	Х	Х	Х
50 Mbps MPI	Х	Х	Х
100 Mbps MPI	Х	Х	Х
250 Mbps MPI	Х	Х	Х
500 Mbps MPI	Х	Х	Х
750 Mbps MPI	Х	Х	Х
1 GIG E MPI	Х	Х	Х
2 GIG E MPI	Х	Х	Х
5 GIG E MPI	Х	Х	Х
10 GIG E MPI	Х	Х	Х
Metro Ethernet Bridge Interface	Х	X	X
3-Year Term Discount	X	X	X
5-Year Term Discount	Х	Х	Х
Fixed Rate Option	Х	Х	Х

(N)

"X" Indicates telephone company offers service.

- CDPI Customer Designated Premises Interface
- ISPI Internet Service Provider Interface
- MPI Meet Point Interface

Transmittal No. 242

Effective: April 1, 2022

## ACCESS SERVICE

## 16. <u>Public Packet Data Network</u> (Cont'd)

## 16.5 <u>Metro Ethernet Service (Metro Ethernet)</u> (Cont'd)

## 16.5.1 General Description

## (A) <u>Basic Service Description</u>

Metro Ethernet Service (Metro Ethernet) is a high-speed packet based (T) service for the transmission of data between a customer designated premises (CDP), the customer's Serving Wire Center, and either another CDP served by the Telephone Company, a CDP served by another telephone company or another telecommunications carrier. Metro (T)Ethernet services between CDP within the Telephone Company's serving (T) areas and CDPs outside the Company's serving areas will be provided either on a joint basis by the Telephone Company and another telephone company or by a telecommunications carrier connecting to the Telephone Company through a CDP within the Company's serving areas. If joint-provisioning by the Telephone Company and another telephone company is required, it is the responsibility of the Customer to order and pay for services provided by the other telephone company. Where joint-provision applies, the Telephone Company will provide its portion of jointly-provided services on a Multiple Bill basis as described at Section 2.4.7(B)(2) preceding.

For purposes of this Section, the term Telephone Company refersindividually to the issuing carriers listed as providers of Metro Ethernetservices in the Metro Ethernet Provider Table preceding.(T)

Metro Ethernet provides dedicated bandwidth at the capacities indicated (T) for the respective Telephone Companies offering Metro Ethernet listed at the Metro Ethernet Provider Table preceding. (T)

In connection with Metro Ethernet, the Telephone Company offers Metro (T) Ethernet Virtual Local Area Network (VLAN) service through use of (T) Virtual Private Networks (VPN) functions.

# ACCESS SERVICE

## 16. <u>Public Packet Data Network</u> (Cont'd)

## 16.5 <u>Metro Ethernet Service (Metro Ethernet)</u> (Cont'd)

- 16.5.1 General Description (Cont'd)
  - (B) <u>Service Provisioning</u>

Metro Ethernet is provisioned over existing Telephone Company(T)facilities. Metro Ethernet will be provided subject to the availability and(T)limitations of the Telephone Company wire centers and outside plant(T)facilities. New construction may be undertaken at the option of theTelephone Company at additional cost to the Customer.

The subscriber is provided with an Ethernet electrical interface.

Metro Ethernet is available 24 hours per day, 7 days per week, except for (T) preventative maintenance.

Material currently on this page formerly appeared on 1st Revised Page 16-41.

## ACCESS SERVICE

## 16. <u>Public Packet Data Network</u> (Cont'd)

## 16.5 <u>Metro Ethernet Service (Metro Ethernet)</u> (Cont'd)

## 16.5.1 <u>General Description</u> (Cont'd)

(C) <u>Responsibility of the Telephone Company</u>

The Telephone Company will provision and maintain Metro Ethernet for (T) the customer.

The Telephone Company is not responsible for the installation, operation, or maintenance of any equipment provided by the customer.

Company provided shared network equipment, for use in Metro Ethernet (T) is not accessible for the customer.

## (D) <u>Responsibility of the Customer</u>

The customer is responsible for the provision and maintenance of all customer provided equipment and to insure that the operating characteristics of this equipment are comparable with and do not interfere with the service offered by the Telephone Company.

## 16.5.2 <u>Typical Arrangements</u>

Typical arrangements are shown on the following page. The abbreviations used in the diagrams are as follows:

CDP – Customer Designated Premises CDPI – Customer Designated Premises Interface ISPI - Internet Service Provider Interface MPI – Meet Point Interface MRC – Monthly Recurring Charge SWC –Serving Wire Center

(T)

## ACCESS SERVICE

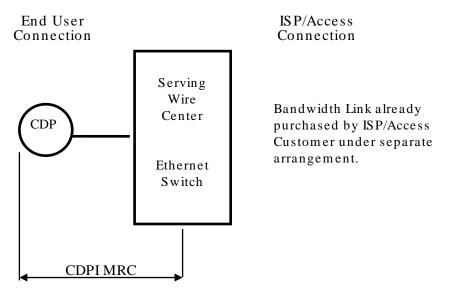
#### 16. <u>Public Packet Data Network</u> (Cont'd)

#### 16.5 <u>Metro Ethernet Service (Metro Ethernet)</u> (Cont'd)

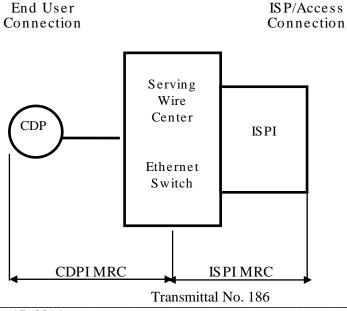
16.5.2 Typical Arrangements

The following diagrams depict generic views of the components of Megabit (T) Ethernet Transmission Service (Metro Ethernet) and the manner in which the components are combined to provide Metro Ethernet. (T)

Metro Ethernet Connection to Existing Access Connection



Metro Ethernet Connection to ISP Interface (ISPI) at Ethernet Serving Wire (T) Center



President 7852 Walker Drive, Greenbelt, Maryland 20770

Effective: January 1, 2015

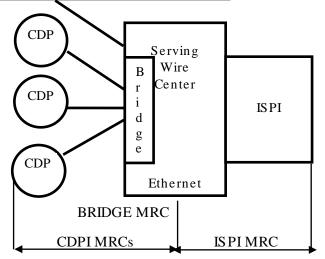
- 16. <u>Public Packet Data Network</u> (Cont'd)
  - 16.5 <u>Metro Ethernet Service (Metro Ethernet)</u> (Cont'd)

16.5.2 Typical Arrangements (Cont'd)

Metro Ethernet Connection to ISP Interface (ISPI) at Ethernet Serving Wire (T) Center With Bridging

End User Connection IS P/Access Connection

Additional Circuits, Maximum of 10 Circuits Per Bridge



Metro Ethernet Connection to Meet Point Interface (MPI)

End User Connection Serving Wire Center Ethernet Switch CDPI MRC MPI MRC

Transmittal No. 186

Effective: January 1, 2015

(T)

# 16. <u>Public Packet Data Network</u> (Cont'd)

# 16.5 <u>Metro Ethernet Service (Metro Ethernet)</u> (Cont'd)

# 16.5.3 <u>Rate Regulations</u>

This section contains the regulations governing the rates and charges that apply for Metro Ethernet.

(A)	(Reserved)	(T)
		(D)
		(D)

(B) (Reserved)

# ACCESS SERVICE

- 16. <u>Public Packet Data Network</u> (Cont'd)
  - 16.5 <u>Metro Ethernet Service (Metro Ethernet)</u> (Cont'd)

16.5.3 <u>Rate Regulations</u>

Transmittal No. 186

Issued: December 17, 2014

Effective: January 1, 2015

16.

# ACCESS SERVICE

Public	Packet	Data Net	<u>twork</u> (C	'ont'd)	
16.5	6.5 <u>Metro Ethernet Service (Metro Ethernet)</u> (Cont'd)			(T)	
	16.5.3	<u>Rate R</u>	egulatio	<u>ns</u> (Cont'd)	
		(C)	<u>Rate E</u>	lements	
				are five types of rates and charges applicable to Metro Ethernet. are a nonrecurring charge and four types of monthly recurring s.	(T)
			(1)	Metro Ethernet Nonrecurring Charge	(T)
				A single Metro Ethernet Nonrecurring charge applies to each Metro Ethernet circuit installed by the Telephone Company, whether the circuit is provisioned only between the Customer Designated Premises (CDP) and the SWC Ethernet switch for which an existing link to another carrier or Internet Service Provider (ISP) already exists or is provisioned beyond the SWC Ethernet switch to an Internet Service Provider Interface (ISPI) or to a Meet Point Interface (MPI) with another carrier.	(T) (T)
			(2)	Metro Ethernet Customer Designated Premises Interface (CDPI)	(T)
				The Metro Ethernet Customer Designated Premises Interface (CDPI) rate element is for a standard Ethernet defined interface between the CDP and the Telephone Company serving wire center (SWC) at which the Ethernet switch or router is located. Standard Ethernet signaling protocols provided by the Telephone Company shall apply to the interface. The CDPI rate element includes termination at both the CDP and the SWC, the facility from the CDP to the SWC, port access to the Ethernet switch and the Ethernet switch.	(T)
				A CDPI charge applies to each Metro Ethernet connection between a CDP and the SWC at which the Ethernet switch designated by the Telephone Company is located.	(T)

Transmittal No. 186

Issued: December 17, 2014

Effective: January 1, 2015

## 16. <u>Public Packet Data Network</u> (Cont'd)

## 16.5 <u>Metro Ethernet Service (Metro Ethernet)</u> (Cont'd)

16.5.3 <u>Rate Regulations</u> (Cont'd)

## (C) <u>Rate Elements</u> (Cont'd)

## (3) <u>Metro Ethernet Internet Service Provider Interface (ISPI)</u>

The Internet Service Provider Interface (ISPI) rate element is for a standard Ethernet defined interface between the SWC Ethernet switch and an ISP with a presence in the SWC. ISP presence in the SWC may be either through local facilities for an ISP physically located in the Telephone Company's local exchange service area or through an interexchange carrier with an existing connection for an ISP not located in the Telephone Company's local exchange service area. Standard Ethernet signaling protocols provided by the Telephone Company shall apply to the interface. The ISPI rate element includes termination at both the network side of the Telephone Company Ethernet switch and the connection to the ISP's existing connection.

An ISPI charge applies to each connection for a Metro Ethernet circuit originating at a CDP and terminating at the Telephone Company Ethernet switch which is, in turn, connected to the ISP's existing connection at the Ethernet switch SWC. (T)

(T)

(T)

Effective: January 1, 2015

## 16. <u>Public Packet Data Network</u> (Cont'd)

## 16.5 <u>Metro Ethernet Service (Metro Ethernet)</u> (Cont'd)

16.5.3 <u>Rate Regulations</u> (Cont'd)

## (C) <u>Rate Elements</u> (Cont'd)

(4) <u>Metro Ethernet Bridge Interface</u>

The Metro Ethernet Bridge Interface provides for the bridging of up to ten (10) CDPI links to one ISPI link or one CDPI link at the serving wire center. A Metro Ethernet Bridge Interface monthly recurring charge applies to each Metro Ethernet Bridge Interface in addition to the Metro Ethernet CDPI monthly recurring charges for each of the circuits connected to the Metro Ethernet Bridge Interface and, if applicable, Metro Ethernet ISPI or MPI monthly recurring charges. In the event a Metro Ethernet Bridge Interface is installed for existing Metro Ethernet CDPIs, without installation of additional CDPIs at the same time, a Metro Ethernet Bridge Interface monthly recurring charges.

## (5) <u>Metro Ethernet Meet Point Interface (MPI)</u>

The Metro Ethernet Meet Point Interface (MPI) rate element is for a standard Ethernet defined interface between the SWC Ethernet switch and either a CDL outside the Telephone Company's serving area or an ISP, through a circuit jointly provided by the Telephone Company and another carrier. Standard Ethernet signaling protocols provided by the Telephone Company shall apply to the interface. The MPI rate element includes termination at the network side of the Telephone Company Ethernet switch and the Telephone Company's portion of the facilities up to the meet point.

An MPI charge applies to each Metro Ethernet circuit connection (T) between the Telephone Company and another carrier.

Transmittal No. 186

(T)

(T)

(Ť)

(T)

## 16. <u>Public Packet Data Network</u> (Cont'd)

## 16.5 <u>Metro Ethernet Service (Metro Ethernet)</u> (Cont'd)

16.5.3 <u>Rate Regulations</u> (Cont'd)

## (C) <u>Rate Elements</u> (Cont'd)

(6) <u>Metro Ethernet VLAN Aggregation</u>

A virtual LAN, commonly known as a VLAN, is a group of hosts with a common set of requirements that communicate as if they were attached to the same broadcast domain, regardless of their physical location. A VLAN has the same attributes as a physical LAN, but it allows for end stations to be grouped together even if they are not located on the same network switch. Network reconfiguration can be done through software instead of physically relocating devices.

Customers subscribing to a Metro Ethernet VLAN arrangement (T) may order configuration by the Company of VLAN service through use of Metro Ethernet with the VLAN Aggregation (T) feature. VLAN Aggregation provides multiple LAN connectivity across a common physical connection through use of Virtual Private Network (VPN) functions. This feature supports customer aggregation of traffic from multiple remote customer locations. This aggregated traffic can be transported back to a central location and across a common Metro Ethernet Service interface. VLAN Aggregation utilizes IEEE 802.1Q VLAN Tagging procedures. There is one charge associated with VLAN provisioning, a VLAN Service Establishment Charge.

a) <u>VLAN Service Establishment Charge</u>

The VLAN Service Establishment Charge is a non-recurring charge and applies to each individual VLAN provisioned.

(T)

- 16. <u>Public Packet Data Network</u> (Cont'd)
  - 16.5 <u>Metro Ethernet Service (Metro Ethernet)</u> (Cont'd)
    - 16.5.3 <u>Rate Regulations</u> (Cont'd)

(E) <u>Service Suspension</u>

Suspension of service by the Customer during the service period is not allowed.

Transmittal No. 186

Issued: December 17, 2014

## 16. <u>Public Packet Data Network</u> (Cont'd)

#### 16.5 <u>Metro Ethernet Service (Metro Ethernet)</u> (Cont'd)

## 16.5.3 <u>Rate Regulations</u> (Cont'd)

(F) <u>Term Discounts</u>

Metro Ethernet may be ordered at the customer's option on a monthly rate basis or for Term Discount periods of 36 months (3 years) or a customer specified term of 60 months (5 years) or greater up to 84 months.

(D)

(D)

For customers that subscribe to the Term Discount plan for 36 months (3 years) or 60 months (5 years) or greater up to 84 months, the Term Discount percentage as set forth in 17.4.8 following will be frozen from Company initiated decreases, for the entire discount period at the percent in effect at the beginning of the Term Discount period.

If a Term Discount Percentage increase occurs during the term of an existing Term Discount plan, the increased percentage will be applied automatically to the remainder of the current Term Discount period.

At the end of the Term Discount period, the customer may convert to month-to-month service or subscribe to a new Term Discount plan. If the customer does not submit an access service request or other written notice of election for a new Term Discount plan fifteen business days prior to the end of the discount period, the rates will automatically convert to month-to-month service rates.

To be included in a Term Discount plan all eligible Metro Ethernet rate elements must be ordered for the same commitment term (i.e., all 36 months, all 60 months, or all at the specified months ordered greater than 60 months) and with the same service date. When additional capacity is subsequently added, it will be available only on a month-to-month basis unless the discount period of the entire service is upgraded.

Metro Ethernet ordered for Term Discount periods of 36 months or 60 months or greater, up to 84 months, will be exempt from Telephone Company initiated rate increases throughout the selected service period established at the beginning of that service commitment period.

(C)

#### 16. Public Packet Data Network (Cont'd)

#### 16.5 Metro Ethernet Service (Metro Ethernet) (Cont'd)

## 16.5.3 Rate Regulations (Cont'd)

#### (F) Term Discounts (Cont'd)

Eligible Metro Ethernet rate elements are all monthly recurring charges (T) for services provided by the Telephone Company. As long as the number of Metro Ethernet services included in a Term Discount plan remains constant, customer requests to install and disconnect Metro Ethernet services, including changes affecting different wire centers and/or customer designated premises, will not change the current Term Discount period or the minimum service period and Discontinuance of Service charges as set forth in (3) following will not apply.

#### (1)Upgrades in Term Discounts

Services provided under monthly rates or Term Discount rates may be upgraded to a Term Discount plan at any time without incurring nonrecurring charges or discontinuance charges for existing services. The new Term Discount plan must meet or exceed the service term of the plan being upgraded. For example, a service with a 36 month commitment period may be upgraded to a new 36 month, 60 month service period or a customer specified period greater than 60 months up to 84 months. The monthly rates will be those that are in effect at the time the service is upgraded. A new minimum service period applies to all Metro Ethernet that is upgraded.

(2)Upgrades in Capacity

> If the customer chooses to upgrade a service under the Term Discount rate plan to a higher capacity (i.e., 10 Mbps to 100 Mbps), discontinuance charges will not apply, provided all the following conditions are met:

- the customer's order for the disconnect of the existing 10 Mbps Metro Ethernet service and the installation of the new 100 Mbps Metro Ethernet service are received at the same time and specifically reference the application of upgrade in capacity;
- the customer's disconnect order for the existing 10 Mbps Metro Ethernet service must reference the 100 Mbps Metro Ethernet Service installation order;

(T)

(T)

(T)

(T) (T)

(T)

(T)

(T)

## 16. <u>Public Packet Data Network</u> (Cont'd)

## 16.5 <u>Metro Ethernet Service (Metro Ethernet)</u> (Cont'd)

## 16.5.3 <u>Rate Regulations</u> (Cont'd)

- (F) <u>Term Discounts</u> (Cont'd)
  - (2) <u>Upgrades in Capacity (Cont'd)</u>
    - the new Term Discount period meets or exceeds the Term Discount period being discontinued.

A new minimum service period applies to all upgrades. Nonrecurring charges for an equivalent capacity of the existing services being upgraded to the higher speed service will not be assessed.

#### (3) <u>Discontinuance of Service</u>

If the customer chooses to disconnect all or a portion of the service prior to the expiration of the Term Discount period, discontinuance charges will apply to the portion of the service being discontinued.

Should the customer choose to discontinue a Term Discount plan prior to the completion of the minimum service period, discontinuance charges will apply. Discontinuance charges equal to one-hundred percent of the total undiscounted monthly rates, less any amounts previously paid, will apply for the minimum service period. Additionally, discontinuance charges of twenty-five percent of the total undiscounted monthly charges will apply to the remaining portion of the discount service term.

Should the customer choose to discontinue service ordered under a Term Discount plan after the minimum service period but before the completion of the discount period, discontinuance charges will apply. Discontinuance charges of twenty-five percent of the total undiscounted monthly charges will apply to the remaining portion of the discount period. For example, a customer has a 10 Mbps Service which it chooses to discontinue after 33 months into an 84-month service term. The discontinuance charge would be 0.25 times 51 months times the undiscounted monthly rates for that service.

Transmittal No. 186

(T)

(T)

## ACCESS SERVICE

## 16. <u>Public Packet Data Network</u> (Cont'd)

## 16.5 <u>Metro Ethernet Service (Metro Ethernet)</u> (Cont'd)

16.5.3 <u>Rate Regulations</u> (Cont'd)

## (F) <u>Term Discounts</u> (Cont'd)

(4) <u>Metro Ethernet Fixed Rate Option</u>

Where offered, the Metro Ethernet Fixed Rate Option (Metro Ethernet FRO) provides the Metro Ethernet Term Discount Plan customer with stabilized rates that will apply to the customer's Metro Ethernet service elements throughout the length of the customer's selected Metro Ethernet Term Discount Plan commitment period.

When the customer subscribes to a Metro Ethernet FRO, the stabilized rates for the Metro Ethernet service elements included under a Metro Ethernet FRO plan will not be subject to any Telephone Company initiated rate increases and decreases during the customer's selected term commitment period.

The Metro Ethernet FRO is only available from those Telephone(T)Companies listed in the table at Section 16.5, preceding, which(T)offer the Metro Ethernet FRO during the availability window(T)specified in Section 17, following.(T)

The Metro Ethernet FRO is only available when the customer(T)establishes a new 36 month or 60 month Metro Ethernet TermDiscount Plan commitment with the Telephone Company. Anexisting Metro Ethernet Term Discount Plan customer wishing tosubscribe to an available Metro Ethernet FRO may replace itsexisting term plan commitment with a new 36 month or 60(T)month Metro Ethernet Term Discount Plan commitment. If(T)applicable, term plan discontinuance charges as described in (3),(T)above, would apply to the customer's Metro Ethernet Term(T)Discount Plan being replaced, and would be calculated using the<br/>monthly rates specified in Section 17, following.(T)

(T)

## ACCESS SERVICE

#### 16. Public Packet Data Network (Cont'd)

#### 16.5 Metro Ethernet Service (Metro Ethernet) (Cont'd)

## 16.5.3 Rate Regulations (Cont'd)

(4)

#### (F) Term Discounts (Cont'd)

Metro Ethernet Fixed Rate Option (Cont'd) (T) In order to subscribe to an available Metro Ethernet FRO, the customer must notify the Telephone Company in writing during the time period specified in that Metro Ethernet FRO plan that it wishes to establish a new 36 month or 60 month Metro Ethernet Term Discount Plan with Metro Ethernet FRO stabilized rates. (T)The stabilized rates specified in Section 17, following, for an available Metro Ethernet FRO apply in lieu of the non-stabilized (T) rates specified in Section 17, following. The Metro Ethernet FRO stabilized rates will apply to the customer's Metro Ethernet (T)service elements only during the 36 month or 60 month commitment period established by the customer at the time it (T) subscribes to the Metro Ethernet FRO plan. Except as provided herein, all other provisions related to the Metro Ethernet Term Discount Plan as specified in Section (T)16.5.3(F) apply to a Metro Ethernet Term Discount Plan customer that subscribes to a Metro Ethernet FRO plan. (十) An Metro Ethernet Term Discount Plan customer with Metro (T) Ethernet FRO stabilized rates may replace or discontinue its Metro Ethernet Term Discount Plan at any time during its (T)selected term commitment period subject to the provisions described in (3), above. If applicable, term plan discontinuance charges as described in (3), above, apply and would be calculated using the monthly rates specified in the Metro (T) Ethernet FRO plan to which the customer subscribed.

(T)

## ACCESS SERVICE

## 16. <u>Public Packet Data Network</u> (Cont'd)

## 16.5 <u>Metro Ethernet Service (Metro Ethernet)</u> (Cont'd)

16.5.3 <u>Rate Regulations</u> (Cont'd)

- (F) <u>Term Discounts</u> (Cont'd)
  - (4) <u>Metro Ethernet Fixed Rate Option</u> (Cont'd)

An Metro Ethernet Term Discount Plan customer with Metro Ethernet FRO stabilized rates may not renew or extend its Metro Ethernet FRO plan subscription beyond the end of the term commitment period selected at the time it subscribed to the Metro Ethernet FRO plan. At the end of the customer's term commitment period, a Metro Ethernet Term Discount Plan customer with Metro Ethernet FRO stabilized rates may choose (T) to:

- subscribe to a new Metro Ethernet Term Discount Plan (T) commitment period with the monthly rates and nonrecurring charges specified in Section 17, following;
- subscribe to a new Metro Ethernet Term Discount Plan commitment period with Metro Ethernet FRO stabilized rates, if an alternative Metro Ethernet FRO plan is available at that time, as specified in Section 17, following; or
- revert to the undiscounted monthly rates and nonrecurring charges specified in Sections 17, following.

If the customer does not notify the Telephone Company in writing of its choice by the end of its existing term commitment period, the Telephone Company will automatically convert the customer's Metro Ethernet billing for current and future Metro (T) Ethernet service elements to the undiscounted monthly rates and (T) nonrecurring charges specified in Section 17, following.

An Access Order Charge does not apply to establish a new or discontinue an existing Metro Ethernet FRO. An Access Order (T) Charge also does not apply when at the end of the customer's Metro Ethernet Term Discount Plan the customer subscribes to a (T) new Metro Ethernet Term Discount Plan or reverts to billing (T) using the undiscounted monthly rates and nonrecurring charges specified in Section 17, following.

## 16. <u>Public Packet Data Network</u> (Cont'd)

## 16.5 <u>Metro Ethernet Service (Metro Ethernet)</u> (Cont'd)

## 16.5.3 <u>Rate Regulations</u> (Cont'd)

(G) <u>Service Level Commitment</u>

Service Level Commitment (SLC) and associated guarantees for network performance and operational measurements will be available with the Company's Metro Ethernet where technically feasible. There is no additional charge for an SLC.

In order for technical feasibility for SLC to exist, the Company must have installed at the Customer's premises Company-owned terminating equipment capable of supporting an SLC for the individual Metro Ethernet service. The Company will install such equipment for all new Metro Ethernet orders. For existing Metro Ethernet service, the Company is undertaking to upgrade any existing Company-owned Metro Ethernet customer premises terminating equipment to Company-owned equipment capable of supporting an SLC. Until such time as the Company is able to install Metro Ethernet customer premises terminating equipment and formally notifies the Customer of successful installation of the terminating equipment, an SLC will not apply to a Metro Ethernet Service circuit or any offering related to the circuit.

Notwithstanding the requirement for installation and provision by the Company of Metro Ethernet customer premises terminating equipment as described above, other factors may affect technical feasibility. If such other factors prevent technical feasibility for an SLC for a Metro Ethernet circuit, the circuit will not qualify for an SLC.

SLC is exclusively applicable to On-Net Service. "On-Net Service" is defined as one or more Services for which all termination points and all transitory paths are directly connected by and to the Company facilities-based network.

(N)

(N)

## 16. <u>Public Packet Data Network</u> (Cont'd)

## 16.5 <u>Metro Ethernet Service (Metro Ethernet)</u> (Cont'd)

#### 16.5.3 <u>Rate Regulations</u> (Cont'd)

(G) <u>Service Level Commitment</u> (Cont'd)

For the purposes of SLC, Metro Ethernet is considered "Protected" if it is ordered and provisioned through geographically diverse paths, in which case communications are automatically re-routed during a Metro Ethernet interruption until normal operating conditions are restored. Metro Ethernet is considered "Unprotected" if it is ordered without geographically diverse routing.

## (1) <u>Installation</u>

After assigning facilities for Metro Ethernet, the Company will supply Customer with an Order Confirmation. The Order Confirmation will include information regarding the provisioning of Metro Ethernet and an anticipated activation date. Unless prevented by circumstances beyond its control, the Company will install Metro Ethernet by the due date. The Company's failure to meet the due date target will entitle the Customer to a nonrecurring credit toward the monthly recurring charges (MRC) as follows:

Number of Days Past Anticipated Activation Date	Nonrecurring Credit for Affected Service
3 business days	None
4 business days	5% of the MRC of the Service
Each business day beyond 4 days	An additional 5% of the MRC, capped at 100% of the MRC for any Service

## **Installation Credit**

Transmittal No. 186

(N)

(N

16. <u>Public Packet Data Network</u> (Cont'd)

## 16.5 <u>Metro Ethernet Service (Metro Ethernet)</u> (Cont'd)

- 16.5.3 <u>Rate Regulations</u> (Cont'd)
  - (G) <u>Service Level Commitment</u> (Cont'd)
    - (2) <u>Service Availability</u>

Service Availability is the percentage of time during a billing period that Metro Ethernet is capable of exchanging data between the Company-provisioned termination points of the Service.

Service Availability is guaranteed to be 99.999% for a Protected Service and 99.95% for an Unprotected Service.

"Outage" is the unavailability of Metro Ethernet for reasons other than (i) negligence or acts of the Customer or its agents, (ii) failure of Customer-provided power source, (iii) failure or malfunction of Customer-owned equipment, (iv) causes beyond the reasonable control of the Company including but not limited to acts of God, fire, lightning, storm, flood, or other natural disaster, (v) laws, orders, rules, regulations, directions, or actions of governmental authorities having jurisdiction over service, (vi) any civil or military action including national emergencies, riots, war, terrorism and civil insurrections, or (vii) Planned Maintenance. (N)

(Ń)

16. <u>Public Packet Data Network</u> (Cont'd)

## 16.5 <u>Metro Ethernet Service (Metro Ethernet)</u> (Cont'd)

- 16.5.3 <u>Rate Regulations</u> (Cont'd)
  - (G) <u>Service Level Commitment</u> (Cont'd)
    - (2) Service Availability (Cont'd)

The measurement of Outage length begins when the Customer opens a trouble ticket with the Company regarding Outage, or at the logged date/time indicated on a Metro Ethernet impairmentrelated alarm generated by Company-operated network equipment. The Outage period ends when Metro Ethernet is restored for use by Customer. If Customer opens a trouble ticket with the Company but declines to release Metro Ethernet Service for testing and repair by the Company, the service is assumed to be capable of exchanging data, and shall not be considered eligible for Outage credit during that time.

Nonrecurring credit due as a result of Outage will be determined as set forth in the following tables:

Length of Outage (cumulative)	Nonrecurring Credit for Affected Service
30 seconds or less (~ 99.999% Service Availability)	None
Between 30 seconds and 6 hours	10% of the MRC
Between 6 hours and 12 hours	20% of the MRC
Between 12 hours and 18 hours	30% of the MRC
Between 18 hours and 24 hours	40% of the MRC
24 hours and above	50% of the MRC

# **Protected Service**

(N)

(N)

## 16. <u>Public Packet Data Network</u> (Cont'd)

## 16.5 <u>Metro Ethernet Service (Metro Ethernet)</u> (Cont'd)

16.5.3 <u>Rate Regulations</u> (Cont'd)

#### (G) <u>Service Level Commitment</u> (Cont'd)

(2) Service Availability (Cont'd)

## **Unprotected Service**

Length of Outage (cumulative)	Nonrecurring Credit for Affected Service
30 minutes or less (~ 99.95% Service Availability)	None
Between 30 minutes and 6 hours	10% of the MRC
Between 6 hours and 12 hours	20% of the MRC
Between 12 hours and 18 hours	30% of the MRC
Between 18 hours and 24 hours	40% of the MRC
24 hours and above	50% of the MRC

The credits specified above are non-cumulative, however, in any billing period, the Customer shall be entitled to the highest level of credit justified based on the total combined duration of any Outages.

#### (a) <u>Chronic Unavailability</u>

Notwithstanding the service unavailability reasons defined at 16.5.3.G(2), preceding, Protected Service is considered to be chronically unavailable if Metro Ethernet experiences three or more Outages within a 30day period, or cumulative Outage time exceeding 12 cumulative hours within a 30- day period. Notwithstanding the service unavailability reasons defined at 16.5.3.G(2), preceding, Unprotected Service is considered to be chronically unavailable if Metro Ethernet experiences three or more separate Outages of more than 12 hours each within a 30-day period or for more than 36 cumulative hours within a 30-day period.

## 16. <u>Public Packet Data Network</u> (Cont'd)

- 16.5 <u>Metro Ethernet Service (Metro Ethernet)</u> (Cont'd)
  - 16.5.3 <u>Rate Regulations</u> (Cont'd)
    - (G) <u>Service Level Commitment</u> (Cont'd)
      - (2) Service Availability (Cont'd)
        - (a) <u>Chronic Unavailability</u> (Cont'd)

If Metro Ethernet is deemed chronically unavailable, the Customer shall have the option to either (a) obtain credits as set forth above or (b) terminate the affected service prior to the end of the committed term without penalty. To be eligible for termination without penalty as a result of chronic unavailability, the request to terminate Metro Ethernet must be delivered to the Company in writing within 30 days of chronic unavailability.

(3) Latency

"Latency" is the average round-trip transmission time required for a packet to travel between the Company-provisioned termination points of Metro Ethernet within the Company's network during a billing period. Latency is expressed in milliseconds (ms). The Company's Latency target is 20 ms or less.

Nonrecurring credits due as a result of excess Latency will be determined as set forth in the following table:

Latency	Nonrecurring Credit for Affected Service
20 ms or less	None
20.01 - 30.00 ms	10% of the MRC
30.01 - 40.00 ms	20% of the MRC
40.01 - 50.00 ms	30% of the MRC
50.01 - 60.00 ms	40% of the MRC
• 60.01 ms or above	• 50% of the MRC

(N)

(N)

## 16. <u>Public Packet Data Network</u> (Cont'd)

## 16.5 <u>Metro Ethernet Service (Metro Ethernet)</u> (Cont'd)

- 16.5.3 <u>Rate Regulations</u> (Cont'd)
  - (G) <u>Service Level Commitment</u> (Cont'd)
    - (4) <u>Packet Delivery</u>

"Packet Delivery" is the percentage of packets successfully transmitted between the Service endpoints within the Company's network during a billing period. The Company's Packet Delivery target is 99.9%.

Nonrecurring credits due as a result of substandard Packet Delivery will be determined as set forth in the following table:

Packet Delivery	Nonrecurring Credit for Affected Service
99.9% or greater	None
99.5% - 99.8%	10% of the MRC
99.0% - 99.49%	20% of the MRC
98.0% - 98.99%	30% of the MRC
97.0% - 97.99%	40% of the MRC
Less than 97%	50% of the MRC

(N)

(N)

## 16. <u>Public Packet Data Network</u> (Cont'd)

## 16.5 <u>Metro Ethernet Service (Metro Ethernet)</u> (Cont'd)

16.5.3 <u>Rate Regulations</u> (Cont'd)

## (G) <u>Service Level Commitment</u> (Cont'd)

(5) <u>Jitter</u>

"Jitter" is the average variation in Latency during a billing period. Jitter is expressed in milliseconds (ms). The Company's Jitter target is 2 ms or less.

Nonrecurring credits due as a result of excessive Jitter will be determined as set forth in the following table:

Jitter	Nonrecurring Credit for Affected Service
Less than 2 ms	None
2.01 – 4.00 ms	10% of the MRC
4.01 – 6.00 ms	20% of the MRC
6.01 – 8.00 ms	30% of the MRC
8.01 – 10.00 ms	40% of the MRC
10.01 ms or above	50% of the MRC

# (6) <u>Service Credits</u>

Service Credits will be based on the Company's network performance data. All Service Credits are non-cumulative between Service Level Guarantees. The total of all Service Credits within any single billing period shall not exceed 100% of the MRC for Metro Ethernet Service.

Request for credit must be made in writing within 30 days of the impairment occurrence. Impairment type, impairment date, and Service-identifying information must be included in the request.

(Ń)

(N)

Transmittal No. 186

Issued: December 17, 2014

#### 16. <u>Public Packet Data Network</u> (Cont'd)

#### 16.5 <u>Metro Ethernet Service (Metro Ethernet)</u> (Cont'd)

16.5.3 <u>Rate Regulations</u> (Cont'd)

#### (G) <u>Service Level Commitment</u> (Cont'd)

#### (7) <u>Maintenance</u>

The Company will use reasonable efforts to notify Customer of planned maintenance that is expected to result in Metro Ethernet impairment. For Emergency Maintenance, the Company shall notify Customer as soon as practical under the circumstances. Planned and emergency maintenance periods will not be included in the calculation of Outage, impairments, or Service credits. If planned maintenance exceeds the time scheduled and results in an unscheduled impairment, Customer will be entitled to nonrecurring credit as set forth in Section 16.5.3.G(2), Service Availability, preceding.

Unless otherwise agreed to between the parties, planned maintenance is performed during the Company's standard maintenance windows. If Metro Ethernet impairments are expected, Customer's designated contact will be notified via email or telephone. Such notification will inform the Customer of the anticipated beginning and ending times for network maintenance. (N)

(N)

(Ç)

(Ċ)

## ACCESS SERVICE

## 16. <u>Public Packet Data Network</u> (Cont'd)

## 16.6 <u>High Speed Internet (HSI) Access Service</u>

Issuing Carriers Offering HSI

Voice-Data	Mt. Horeb Telephone Company
Monthly Rates for HSI Access Service – Voice-Data	Х
Monthly Rates for HSI Access Service - Data-Only	х
HSI Term and Volume Discount (HSITVP) Rates – Voice-Data	
HSI Term and Volume Discount (HSITVP) Rates – Data-Only.	
HSI Term Pricing Arrangement (HSITPA) - Voice-Data	Х
HSI Term Pricing Arrangement (HSITPA) - Data-Only	Х

"X" denotes that issuing carrier offers the indicated service.

See Section 16.6.2(A) for description of rate options.

#### 16. <u>Public Packet Data Network</u> (Cont'd)

#### 16.6 <u>High Speed Internet (HSI) Access Service</u>

16.6.1 General Description

#### (A) <u>Basic Service Description</u>

High Speed Internet (HSI) Access Service is a high-speed packet based service for the transmission of data between local exchange customer designated premises and Internet Service Providers (ISPs) by the Telephone Company designated data technology and equipment. HSI Access Service is offered at various downstream (Down) and upstream (Up) speeds. The "Up" speed represents transmission speed in kilobits per second (Kbps) or megabits per second (Mbps), from the point of demarcation at the customer's designated premises to the Telephone Company's HSI Access Service Connection Point; while the "Down" speed represents transmission speed in Kbps or Mbps from the Telephone Company's HSI Access Service Connection Point to the point of demarcation at the customer's designated premises. Actual speed may be affected by loop distance and other factors.

The HSI Access Service may require a splitter at both the customer's designated premises and the Telephone Company's serving wire center to split the traffic between data and voice. The customer is responsible for providing and maintaining the splitter at the customer designated premises.

(M)

 $(\mathbf{M})$ 

Certain material currently found on this page formerly appeared on Original Page 16-51.

Transmittal No. 110

Issued: October 12, 2005

Effective: October 27, 2005

(M)

(C)

(T)

 $(\mathbf{C})$ 

(T)

(T)

(M)

## ACCESS SERVICE

#### 16. <u>Public Packet Data Network</u> (Cont'd)

#### 16.6 High Speed Internet (HSI) Access Service

16.6.1 General Description (Cont'd)

(B) <u>Service Provisioning</u>

HSI Access Service is provisioned over existing Telephone Company copper facilities and transported to the Telephone Company's backbone network. HSI Access Service provides a connection from the customer's designated location (CDL) to the HSI Access Service Connection Point.

Access from the Telephone Company's HSI Access Service Connection Point will be provided via Special Access Metallic Service, Special Access High Capacity Special Access Service, Special Access Synchronous Optical Channel Service and/or Frame Relay Access Service, where facilities permit. Special Access Metallic Service is available in Section 7.4 preceding. Special Access High Capacity Special Access Service is available in Section 7.10 preceding. Special Access Synchronous Optical Channel Service is available in Section 7.11 preceding. Frame Relay Access Service is available in Section 16.1 preceding. If a customer utilizes Special Access Service or Frame Relay Access Service pursuant to sections 7 or 16.1 preceding, the associated rates and charges for such facilities shall apply in addition to the rates and charges associated with the HSI Access Service rate element.

Certain material currently found on this page formerly appeared on Original Page 16-51.

Transmittal No. 110

Issued: October 12, 2005

Effective: October 27, 2005

#### 16. <u>Public Packet Data Network</u> (Cont'd)

#### 16.6 <u>High Speed Internet (HSI) Access Service</u> (Cont'd)

- 16.6.1 <u>General Description</u> (Cont'd)
  - (B) <u>Service Provisioning</u> (Cont'd)

Following are the types of HSI Access Connections that can be ordered for the indicated Telephone Companies offering HSI Access Service. For all types of HSI Access Connections other than Frame Relay Access Service, both a Channel Termination charge and a DSL Access Connection charge will apply. For DSL Access Connections provisioned over Frame Relay Access Service, a Frame Relay Inter-Network Port is required together with Permanent Virtual Circuits (PVCs) for each HSI Access Line served. Charges required under the following referenced tariff sections are in addition to the charges indicated in this section for HSI Access Service.

	HSI Access Service Connection Tariff Section	Mt. Horeb Telephone Company
Metallic Ethernet Connection – 10Base-T	7.10.3(B)	
Metallic Ethernet Connection – 100Base-T	7.10.3(B)	Х
Special Access High Capacity 1.544 Mbps (DS1)	7.10.3(F)	Х
Special Access High Capacity 44.736 Mbps (DS3)	7.10.3(F)	Х
Synchronous Optical Channel Service OC3/OC3c 155.52 Mbps	7.11.3(F)	
Synchronous Optical Channel Service OC12 622.08 Mbps	7.11.3(F)	Х
Frame Relay Access Service	16.1	

(C)

(Ċ)

"X" denotes that the type of HSI Access Service Connection is offered by the indicated issuing carrier.

#### 16. <u>Public Packet Data Network</u> (Cont'd)

#### 16.6 High Speed Internet (HSI) Access Service (Cont'd)

#### 16.6.1 <u>General Description</u> (Cont'd)

(B) <u>Service Provisioning</u> (Cont'd)

The Telephone Company will qualify the local exchange service loop between the customer's designated premises and the serving wire center. The purpose of qualification is to determine the availability and suitability of existing Telephone Company facilities to provide the service, and to determine if Loop Conditioning is required to support HSI Access Service. The Telephone Company will not provision this service on facilities which are not suitable for HSI Access Service.

The Telephone Company does not undertake to originate data, but offers the use of its HSI Access Service, where available, to customers for the purpose of transporting data originated by the customer or a third party.

HSI Access Service is limited to use for transmission of data between the designated premises of a local exchange customer of the Telephone Company and the local exchange customer's ISP. The high speed data transmission path installed by the Telephone Company under an HSI Access Service offering for use for transmission of data between the designated premises of a local exchange customer and the local exchange customer's ISP may also be used by the local exchange customer for transmission of data for purposes of receiving one-way video services. Use of the HSI Access Service for one-way video transmission is subject to the availability and technical capability of the Telephone Company HSI Access Service Connection Point. This connection is subject to the technical capability of the Telephone Company HSI Access Service Connection must be provisioned under applicable rates, terms and conditions for appropriate jurisdiction.

(M)

(M)

Certain material currently found on this page formerly appeared on Original Page 16-52.

- 16. <u>Public Packet Data Network</u> (Cont'd)
  - 16.6 <u>High Speed Internet (HSI) Access Service</u> (Cont'd)
    - 16.6.1 <u>General Description</u> (Cont'd)
      - (B) <u>Service Provisioning</u> (Cont'd)

All customers will be served from the nearest suitably equipped end office designated by the Telephone Company. HSI Access Service will be provided subject to the availability and limitations of the Telephone Company wire centers and outside plant facilities. HSI Access Service is only available where permitted by technical capabilities of the Telephone Company, including but not limited to facility distance and type of physical plant.

(C) <u>Responsibility of the Telephone Company</u>

The Telephone Company will provision and maintain HSI Access Service for the customer up to and including the Network Interface Device (NID) or the protector. The Telephone Company will advise the customer of the customer premises equipment (CPE) necessary to support HSI Access Service that the customer will need to purchase. The Telephone Company will provide to the ISP technical specifications for connection to the Telephone Company's HSI Access Service applicable to the technology deployed by the Telephone Company.

(D) <u>Rights of the Telephone Company</u>

HSI Access Service will be provided over existing Telephone Company local exchange service lines. Rates and regulations for HSI Access Service are in addition to any rates and regulations that apply for the associated local exchange service line provided under the terms and conditions in the Telephone Company's general and/or local exchange service tariffs. The Telephone Company will automatically disconnect HSI Access Service when the associated local exchange service line is disconnected for any reason.

The Telephone Company will not provision HSI Access Service if the Telephone Company has reasonably determined that (a) it is not technically feasible over existing facilities or (b) it will cause interference problems within the Telephone Company's network or other facilities.

During the Telephone Company's network maintenance and software update period, it may be necessary to temporarily place the HSI Access Service central office equipment out of service. The Telephone Company reserves the right to temporarily interrupt HSI Access Service at other times in emergency situations. (N)

(N)

#### 16. <u>Public Packet Data Network</u> (Cont'd)

#### 16.6 High Speed Internet (HSI) Access Service (Cont'd)

#### 16.6.1 <u>General Description</u> (Cont'd)

#### (E) <u>Responsibility of the Customer</u>

The customer is responsible for providing the Telephone Company with the necessary information to provision HSI Access Service (e.g., customer name, telephone number and premises address; billing name and address when different from the customer name and premise address; its Internet Protocol (IP) address; and the contact name and telephone number of the ISP with which the customer's HSI Access Service will interconnect).

The customer is responsible for providing compatible customer premises equipment (CPE) that is used for connection to HSI Access Service.

When HSI Access Service is ordered by the ISP, the ISP customer is responsible for providing the Telephone Company with the necessary information (e.g., Data Link Connection Identifier(s), and/or Internet Protocol) to provision the HSI Access Service.

The ISP customer will obtain the appropriate authorization to allow the Telephone Company to provision HSI Access Service over the customer's end user's existing telephone exchange service line.

Where required, the ISP customer will be responsible for obtaining permission from its subscriber(s) for the Telephone Company's agents or employees to enter the customer's designated premises at a mutually agreed upon time for the purpose of installing, inspecting, repairing, or upon termination of the service, removing the service components of the Telephone Company.

The ISP customer will deal directly with its end user customers with respect to all matters pertaining to the service provided, including marketing, sales, ordering, installation, maintenance, trouble reporting, repair, billing and collections.

(N)

(N)

## 16. <u>Public Packet Data Network</u> (Cont'd)

## 16.6 High Speed Internet (HSI) Access Service (Cont'd)

## 16.6.2 <u>Rate Regulations</u>

#### (A) <u>Rate Elements</u>

Servi	e are three types of rates and charges applicable to HSI Access ce. These are a monthly rate, a nonrecurring charge and a network figuration charge.	(C)   (C)
(1)	Monthly Rates for HSI Access Service	(T)
	The monthly rate applies each month or fraction thereof for each local exchange service line equipped with HSI Access Service.	
	For purposes of application of the monthly rate, HSI may be ordered under any of the following options that are offered by the Telephone Company as indicated in the table at Section 16.6.	(N)   (N)
	Monthly Rates Without Discount	(N)
	Customers may order HSI Access Service at a monthly rate without discount. Monthly rates apply without any volume or term commitment. There is no minimum period for HSI Access Service.	
	HSI Term and Volume Plan (HSITVP) Rates	
	For Telephone Companies offering HSI Term and Volume Plant (HSITVP) rates, Customers may order HSI Access Service under Section 16.6.2(E), HSI Term and Volume Plan (HSITVP) Rates.	
	HSI Term Pricing Arrangement (HSITPA) Rates	
	For Telephone Companies offering HSI Term Pricing Arrangement rates, Customers may order HSI Access Service under Section 16.6.2(F), HSI Term Pricing Arrangement (HSITPA) rates.	(N)

Certain material formerly found on this page now appears on Original Pages 16-55.2 and 16-55.3.

Transmittal No. 110

Issued: October 12, 2005

Effective: October 27, 2005

#### 16. <u>Public Packet Data Network</u> (Cont'd)

#### 16.6 High Speed Internet (HSI) Access Service (Cont'd)

#### 16.6.2 <u>Rate Regulations</u> (Cont'd)

- (A) <u>Rate Elements (</u>Cont'd)
  - (1) <u>Monthly Rates for HSI Access Service</u> (Cont'd)

#### Service Classes

HSI is provided under two classes of service, Voice-Data and Data-Only.

#### Voice-Data

HSI Access Service provided on the basis of voice-data is designed to support affordable high speed Internet access for residential and business end users. The actual throughput achieved by voice-data is not guaranteed and may be affected by many factors, such as Internet congestion. Voice-Data HSI Access Service is provisioned over the end user's existing Telephone Company local exchange telephone service line utilized for voice communications. When provisioned over the end user's existing local exchange telephone service line, HSI utilizes a centrally placed splitter or inline filters to isolate the voice band service and equipment from the HSI Access Service and equipment.

Data-Only

HSI Access Service provided on a data-only basis is provisioned over a separate, dedicated data-only Telephone Company local exchange line facility.

(N)

(N)

Transmittal No. 110

Issued: October 12, 2005

#### 16. <u>Public Packet Data Network</u> (Cont'd)

- 16.6 <u>High Speed Internet (HSI) Access Service</u> (Cont'd)
  - 16.6.2 Rate Regulations (Cont'd)
    - (A) <u>Rate Elements</u> (Cont'd)
      - (2) <u>Nonrecurring Charge</u>

A nonrecurring charge applies per local exchange service line for the installation of HSI Access Service.

The Telephone Company will waive the Nonrecurring Charge for each new HSI Access Line ordered when the customer commits to retain the HSI Access Line for a minimum period of 12 months following installation of service. If the HSI Access Line is disconnected for any reason prior to the end of the 12month minimum commitment period, the Telephone Company will bill the customer an amount equal to the waived Nonrecurring Charge.(1)

(1) Waiver of Nonrecurring Charge previously provided under provision in rate sections for Mt. Horeb Telephone Company at Section 17.4.8.1(D) at page 17-321.2.

Transmittal No. 122

Effective: August 1, 2006

(C)

(C)

- 16. <u>Public Packet Data Network</u> (Cont'd)
  - 16.6 <u>High Speed Internet (HSI) Access Service</u> (Cont'd)
    - 16.6.2 <u>Rate Regulations (Cont'd)</u>
      - (A) <u>Rate Elements</u> (Cont'd)
        - (3) <u>HSI Access Service Network Reconfiguration Charge</u> (T)

An HSI Access Service Network Reconfiguration Charge applies (M) when the HSI Access Service customer's ISP requests the Telephone Company to modify the Telephone Company's network to accommodate a change in the HSI Access Service customer's existing HSI Access Service line. A nonrecurring charge applies for each request per HSI Access Service line. The Telephone Company will bill the HSI Access Service Network Reconfiguration Charge to the HSI Access Service customer's ISP. No HSI Access Service Network Reconfiguration Charge shall apply where the change requested by the HSI Access Service customer is for a change in HSI Access Service transmission speed.

All changes to existing HSI Access Service (including but not limited to change of ISP), other than changes involving HSI Access network reconfigurations and administrative activities, will be treated as a discontinuance of the existing service and an installation of a new service. A nonrecurring installation charge will apply per HSI Access Service line for this work activity.

Rates and charges for HSI Access Service are set forth in 17.4.8 following.

(M)

Certain material currently found on this page formerly appeared on Original Page 16-55.

Transmittal No. 110

Issued: October 12, 2005

Effective: October 27, 2005

(N)

## ACCESS SERVICE

#### 16. <u>Public Packet Data Network</u> (Cont'd)

16.6 <u>High Speed Internet (HSI) Access Service</u> (Cont'd)

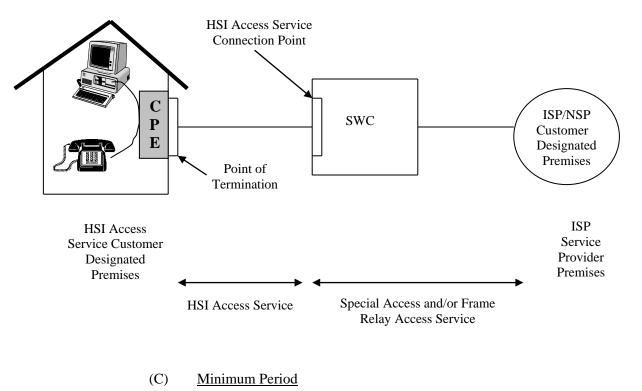
16.6.2 <u>Rate Regulations</u> (Cont'd)

(B) <u>Rate Application</u>

HSI Access Service is based on differing volume levels of HSI Access Service connections per Section 17.4.8, following.

The rates applicable to HSI Access Service provided under an HSI Access Service Term and Volume Plan (HSI Access Service-TVP) arrangement are specified in 17.4.8, following.

The following diagram depicts a typical HSI Access Service configuration:



The minimum period for which HSI Access Service is provided to a customer and for which charges are applicable is one month.

(N)

(T)

## ACCESS SERVICE

## 16. <u>Public Packet Data Network</u> (Cont'd)

- 16.6 <u>High Speed Internet (HSI) Access Service</u> (Cont'd)
  - 16.6.2 Rate Regulations (Cont'd)
    - (D) <u>Moves</u>

A move involves a change in the physical location of one of the following:

- The Point of Termination at the customer designated premises
- The customer's designated premises

The provisions for moves of HSI Access Service are the same as those described in Section 7.2.3, preceding, except that an Access Order Charge will not apply.

- (E) HSI Term and Volume Plan (HSITVP) Rates
  - (1) <u>Description</u>

The terms and conditions specified herein are applicable to HSI Access Service where the Telephone Company offers an HSI Access Service Term and Volume Plan (HSITVP) and are in addition to other regulations as specified in this tariff. Telephone Companies offering HSITVP are indicated at Section 16.6 preceding. (C)

The HSI Access Service Term and Volume Plan (TVP) will allow customers discounted access rates based upon the volume and/or term commitment. Rates will be based upon the TVP selected by the customer. TVP plans for an HSI Access Service offered by a Telephone Company, if any, will be indicated in the Telephone Company's respective rate section for HSI Access Service in Section 17.4.8 following.

Term plans of one (1), two (2) and three (3) years may be available to all customers at applicable rates set forth in the tariff regardless of when the subscription is made for an HSI Access Service TVP arrangement. The customer must designate on the order the type of payment plan selected.

The minimum volume commitment of the TVP selected must be met within twelve (12) months after the TVP is initiated.

### 16. <u>Public Packet Data Network</u> (Cont'd)

- 16.6 <u>High Speed Internet (HSI) Access Service</u> (Cont'd)
  - 16.6.2 <u>Rate Regulations</u> (Cont'd)
    - (E) <u>HSI Term and Volume Plan (HSITVP) Rates</u> (Cont'd)

(T)

(T)

### (2) <u>Rate Application</u>

Upon expiration of a TVP period, the customer may choose a new TVP period, convert to month-to-month or terminate service. The month-to-month rates will be those rates that are in effect at the time of conversion. If the customer fails to make a choice by the end of the TVP period, the HSI Access Service will continue billing at the existing term and volume commitment level rates and a new TVP period will begin based on previously effective term and volume commitment. All terms and conditions, including Termination Liabilities will apply to the new TVP period.

Conversion to a month-to-month or different TVP period will require the customer to submit a change order. Conversion of existing TVP service to a different TVP period will be allowed without application of any nonrecurring charges.

(3) Changes in Length of TVP Period

The customer may elect to convert to a new TVP period subject to the following conditions:

- (a) Credit will not be given toward the new payment period for payments made under the original TVP arrangement.
- (b) Nonrecurring charges will not be reapplied for existing service(s).
- (c) If the new TVP period is shorter in length than the time remaining under the existing TVP, the change to the new TVP period constitutes a discontinuance of the existing TVP service and termination liability charges apply.

Transmittal No. 110

Issued: October 12, 2005

#### 16. <u>Public Packet Data Network</u> (Cont'd)

- 16.6 <u>High Speed Internet (HSI) Access Service</u> (Cont'd)
  - 16.6.2 <u>Rate Regulations</u> (Cont'd)

(E)	<u>HSI 7</u>	<u>Cerm and Volume Plan (HSITVP) Rates</u> (Cont'd)	(T)
	(4)	Rate Changes	
		The customer may terminate the HSITVP without penalty or liability should the rates increase during the term of the existing TVP, with the exception of rate changes that may occur as a result of FCC presubscription for rate increases.	(T)
	(5)	Annual Review	
		Each customer's HSITVP will be reviewed annually. The	(T)

customer will be notified as to the status of the TVP if the inservice quantity of HSI Access Services falls below the minimum volume commitment. An allowance of up to 3% will be considered as still having met the volume commitment. Where the customer has less than the volume commitment quantity for a specified discount, charges will be assessed.

If the total number of HSI Access Services in service qualifies the customer for a different TVP rate, the customer will have the option of increasing the commitment quantity for the remainder of the plan.

(6) <u>HSITVP Conditions</u>

After enrolling in the plan, the customer may delete or add HSI Access Services rated at the specified term period/threshold level rate at any time during the plan.

Transmittal No. 110

Issued: October 12, 2005

(T)

### 16. <u>Public Packet Data Network</u> (Cont'd)

#### 16.6 <u>High Speed Internet (HSI) Access Service</u> (Cont'd)

16.6. <u>Rate Regulations</u> (Cont'd)

#### (E) <u>HSI Term and Volume Plan (HSITVP) Rates</u> (Cont'd)

# (T)

(T)

#### (7) <u>Shortfall Charges for Failing To Meet Commitment</u>

At the annual review, if the total volume in service does not meet the volume commitment, a payment equal to the difference between the HSITVP rate and the highest rate that would have been charged for services not under the TVP plan plus 10% will be assessed. The payment will be calculated using the prorated HSI Access Service aggregation quantity at the time of the review. The customer may choose to increase the volume commitment within 30 days after enrollment to the TVP and continue the TVP arrangement or choose to be billed on a going forward basis under either a different TVP or under the monthto-month rates. If after 30 days, the TVP volume levels are not met, the TVP will be automatically changed to the standard month-to-month rates.

#### (8) <u>Termination Liability</u>

When a HSITVP service is discontinued prior to the end of the commitment period, termination liability charges will apply, as set forth below, based on the remainder of the TVP period in effect at the time of disconnect.

<u>One Year TVP</u> – Prorated payment based on the HSI Access Service Level Package mix times the number of remaining months of the first year's recurring charges.

<u>Two Year TVP</u> – Prorated payment based on the HSI Access Service Level Package mix times the number of remaining months of the first and second year's recurring charges.

<u>Three Year TVP</u> – Prorated payment based on the HSI Access Service Level Package mix times the number of remaining months of the first, second and third year's recurring charges.

#### 16. <u>Public Packet Data Network</u> (Cont'd)

#### 16.6 <u>High Speed Internet (HSI) Access Service</u> (Cont'd)

16.6. <u>Rate Regulations</u> (Cont'd)

#### (F) HSI Term Pricing Arrangement (HSITPA) Rates

#### (1) <u>Description</u>

The HSI Term Pricing Arrangement (HSITPA) provides the customer with reduced rates based on a term commitment of one year and payment of a single HSITPA Monthly Charge in addition to the charges for each individual HSI Access Service line. An Access Order Charge applies for each order to establish the initial HSITPA.

When the customer subscribes to a HSITPA, all HSI Access Service arrangement lines currently provided by the Telephone Company will be billed at the rates and charges specified in Section 17.4, following, for the length of the term commitment. In addition to the charge for each HSI arrangement connected to an end user customer, the customer will be billed the single HSITPA Monthly Charge specified in Section 17.4, following.

If the Telephone Company decreases the rates specified in Section 17.4, following, during the term of a commitment period, the decreased rates will automatically be applied for the remainder of the current commitment period.

At the end of the HSITPA term,, the customer may elect to establish a new HSITPA term commitment, convert to\_Monthly Rates Without Discount or HSI Term and Volume Plan (HSITVP) rates or discontinue service. If the customer does not make an election by the end of the HSITPA term, the rates for all HSI arrangement lines will automatically be converted to Monthly Rates Without Discount. An Access Order Charge will not apply to any election made by the customer at the end of the HSITP term. An HSITP is subject to payment for early termination as described in (4), following.

(N)

(N)

#### 16. <u>Public Packet Data Network</u> (Cont'd)

- 16.6 High Speed Internet (HSI) Access Service (Cont'd)
  - 16.6. <u>Rate Regulations</u> (Cont'd)
    - (F) (F) <u>HSI Term Pricing Arrangement (HSITPA) Rates</u> (Cont'd)
      - (2) <u>Upgrades in HSITPA</u>

A customer may terminate a HSITPA without the application of a termination liability charge when the customer replaces its original HSITPA commitment with a new HSITPA commitment provided the pricing option of the new HSITPA commitment is equal to or greater than the pricing option of the original HSITPA commitment. An Access Order Charge will not apply when the customer replaces an existing HSITPA commitment with a new HSITPA commitment under this provision.

(3) <u>Termination Without Liability</u>

A customer may terminate a HSITPA commitment without the application of a termination liability charge if the Telephone Company increases the HSITPA monthly rates described in Section 17.4. following, during the term of the existing commitment. The customer has 90 days following such rate increase to notify the Telephone Company in writing of its intent to terminate its HSITPA under this section; otherwise, the increased rates will apply for the remainder of the commitment period.

(N)

(N)

- 16. <u>Public Packet Data Network</u> (Cont'd)
  - 16.6 High Speed Internet (HSI) Access Service (Cont'd)
    - 16.6. <u>Rate Regulations</u> (Cont'd)
      - (F) HSI Term Pricing Arrangement (HSITPA) Rates

#### (N)

(4) <u>Termination with Liability</u>

If the customer elects to terminate its HSITPA commitment prior to the end of the commitment period for any reason other than specified in (2) or (3), preceding, a termination liability charge will apply. For each HSITPA commitment terminated prior to the end of the commitment period, the Telephone Company will bill the customer a charge equal to the HSITPA Monthly Charge for its selected pricing option as specified in Section 17.4, following, multiplied by the number of months remaining in the commitment period.

HSI Monthly Rates Without Discount as described in Section 17.4, following, will apply to all in-service HSI Access Service arrangement lines following the early termination of a HSITPA term commitment.

(N)

## 16. <u>Public Packet Data Network</u> (Cont'd)

## 16.7 Asynchronous Transfer Mode Cell Relay Access Service (ATM-CRS)

Telephone Companies providing Asynchronous Transfer Mode Cell Relay Access Service under this Section are indicated in the following table.

Carrier	SAC	Ports	DSL Access Service Connection	VPs	VCC	Inverse Multi- plexing	Term Discount	
Livingston Telephone Company	442107	X	Х	Х	Х		Х	ĺ
ITS Telecommunications Systems, LLC	210331	X	Х	Х	Х		Х	
Foothills Rural Telephone Coop. Corp., Inc.	260406	Х	Х	Х	Х		Х	
Union Springs Telephone Company	250322	X	Х	Х	Х		Х	
Community Telephone Company	442061	X	Х	Х	Х		Х	
Wilkes Telephone Membership Corporation	230510	X	Х	Х	X		Х	

#### 16. Public Packet Data Network (Cont'd)

#### Asynchronous Transfer Mode Cell Relay Access Service (ATM-CRS) 16.7

Telephone Companies providing Asynchronous Transfer Mode Cell Relay Access Service under this Section are indicated in the following table.

Carrier	SAC	Ports	DSL Access Service Connection	VPs	vcc	Inverse Multi- plexing	Term Discount

(D)

Transmittal No. 221

Effective: March 16, 2019

## 16. <u>Public Packet Data Network</u> (Cont'd)

## 16.7 <u>Asynchronous Transfer Mode Cell Relay Access Service (ATM-CRS)</u>

Telephone Companies providing Asynchronous Transfer Mode Cell Relay Access Service under this Section are indicated in the following table.

Carrier	SAC	Ports	DSL Access Service Connection	VPs	VCC	Inverse Multi- plexing	Term Discount
Bixby Telephone Company	431969	Х	Х	Х	Х		

(D) (D)

# 16. <u>Public Packet Data Network</u> (Cont'd)

## 16.7 Asynchronous Transfer Mode Cell Relay Access Service (ATM-CRS)

Telephone Companies providing Asynchronous Transfer Mode Cell Relay Access Service under this Section are indicated in the following table.

Carrier	SAC	Ports	DSL Access Service Connection	VPs	VCC	Inverse Multi- plexing	Term Discount	
								(D
								(D

(D)

## 16. <u>Public Packet Data Network</u> (Cont'd)

16.7 Asynchronous Transfer Mode Cell Relay Access Service (ATM-CRS)

Telephone Companies providing Asynchronous Transfer Mode Cell Relay Access Service under this Section are indicated in the following table.

Carrier	SAC	Ports	DSL Access Service Connection	VPs	VCC	Inverse Multi- plexing	Term Discount

(D)

#### 16. <u>Public Packet Data Network</u> (Cont'd)

## 16.7 Asynchronous Transfer Mode Cell Relay Access Service (ATM-CRS)

Telephone Companies providing Asynchronous Transfer Mode Cell Relay Access Service under this Section are indicated in the following table.

Carrier	SAC	Ports	DSL Access Service Connection	VPs	VCC	Inverse Multi- plexing	Term Discount
Hancock Rural Telephone Corporation d/b/a NineStar Connect	320775	X	Х	X	X		
Totah Communications, Inc.	432030	X	X	X	X		
Totah Communications, Inc.	412030	X	Х	X	X		
		V	V	V	V		
Arkwest Communications, Inc.	401734	X	Х	X	X		

Transmittal No. 242

Effective: April 1, 2022

#### 16. <u>Public Packet Data Network</u> (Cont'd)

## 16.7 Asynchronous Transfer Mode Cell Relay Access Service (ATM-CRS)

Telephone Companies providing Asynchronous Transfer Mode Cell Relay Access Service under this Section are indicated in the following table.

Carrier	SAC	Ports	DSL Access Service Connection	VPs	vcc	Inverse Multi- plexing	Term Discount
Eastex Telephone Cooperative, Inc.	442068	X	X	X	X		
Highland Telephone Cooperative	190237	X	X	X	X		
Mark Twain Rural Telephone Company	421914	X	X	X	X		
Twin Lakes Telephone Cooperative Corp.	290579	X	X	X	X		
cop.							

#### 16. <u>Public Packet Data Network</u> (Cont'd)

## 16.7 Asynchronous Transfer Mode Cell Relay Access Service (ATM-CRS)

Telephone Companies providing Asynchronous Transfer Mode Cell Relay Access Service under this Section are indicated in the following table.

Carrier	SAC	Ports	DSL Access Service Connection	VPs	VCC	Inverse Multi- plexing	Term Discount	
								(D)
								(D)
								(D)
								(D)
								(D)
								(D)
								(D)
								(D)

#### 16. <u>Public Packet Data Network</u> (Cont'd)

## 16.7 Asynchronous Transfer Mode Cell Relay Access Service (ATM-CRS)

Telephone Companies providing Asynchronous Transfer Mode Cell Relay Access Service under this Section are indicated in the following table.

Carrier	SAC	Ports	DSL Access Service Connection	VPs	VCC	Inverse Multi- plexing	Term Discount
		ļ					

(D)

#### 16. <u>Public Packet Data Network</u> (Cont'd)

## 16.7 Asynchronous Transfer Mode Cell Relay Access Service (ATM-CRS)

Telephone Companies providing Asynchronous Transfer Mode Cell Relay Access Service under this Section are indicated in the following table.

Carrier	SAC	Ports	DSL Access Service Connection	VPs	VCC	Inverse Multi- plexing	Term Discount

(D)

Effective: March 16, 2019

#### 16. <u>Public Packet Data Network</u> (Cont'd)

## 16.7 Asynchronous Transfer Mode Cell Relay Access Service (ATM-CRS)

Telephone Companies providing Asynchronous Transfer Mode Cell Relay Access Service under this Section are indicated in the following table.

Carrier	SAC	Ports	DSL Access Service Connection	VPs	VCC	Inverse Multi- plexing	Term Discount

(D)

Transmittal No. 221

President 7852 Walker Drive, Greenbelt, Maryland 20770

#### 16. <u>Public Packet Data Network</u> (Cont'd)

## 16.7 Asynchronous Transfer Mode Cell Relay Access Service (ATM-CRS)

Telephone Companies providing Asynchronous Transfer Mode Cell Relay Access Service under this Section are indicated in the following table.

Carrier	SAC	Ports	DSL Access Service Connection	VPs	VCC	Inverse Multi- plexing	Term Discount
Foothills Rural Telephone Coop. Corp., Inc.	260406			Х	Х		(1
Union Springs Telephone Company	250322			Х	Х		(1

#### 16. <u>Public Packet Data Network</u> (Cont'd)

#### 16.7 <u>Asynchronous Transfer Mode Cell Relay Access Service (ATM-CRS)</u> (Cont'd)

#### 16.7.1 General

Asynchronous Transfer Mode Cell Relay Access Service (ATM-CRS) is a connection-oriented transport service that is based on Asynchronous Transfer Mode (ATM) technology using fixed length, 53-byte cells. ATM cells generated by ATM-compatible customer premises equipment (CPE) are transmitted through the Telephone Company's ATM-CRS network to a pre-specified destination.

ATM-CRS provides customers requiring high-speed data transport for bandwidth intensive data, voice or video applications with the ability to interconnect multiple locations using the Telephone Company's ATM-CRS network. The customer may use ATM-CRS to interconnect its customer designated premises (CDPs) served by the Telephone Company's ATM-CRS network, to interconnect its local area network (LAN) to the Telephone Company's ATM-CRS network and/or to interconnect its CDPs to an ATM network located outside of the Telephone Company's serving territory.

# (**b**)

(M)

### (D)

 $(\mathbf{M})$ 

### 16.7.2 <u>Service Description</u>

ATM-CRS is provided using a combination of Ports, Virtual Paths and Virtual Circuit Channels. An ATM-CRS Port is required to provide the interface into the Telephone Company's ATM-CRS network. A Virtual Path (VP) is required to establish a transmission path between any two ATM-CRS Ports. Virtual Circuit Channels (VCCs) may be ordered from the Telephone Company to establish a communications path between any two CDPs or established by the customer using its own equipment.

Service is provided, where available, between CDPs and designated Telephone Company Serving Wire Centers (SWCs). ATM-CRS will be furnished where suitable facilities exist as determined by the Telephone Company. The Telephone Company will identify its ATM-CRS equipped Serving Wire Centers in the NATIONAL EXCHANGE CARRIER ASSOCIATION, INC. Tariff F.C.C. No. 4.

Material currently on this formerly appeared on Original Page 16-61.

#### 16. <u>Public Packet Data Network</u> (Cont'd)

#### 16.7 Asynchronous Transfer Mode Cell Relay Access Service (ATM-CRS)

16.7.2 Service Description (Cont'd)

For the Telephone Companies under this section, as indicated on Page 16-61, (C) rates and charges for ATM-CRS are specified in the respective Telephone (C) (C) Company Section 17.4, following. The application of rates and charges for ATM-CRS is described later in this section.

#### 16.7.3 Obligations of the Customer

In addition to the regulations described in other sections of this tariff, the following provisions apply to ATM-CRS:

- (A) The customer is responsible for providing the Telephone Company with the necessary information to provision ATM-CRS as specified in Section 5.2 Ordering Requirements, preceding.
- **(B)** The customer is responsible for providing and maintaining all required customer premises equipment (CPE), which is compatible with ATM-CRS and complies with the standards specified in the following publications: The ATM Forum Technical Committee ATM User-Network Interface (UNI) Signaling Specification (Version 4.0), Private Network-Network Interface Specification (Version 1.0) and BISDN Inter Carrier Interface (B-ICI) Specification (Version 2.0). A customer ordering Ethernet-based ATM-CRS Ports is also responsible for ensuring that its CPE complies with the standards specified in Technical Reference IEEE Std. 802.3, Part 3, Clause 15 for 10BASE-F, Clause 26 for 100BASE-F and Clauses 34 through 38 for 1000BASE-X connections. A customer ordering the ATM-CRS Port Internet Protocol (IP) Function is also responsible for ensuring that its CPE hands off IP packets to the Telephone Company's ATM-CRS network in a format that complies with the standards specified in the Internet Engineering Task Force Request For Comments (RFC) 791 entitled "INTERNET PROTOCOL, DARPA Internet Program Protocol Specification" (September 1981) and RFC 1483 entitled "Multiprotocol Encapsulation over ATM Adaptation Layer 5" (July 1993).
- 16.7.4 <u>Rate Regulations</u>

This section contains the regulations governing the rates and charges that apply for ATM-CRS. Regulations governing the rates and charges for Special Access Service or other Public Packet Data Network Service provided under this tariff used in conjunction with ATM-CRS are as specified in the respective service's section of this tariff.

Transmittal No. 129

Issued: June 15, 2007

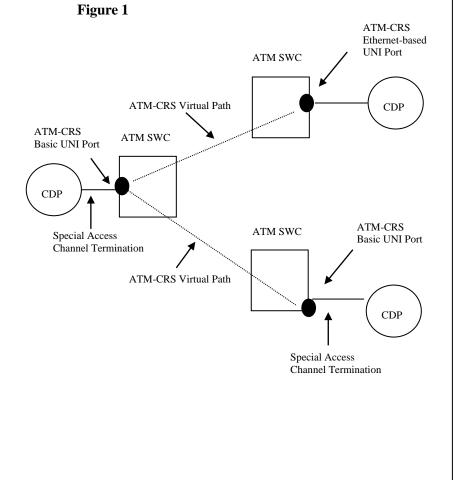
Effective: June 30, 2007

#### 16. <u>Public Packet Data Network</u> (Cont'd)

#### 16.7 Asynchronous Transfer Mode Cell Relay Access Service (ATM-CRS)

16.7.4 <u>Rate Regulations</u> (Cont'd)

The following diagrams depict generic views of the components of ATM-CRS. In the first figure, all of the customer's CDPs are served by ATM-CRS equipped SWCs. The ATM-CRS customer orders the applicable ATM-CRS components pursuant to the provisions specified in this section and the applicable Special Access Service components pursuant to the provisions specified in Section 7, preceding.



 $(\mathbf{h})$ 

(N)

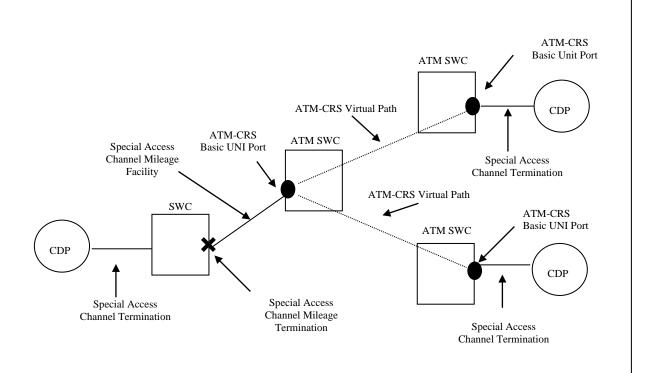
Issued: December 1, 2003

#### 16. <u>Public Packet Data Network</u> (Cont'd)

#### 16.7 Asynchronous Transfer Mode Cell Relay Access Service (ATM-CRS)

16.7.4 <u>Rate Regulations</u> (Cont'd)

In the second figure, one of the customer's CDPs is not served by an ATM-CRS equipped SWC. The ATM-CRS customer orders the applicable ATM-CRS components pursuant to the provisions specified in this section and the applicable Special Access Service components pursuant to the provisions specified in Section 7, preceding.



#### Figure 2

(N)

(N)

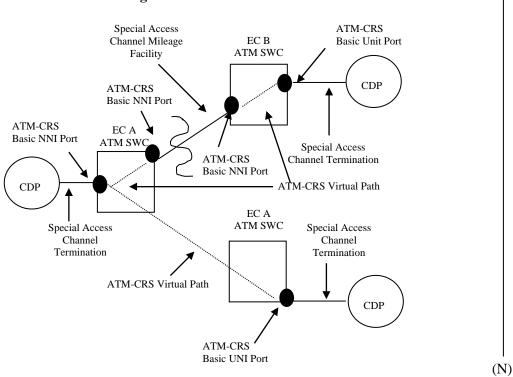
## ACCESS SERVICE

#### 16. <u>Public Packet Data Network</u> (Cont'd)

#### 16.7 Asynchronous Transfer Mode Cell Relay Access Service (ATM-CRS)

16.7.4 <u>Rate Regulations</u> (Cont'd)

In the third figure, one of the customer's CDPs is served by another telephone company's ATM network. The ATM-CRS customer orders the applicable ATM-CRS components from the Telephone Company pursuant to the provisions specified in this section and the applicable Special Access Service components pursuant to the provisions specified in Section 7, preceding. In addition, the customer will order the applicable ATM and special access services components from the distant telephone company.



#### Figure 3

### 16. <u>Public Packet Data Network</u> (Cont'd)

#### 16.7 Asynchronous Transfer Mode Cell Relay Access Service (ATM-CRS)

16.7.4 <u>Rate Regulations</u> (Cont'd)

### (A) <u>Rate Categories</u>

Provision of ATM-CRS Access Service by the Telephone Company is indicated by inclusion of ATM-CRS Access Service rates in the Telephone Company's respective Section 17. In the event the Telephone Company offers some but not all elements of ATM-CRS Access Service, the elements offered by the Telephone Company will be indicated by the inclusion of rates for each element offered in the Telephone Company's respective rate section.

The various ATM-CRS Access Service components are described below.

### (1) <u>ATM-CRS Ports</u>

An ATM-CRS Port receives ATM cells from the customer's ATM-compatible CPE, validates the addressing parameters contained in the cell headers, and transmits the cells into the ATM-CRS network. The ATM-CRS Port also receives ATM cells from the Telephone Company's ATM-CRS network or from an ATM network located outside of the Telephone Company's serving territory, validates the addressing parameters contained in the cell headers, and transmits the cells to the pre-designated CDP.

ATM-CRS Ports are available with a User Network Interface (UNI) or a Network to Network Interface (NNI) as described below. Each ATM-CRS Port must be associated with a minimum of one ATM-CRS Virtual Path or DSL Access Service Connection optional function.

Interconnection of the Telephone Company's ATM-CRS network to another ATM network located outside of the Telephone Company's serving territory is provided using ATM-CRS Basic NNI ports and Telephone Company provided Special Access Services.

(N)

(N)

## ACCESS SERVICE

- 16. <u>Public Packet Data Network</u> (Cont'd)
  - 16.7 Asynchronous Transfer Mode Cell Relay Access Service (ATM-CRS)
    - 16.7.4 <u>Rate Regulations</u> (Cont'd)
      - (A) <u>Rate Categories</u> (Cont'd)
        - (1) <u>ATM-CRS Ports</u>
          - (a) <u>Basic User Network Interface (UNI) Port</u>

Basic UNI Ports provide a port only interface to the Telephone Company's ATM-CRS network and do not include the required transport facility between the CDP and the Telephone Company's SWC at which the basic UNI Port is located. Transport to connect the CDP with the basic UNI Port is provided using Telephone Company provided DS1 or DS3 High Capacity and/or, where available, OC3 or OC12 Synchronous Optical Channel Services as described in Sections 7.10 and 7.11, preceding. Basic UNI Ports are available at bandwidth speeds of 1.544 Mbps, 44.736 Mbps, and, where the Telephone Company offers Synchronous Optical Channel Service, 155.52 Mbps and 622.08 Mbps.

(b) <u>Ethernet-based User Network Interface (UNI) Port</u>

Ethernet-based UNI Ports are used to interconnect the customer's Ethernet compatible CPE with the Telephone Company's ATM-CRS network and include the transport facility between the CDP and the Telephone Company's SWC, provided that the CDP is served by the SWC in which the Ethernet-based UNI Port is located. Where offered, Ethernet-based UNI Ports are available at bandwidth speeds of up to 10 Mbps (i.e., 10BASE-F), up to 100 Mbps (i.e., 100BASE-F) and up to 1 Gbps (i.e., 1000BASE-X).

- 16. <u>Public Packet Data Network</u> (Cont'd)
  - 16.7 Asynchronous Transfer Mode Cell Relay Access Service (ATM-CRS)
    - 16.7.4 <u>Rate Regulations</u> (Cont'd)
      - (A) <u>Rate Categories</u> (Cont'd)
        - (1) <u>ATM-CRS Ports</u> (Cont'd)
          - (c) <u>Basic Network to Network Interface (NNI) Port</u>

Basic NNI Ports provide a port only interface to the Telephone Company's ATM-CRS network and do not include the required transport facility between the CDP and the Telephone Company's SWC at which the basic NNI Port is located. Transport to connect the CDP with the basic NNI Port is provided using Telephone Company provided DS1 or DS3 High Capacity and/or OC3 or OC12 Synchronous Optical Channel Services described in Sections 7.10 and 7.11, preceding. Basic NNI Ports are available at bandwidth speeds of 1.544 Mbps, 44.736 Mbps, 155.52 Mbps and 622.08 Mbps.

(d) Ethernet-based Network to Network Interface (NNI) Port

Ethernet-based NNI Ports are used to interconnect the customer's Ethernet compatible CPE with the Telephone Company's ATM-CRS network and include a fiber only connection between the CDP and the Telephone Company's SWC, provided that the CDP is served by the SWC in which the Ethernet-based NNI Port is located. Ethernet-based NNI Ports are available at bandwidth speeds of up to 10 Mbps (i.e., 10BASE-F), up to 100 Mbps (i.e., 100BASE-F) and up to 1 Gbps (i.e., 1000BASE-X)

Monthly and nonrecurring charges apply for each ATM-CRS Port ordered. (I

(N)

16. <u>Public Packet Data Network</u> (Cont'd)

### 16.7 Asynchronous Transfer Mode Cell Relay Access Service (ATM-CRS)

16.7.4 <u>Rate Regulations</u> (Cont'd)

- (A) <u>Rate Categories</u> (Cont'd)
  - (2) <u>ATM-CRS Virtual Paths</u>

An ATM-CRS Virtual Path (VP) is a predefined, logical circuit established by the Telephone Company that is required to route ATM cells between any two ATM-CRS Ports located within the Telephone Company's ATM-CRS network. VPs may be established between two ATM-CRS UNI Ports, between an ATM-CRS UNI Port and an ATM-CRS NNI Port, or between two ATM-CRS NNI Ports. VPs are available in increments of 1 Mbps. The bandwidth capacity on a VP may not exceed the maximum bandwidth of the associated ATM-CRS Ports. In addition to specifying the bandwidth capacity required on its order, the customer must specify one of the following traffic routing prioritization parameters for each VP ordered.

(a) <u>Constant Bit Rate (CBR)</u>

CBR supports applications that require special network timing and minimal delay to ensure steady data flow of user information through the ATM-CRS network. Examples of applications requiring CBR include voice, some types of video and circuit emulation for higher speed special access services. CBR is the highest priority traffic on the network.

(b) <u>Variable Bit Rate – real time (VBR-rt)</u>

VBR-rt supports applications for which the data flow is bursty and requires low delay variance in ATM cell transmissions. Examples of applications requiring VBRrt include voice and video.

- 16. <u>Public Packet Data Network</u> (Cont'd)
  - 16.7 Asynchronous Transfer Mode Cell Relay Access Service (ATM-CRS)
    - 16.7.4 <u>Rate Regulations</u> (Cont'd)
      - (A) <u>Rate Categories</u> (Cont'd)
        - (2) <u>ATM-CRS Virtual Paths</u> (Cont'd)
          - (c) <u>Variable Bit Rate non real time (VBR-nrt)</u>

VBR-nrt supports applications for which the data flow is bursty and variable delays in ATM cell transmissions can be tolerated. Examples of applications requiring VBR-nrt include file transfer, multimedia and computer aided design/computer aided manufacturing (CAD/CAM).

(d) Unspecified Bit Rate (UBR) UBR supports applications for which the data flow is bursty and delay tolerant using "best effort" engineering. The Telephone Company will attempt to deliver all ATM cells received on a UBR VP, however, network congestion may result in a loss of ATM cells. Examples of applications requiring UBR include interactive data sessions, file transfers, monitoring and signaling.

Monthly and nonrecurring charges apply for each VP ordered. The monthly recurring charge is comprised of a fixed path charge and a variable bandwidth capacity charge, which is calculated based on the total bandwidth of the VP. For example, where the fixed path rate is \$5.00 and the variable bandwidth rate is \$17.50 per Megabit, the monthly charges for a 145 Mbps VBR-rt path would be \$2,542.50.

(N)

#### 16. <u>Public Packet Data Network</u> (Cont'd)

16.7 Asynchronous Transfer Mode Cell Relay Access Service (ATM-CRS)

16.7.4 <u>Rate Regulations</u> (Cont'd)

- (A) <u>Rate Categories</u> (Cont'd)
  - (3) <u>ATM-CRS Virtual Circuit Channels (VCCs)</u>

An ATM-CRS Virtual Circuit Channel (VCC) is a pre-defined logical circuit used to route ATM cells between any two CDPs served by the Telephone Company's ATM-CRS network. VCCs may be established by the customer using its CPE or by the Telephone Company in its ATM-CRS network via the service order process. Monthly and nonrecurring charges apply for each VCC ordered by the customer. Rates and charges specified in Section 17.4.8(B)(3), following, do not apply to VCCs established by the customer.

- (4) <u>Optional Features and Functions</u>
  - (a) <u>DSL Access Service Connection</u>

Where available, ATM-CRS UNI and/or NNI Ports may be equipped with the DSL Access Service Connection function. This function provides for the interconnection of ATM-CRS with ADSL Access Service described in either Section 8.1 or Section 16 preceding and Technical Reference ANSI T1.413-1998, and with SDSL Access Service as described in Section 16.3, preceding, provided by the Telephone Company under this tariff. The function also provides for the interconnection of ATM-CRS with a wireline broadband Internet transmission service provided on a non-tariffed common carrier basis. This optional function allows the ATM-CRS customer to receive ADSL, SDSL and/or wireline broadband Internet transmission service data traffic from and transmit ADSL, SDSL and/or wireline broadband Internet transmission service data traffic to its end user customers using a UBR traffic routing prioritization parameter. It is available only at Telephone Company designated DSL Access Service Connection Point SWCs located within the Telephone Company's serving territory. The speed of the DSL Access Service Connection function ordered by the customer may not exceed the speed of the associated ATM-CRS Port.

Transmittal No. 129

(C)

(C)

# 16. <u>Public Packet Data Network</u> (Cont'd)

# 16.7 Asynchronous Transfer Mode Cell Relay Access Service (ATM-CRS)

16.7.4 <u>Rate Regulations</u> (Cont'd)

- (A) <u>Rate Categories</u> (Cont'd)
  - (4) <u>Optional Features and Functions</u> (Cont'd)
    - (a) <u>DSL Access Service Connection</u> (Cont'd)

A nonrecurring charge applies per port to equip the ATM-CRS UNI or NNI Port with the DSL Access Service Connection function.

(i) A customer that requires a VBR-nrt traffic routing prioritization parameter may also order a DSL VCC between its CDP and the premises of its end user customer, provided such end user customer's premises is equipped with ADSL and/or SDSL Access Service provided by the Telephone Company under this tariff as described in Section 8.1, Section 16.2, and 16.3 preceding. Each DSL VCC is available with a maximum bandwidth capacity of 1 Mbps, however, the maximum speed to or from the ADSL and/or SDSL Access Service customer will not exceed the maximum peak speeds for the services as specified in the applicable DSL regulations of this tariff under which the Telephone Company provides DSL Access Service to the customer. The customer is responsible for specifying in its order the premises locations and number of DSL VCCs it wants established to each of its end user customers. Monthly and nonrecurring charges apply to each DSL VCC established by the Telephone Company. The DSL VCC charges apply in addition to the nonrecurring charge for equipping the ATM-CRS UNI or NNI Port with the DSL Access Service Connection function.

Transmittal No. 129

(C)

(Ċ)

### 16. <u>Public Packet Data Network</u> (Cont'd)

### 16.7 Asynchronous Transfer Mode Cell Relay Access Service (ATM-CRS)

(ii)

16.7.4 <u>Rate Regulations</u> (Cont'd)

- (A) <u>Rate Categories</u> (Cont'd)
  - (4) <u>Optional Features and Functions</u> (Cont'd)
    - (a) <u>DSL Access Service Connection</u> (Cont'd)

Where suitable facilities exist, a customer that requires the ability to send high speed multimedia transmissions may also order a MultiMedia VCC (MM-VCC) between its CDP and the premises of its end user customer, provided such end user customer's premises is equipped with ADSL Access Service as described in Section 16.2, preceding. The MM-VCC is available in increments of 1 Mbps, or 4 Mbps. The customer is responsible for specifying in its order the premises locations and the capacity of each MM-VCC. Transmission speed across the MM-VCC is not guaranteed and may be affected by factors that affect the actual speeds delivered, including the ADSL Access Service customer's distance from the Telephone Company Serving Wire Center, condition of the facilities, and any capacity limitations in the ATM-CRS customer's network design. Monthly and nonrecurring charges apply to each MM-VCC established by the Telephone Company. The MM-VCC charges apply in addition to the nonrecurring charge for equipping the ATM-CRS UNI or NNI Port with the DSL Access Service Connection function.

Transmittal No. 129

Effective: June 30, 2007

#### 16. <u>Public Packet Data Network</u> (Cont'd)

### 16.7 <u>Asynchronous Transfer Mode Cell Relay Access Service (ATM-CRS)</u> (Cont'd)

16.7.4 <u>Rate Regulations</u> (Cont'd)

- (A) <u>Rate Categories</u> (Cont'd)
  - (4) <u>Optional Features and Functions</u> (Cont'd)
    - (a) <u>DSL Access Service Connection</u> (Cont'd)
      - (ii) (Cont'd)

When a customer elects to change the bandwidth capacity of an existing MM-VCC or to remove an existing MM-VCC from an associated ADSL Access Service line, the MM-VCC nonrecurring charge specified in Section 17.4 will not apply. In lieu of such charge, the MM-VCC Design Change Charge will apply, as specified in Section 16.7.4, following.

When a customer disconnects a MM-VCC and the associated ADSL Access Service line at the same time, neither the MM-VCC nonrecurring charge or MM-VCC Design Change Charge will apply. (N)

(Ń)

(M)

## ACCESS SERVICE

- 16. <u>Public Packet Data Network</u> (Cont'd)
  - 16.7 Asynchronous Transfer Mode Cell Relay Access Service (ATM-CRS)
    - 16.7.4 <u>Rate Regulations</u> (Cont'd)
      - (A) <u>Rate Categories</u> (Cont'd)
        - (4) <u>Optional Features and Functions</u> (Cont'd)
          - (b) <u>ATM-CRS Port Internet Protocol (IP) Function</u>

Where available, ATM-CRS UNI and/or NNI Ports may be equipped with the ATM-CRS Port Internet Protocol (IP) Function. This non-chargeable optional function allows the customer to transmit IP packets, which were formatted by the customer's CPE in conformance with the standards specified in the Internet Engineering Task Force Request For Comments (RFC) 791 entitled "INTERNET PROTOCOL, DARPA Internet Program Protocol Specification" (September 1981) and RFC 1483 entitled "Multiprotocol Encapsulation over ATM Adaptation Layer 5" (July 1993), through the Telephone Company's ATM-CRS network. Monthly and nonrecurring charges do not apply to the ATM-CRS Port IP Function. When this function is installed subsequent to the installation of the ATM-CRS Port or removed from an existing ATM-CRS Port, an as specified in Section 17.4.1, following, will apply per order.

(c) Inverse Multiplexing Over ATM (IMA)

Inverse Multiplexing over ATM (IMA) allows a bandwidth option between DS1 (1.544 Mbps) and DS3 (45 Mbps) levels. IMA utilizes 2 to 8 DS1s and bundles them together to create a solid bandwidth increment of 3 Mbps, 4.6 Mbps, 6.1 Mbps, 7.7 Mbps, 9.2 Mbps, 10.7 Mbps or 12.3 Mbps. IMA is available over the following Service Classes Constant Bit Rate (CBR), Variable Bit Rate – non-real time (VBR-nrt) and Unspecified Bit Rate (UBR) as set forth in Section 16.7.4.(2) preceding.

Material currently found on this page formerly appeared on 1st Revised Page 16-72.1

Transmittal No. 113

(M)

(C) (x)

(C) (x)

# ACCESS SERVICE

### 16. <u>Public Packet Data Network</u> (Cont'd)

### 16.7 <u>Asynchronous Transfer Mode Cell Relay Access Service (ATM-CRS)</u>

- 16.7.4 <u>Rate Regulations</u> (Cont'd)
  - (A) <u>Rate Categories</u> (Cont'd)
    - (4) <u>Optional Features and Functions</u> (Cont'd)
      - (c) <u>Inverse Multiplexing Over ATM (IMA)</u> (Cont'd)

Where facilities allow, Customers may order IMA at the capacities indicated below. The customer will order and pay for the number of Special Access High Capacity 1.544 Mbps (DS1) Channel Terminations or Channel Mileage Terminations/ Facilities indicated in the table and the IMA Port Charge as specified in Section 17.4.1 following. The ATM Port charges as described above in Section 16.7.4(A)(1) do not apply.

Capacity	Number of Channel Terminations (or Channel Mileage Circuits) Required		
3 Mbps	2		
4.6 Mbps	3		
6.1 Mbps	4		
7.7 Mbps	5		
9.2 Mbps	6		
10.7 Mbps	7		
12.3 Mbps	8		

# (B) <u>Types of Rates and Charges</u>

There are two types of rates and charges. They are monthly rates and nonrecurring charges. The rates and charges are described below:

(1) <u>Monthly Rates</u>

Monthly rates are recurring rates that apply each month or fraction thereof that an ATM-CRS service component is provided. For billing purposes, each month is considered to have 30 days.

(x) Filed under authority of Special Permission No. 04-084 of the Federal Communications Commission.

Issued: December 28, 2004

#### 16. <u>Public Packet Data Network</u> (Cont'd)

#### 16.7 Asynchronous Transfer Mode Cell Relay Access Service (ATM-CRS)

16.7.4 <u>Rate Regulations</u> (Cont'd)

#### (B) <u>Types of Rates and Charges</u> (Cont'd)

(2) <u>Nonrecurring Charges</u>

Nonrecurring charges are one-time charges that apply for specific work activity (i.e., installation or change to an existing service). The types of nonrecurring charges that apply for ATM-CRS are installation of service and service rearrangements. These charges are in addition to the Access Order Charge as specified in Section 17.4.1, following.

(a) <u>Installation of Service</u>

Nonrecurring charges apply for installation of Ports, VPs, VCCs, and Optional Features and Functions ordered by the customer.

(b) <u>Service Rearrangements</u>

Service rearrangements are changes to existing (i.e., installed) services, which may be administrative only in nature as set forth below or, that involve an actual physical change to the service.

The VP nonrecurring charge will apply per VP to change the bandwidth capacity and/or to change the traffic routing prioritization parameter on an existing VP.

(N)

#### 16. <u>Public Packet Data Network</u> (Cont'd)

#### 16.7 Asynchronous Transfer Mode Cell Relay Access Service (ATM-CRS)

16.7.4 <u>Rate Regulations</u> (Cont'd)

- (B) <u>Types of Rates and Charges</u> (Cont'd)
  - (2) <u>Nonrecurring Charges</u> (Cont'd)
    - (b) <u>Service Rearrangements</u> (Cont'd)

Administrative changes will be made without charge(s) to the customer. Administrative changes are as follows:

- Change of customer name,
- Change of customer or customer's end user premises address when the change of address is not a result of physical relocation of equipment,
- Change in billing data (name, address, or contact name or telephone number),
- Change of agency authorization,
- Change of customer circuit identification,
- Change of billing account number,
- Change of customer or customer's end user contact name or telephone number, and
- Change of jurisdiction
- -
- (c) <u>Moves</u>

A move involves a change in the physical location of one of the following:

- The Point of Termination at the customer's premises
- The customer's premises

(N)

(N)

(N)

### ACCESS SERVICE

16. <u>Public Packet Data Network</u> (Cont'd)

#### 16.7 Asynchronous Transfer Mode Cell Relay Access Service (ATM-CRS)

16.7.4 <u>Rate Regulations</u> (Cont'd)

- (B) <u>Types of Rates and Charges</u> (Cont'd)
  - (2) <u>Nonrecurring Charges</u> (Cont'd)
    - (c) <u>Moves</u>

The charges for moving ATM-CRS service components are dependent on whether the move is to a different location within the same building, to a different building within the same SWC, or to a different building in a different SWC. The charges specified below apply in addition to any applicable charges for moving the associated Special Access Services as specified in Section 7.2.3, preceding.

(i) <u>Moves Within the Same Building</u>

Port only interfaces (i.e., Basic UNI/NNI Ports), VPs and VCCs are not impacted when a customer moves its Point of Termination to a different location within the same building. The charge for moving an Ethernet-based UNI or Ethernet-based NNI Port within the same building will be an amount equal to one half of the nonrecurring (i.e., installation) charge for the port. There will be no change in the minimum period requirements.

(Ņ)

(N)

## ACCESS SERVICE

- 16. <u>Public Packet Data Network</u> (Cont'd)
  - 16.7 Asynchronous Transfer Mode Cell Relay Access Service (ATM-CRS)
    - 16.7.4 <u>Rate Regulations</u> (Cont'd)
      - (B) <u>Types of Rates and Charges</u> (Cont'd)
        - (2) <u>Nonrecurring Charges</u> (Cont'd)
          - (c) <u>Moves</u>
            - (ii) Moves To a Different Building Within the Same SWC Port only interfaces (i.e., Basic UNI/NNI Ports), VPs and VCCs are not impacted when a customer moves its Point of Termination to a different building within the same SWC. The move of an Ethernet-based UNI or Ethernetbased NNI Port will be treated as discontinuance and start of service. Associated nonrecurring (i.e., installation) charges will apply. New minimum period requirements will be established for the new services. The customer will also remain responsible for satisfying all outstanding minimum period charges for the discontinued service.
            - (iii) Moves to a Different Building in a Different SWC A move to a different building in a different SWC will be treated as a discontinuance and start of service of all associated ATM-CRS service components. Associated nonrecurring (i.e., installation) charges will apply. New minimum period requirements will be established for the new services. The customer will also remain responsible for satisfying all outstanding minimum period charges for the discontinued service.

# 16. <u>Public Packet Data Network</u> (Cont'd)

# 16.7 Asynchronous Transfer Mode Cell Relay Access Service (ATM-CRS)

### 16.7.4 <u>Rate Regulations</u> (Cont'd)

# (C) <u>Minimum Periods</u>

The minimum period for ATM-CRS service components provided to a customer and for which charges are applicable are:

- Twelve months for ATM-CRS Ports
- One month for ATM-CRS Virtual Paths and Virtual Circuit Channels

When a customer replaces its existing ATM-CRS service with a new Ethernet Transport Service provided pursuant to Section 16.4, following, the Telephone Company will waive any unsatisfied minimum period charges that may otherwise be applicable. (N) | | | (N)

### 16. <u>Public Packet Data Network (Cont'd)</u>

#### 16.7 <u>Asynchronous Transfer Mode Cell Relay Access Service</u> (Cont'd)

#### 16.7.5 ATM-CRS Term Discount Plan

An optional term discount plan is available for Asynchronous Transfer Mode Cell Relay Access Service (ATM-CRS). Under the ATM-CRS Term Discount Plan, the monthly rates for eligible ATM-CRS service elements are reduced by a fixed percentage. The amount of the discount percentage differs based on the length of the term commitment period selected by the ATM-CRS customer.

ATM-CRS may be ordered at the customer's option on a month-to-month basis or, under a single term commitment period of either 36 months or 60 months. The customer must notify the Telephone Company in writing of the length of its selected term commitment period. For purposes of this plan, all ATM-CRS Basic User Network Interface (UNI), ATM-CRS Basic Network to Network Interface (NNI), ATM-CRS Ethernet-based UNI and ATM-CRS Ethernet-based NNI Ports included in a customer's ATM-CRS Term Discount Plan are referred to as committed ATM-CRS Ports. To be included in an ATM-CRS Term Discount Plan, all committed ATM-CRS Ports must be ordered for the same term commitment period (i.e., all 36 months or all 60 months) and remain in-service at the same bandwidth capacity throughout the entire term commitment period. ATM-CRS Ports installed after the establishment of the customer's ATM-CRS Term Discount Plan may be ordered on a month-to-month basis or added as additional committed ATM-CRS Ports to a customer's existing term commitment period as described in (A), below.

Access Order Charges as described in Section 5.4.1, preceding, do not apply to establish a new or make any changes to an existing ATM-CRS Term Discount Plan.

(N)

(N)

### 16. <u>Public Packet Data Network (Cont'd)</u>

#### 16.7 Asynchronous Transfer Mode Cell Relay Access Service (Cont'd)

### 16.7.5 <u>ATM-CRS Term Discount Plan</u> (Cont'd)

The monthly rates and term discount percentages for ATM-CRS service elements are set forth in Section 17, following.

The term discount percentage for the customer's selected term commitment period applies to all committed ATM-CRS Ports provided within the Telephone Company's operating territory. The term discount percentage also applies to the following eligible ATM-CRS elements when these elements are provided within the Telephone Company's operating territory and associated with a committed ATM-CRS Port: 1) ATM-CRS Virtual Paths (VPs); 2) ATM-CRS Virtual Circuit Channels (VCCs); 3) ATM-CRS Digital Subscriber Line VCCs (DSL VCCs); and 4) ATM-CRS MultiMedia VCCs (MM-VCCs). Since there are no bandwidth or in-service requirements for ATM-CRS VPs, ATM-CRS VCCs, ATM-CRS DSL VCCs and ATM-CRS MM-VCCs associated with committed ATM-CRS Ports under the ATM-CRS Term Discount Plan, customer ordered disconnects of or changes to the number or bandwidth capacities for these elements do not affect the customer's ATM-CRS Term Discount Plan.

The term discount percentage does not apply to:

1) ATM-CRS Ports ordered on a month-to-month basis;

2) ATM-CRS VPs, ATM-CRS VCCs, ATM-CRS DSL VCCs and ATM-CRS MM-VCCs that are not associated with a committed ATM-CRS Port; 3) ATM-CRS nonrecurring charges; and 4) special access services connected to an ATM-CRS Port.

(N)

(N)

(N)

(N)

# ACCESS SERVICE

#### 16. <u>Public Packet Data Network (Cont'd)</u>

#### 16.7 Asynchronous Transfer Mode Cell Relay Access Service (Cont'd)

#### 16.7.5 <u>ATM-CRS Term Discount Plan</u> (Cont'd)

Except as specified in (A)-(C), below, discontinuance charges will apply when the customer fails to satisfy the term commitment period or the in-service requirements for its committed ATM-CRS Ports.

The term discount percentage set forth in Section 17, following, will not be subject to Telephone Company initiated decreases during the customer's selected term commitment period.

If a term discount percentage increase occurs during the term of an existing ATM-CRS Term Discount Plan, the increased percentage will be applied automatically for the remainder of the customer's existing term commitment period.

At the end of the term commitment period, the customer may subscribe to a new ATM-CRS Term Discount Plan commitment period or revert to month-to-month rates. If the customer does not notify the Telephone Company in writing of its choice by the end of its existing term commitment period, the Telephone Company will automatically convert the customer's ATM-CRS billing to month-to-month rates. An Access Order Charge will not apply when a customer at the end of its existing term commitment period subscribes to a replacement ATM-CRS Term Discount Plan or reverts to month-to-month rates.

#### 16. <u>Public Packet Data Network (Cont'd)</u>

- 16.7 <u>Asynchronous Transfer Mode Cell Relay Access Service</u> (Cont'd)
  - 16.7.5 <u>ATM-CRS Term Discount Plan</u> (Cont'd)
    - (A) <u>ATM-CRS Port Additions</u>

An ATM-CRS Term Discount Plan customer will choose one of the following options when ordering a new ATM-CRS Port during its existing term commitment period:

- Add the new ATM-CRS Port to its existing ATM-CRS Term Discount Plan provided: 1) the customer commits to retain the newly installed ATM-CRS Port in-service at the same bandwidth capacity for the remainder of the existing term commitment period and 2) the ATM-CRS Port is being added before the last year of an existing term commitment period. The term commitment period of the customer's existing ATM-CRS Term Discount Plan will continue uninterrupted. During the last year of the commitment period, ATM-CRS Ports may not be added to an existing term commitment period.
- Order the new ATM-CRS Port on a month-to-month basis. No term discount percentage would apply to the newly installed ATM-CRS Port. The term commitment period of the customer's existing ATM-CRS Term Discount Plan will continue uninterrupted.
- 3) Replace the existing ATM-CRS Term Discount Plan in its entirety with a new ATM-CRS Term Discount Plan as described in (C), below.

(N)

(N)

- 16. <u>Public Packet Data Network (Cont'd)</u>
  - 16.7 Asynchronous Transfer Mode Cell Relay Access Service (Cont'd)
    - 16.7.5 <u>ATM-CRS Term Discount Plan</u> (Cont'd)
      - (B) <u>Committed ATM-CRS Port Replacements</u>
        - (1) An ATM-CRS Term Discount Plan customer may disconnect a committed ATM-CRS Port before the end of its existing term commitment period and replace it with one or more newly installed committed ATM-CRS Port(s) without the application of a discontinuance charge as described in (D), below, provided: 1) the bandwidth capacity of the replacement committed ATM-CRS Port(s) is equal to or greater than the bandwidth capacity of the disconnected committed ATM-CRS Port: 2) the customer commits to retain the replacement committed ATM-CRS Port(s) in-service at the same bandwidth capacity for the remainder of the existing term commitment period; 3) the replacement committed ATM-CRS Port(s) is added to the existing term commitment before the last year of an existing term commitment period; and 4) the customer's orders for the disconnection of the originally committed ATM-CRS Port and installation of the replacement committed ATM-CRS Port(s) are submitted to the Telephone Company at the same time and include cross references as described in Section 5.2.7, preceding.

Transmittal No. 178

 $(\mathbf{N})$ 

#### 16. <u>Public Packet Data Network (Cont'd)</u>

#### 16.7 Asynchronous Transfer Mode Cell Relay Access Service (Cont'd)

### 16.7.5 <u>ATM-CRS Term Discount Plan</u> (Cont'd)

- (B) <u>Committed ATM-CRS Port Replacements (Cont'd)</u>
  - (2) If the bandwidth capacity of the newly installed committed ATM-CRS Port(s) is less than the bandwidth capacity of the disconnected committed ATM-CRS Port, the disconnected committed ATM-CRS Port will be subject to a discontinuance charge as described in (D), below. The newly installed port(s) can be added as a committed ATM-CRS Port to the existing term commitment period or ordered on a month-to-month basis as described in (A), above.
  - (3) Since newly installed ATM-CRS Ports cannot be added to an existing term commitment period during the last year of the commitment period, an existing committed ATM-CRS Port disconnected during the last year of the commitment period cannot be replaced as described in (B)(1), above. The disconnected committed ATM-CRS Port will be subject to a discontinuance charge as described in (D), below. During the last year of the term commitment period, newly installed ATM-CRS Ports can be ordered as described in (A), above.

(N)

 $(\mathbf{N})$ 

#### 16. <u>Public Packet Data Network (Cont'd)</u>

#### 16.7 Asynchronous Transfer Mode Cell Relay Access Service (Cont'd)

16.7.5 <u>ATM-CRS Term Discount Plan</u> (Cont'd)

- (B) <u>Committed ATM-CRS Port Replacements (Cont'd)</u>
  - (4) An ATM-CRS Term Discount Plan customer may disconnect a committed ATM-CRS Port before the end of its existing term commitment period and replace it with one or more newly installed committed ETS Port(s) added to the customer's existing ETS Term Discount Plan without the application of a discontinuance charge as described in (D), below, provided:

1) the bandwidth capacity of the replacement committed ETS Port(s) is equal to or greater than the bandwidth capacity of the disconnected committed ATM-CRS Port; 2) the term commitment period remaining in the customer's existing ETS Term Discount Plan meets or exceeds the number of months remaining in the customer's existing ATM-CRS Term Discount Plan; 3) the customer commits to retain the replacement committed ETS Port(s) in-service at the same bandwidth capacity for the remainder of the customer's existing ETS Term Discount Plan term commitment period; 4) the replacement committed ETS Port(s) is added to the customer's existing ETS Term Discount Plan term commitment before the last year of an existing term commitment period; and 5) the customer's orders for the disconnection of the originally committed ATM-CRS Port and installation of the replacement committed ETS Port(s) are submitted to the Telephone Company at the same time and include cross references as described in Section 5.2.7, preceding.

Terms and conditions for the ETS Term Discount Plan are specified in Section 16.4.5, following. (N)

(N)

(N)

(N)

## ACCESS SERVICE

### 116. <u>Public Packet Data Network (Cont'd)</u>

- 16.7 Asynchronous Transfer Mode Cell Relay Access Service (Cont'd)
  - 16.7.5 <u>ATM-CRS Term Discount Plan</u> (Cont'd)
    - (C) ATM-CRS Term Discount Plan Replacements
      - (1) The customer may replace an existing ATM-CRS Term Discount Plan in its entirety with a new ATM-CRS Term Discount Plan without the application of a discontinuance charge as described in (D), below, provided: 1) the term commitment period of the new ATM-CRS Term Discount Plan meets or exceeds the number of months remaining in the customer's existing ATM-CRS term commitment period and 2) the bandwidth capacity of the committed ATM-CRS Ports under the new ATM-CRS Term Discount Plan meets or exceeds the bandwidth capacity of the committed ATM-CRS Ports in the customer's existing ATM-CRS term commitment period. The term discount percentage applicable for the new ATM-CRS Term Discount Plan will apply on a going forward basis based on the customer's written request to establish a new ATM-CRS Term Discount Plan commitment period under this provision.

(N)

(N)

## ACCESS SERVICE

### 16. <u>Public Packet Data Network (Cont'd)</u>

- 16.7 Asynchronous Transfer Mode Cell Relay Access Service (Cont'd)
  - 16.7.5 ATM-CRS Term Discount Plan (Cont'd)
    - (C) <u>ATM-CRS Term Discount Plan Replacements (Cont'd)</u>
      - (1) (Cont'd)

For example, a customer with an existing 36 month term commitment period and 30 Mbps of bandwidth capacity for its committed ATM-CRS Ports can replace that term commitment in its entirety with a new 36 month or 60 month term commitment period at any time during the existing term commitment period without the application of a discontinuance charge provided the bandwidth capacity of the customer's committed ATM-CRS Ports under the new term commitment period is at least 30 Mbps.

(2) When the term commitment period of a replacement ATM-CRS Term Discount Plan does not meet or exceed the number of months remaining in the customer's existing ATM-CRS Term Discount Plan commitment period, a discontinuance charge as described in (D), below, will apply.

### 16. <u>Public Packet Data Network (Cont'd)</u>

#### 16.7 Asynchronous Transfer Mode Cell Relay Access Service (Cont'd)

- 16.7.5 <u>ATM-CRS Term Discount Plan</u> (Cont'd)
  - (C) ATM-CRS Term Discount Plan Replacements (Cont'd)
    - (3) When the term commitment period of the new ATM-CRS Term Discount Plan meets or exceeds the number of months remaining in the customer's existing ATM-CRS term commitment period, but the bandwidth capacity of the customer's committed ATM-CRS Ports under the new term commitment period is less than the bandwidth capacity of the committed ATM-CRS Ports under the customer's existing term commitment period, the following provisions will apply.
      - (a) When the total monthly undiscounted charges for the number and type of committed ATM-CRS Ports to be included in the customer's replacement ATM-CRS Term Discount Plan is equal to or greater than the total monthly undiscounted charges for the number and type of committed ATM-CRS Ports included in the customer's existing ATM-CRS Term Discount Plan, the customer will be permitted to replace its existing ATM-CRS Term Discount Plan without the application of either a discontinuance charge as described in (D), below, or a commitment shortfall charge as described in (b), below.

(Ń)

(N)

#### 16. <u>Public Packet Data Network (Cont'd)</u>

- 16.7 Asynchronous Transfer Mode Cell Relay Access Service (Cont'd)
  - 16.7.5 <u>ATM-CRS Term Discount Plan</u> (Cont'd)
    - (C) ATM-CRS Term Discount Plan Replacements (Cont'd)
      - (3) (Cont'd)
        - (b) When the total monthly undiscounted charges for the number and type of committed ATM-CRS Ports to be included in the customer's replacement ATM-CRS Term Discount Plan is less than the total monthly undiscounted charges for the number and type of committed ATM-CRS Ports included in the customer's existing ATM-CRS Term Discount Plan, the customer will be permitted to replace its existing ATM-CRS Term Discount Plan under this provision, however, a commitment shortfall charge will apply. The commitment shortfall charge will apply in lieu of a discontinuance charge as described in (D), below, and will be calculated as follows:

Step 1: Determine the difference between the total monthly undiscounted charges for the number and type of committed ATM-CRS Ports included in the customer's existing ATM-CRS Term Discount Plan and the total monthly undiscounted charges for the number and type of committed ATM-CRS Ports to be included in the customer's replacement ATM-CRS Term Discount Plan.

(N)

#### 16. <u>Public Packet Data Network (Cont'd)</u>

- 16.7 Asynchronous Transfer Mode Cell Relay Access Service (Cont'd)
  - 16.7.5 <u>ATM-CRS Term Discount Plan</u> (Cont'd)
    - (C) <u>ATM-CRS Term Discount Plan Replacements</u> (Cont'd)

(3)(b) (Cont'd)

<u>Step 2:</u> Multiply the result from Step 1 by 35%.

<u>Step 3:</u> Multiply the result from Step 2 times the number of months remaining in the existing term commitment period.

For example, a customer elects to replace its existing 36 month ATM-CRS Term Discount Plan in its entirety in the 30th month of the existing term commitment period with a new 36 month ATM-CRS Term Discount Plan. The existing term plan commitment includes a total bandwidth capacity requirement of 134.208 Mbps for the customer's three 44.736 Mbps committed ATM-CRS Basic UNI Ports. In the replacement ATM-CRS Term Discount Plan, the customer will only be including one 100 Mbps committed ATM-CRS Ethernet-based UNI Port. Although the customer satisfies the term commitment length replacement requirement with the new ATM-CRS Term Discount Plan, it does not satisfy the bandwidth capacity replacement requirement and the total monthly undiscounted charges under the new term commitment period are less than the total monthly undiscounted charges under the existing term commitment period.

(N)

#### 16. <u>Public Packet Data Network (Cont'd)</u>

- 16.7 Asynchronous Transfer Mode Cell Relay Access Service (Cont'd)
  - 16.7.5 <u>ATM-CRS Term Discount Plan</u> (Cont'd)
    - (C) ATM-CRS Term Discount Plan Replacements (Cont'd)
      - (3)(b) (Cont'd)

Using illustrative undiscounted monthly rates of \$2,485.16 for a 44.736 Mbps ATM-CRS Basic UNI Port and \$982.38 for a 100 Mbps ATM-CRS Ethernet-based UNI Port, the Telephone Company would bill the customer a commitment shortfall charge totaling \$13,593.54 based on:

<u>Step 1:</u> \$7,455.48(i.e.,  $$2,485.16 \times 3 \text{ ports}$ ) - \$982.38 = \$6,473.10<u>Step 2</u>:  $$6,473.10 \times 35\% = $2,265.59$ Step 3:  $$2,265.59 \times 6 \text{ months} = $13,593.54$ 

(4) The customer may replace an existing ATM-CRS Term Discount Plan in its entirety with a new ETS Term Discount Plan without the application of a discontinuance charge as described in (D), below, provided: 1) the term commitment period of the new ETS Term Discount Plan meets or exceeds the number of months remaining in the customer's existing ATM-CRS term commitment period and 2) the bandwidth capacity of the committed ETS Ports under the new ETS Term Discount Plan meets or exceeds the bandwidth capacity of the committed ATM-CRS Ports in the customer's existing ATM-CRS term commitment period. The term discount percentage applicable for the new ETS Term Discount Plan will apply on a going forward basis based on the customer's written request to establish a new ETS Term Discount Plan commitment period under this provision.

(Ň)

(N)

#### 16. <u>Public Packet Data Network (Cont'd)</u>

- 16.7 Asynchronous Transfer Mode Cell Relay Access Service (Cont'd)
  - 16.7.5 <u>ATM-CRS Term Discount Plan</u> (Cont'd)
    - (C) ATM-CRS Term Discount Plan Replacements (Cont'd)
      - (4) (Cont'd)

When the term commitment period of a replacement ETS Term Discount Plan does not meet or exceed the number of months remaining in the customer's existing ATM-CRS Term Discount Plan commitment period, a discontinuance charge as described in (D), below, will apply.

Terms and conditions for the ETS Term Discount Plan are specified in Section 16.4.5, following.

(D) Discontinuance Charges

Except as provided for in (B) and (C), above, discontinuance charges will apply when: 1) the customer disconnects a committed ATM-CRS Port prior to the end of the term commitment period;

2) the customer disconnects a committed ATM-CRS Port prior to the end of the term commitment period and the replacement committed ATM-CRS or ETS Port(s) does not satisfy the requirements specified in (B), above; 3) the customer discontinues an existing ATM-CRS Term Discount Plan in its entirety prior to the end of the term commitment period; or 4) the customer replaces an existing ATM-CRS Term Discount Plan with a new ATM-CRS Term Discount Plan or new ETS Term Discount Plan that does not satisfy the requirements specified in (C), above.

(Ň)

(N)

Transmittal No. 178

Issued: March 17, 2014

### 16. <u>Public Packet Data Network (Cont'd)</u>

- 16.7 Asynchronous Transfer Mode Cell Relay Access Service (Cont'd)
  - 16.7.5 <u>ATM-CRS Term Discount Plan</u> (Cont'd)
    - (D) <u>Discontinuance Charges</u> (Cont'd)

The discontinuance charge will be equal to 35% of the total undiscounted monthly rate for each committed ATM-CRS Port included in the customer's ATM-CRS Term Discount Plan for each month remaining in the unsatisfied term commitment period. Minimum service period charges as specified in Section 16.7.4(C), preceding, would also apply, if applicable.

The following examples illustrate how the Telephone Company will calculate the applicable discontinuance charge.

Example 1

A customer discontinues its existing ATM-CRS Term Discount Plan in its entirety in the 20th month of a 36 month term commitment period. The customer included three 100 Mbps committed ATM-CRS Ethernet-based UNI Ports when it established its initial term plan commitment.

Using an illustrative undiscounted monthly rate of \$982.38 for a 100 Mbps ATM-CRS Ethernet-based UNI Port, the Telephone Company would bill the customer a term plan discontinuance charge totaling \$16,503.84 (i.e., \$982.38 x 35% x 3 ports x 16 months).

(N)

#### 16. <u>Public Packet Data Network (Cont'd)</u>

- 16.7 Asynchronous Transfer Mode Cell Relay Access Service (Cont'd)
  - 16.7.5 <u>ATM-CRS Term Discount Plan</u> (Cont'd)
    - (D) <u>Discontinuance Charges</u> (Cont'd)

### Example 2

A customer disconnects one of the four 10 Mbps committed ATM-CRS Ethernet-based UNI Ports included in its ATM-CRS Term Discount Plan in the 39th month of a 60 month term commitment period. The customer included all four of these ports when it established its initial term plan commitment.

Using an illustrative undiscounted monthly rate of \$689.01 for a 10 Mbps ATM-CRS Ethernet-based UNI Port, the Telephone Company would bill the customer a port discontinuance charge totaling \$5,064.15 (i.e., \$689.01 x 35% x 21 months).

(Ň)

(N)

### 16. <u>Public Packet Data Network</u> (Cont'd)

### 16.8 Stand-Alone Broadband Network Transport (SABNT)

Issuing Carriers Providing Stand-Alone Broadband Network Transport Under This Tariff Section:

Issuing Carrier	SABNT Connections	SABNT Meet Point Interface	SABNT Term Discount Plan Optional Volume Discount Plan
Horry Telephone Cooperative, Inc.	Х		Х
Atlantic Telephone Membership Corporation	Х	Х	Х

(C)

"X" indicates issuing carrier offers the SABNT element indicated for the column.

- 16.8.1 General
  - (A) Stand-Alone Broadband Network Transport (SABNT) Service is a highspeed packet-based advanced data service that provides connectivity between Customer Locations, using packet-switching technology and Internet Protocol (IP). In connection with SABNT, the Company offers Virtual Local Area Network (VLAN) service through use of Virtual Private Network (VPN) functions.
  - (B) SABNT Service provides transport services with capabilities for various service arrangements that may be used to meet individual customer needs.

### 16. <u>Public Packet Data Network</u> (Cont'd)

#### 16.8 <u>Stand-Alone Broadband Network Transport (SABNT)</u> (Cont'd)

### 16.8.1 General (Cont'd)

(C) The SABNT customer is responsible for providing and maintaining all required customer premises equipment (CPE), which is compatible with SABNT and complies with the standards for either Ethernet or IP, whichever is utilized by the customer for the SABNT service, specified in

one or more of the following technical publications.

- Ethernet IEEE Std. 802.3 2000, Part 3, Clauses 14, 15, 21, 26, 29, and 34 through 38 - Information Technology – Telecommunications and Information Exchange Between Systems – Local and Metropolitan Area Networks – Specific Requirements
- IP Request For Comments (RFC) 791, Internet Protocol, DARPA Internet Program Protocol Specification, September 1981.
- VPN Request For Comments (RFC) 2547, Border Gateway Protocol/Muliprotocol Label Switching/Virtual Private Networks (BGP/MPLS/VPNs), March 1999.
- (D) SABNT Service, as provided under the provisions of this tariff section, is offered for Customer premises located within the Telephone Company's local exchange service areas.
- (E) The regulations and rates specified herein are in addition to the applicable regulations and rates specified in other sections of this and other tariffs of the Company.
- (F) For SABNT Service, the Service Date Change Charge, Expedited Orders Charge and Cancellation Charge, as defined in Section 5 preceding, are applicable.

(N)

(N)

### 16. <u>Public Packet Data Network</u> (Cont'd)

# 16.8 <u>Stand-Alone Broadband Network Transport (SABNT)</u> (Cont'd)

16.8.2 <u>Regulations</u>

- (A) <u>Explanation of Terms</u>
  - (1) <u>Stand-Alone Broadband Network Transport Service</u>

Stand-Alone Broadband Network Transport Service is a data transport service which emulates the properties of a circuit-switched network allowing Local Area Networks (LANs) to send bi-directional traffic to other LANs.

#### (2) <u>Local Area Network (LAN)</u>

A Local Area Network (LAN) is a communications network spanning a limited geographical area. A LAN connects computers and other peripheral equipment for data communications purposes typically within a building or campus environment.

### (3) <u>Virtual Local Area Network (VLAN)</u>

A Virtual Local Area Network (VLAN) is a logical grouping of SABNT connections that allows data transmission between such connections to occur as if all connections are on the same physical LAN. (N)

#### 16. <u>Public Packet Data Network</u> (Cont'd)

#### 16.8 <u>Stand-Alone Broadband Network Transport (SABNT)</u> (Cont'd)

16.8.2 <u>Regulations</u> (Cont'd)

- (A) <u>Explanation of Terms</u> (Cont'd)
  - (4) <u>Class of Service (CoS)</u>

Class of Service (CoS) is a way of managing traffic in a network by grouping similar types of traffic together and treating each type as a class with its own level of service priority.

(5) <u>Stand-Alone Broadband Network Transport (SABNT)</u> <u>Connection</u>

> A SABNT Connection provides high-speed data connections that are a part of a packet-based IP network within Company local service areas. SABNT Service provides the ability to order Ethernet Service or other supported packet-based services where a single customer connection can support multiple applications with varying Classes of Service (CoS).

> SABNT Service provides customer capabilities to support different Classes of Service (CoS), i.e., Real-Time, Business Critical, Interactive, and Best Effort, as described in Section 16.8.2.A.9 following, over the same SABNT Connection allowing increased flexibility to provision bandwidth requirements for voice, data, and video applications. The customer specifies the required Class of Service (CoS) Package Profile for each SABNT Connection.

> For each SABNT Connection, the customer's bandwidth will be limited to the bandwidth associated with each CoS specified in the CoS Package Profile selected by the customer.

> A SABNT Connection is capable of interconnecting with other packet-based connections that are operating within the Company's local service area.

(Ŋ)

(N)

## 16. <u>Public Packet Data Network</u> (Cont'd)

## 16.8 <u>Stand-Alone Broadband Network Transport (SABNT)</u> (Cont'd)

16.8.2 <u>Regulations</u> (Cont'd)

- (A) <u>Explanation of Terms</u> (Cont'd)
  - (5) <u>Stand-Alone Broadband Network Transport (SABNT)</u> <u>Connection</u> (Cont'd)

A SABNT Connection provides data channel transport that connects a customer's premise to the SABNT wire center associated with the SABNT Connection. Customer locations greater than 10 miles from the SABNT wire center will have an associated additional mileage charge.

(6) <u>Stand-Alone Broadband Network Transport (SABNT)</u> (T) <u>Connection Additional Mileage Charge</u> (T)

Additional mileage charges associated with a SABNT Connection apply when the total distance from the customer premises to the SABNT wire center serving the customer's premises is greater than the distance in miles covered by the SABNT Connection charge. The distance covered by the SABNT Connection charge for each issuing carrier offering SABNT under this tariff section is indicated below. The additional mileage is measured in airline miles from the customer premises to the SABNT wire center associated with the SABNT Connection. Fractions of miles will be considered as a whole mile.

Issuing Carriers Providing Stand-Alone Broadband Network Transport Under This Tariff Section:	<u>Miles Covered</u> by SABNT Connection
Horry Telephone Cooperative, Inc.	10
Atlantic Telephone Membership Corporation	10

Transmittal No. 140

(N) (N)

#### 16. <u>Public Packet Data Network</u> (Cont'd)

## 16.8 <u>Stand-Alone Broadband Network Transport (SABNT)</u> (Cont'd)

16.8.2 <u>Regulations</u> (Cont'd)

- (A) <u>Explanation of Terms</u> (Cont'd)
  - (7) <u>VLAN Aggregation</u>

Customers subscribing to a SABNT Arrangement are provided with the VLAN Aggregation feature. VLAN Aggregation provides multiple LAN connectivity across a common physical connection. This feature supports customer aggregation of traffic from multiple remote customer locations. This aggregated traffic can be transported back to a central location and across a common SABNT Service interface. VLAN Aggregation utilizes IEEE 802.1Q VLAN Tagging procedures.

The VLAN Aggregation Service Establishment Charge is a charge to provision a SABNT Connection with the VLAN Aggregation feature and identifies the host connection or the "aggregator" connection.

The VLAN Aggregation Network Assignment Charge is a charge to provision any remote connection to the VLAN Aggregation host "aggregator" connection.

(N)

## 16. <u>Public Packet Data Network</u> (Cont'd)

## 16.8 <u>Stand-Alone Broadband Network Transport (SABNT)</u> (Cont'd)

16.8.2 <u>Regulations</u> (Cont'd)

- (A) <u>Explanation of Terms</u> (Cont'd)
  - (8) <u>Class of Service (CoS) Package Profile</u>

For each SABNT Connection the customer must decide the mix of packet-based applications to be supported on that Connection, the Class of Service (CoS) Package Profile, and the amount of bandwidth to be assigned for each CoS. The customer's bandwidth will be limited to the fixed speed associated with each CoS. Therefore, total bandwidth available to support transmission of a specific CoS will depend upon the size of the customer's SABNT Connection and the specific CoS percentages the customer selects for the SABNT Connection.

A customer may select different CoS Package Profiles for different connections that share the same network VLAN, or SABNT network arrangement. However, technical limitations may limit the total number of different CoS Package Profiles that can be utilized in a single SABNT network arrangement.

(N)

(N)

#### 16. <u>Public Packet Data Network</u> (Cont'd)

## 16.8 <u>Stand-Alone Broadband Network Transport (SABNT)</u> (Cont'd)

16.8.2 <u>Regulations</u> (Cont'd)

- (A) <u>Explanation of Terms</u> (Cont'd)
  - (8) <u>Class of Service (CoS) Profile</u> (Cont'd)

SABNT Connections support the following CoS:

- (a) Real-Time. This CoS supports Voice over Internet Protocol (VoIP) applications. The Real-Time CoS is supported by a low latency queue.
- (b) Business Critical. This CoS supports missioncritical business data applications. These applications tend to be data specific and may include medical imaging, electronic funds transfer, medical records transfer, etc.
- (c) Interactive Video. This CoS supports interactive video applications.
- (d) Best-Effort. This CoS is the default CoS for all other traffic that is not defined as Business Critical, Interactive Video, or Real-Time and is included, at no additional charge, with the SABNT Connection charge. Customer traffic that is not marked with a particular CoS will be treated as Best Effort. Traffic with the Best Effort CoS will have the lowest priority on the network and will support lower priority data applications, such as email and file transfer protocol (FTP).

(**N**)

(N)

#### 16. <u>Public Packet Data Network</u> (Cont'd)

## 16.8 <u>Stand-Alone Broadband Network Transport (SABNT)</u> (Cont'd)

16.8.2 <u>Regulations</u> (Cont'd)

- (A) <u>Explanation of Terms</u> (Cont'd)
  - (9) <u>Reconfiguration Changes</u>

A customer request to modify a SABNT Connection subsequent to the establishment of the connection is considered a reconfiguration change. Nonrecurring charges provided for processing certain reconfiguration changes are the Service Reconfiguration Charge and System Reconfiguration Charge. The appropriate reconfiguration charge is dependent upon the physical work required to fulfill the reconfiguration change request and applies as specifically set forth herein in lieu of other SABNT nonrecurring charges. Such changes are not treated as disconnects and do not change minimum period requirements.

A Service Reconfiguration Charge is applicable for requests where the work required is a minor change that does not involve changing the physical service type. The Service Reconfiguration Charge is applicable as set forth in 16.8.2.C.4.b following for a request to change an existing connection to a different connection that is the same physical service type but is considered to be a lower order of service.

A System Reconfiguration Charge is applicable for requests where the work required involves changing to a different physical service type or involves major support system changes. The System Reconfiguration Charge is applicable as set forth in 16.8.2.C.4.a following for requests to change an existing connection to a different connection that is a different physical service type. The System Reconfiguration Charge is also applicable to changes with the Network Channel Terminating Equipment (NCTE) interface option from optical to electrical, or vice-versa, and to changes to the premises powering options from AC power to DC power (or vice-versa).

(N)

(N)

(S)(y)

(C)(x)

(C)(x)

(S)(y)

(S)(y)

# ACCESS SERVICE

#### 16. <u>Public Packet Data Network</u> (Cont'd)

## 16.8 <u>Stand-Alone Broadband Network Transport (SABNT)</u> (Cont'd)

16.8.2 <u>Regulations</u> (Cont'd)

- (A) <u>Explanation of Terms</u> (Cont'd)
  - (10) <u>Stand-Alone Broadband Network Transport (SABNT) Meet</u> (S)(y) <u>Point Interface (MPI)</u>

The SABNT Meet Point Interface (MPI) rate element is for a standard Ethernet defined interface between the SWC Ethernet switch and a customer location outside the Telephone Company's serving area. Customers located in the serving area of an adjacent telephone company may order an MPI from the Telephone Company for connection to the Ethernet facilities ordered by the customer from a telephone company with a serving area adjacent to that of the Telephone Company at the meet point between the two telephone companies. Interstate interexchange carriers may order an MPI for connection to Ethernet facilities ordered by the interexchange carrier from a telephone company with a serving area adjacent to that of the Telephone Company. MPIs will be billed by the Telephone Company subject to the Meet Point Billing provisions of Section 2.4.7(B) preceding. Standard Ethernet signaling protocols provided by the Telephone Company shall apply to the interface. The MPI rate element includes termination at the network side of the Telephone Company Ethernet switch and the Telephone Company's portion of the facilities up to the meet point.

A SABNT MPI comprises two elements:

SABNT MPI Channel Mileage Facility

SABNT MPI Channel Mileage Termination

The customer can connect multiple SABNT Connections provided by the Telephone Company within its local exchange service area provided that the aggregate capacity of the SABNT Connections does not exceed the capacity of the SABNT MPI ordered by the customer. Interface capability will be provided by the Telephone Company as part of the SABNT MPI Channel Termination.

- (x) Filed under authority of Special Permission No. 08-020 of the Federal Communications Commission.
- (y) All material coded with an "S" was originally filed under Transmittal No. 140 on October 2, 2008 to become effective on October 17, 2008.

## 16. <u>Public Packet Data Network</u> (Cont'd)

## 16.8 <u>Stand-Alone Broadband Network Transport (SABNT)</u> (Cont'd)

16.8.2 <u>Regulations</u> (Cont'd)

- (B) <u>Basis of Offering</u>
  - (1) Suspension of service is not allowed.
  - (2) SABNT Service is available 24 hours per day, 7 days per week, except for preventive maintenance.
  - (3) Obligations of Customer and Company
    - (a) The Company is not responsible for the installation, operation, or maintenance of any equipment provided by the customer.
    - (b) The customer is responsible for the provision and maintenance of all customer provided equipment and for insuring that the operating characteristics of the customer equipment is compatible with, and does not interfere with, the services offered by the Company.
    - (c) At the Service Connection point, the customer's signaling must conform to the standards identified to the customer by the Company in response to the Access Service Request.
  - (4) The minimum service period for all SABNT tariff components is twelve months.

(N)

(N)

# 16. <u>Public Packet Data Network</u> (Cont'd)

- 16.8 <u>Stand-Alone Broadband Network Transport (SABNT)</u> (Cont'd)
  - 16.8.2 <u>Regulations</u> (Cont'd)
    - (B) <u>Basis of Offering</u> (Cont'd)
      - (5) Due to the nature of the SABNT Service, it will be necessary to perform preventive maintenance and software updates. Therefore, SABNT Service will be unavailable during the period of time when preventive maintenance is being performed. This could result in SABNT Service being unavailable during the period of time between 12:00 AM and 6:00 AM Eastern Time on any given morning. The Company, upon written notice to the customer, may adjust the maintenance window.

(C)	C) Provision of Service - Stand-Alone Broadband Network Transport		
	(SABNT) Connection	(T)	

- (1) Rates and charges contained in this Tariff consist of the following elements:
  - (a) Stand-Alone Broadband Network Transport Connection
  - (b) Stand-Alone Broadband Network Transport Connection (T) Additional Mileage Charge
  - (c) Class of Service (CoS) Package Profile
  - (d) Service Reconfiguration
  - (e) System Reconfiguration
  - (f) Stand-Alone Broadband Network Transport (N) Meet Point Interface Channel Mileage Facility
  - (g) Stand-Alone Broadband Network Transport Meet Point Interface Channel Mileage Termination
- (2) All service connection charges for SABNT Service are included in the respective nonrecurring charges specified herein.
- (3) SABNT Connections are provided utilizing various equipment configurations referred to herein as "physical service types".

Transmittal No. 140

## 16. <u>Public Packet Data Network</u> (Cont'd)

## 16.8 <u>Stand-Alone Broadband Network Transport (SABNT)</u> (Cont'd)

16.8.2 <u>Regulations</u> (Cont'd)

- (C)Provision of Service Stand-Alone Broadband Network Transport(T)(SABNT) Connection (Cont'd)(T)
  - (4) Requests by a customer to change from one SABNT arrangement to another SABNT arrangement will be considered a Reconfiguration Change.
    - (a) System Reconfiguration

A customer request to change an existing SABNT arrangement to a new arrangement that is a different physical service type is considered a System Reconfiguration request. As an example, a request to modify the transport medium from copper to fiber would constitute a System Reconfiguration.

(b) Service Reconfiguration

A customer request to change an existing SABNT arrangement to a new arrangement that is the same physical service type is considered a Service Reconfiguration. As an example, a request to modify the bandwidth allocation(s) would constitute a Service Reconfiguration.

## 16. <u>Public Packet Data Network</u> (Cont'd)

## 16.8 <u>Stand-Alone Broadband Network Transport (SABNT)</u> (Cont'd)

16.8.2 <u>Regulations</u> (Cont'd)

- (D) <u>Moves</u>
  - (1) A move involves a change in the physical location of one of the following:
    - (a) The point of interface at the customer premises.
    - (b) The customer's premises.
  - (2) The charges for the move are dependent on whether the move is to a new location within the same building or to a different building.
    - (a) Moves Within the Same Building

When the move is to a new location within the same building, the charge for the move will be an amount equal to one-half the nonrecurring, i.e., installation, charge for the affected service termination at the customer's premises. There will be no change in the minimum period requirements.

(b) Moves to a Different Building

Moves to a different building will be treated as a disconnect at the existing location, and all associated nonrecurring charges will apply at the new location. The customer will remain responsible for satisfying the remainder of the existing contract.

 $(\mathbf{N})$ 

Transmittal No. 128

(Ŋ)

(C) (C)

(C)

(C)

# ACCESS SERVICE

# 16. <u>Public Packet Data Network</u> (Cont'd)

# 16.8 <u>Stand-Alone Broadband Network Transport (SABNT)</u> (Cont'd)

## 16.8.2 <u>Regulations</u> (Cont'd)

# (E) <u>Term Discounts</u>

SABNT Service may be ordered at the customer's option on a monthly rate basis, subject to a minimum service period of twelve months, or for a Term Discount period of either 36 months (3 years), 60 months (5 years), 96 months (8 years), or 120 months (10 years) as specified in Section 17 following.

The minimum service period for SABNT Service is twelve months.

For customers that subscribe to the Term Discount plan for 36 months (3 (C) years), 60 months (5 years), 96 months (8 years), or 120 months (10 (C) years) discount percentages and monthly recurring charge rates set forth in Section 17.4 following will be frozen against, respectively, decreases (T) in discount percentages and increases in monthly recurring charge rates filed in this tariff for the duration of the committed term Discount term. Any increases in discount percentages or decreases in monthly recurring charges filed in the tariff during the committed Term Discount term will be passed through to customers subscribing to the Term Discount plan on a going-forward basis from the effective date of the revised percentage and/or rates.

At the end of the Term Discount period, the customer may convert to month-to-month service or subscribe to a new Term Discount plan. If the customer does not submit an access service request or other written notice of election for a new Term Discount plan sixty calendar days prior to the end of the discount period, the rates will automatically convert to month-to-month service rates.

To be included in a Term Discount plan all eligible SABNT rate elements must be ordered for the same commitment term (i.e., all 36 months, all 60 months, all 96 months or all 120 months as the case may be) and with the same service date. When additional capacity is subsequently added, it will be available only on a month-to-month basis unless the discount period of the entire service is upgraded.

(N)

# ACCESS SERVICE

# 16. <u>Public Packet Data Network</u> (Cont'd)

# 16.8 <u>Stand-Alone Broadband Network Transport (SABNT)</u> (Cont'd)

## 16.8.2 <u>Regulations</u> (Cont'd)

# (E) <u>Term Discounts</u> (Cont'd)

Eligible SABNT service rate elements are all monthly recurring charges for services provided by the Telephone Company. As long as the number of SABNT services included in a Term Discount plan remains constant, customer requests to install and disconnect SABNT services, including changes affecting different wire centers and/or customer designated premises, will not change the current Term Discount period or the minimum service period and Discontinuance of Service charges as set forth in (3) following will not apply.

(1) <u>Upgrades in Term Discounts</u>

Services provided under monthly rates may be upgraded to a Term Discount plan at any time without incurring nonrecurring charges or discontinuance charges for existing services. The monthly rates will be those that are in effect at the time the service is upgraded. A new minimum service period applies to all SABNT service that is upgraded.

(2) <u>Upgrades in Capacity</u>

If the customer chooses to upgrade a service under the Term Discount rate plan to a higher capacity, discontinuance charges will not apply, provided all the following conditions are met:

- the customer's order for the disconnect of the existing SABNT service and the installation of the new SABNT service are received at the same time and specifically reference the application of upgrade in capacity;
- the customer's disconnect order for the existing SABNT service must reference the new SABNT service installation order;

# 16. <u>Public Packet Data Network</u> (Cont'd)

# 16.8 <u>Stand-Alone Broadband Network Transport (SABNT)</u> (Cont'd)

- 16.8.2 <u>Regulations</u> (Cont'd)
  - (E) <u>Term Discounts</u> (Cont'd)
    - (2) <u>Upgrades in Capacity (Cont'd)</u>
      - the new Term Discount period meets or exceeds the Term Discount period being discontinued.

A new minimum service period applies to all upgrades. Nonrecurring charges for an equivalent capacity of the existing services being upgraded to the higher speed service will not be assessed.

(3) <u>Discontinuance of Service</u>

If the customer chooses to disconnect all or a portion of the service prior to the expiration of the Term Discount period, discontinuance charges will apply to the portion of the service being discontinued.

Should the customer choose to discontinue a Term Discount plan prior to the completion of the minimum service period, discontinuance charges equal to one-hundred percent of the total undiscounted monthly rates, less any amounts previously paid, will apply for the minimum service period.

Should the customer choose to discontinue service ordered under a 36 month Term Discount plan after the minimum service period but before the completion of the discount period, discontinuance charges equal to the charges for the months of service rendered at the undiscounted monthly rates less any amounts previously paid will apply. (C)

(C)

(C)

(Ċ)

## 16. <u>Public Packet Data Network</u> (Cont'd)

## 16.8 <u>Stand-Alone Broadband Network Transport (SABNT)</u> (Cont'd)

16.8.2 Regulations (Cont'd)

- (E) <u>Term Discounts</u> (Cont'd)
  - (3) <u>Discontinuance of Service</u> (Cont'd)

Should the customer choose to discontinue service ordered under a 60 month Term Discount plan after the minimum service period but before the completion of the first 36 months of the Term Discount period, discontinuance charges equal to the charges for the months of service rendered at the undiscounted monthly rates less any amounts previously paid will apply.

Should the customer choose to discontinue service ordered under a 60 month Term Discount plan after completion of the first 36 months of the Term Discount period, discontinuance charges equal to the charges for the months of service rendered at 36 month (3 year) Term Discount monthly rates less any amounts previously paid will apply.

Should the customer choose to discontinue service ordered under a 96 month Term Discount plan after the minimum service period but before the completion of the first 60 months of the Term Discount period, discontinuance charges equal to the charges for the months of service rendered at the undiscounted monthly rates less any amounts previously paid will apply.

Should the customer choose to discontinue service ordered under a 96 month Term Discount plan after completion of the first 60 months of the Term Discount period, discontinuance charges equal to the charges for the months of service rendered at 60 month (5 year) Term Discount monthly rates less any amounts previously paid will apply.

Should the customer choose to discontinue service ordered under a 120 month Term Discount plan after the minimum service period but before the completion of the first 96 months of the Term Discount period, discontinuance charges equal to the charges for the months of service rendered at the undiscounted monthly rates less any amounts previously paid will apply.

Should the customer choose to discontinue service ordered under a 120 month Term Discount plan after completion of the first 96 months of the Term Discount period, discontinuance charges equal to the charges for the months of service rendered at 96 month (8 year) Term Discount monthly rates less any amounts previously paid will apply.

Transmittal No. 186

(N)

 $(\mathbf{N})$ 

# ACCESS SERVICE

## 16. <u>Public Packet Data Network</u> (Cont'd)

## 16.8 <u>Stand-Alone Broadband Network Transport (SABNT)</u> (Cont'd)

16.8.2 <u>Regulations</u> (Cont'd)

- (E) <u>Term Discounts</u> (Cont'd)
  - (4) <u>SABNT Volume Discount Plan</u>

The SABNT Volume Discount Plan (SABNT VDP) is an optional pricing plan that provides the SABNT Term Discount Plan customer with an additional discount applied against the monthly charges for its in-service committed SABNT Connections when the customer has at least 101 committed SABNT Connections in-service within the Telephone Company's operating territory.

In order to subscribe to and retain the SABNT VDP, the customer must have a SABNT Term Discount Plan commitment with the Telephone Company of 96 months in duration (eight years) or greater. The SABNT Term Discount Plan customer must notify the Telephone Company in writing it wants to establish a SABNT VDP. The customer may request a SABNT VDP at the same time as it establishes its SABNT Term Discount Plan commitment or at any time prior to the expiration of an existing SABNT Term Discount Plan. The SABNT VDP will continue for the balance of the customer's SABNT Term Discount Plan commitment.

Each month on the bill date, the Telephone Company will determine the number of the customer's committed SABNT Connections in-service. If that number falls below 101, the customer will not be eligible for the SABNT VDP discount that month. When the number of committed SABNT Connections in-service is at least 101, the SABNT VDP discount will be applied for that month after the SABNT Term Discount Plan discount for the customer's selected term length is applied.

(Ŋ)

# ACCESS SERVICE

#### 16. <u>Public Packet Data Network</u> (Cont'd)

# 16.8 <u>Stand-Alone Broadband Network Transport (SABNT)</u> (Cont'd)

16.8.2 <u>Regulations</u> (Cont'd)

- (E) <u>Term Discounts</u> (Cont'd)
  - (4) <u>SABNT Volume Discount Plan (Cont'd)</u>

The SABNT VDP discount does not apply to: (1) SABNT Connections ordered on a month-to-month basis (i.e., noncommitted SABNT Connections), (2) SABNT Connections ordered under a Term Discount Plan of less than 96 months (eight years), (3) any other SABNT monthly charges, (4) any SABNT nonrecurring charges, or (5) any monthly or nonrecurring charges for special access services connected to a committed SABNT Connection.

Access Order Charges as described in Section 5.4.1, preceding, do not apply to establish a new SABNT VDP or to terminate an existing SABNT VDP.

The SABNT VDP discount is specified in Section 17, following. (N)

#### 16. <u>Public Packet Data Network</u> (Cont'd)

#### 16.9 Internet Protocol Gateway Access Service

#### 16.9.1 <u>General</u>

Internet Protocol Gateway Access Service (IPG) is an optional two-way packet transport service that provides an end-to-end transmission path using packet technology at transport speeds of either 1.544 Mbps or 44.736 Mbps, where available. IPG enables the customer to interconnect its Internet Protocol (IP) based network with the Telephone Company's switched network at a Telephone Company provided IP gateway. IPG is only available to connect the customer's designated premises (CDP) to a Telephone Company provided IP gateway serving wire center (IPG SWC) when both the CDP and IPG SWC are located within the Telephone Company's serving territory.

IPG provides the customer with voice transmission and call set up signaling paths between its CDP and the IPG SWC. Available for use in conjunction with Feature Group D (FGD) Switched Access Service as described in Section 6.8.1, preceding, IPG provides the customer with the ability to deliver interexchange voice traffic originated on or transported across its IP based network for termination to the Telephone Company's local exchange service subscribers and to accept interexchange voice traffic originated on or transported across the Telephone Company's network.

#### 16.9.2 Service Description

As described below, IPG is provided using a combination of IPG Transport and IPG Ports. IPG can only be used in conjunction with FGD Switched Access Service, which is ordered separately by the IPG customer.

(N)

(N)

#### 16. <u>Public Packet Data Network</u> (Cont'd)

#### 16.9 Internet Protocol Gateway Access Service (Cont'd)

16.9.2 <u>Service Description</u> (Cont'd)

IPG Transport is required to provide the connection between the CDP and Telephone Company IPG SWC. IPG Transport consists of an IPG Transport Termination and, where required, an IPG Transport Mileage Facility and IPG Transport Mileage Termination. Which IPG Transport rate elements apply will depend on where in its network the Telephone Company deploys its IP gateway. An IPG Port is required to provide the interface at the IPG SWC to the Telephone Company's switched network.

The transmission quality of IPG is not guaranteed and is offered to the IPG customer at a best effort level. The Telephone Company will attempt to deliver all interexchange voice traffic received that was originated on or transported across the IPG customer's IP based network.

The Telephone Company will provide the IPG customer accurate call signaling data for interexchange voice traffic that originates on or is transported across the Telephone Company's network. The call signaling data will either: 1) conform to an active 10-digit North American Numbering Plan or directory number, which is associated with the geographic location of the originating calling party (i.e., Calling Party Number and/or Automatic Number Identification) or 2) represent IP equivalent call signaling that is mutually agreed upon by the IPG customer and Telephone Company at the time the customer places its order for IPG.

Service is provided, where available, between CDPs and designated Telephone Company IPG SWCs located within the Telephone Company's serving territory. IPG will be furnished where suitable facilities exist as determined by the Telephone Company. The Telephone Company will identify its IPG SWCs in the NATIONAL EXCHANGE CARRIER ASSOCIATION, INC. TARIFF F.C.C. NO. 4.

#### 16. Public Packet Data Network (Cont'd)

- 16.9 Internet Protocol Gateway Access Service (Cont'd)
  - 16.9.2 Service Description (Cont'd)

Rates and charges for IPG are specified in Section 17, following. The application of rates and charges for IPG is described later in this section.

#### 16.9.3 Obligations of the Customer

In addition to the regulations described in other sections of this tariff, the following provisions apply to IPG.

- (A) The IPG customer is responsible for providing the Telephone Company with the necessary information to provision IPG as specified in Section 5.2 Ordering Requirements, preceding.
- The IPG customer is responsible for providing and maintaining all (B) required CPE, which is compatible with IPG and the customer selected signaling interface and bearer channel format that comply with the requirements specified in the following Technical References:
  - IETF RFC 3261 June 2002:
  - IETF RFC 3262 June 2002:
  - IETF RFC 3263 June 2002;
  - IETF RFC 3264 June 2002;
  - IETF RFC 3265 June 2002; IETF RFC 3550 July 2003; .
  - •
  - ITU-T G.711 November 1988; ITU-T G.723.1 May 2006;

  - ITU-T G.729 January 2007; .

  - ITU-T G.7041/Y.1303 August 2005; ITU-T G.8040/Y.1340 September 2005; .
  - ITU-T H.225.0 May 2006: •
  - ITU-T H.245 June 2008: and/or
  - ITU-T H.323 June 2006.

Transmittal No. 184

Effective: August 30, 2014

#### 16. <u>Public Packet Data Network</u> (Cont'd)

#### 16.9 Internet Protocol Gateway Access Service (Cont'd)

#### 16.9.3 Obligations of the Customer (Cont'd)

(C) The IPG customer is responsible for passing to the Telephone Company accurate call signaling data that will enable the Telephone Company to accurately bill for the associated terminating FGD Switched Access Service network usage. Such call signaling data must either: 1) conform to an active 10-digit North American Numbering Plan or directory number, which is associated with the geographic location of the originating calling party (i.e., Calling Party Number and/or Automatic Number Identification) or 2) represent IP equivalent call signaling that is mutually agreed upon by the IPG customer and Telephone Company at the time the customer places its order for IPG.

#### 16.9.4 <u>Rate Regulations</u>

This section contains the regulations governing the rates and charges that apply for IPG. Regulations governing the rates and charges for FGD Switched Access Service provided under this tariff used in conjunction with IPG are as specified in Section 6.8.1, preceding. The following diagrams depict generic views of the elements of IPG.

(N)

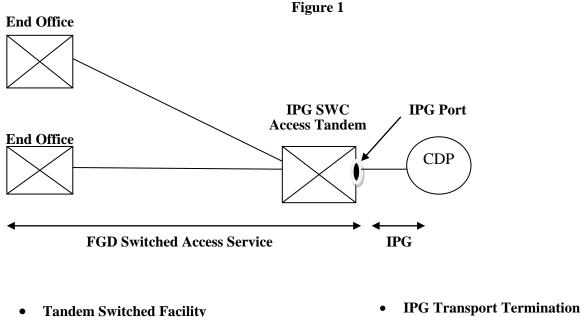
(N)

## 16. <u>Public Packet Data Network</u> (Cont'd)

## 16.9 Internet Protocol Gateway Access Service (Cont'd)

16.9.4 <u>Rate Regulations</u> (Cont'd)

In the first figure, the IPG customer's CDP is served by the Telephone Company's IPG SWC. The Telephone Company deployed its IP gateway at its access tandem office. The IPG customer obtains the ability to deliver traffic originated on or transported across its IP based network for termination to local exchange service subscribers served by end offices subtending this access tandem office and to accept traffic originated on or transported across the Telephone Company's network. The IPG customer orders the applicable IPG service elements from the Telephone Company pursuant to the provisions specified in this section and the applicable FGD Switched Access Service elements pursuant to the provisions specified in Section 6.8.1, preceding.



• IPG Port

- Tandem SwitchingLocal Switching
- Information Surcharge

**Tandem Switched Termination** 

(N)

Transmittal No. 184

Effective: August 30, 2014

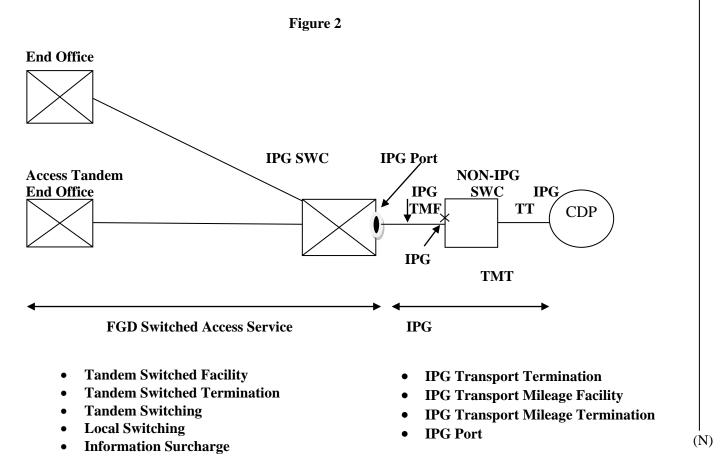
# ACCESS SERVICE

## 16. <u>Public Packet Data Network</u> (Cont'd)

## 16.9 Internet Protocol Gateway Access Service (Cont'd)

16.9.4 <u>Rate Regulations</u> (Cont'd)

In the second figure, the IPG customer's CDP is served by a SWC that is not the IPG SWC. The Telephone Company deployed its IP gateway at its access tandem office. The IPG customer obtains the ability to deliver traffic originated on or transported across its IP based network for termination to local exchange service subscribers served by end offices subtending this access tandem office and to accept traffic originated on or transported across the Telephone Company's network. The IPG customer orders the applicable IPG service elements from the Telephone Company pursuant to the provisions specified in this section and the applicable FGD Switched Access Service elements pursuant to the provisions specified in Section 6.8.1, preceding.



Transmittal No. 184

Effective: August 30, 2014

## 16. <u>Public Packet Data Network</u> (Cont'd)

16.9 Internet Protocol Gateway Access Service (Cont'd)

16.9.4 <u>Rate Regulations</u> (Cont'd)

In the third figure, the IPG customer's CDP is served by a SWC that is not the IPG SWC. The Telephone Company deployed its IP gateway at its end office. The IPG customer obtains the ability to deliver traffic originated on or transported across its IP based network for termination to local exchange service subscribers served by this end office and to accept traffic originated on or transported across the Telephone Company's network. The IPG customer orders the applicable IPG service elements from the Telephone Company pursuant to the provisions specified in this section and the applicable FGD Switched Access Service elements pursuant to the provisions specified in Section 6.8.1, preceding.

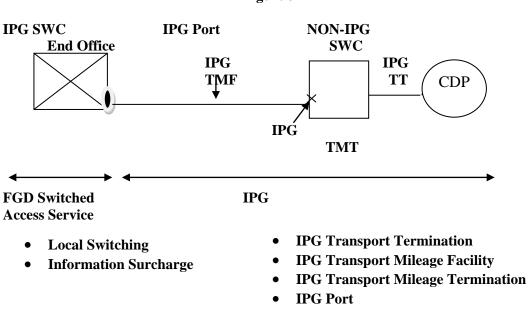


Figure 3

Transmittal No. 184

(N)

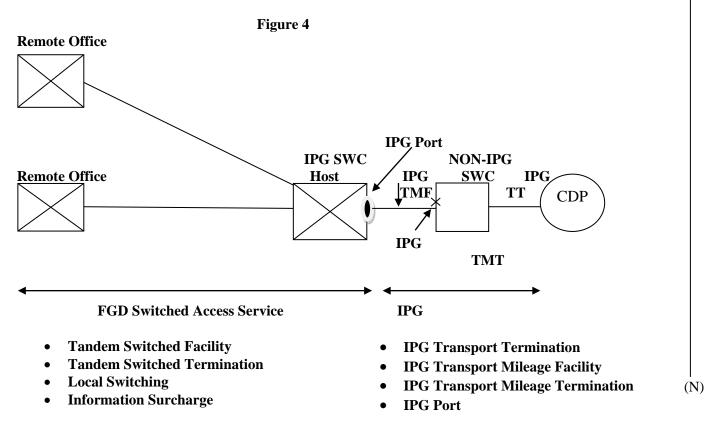
# ACCESS SERVICE

## 16. <u>Public Packet Data Network</u> (Cont'd)

16.9 Internet Protocol Gateway Access Service (Cont'd)

16.9.4 <u>Rate Regulations</u> (Cont'd)

In the fourth figure, the IPG customer's CDP is served by a SWC that is not the IPG SWC. The Telephone Company deployed its IP gateway at its host office. The IPG customer obtains the ability to deliver traffic originated on or transported across its IP based network for termination to local exchange service subscribers served by this host office and its subtending remote offices and to accept traffic originated on or transported across the Telephone Company's network. The IPG customer orders the applicable IPG service elements from the Telephone Company pursuant to the provisions specified in this section and the applicable FGD Switched Access Service elements pursuant to the provisions specified in Section 6.8.1, preceding.



Transmittal No. 184

Effective: August 30, 2014

#### 16. <u>Public Packet Data Network</u> (Cont'd)

#### 16.9 Internet Protocol Gateway Access Service (Cont'd)

16.9.4 <u>Rate Regulations</u> (Cont'd)

(A) <u>Rate Categories</u>

IPG service elements are described below. Rates and charges are specified in Section 17.

(1) <u>IPG Transport Termination</u> (TT)

An IPG TT provides the transport facility between the customer's designated premises and the Telephone Company's SWC. The IPG TT rate element is designed to recover the costs associated with this transport facility.

IPG TTs are available at bandwidth speeds of 1.544 Mbps and 44.736 Mbps. The IPG customer orders the quantity and type of IPG TT it needs based on its bandwidth requirements. An IPG TT may be connected to: 1) an IPG Port when the IPG SWC is the SWC serving the customer's designated premises or 2) an IPG Transport Mileage Facility and IPG Transport Mileage Termination when the SWC serving the customer's designated premises is not IPG equipped.

Monthly and nonrecurring charges apply for each IPG TT ordered. The charges are based upon the bandwidth capacity ordered by the customer. The IPG TT will apply even if the customer's designated premises and the IPG SWC are located in the same Telephone Company building.

(N)

## 16. <u>Public Packet Data Network</u> (Cont'd)

#### 16.9 Internet Protocol Gateway Access Service (Cont'd)

16.9.4 <u>Rate Regulations</u> (Cont'd)

## (A) <u>Rate Categories</u> (Cont'd)

(2) <u>IPG Transport Mileage Facility</u> (TMF)

IPG TMF is required when the SWC serving the customer's designated premises is not IPG equipped. The IPG TMF provides the transport facility between the SWC serving the customer's designated premises and the Telephone Company's IPG SWC. The IPG TMF rate element is designed to recover the costs associated with this transport facility.

IPG TMF is available at bandwidth speeds of 1.544 Mbps and 44.736 Mbps. The IPG customer orders the quantity and type of IPG TMF it needs based on its bandwidth requirements.

A monthly charge applies for each IPG TMF ordered. The monthly charge for each IPG TMF is based upon the bandwidth speed ordered and the number of airline miles between the SWC serving the customer's designated premises and the Telephone Company's IPG SWC. To determine the applicable monthly charge, first compute the airline mileage using the V&H coordinates method described in the NATIONAL EXCHANGE CARRIER ASSOCIATION, INC. TARIFF F.C.C. NO. 4. When the calculation results in a fraction of a mile, always round up to the next whole mile before determining the total airline mileage. Once the total airline mileage for each IPG TMF is determined, multiply the number of airline miles times the IPG Transport Mileage Facility per mile rate for the bandwidth speed ordered.

(N)

(N)

- 16. <u>Public Packet Data Network</u> (Cont'd)
  - 16.9 Internet Protocol Gateway Access Service (Cont'd)
    - 16.9.4 <u>Rate Regulations</u> (Cont'd)
      - (A) <u>Rate Categories</u> (Cont'd)
        - (3) <u>IPG Transport Mileage Termination</u> (TMT)

An IPG TMT is required whenever the customer orders IPG TMF as described in (2), above. The IPG TMT provides the circuit equipment needed to terminate an IPG TMF at the SWC serving the customer's designated premises. The IPG TMT rate element is designed to recover the costs associated with this circuit equipment.

IPG TMT is available at bandwidth speeds of 1.544 Mbps and 44.736 Mbps.

For each IPG TMF ordered by the customer, one IPG TMT at the same speed as the associated IPG TMF applies. A monthly charge applies for each IPG TMT based upon the bandwidth speed ordered by the customer.

(N)

Transmittal No. 184

- 16. <u>Public Packet Data Network</u> (Cont'd)
  - 16.9 Internet Protocol Gateway Access Service (Cont'd)
    - 16.9.4 <u>Rate Regulations</u> (Cont'd)
      - (A) <u>Rate Categories</u> (Cont'd)
        - (4) <u>IPG Port</u>

An IPG Port provides network and signaling interfaces at the Telephone Company's IPG SWC. The IPG Port also provides for the establishment of a trunk-side bearer channel transmission path to allow voice call information to be passed between the customer's IP based network and the Telephone Company's switched network. The IPG Port rate element is designed to recover the costs associated with providing the interface for the bearer channel transmission path.

IPG Ports are available with bandwidth speeds of 1.544 Mbps and 44.736 Mbps. Required IPG Transport into the IPG Port is provided using either: 1) an IPG TT when the SWC serving the customer's designated premises is IPG equipped or 2) a combination of an IPG TT, an IPG TMF and an IPG TMT when the SWC serving the customer's designated premises is not IPG equipped. The bandwidth speed of an IPG Port must be equal to the bandwidth speed of the associated IPG Transport.

A monthly charge applies for each IPG Port ordered. The monthly charge for each IPG Port is based upon the bandwidth speed ordered by the customer.

Transmittal No. 184

- 16. <u>Public Packet Data Network</u> (Cont'd)
  - 16.9 Internet Protocol Gateway Access Service (Cont'd)
    - 16.9.4 <u>Rate Regulations</u> (Cont'd)
      - (B) <u>Types of Rates and Charges</u>

There are two types of rates and charges applicable to IPG. They are monthly rates and nonrecurring charges as described below.

(1) <u>Monthly Rates</u>

Monthly rates are recurring rates that apply each month or fraction thereof when an IPG service element is provided. For billing purposes, each month is considered to have 30 days.

(2) <u>Nonrecurring Charges</u>

Nonrecurring charges are one-time charges that apply for specific work activity (i.e., installation or change to an existing service). The types of nonrecurring charges that apply for IPG are installation of service, service rearrangements and moves.

Except as specified below, these charges are in addition to the Access Order Charge as specified in Section 17.4.1, following.

(a) <u>Installation of Service</u>

Nonrecurring charges apply for the installation of IPG Transport Terminations.

(N)

- 16. <u>Public Packet Data Network</u> (Cont'd)
  - 16.9 Internet Protocol Gateway Access Service (Cont'd)
    - 16.9.4 <u>Rate Regulations</u> (Cont'd)
      - (B) <u>Types of Rates and Charges</u> (Cont'd)
        - (2) <u>Nonrecurring Charges</u> (Cont'd)
          - (b) <u>Service Rearrangements</u>

Service rearrangements are changes to existing (i.e., installed) services, which may be administrative only in nature as set forth below or, that involve an actual physical change to the service.

When the IPG customer elects to change the bandwidth capacity on existing IPG Ports and associated IPG Transport, the request will be considered a discontinuance of service for the former capacity and start of service for the new capacity. Associated nonrecurring (i.e., installation) charges will apply. New minimum period requirements will be established for the new IPG service elements. The IPG customer will also remain responsible for satisfying all outstanding minimum period charges for the discontinued IPG service elements, if applicable.

Following the initial installation of service, the IPG customer may request a change to its existing signaling interface and/or bearer channel format provided the requested signaling interface and/or bearer channel format conforms to the transmission standards specified in the Technical References listed in Section 16.9.3(B), above. The Telephone Company and IPG customer will

(N)

Transmittal No. 184

- 16. <u>Public Packet Data Network</u> (Cont'd)
  - 16.9 Internet Protocol Gateway Access Service (Cont'd)
    - 16.9.4 <u>Rate Regulations</u> (Cont'd)
      - (B) <u>Types of Rates and Charges</u> (Cont'd)
        - (2) <u>Nonrecurring Charges</u> (Cont'd)
          - (b) <u>Service Rearrangements</u> (Cont'd)

work cooperatively to ensure that proper call addressing and billing information will continue to be exchanged as described in Section 16.9.3(C), above, after the requested change is made. An Access Order Charge per order will apply for this type of request.

Administrative changes will be made without charge(s) to the IPG customer. Administrative changes are as follows:

- Change of customer name,
- Change of customer or customer's end user premises address when the change of address is not a result of physical relocation of equipment,
- Change in billing data (name, address, or contact name or telephone number),
- Change of agency authorization,
- Change of customer circuit identification,
- Change of billing account number,
- Change of customer or customer's end user contact name or telephone number, and
- Change of jurisdiction.

(N)

Transmittal No. 184

- 16. <u>Public Packet Data Network</u> (Cont'd)
  - 16.9 Internet Protocol Gateway Access Service (Cont'd)
    - 16.9.4 <u>Rate Regulations</u> (Cont'd)
      - (B) <u>Types of Rates and Charges</u> (Cont'd)
        - (2) <u>Nonrecurring Charges</u> (Cont'd)
          - (c) <u>Moves</u>

A move involves a change in the physical location of one of the following:

- The Point of Termination at the customer's premises
- The customer's premises

The charges for moving IPG service elements are dependent on whether the move is to a different location within the same building, to a different building within the same SWC, or to a different building in a different SWC.

(i) Moves Within the Same Building

IPG Ports and, where required, IPG TMFs and IPG TMTs are not impacted when the IPG customer moves its Point of Termination to a different location within the same building. The charge for moving an IPG TT to a new location within the same building will be an amount equal to one half of the nonrecurring (i.e., installation) charge for the IPG TT. There will be no change in the minimum period requirements.

(N)

- 16. <u>Public Packet Data Network</u> (Cont'd)
  - 16.9 Internet Protocol Gateway Access Service (Cont'd)
    - 16.9.4 <u>Rate Regulations</u> (Cont'd)
      - (B) <u>Types of Rates and Charges</u> (Cont'd)
        - (2) <u>Nonrecurring Charges</u> (Cont'd)
          - (c) <u>Moves</u> (Cont'd)
            - (ii) <u>Moves To a Different Building Within the Same</u> <u>SWC</u>

IPG Ports and, where required, IPG TMFs and IPG TMTs are not impacted when the IPG customer moves its Point of Termination to a different building within the same SWC. The move of an IPG TT will be treated as a discontinuance and start of service. A nonrecurring (i.e., installation) charge will apply per IPG TT. A new minimum period requirement will be established for the IPG TT. The IPG customer will also remain responsible for satisfying all outstanding minimum period charges for the discontinued IPG TT, if applicable.

(N)

(N)

- 16. <u>Public Packet Data Network</u> (Cont'd)
  - 16.9 Internet Protocol Gateway Access Service (Cont'd)
    - 16.9.4 <u>Rate Regulations</u> (Cont'd)
      - (B) <u>Types of Rates and Charges</u> (Cont'd)
        - (2) <u>Nonrecurring Charges</u> (Cont'd)
          - (c) <u>Moves</u> (Cont'd)
            - (iii) <u>Moves to a Different Building in a Different</u> <u>SWC</u>

A move to a different building in a different SWC will be treated as a discontinuance and start of service of all associated IPG elements. Associated nonrecurring (i.e., installation) charges will apply. New minimum period requirements will be established for the new IPG service elements. The IPG customer will also remain responsible for satisfying all outstanding minimum period charges for the discontinued IPG service elements, if applicable.

#### (C) <u>Minimum Periods</u>

The minimum period for all IPG service elements provided to the IPG customer and for which charges are applicable is twelve (12) months.

Transmittal No. 184

#### 16. <u>Public Packet Data Network</u> (Cont'd)

16.10 Optical Transport Network Service

The Telephone Company listed below offers Optical Network Transport Service:

TeleGuam Holdings, LLC

16.10.1 General

Optical Transport Network Service (OTN) is a protocol which provides a means to multiplex different services on to optical light paths. OTN, also known as digital wrapper, provides an additional layer of security when carrying Customer data packets over point-to-point circuits. The OTN wraps each Customer data packet transparently into a secure ampule for transmission over Optical Networks. This data wrapping serves to preserve the Customer's native structure, timing information, and management information. The enhanced multiplexing capability of OTN enables this secure layer transmission product to work with Ethernet, SONET/SDH, STM, and Digital Video. Within the OTN, the Optical Data Unit (ODU) is the transport container defined to carry Customer signals, Customer data referred to as Optical Payload Unit (OPU), from network ingress to egress. OTN is available between the customer's designated premise (CDP) and the Telephone Company provided OTN equipment over point to point facilities located within the Telephone Company's service area.

OTN is for data transmission only in conjunction with Special Access Service and Public Packet Data Service identified in Sections 7 and 16.4 preceding.

#### 16.10.2 Service Description

OTN is provided over Special Access Service and Public Packet Data Service and can only be used in conjunction with Special Access and or Public Packet Data service which is ordered separately by the OTN customer. OTN is provisioned using the OTUk information structure into which the Customer ODUk server layer signal is mapped. The company OTUk follows the standardized line rates of OTU1, OTU2, OTU2e, OTU3, OTU3e2, and OTU4. The OTN ordering options as tariffed span OTU1 through OTU4. The signals and application examples are identified in the chart below. The application examples provided are not intended to be all inclusive; as technology advancements occur additional applications may be available for each signaling level.

OTN Line Signal	Customer Signal Type	Application Example	
OTU1	Sonet/SDH	Up to STS-48/STM-16	
OTU2	Sonet/SDH	Up to STS-192/STM-64	
OTU2e	Ethernet/Fiber Channel	Up to 10GBASE-R/10GFC	
OTU3	SONET/SDH/Ethernet	Up to STS-768/STM-	
		256/Transcoded	
		40GBASE-R	
OTU3e2	Ethernet	Up to 4 10GBASE-R	
OTU4	Ethernet	Up to 100GBASE-R	

Issued: March 17, 2020

Transmittal No. 229

Effective: April 1, 2020

(N)

President 7852 Walker Drive, Suite 200, Greenbelt, Maryland 20770

#### 16. <u>Public Packet Data Network</u> (Cont'd)

- 16.10 Optical Transport Network Service (Cont'd)
  - 16.10.2 Service Description (Cont'd)

The Telephone Company will deliver the same OTN frame structure on both sides of the circuit. It is recommended that Customer signal type of the underlying circuit to be the same at each side of the point-to-point circuit for optimal delivery of packets. In the event Customer signal type differs, CPE will be required on the Customer end to convert the traffic. The Customer's CPE is responsible for ensuring appropriate frame structure and bit rate compliance in accordance with ITU-T G.709 and supporting lower OTN physical layer specifications. Customers must initiate the OTN signaling via CPE to transmit ODU and OPU over the underlying circuit. In these circumstances the OTN customer obligations and applicable rate elements remain intact.

Service is provided where available within the Telephone Company's service area and the required underlying Special Access and or Ethernet services are available as identified in National Exchange Carrier Association, Inc. Tariff F.C.C. No. 4 for interstate circuits and/or where Synchronous Digital Hierarchy STM products are available. Rates and charges for OTN Line Signal Layers are specified in Section 17, following. The application of rates and charges for OTN is described at Section 16.10.4, following.

16.10.3 Obligations of the Customer

In addition to the regulations described in other sections of this tariff, the following provisions apply to OTN.

(A) The OTN Customer is responsible for providing the Telephone Company with the necessary information to provision OTN as specified in Section 5.2 Ordering Requirements, preceding. (N)

(N)

Effective: April 1, 2020

- 16. <u>Public Packet Data Network</u> (Cont'd)
  - 16.10 Optical Transport Network Service (Cont'd)

#### 16.10.3 Obligations of the Customer (Cont'd)

- (B) The OTN Customer, provisioning the OTN port creating the ODU transport signal from ingress to egress, is responsible for providing and maintaining all required CPE which is compatible with OTN and the customer selected signaling interface and bearer channel format that comply with the requirements specified in the following Technical References:
  - a. ITU-T G.709, Interfaces for the optical transport network
  - b. ITU-T G.693, Optical interfaces for intra-office systems
  - c. ITU-T G.805, Generic functional architecture of transport networks
  - d. ITU-T G.872, Architecture of optical transport networks
  - e. ITU-T G.959.1, Optical transport network physical layer interfaces
  - f. ITU-T G.8251, The control of jitter and wander within the optical transport network
  - g. ITU-T G.Sup43, Transport of 10GBASE-R in optical transport networks
- (C) The OTN customer is responsible for ordering all underlying circuit elements for ETS, STM, SOCs, and/or Add Drop Multiplexing.

#### 16.10.4 <u>Rate Regulations</u>

This section contains the regulations governing the rates and charges that apply for OTN. Regulations governing the rates and charges for Special Access Service and Public Packet Data Service provided under this tariff used in conjunction with OTN are identified in Sections 7 and 16.4 preceding.

The OTN Layer is the transport frame that carries the ODU and Customer OPU Payload signal over the underlying transport, a single charge spanning the underlying Special Access and or Ethernet circuit. The OTN Layer charge varies depending on the underlying Customer signal transport type and the speed.

Following are generic views for illustrative purposes of the elements of OTN.

(N)

(N)

#### **ACCESS SERVICE**

#### 16. <u>Public Packet Data Network</u> (Cont'd)

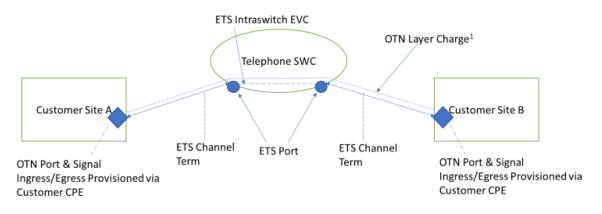
## 16.10 Optical Transport Network Service (Cont'd)

#### 16.10.4 Rate Regulations (Cont'd)

OTN delivered over the same speed and format is the preferred configuration.

Figure 1 depicts the billed elements for an OTU2e, OTU3, OTU3e2, or OTU4 with an underlying circuit provisioned via Ethernet of the same speeds to each location.

#### Figure 1:



<sup>1</sup> OTN Layer Charge (OTU2e, OTU3, OTU3e2, or OTU4) single layer additive over transport span.

#### Billed Elements: Quantity:

ETS Channel Term2OTN Layer Charge1ETS Basic Port2ETS Intraswitch EVC1

This example illustrates an Ethernet circuit from Customer Site A to Customer Site B, same speed and same arrangement is used to each CDP, Customer is utilizing CPE OTN equipment to create the OTN layer and ODU signaling at circuit ingress and egress. In this example the OTN Layer, transmitting the ODU and OPU, is a single billed element from point-to-point as the Telephone SWC maintains integrity of the OTN packets in the layer.

The descriptions and application explanations of ETS element(s) depicted in the diagram above are as set forth in Section 16.4, preceding. OTN element descriptions are specified in the preceding pages of this Section 16.10.

(N)

## ACCESS SERVICE

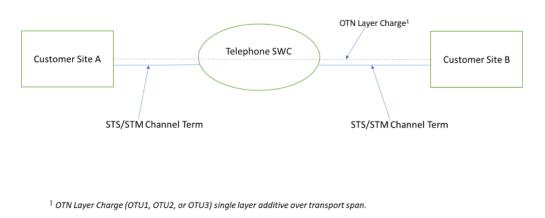
#### 16. Public Packet Data Network (Cont'd)

#### 16.10 Optical Transport Network Service (Cont'd)

16.10.4 Rate Regulations (Cont'd)

Figure 2 depicts the billed elements for an OTU1, OTU2, or OTU3 with an underlying circuit provisioned via STS or STM of the same speeds to each location. The STS/STM is not indicative of different technology types for the underlying circuit. This is for illustrative purposes of identifying the billed type element.

#### **Figure 2:**



Billed Elements:	Quantity:
STS/STM Channel Term	2
OTN Layer Charge	1

This example illustrates an Optical circuit from Customer Site A to Customer Site B, same speed and same arrangement is used to each CDP, Customer is utilizing CPE OTN equipment to create the OTN layer and ODU signaling at circuit ingress and egress. The OTN Layer, transmitting the ODU, is a single billed element from point-to-point.

The descriptions and application explanations of STS/STM element(s) depicted in the diagram above are as set forth in Section 7.11, preceding. OTN element descriptions are specified in the preceding pages of this Section 16.10.

## **ACCESS SERVICE**

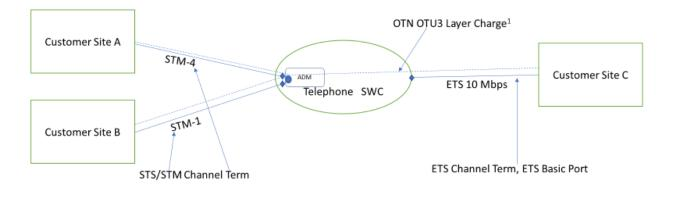
#### 16. <u>Public Packet Data Network</u> (Cont'd)

#### 16.10 Optical Transport Network Service (Cont'd)

16.10.4 Rate Regulations (Cont'd)

Often the OTN is provisioned to connect existing circuits of differing speeds and or different format circuit configuration and includes Add/Drop Multiplexing. Figure 3 depicts OTN customer network provisioned over an underlying circuit combination of ETS and STM-4 with Add Drop Multiplexing (ADM) to STM-1.





<sup>1</sup> OTN Layer Charge of OTU3 single layer additive over transport span.

Billed Elements:	Quantity:	Billed Elements:	Quantity:
STS/STM Channel Term	2	ETS Channel Term	1
STS/STM Channel Mileage Facility	2	ETS Basic Port	1
STS/STM Channel Mileage Termination	1	OTU3 OTN Layer Charge	1
STM-4 ADM Mux C.O. Port	1		

This example illustrates a multi-point OTN with underlying circuits provisioned via different technologies and speeds. The STM-4 Optical circuit from Customer Site A is multiplexed, through the ADM central office port, down to the STM-1 delivered to Customer Site B. ETS is the underlying circuit in the OTN from the SWC to Customer Site C. In all cases the Customer is utilizing CPE OTN equipment to create the OTN layer and ODU signaling at circuit ingress and egress. In this example the OTN Layer, transmitting the ODU, is a single billed element for this designed OTU3 as data integrity is maintained to all points of the configuration.

The descriptions and application explanations of ETS element(s) depicted in the diagram above are as set forth in Section 16.4, preceding. The STS/STM element(s) depicted in the diagram above as set forth in Section 7.11, preceding. OTN element descriptions are specified in the preceding pages of this Section 16.10.

#### 16. <u>Public Packet Data Network</u> (Cont'd)

#### 16.10 Optical Transport Network Service (Cont'd)

## 16.10.4 <u>Rate Regulations (Cont'd)</u>

(A) <u>Rate Categories</u>

OTN service elements are described in the following section. The Rates and charges for these service elements are specified in Section 17.

(1) OTN Layer Charge

The OTN Layer Charge is the channel layer in which the OTN signal layers are transparently transported through the SWC and to the OTN port at the CDP. Same speed and same format OTN configurations will be billed a single OTN Layer Charge at the tariffed rate identified for the OTU level as identified in Section 17.

For those networks with differing underlying speed and/or format, each OTN Signal type built into a secure network is billed per Layer rates for each OTU1, OTU2, OTU2e, OTU3, OTU3e2, and/or OTU4 layer that is part of the ordered network.

(2) Add/Drop Multiplexing

Add/Drop Multiplexing (ADM) denotes the multiplexing function provisioned on the underlying circuits on an OTN. The ADM is a feature associated with STS, STM, and SOCs circuits, whereas ETS will have virtual channels.

The OTN Customer, provisioning the OTN Port creating the ODU transport signal from ingress to egress, is responsible for provisioning the selected signaling interface and bearer channel format to ensure any and all ADM or ETS virtual channels are included in the OTN.

(N)

(N)